

2005 Tampa Bay Devil Rays Schedule

Watch on FSN Fox Sports Net and PAX, Pax Network (WXPX Ch. 66).

All regular season games on 1250 WHNZ-AM and on the
Spanish Beisbol Network on 1400 WZHR-AM.
Games can be heard on 1260 AM inside Tropicana Field.
Select spring training games on 1250 WHNZ-AM.

SUN	MON	TUE	WED	THU	FRI	SAT
	,		_		1	2
	•	APRI	_			
3	4 FSN	5 PAX	6	7	8 FSN	9 PAX
ľ	TOR	TOR	TOR	[ОДК	ΟΔΚ
	4:15	7:15	4:15		7:15	6:15
10 PAX	11	12 PAX	13 FSN	14 FSN	15 PAX	16 PAX
OAK		BAL	BAL	BAL	BOS	BOS
2:15		7:15	7:15	7:15	7:05	7:05
17 FSN	18 FSN	19 PAX	20 FSN	21 PAX	22 FSN	23 FSN
BOS	NYY	NYY	TEX	TEX	BOS	BOS
2:05 24 PAX	7:05 25	7:05 26 PAX	7:15 27 FSN	7:15 28	7:15 29 PAX	6:15 30
	23	TOR	TOR	TOR	BΔL	BΔL
BOS 2:15		7:07	7:07	10K	7:35	
2.13		7:07				4:35
			1	2	3 FSN	4:35
	UNE		1 OAK		3 FSN	4 FSN
Į	UNE		1 OAK 10:05	2	3 FSN SEA 10:05	4 FSN SEA 10:05
5 PAX	UNE		1 OAK 10:05		3 FSN SEA 10:05	4 FSN
5 PAX SEA	UNE	7 PAX CIN	1 OAK 10:05 8 FSN	2 9 PAX CIN	3 FSN SEA 10:05 10 PAX PIT	4 FSN SEA 10:05 11 FSN PIT
5 PAX	UNE		1 OAK 10:05	2	3 FSN SEA 10:05	4 FSN SEA 10:05
5 PAX SEA 4:05	UNE 6	7 PAX CIN 7:10	1 OAK 10:05 8 FSN CIN 7:10	9 PAX CIN 7:10	3 FSN SEA 10:05 10 PAX PIT 7:05 17 PAX	4 FSN SEA 10:05 11 FSN PIT 7:05
5 PAX SEA 4:05	UNE 6	7 PAX CIN 7:10	1 OAK 10:05 8 FSN CIN 7:10	9 PAX CIN 7:10	3 FSN SEA 10:05 10 PAX PIT 7:05	4 FSN SEA 10:05 11 FSN PIT 7:05
5 PAX SEA 4:05 12 PAX PIT	0 13 PAX	7 PAX CIN 7:10 14 PAX MIL	1 OAK 10:05 8 FSN CIN 7:10 15 FSN MIL	9 PAX CIN 7:10	3 FSN SEA 10:05 10 PAX PIT 7:05 17 PAX STL	4 FSN SEA 10:05 11 FSN PIT 7:05 18 FSN STL
5 PAX SEA 4:05 12 PAX PIT 1:35	13 PAX MIL 7:15	7 PAX CIN 7:10 14 PAX MIL 7:15	1 OAK 10:05 8 FSN CIN 7:10 15 FSN MIL 7:15	9 PAX CIN 7:10	3 FSN SEA 10:05 10 PAX PIT 7:05 17 PAX STL 7:15	4 F5N SEA 10:05 11 F5N PIT 7:05 18 F5N STL 6:15
5 PAX SEA 4:05 12 PAX PIT 1:35 19 FSN STL 2:15	6 13 PAX MIL 7:15 20 PAX NYY 7:05	7 PAX CIN 7:10 14 PAX MIL 7:15 21 FSN NYY 7:05	1 OAK 10:05 8 FSN CIN 7:10 15 FSN MIL 7:15 22 FSN NYY	9 PAX CIN 7:10 16 23 PAX NYY 7:05	3 FSM SEA 10:05 10 PAX PIT 7:05 17 PAX STL 24 PAX FLA	4 FSN SEA 10:05 11 FSN PIT 7:05 18 FSN STL 6:15 25 PAX FLA
5 PAX SEA 4:05 12 PAX PIT 1:35 19 FSM STL	6 13 PAX MIL 7:15 20 PAX NYY	7 PAX CIN 7:10 14 PAX MIL 7:15 21 FSN NYY	1 OAK 10:05 8 FSN CIN 7:10 15 FSN MIL 7:15 22 FSN NYY	9 PAX CIN 7:10 16	3 FSM SEA 10:05 10 PAX PIT 7:05 17 PAX STL 24 PAX FLA	4 FSN SEA 10:05 11 FSN PIT 7:05 18 FSN STL 6:15 25 PAX FLA
5 PAX SEA 4:05 12 PAX PIT 1:35 19 FSN STL 2:15	6 13 PAX MIL 7:15 20 PAX NYY 7:05	7 PAX CIN 7:10 14 PAX MIL 7:15 21 FSN NYY 7:05	1 OAK 10:05 8 FSN CIN 7:10 15 FSN MIL 7:15 22 FSN NYY	9 PAX CIN 7:10 16 23 PAX NYY 7:05	3 FSM SEA 10:05 10 PAX PIT 7:05 17 PAX STL 24 PAX FLA	4 FSN SEA 10:05 11 FSN PIT 7:05 18 FSN STL 6:15 25 PAX FLA

ITALICS = INTERLEAGUE OPPONENT

		1		2	PAX	3	FSN	4	PAX	5		6	
				T	EX	T	EX	T	EX	L	AA	L	AA
					8:05		8:05		8:05	1	10:05		10:05
7	FSN	8		9	PAX	10		11	FSN	12		13	FSN
L	AA 4:05			В	AL 7:05	В	AL 7:05	В	AL 7:05	C	LE 7:05	C	LE 7:05
			FCM						7:03	10	7:03	00	
14	PAX	15	FSN	16	PAX	17	FSN	18		19		20	FSN
C	LE	N	YY	N	YY	N	YY			П	EX	П	EX
	1:05		7:15		7:15		7:15				7:15		6:15
21	FSN	22	PAX	23	PAX	24	FSN	25	FSN	26	FSN	27	FSN
П	EX	C	LE	C	LE	C		C	LE	U	AA	L	AA
	2:15		7:15		7:15		7:15		7:15		7:15		6:15
28	PAX	29	FSN	30	PAX	31	FSN						
T/	AA	В	OS	В	OS	В	OS		A	U(GU	S	
	2:15		7:05		7:05		7:05						

SUN	MON	TUE	WED	THU	FRI	SAT
MA SPRING T	RCH TRAINING	1	2 NAVY 1:05	3 CIN 1:05	4 CIN 1:05	5 TOR 1:05
6 1250	7	8	9	10	11	12
PIT 1:05	MIN 1:05	DET	LA 1:05	CLE 1:05	MIN 1:05	BOS 1:05
13 1250	14	15	16	17	18 1250	19 1250
TOR 1:05		BOS 1:05	DET	PHI 1:05	TOR	PHI 1:05
20 1250	21	22	23	24 1250 FSN	25	26 1250 FSN
NYY 1:05	CIN 1:05	BAL 1:05	LA 1:05	CIN 7:05	PIT 1:05	BOS 1:05
27	28	29	30	31 1250	APR 1	APR 21250
CLE	PIT	PHI	BOS	NYY	WSH	WSH*
1:05	1:05	7:05	1:05	7:15	1:05	3:05

*at Tropicana Field

SUN	MON	TUE	WED	THU	FRI	SAT
1 FSN	2 PAX	3 FSN	4 FSN	5 PAX	6 PAX	7 FSN
BAL	NYY	NYY	NYY	NYY	MIN	MIN
1:35	7:15	7:15	7:15	7:15	7:15	6:15
8 FSN	9 PAX	10 FSN]] FSN	12 PAX	13 FSN	14 PAX
MIN	CWS	CWS	CWS	KC	KC	KC
2:15	7:15	7:15	2:15		8:10	7:10
15 FSN	16	17 PAX	18 FSN	19 FSN	20 PAX	21 <i>PAX</i>
KC		DET	DET	DET	FLA	FLA
2:10		7:05	7:05	1:05	7:35	6:05
22	23	24 PAX	25 FSN	26	27 PAX	28 FSN
FLA		OAK	OAK	OAK	SEA	SEA
1:05 20 FSN	30 PAX	7:15	7:15	4:15	7:15	6:15
29 FSN	30 PAX	31 FSN				
SEA	OAK	OAK		M	AY	
2:15	9:05	10:05				

		JULY	,] FSN	2 PAX
					8:10	<i>7</i> :10
3	4 FSN	5 PAX	6 FSN	7 FSN	8 FSN	9 PAX
MIN	CWS	CWS	CWS	DET	DET	DET
2:10	7:05	8:05	8:05	7:15	7:15	6:15
10 PAX	11	12	13	14 PAX	15 FSN	16 PAX
DET		ALL-STAR GAME		TOR	TOR	TOR
2:15		@ DET		7:07	7:07	4:07
17 FSN	18 FSN	19 PAX	20 FSN	21	22 PAX	23 FSN
TOR	BOS	BOS	BOS		BAL	BAL
1:07	7:05		1:05	OO ECH	7:15 20 PAX	6:15
24 PAX	25 PAX	26 PAX	27 FSN	28 FSN	29 PAX	30 PAX
BAL 2:15	BOS	BOS 7:15	BOS	KC 7:15	KC 7:15	KC 6:15
31 FSN KC 2:15		HOME GAMES SHADED Schedule Subject to Change.				

S	SEPTEMBER				TOR	3 FSN TOR
4 FSN	5	6 PAX	7 FSN	7:05 8 PAX	9	4:07 10 FSN
TOR 1:07		NYY 7:05	NYY 7:05	NYY 7:05	TOR 7:15	TOR 6:15
11	12	13 FSN	14 FSN	15 PAX	16 FSN	17
TOR		NYY	NYY	NYY	BAL	BAL
18	19 PAX	7:15 20 PAX	7:15 21 FSN	7:15 22	7:35 23	4:35 24
BAL	BOS	BOS	BOS		LAA	LAA
1:35 25 FSN	7:15 26	7:15 27 PAX	7:15 28	29 FSN	10:05 30 FSN	10:05 OCT 1
LAA 4:05		CLE 7:05	CLE 7:05	CLE 7:05	BAL 7:15	BAL 6:15
OCT 2PAX BAL 2:15	= Prime Pricing					

Index

All-Star Futures Game	183	Gomes, Jonny	106	Ordaz, Luis	244
All-Star Game, (Balloting, Futu	re Sites)332	Gonzalez, Alex S		Original Rays Orvella, Chad	
Alomar, Roberto American League Stats, 2004	1 1	Goodwin, Tom Ground Rules		Perez, Eduardo	
Arizona, Vs		Guthrie, Mark		Phelps, Josh	
Atlanta.Vs	358	Hall of Fame, National Baseball		Philadelphia, Vs.	361
Attendance Records, Rays	230	Hall, Toby	115	Pinch-Hitting, Rays	303
Auker, Dave	6	Halter, Shane		Piniella, Lou	19
Award Winners, Rays		Hammel, Jason		Pitching	
Baez, Danys		Harper, Travis		Career Ldrs, Rays	290
Baldelli, Rocco Baltimore, Vs	56	Harrison, R.J Hatcher, Billy	13	Complete Game Shutouts Stats, 1998-2003 by year	303
Barr, Kevin	37	Haynes, Jimmy	219	Pittsburgh, Vs	361
Batting		Hendrickson, Mark	125	Porterfield, Ron	37
Career Leaders, Rays	289	Hernandez, Chuck	30	Pre-Game Schedule	
Months, Rays Best	293	Higgins, John		Princeton Devil Rays	
Pitchers, Rays All-time	302	Hines, Carlos	130	Proefrock, Scott	
Stats, 2004, 1998-2003	270, 333-344	Hitting Streaks, Rays	136, 291	Pronunciation Guide	
Bautista, Danny	62	Hollins, Damon	222	Public Relations Directory	
Beimel, Joe		Home Runs Grand Slams, Rays	202	Qualifying Numbers	
Bell, Rob Bonifay, Cam		Inside the Park		RaysVision Records, Rays All-time	289-300
Boston, Vs		Leadoff		Rookies	
Braun, Bart		Longest at Tropicana Field	332	Roster	
Brazelton, Dewon		Monthly Leaders, Rays	293	All-time	305-327
Broadcasters	469	Opponents, Most By	274, 331	2004	195-198
Brown, Dee	201	Pinch-Hit, Rays	302	Rule V Draft	267
Browne, John		Position, By		San Diego, Vs.	
Buchanan, Brian	203	Hoover, Paul	223	San Francisco, Vs	
Built, How the Rays Were		Hotels, Rays Road	14	Saunders Award, Tony	
Cantu, Jorge	//	Houston, Vs Hudson Valley Renegades	360	Save RuleScouting Staff, Rays	الاا
Cash, Kevin		Huff, Aubrey		Seattle, Vs	
Catwalks		Interleague Play, Rays in		Seay, Bobby	
Chicago (AL),Vs		Kansas City, Vs.		Seddon, Chris	
Chicago (NL),Vs	358	Kazmir, Scott		Silverman, Matthew	8
Cigar Bar	247	Laforest, Pete	225	Sinatro, Matt	33
Cincinnati, Vs	358	Laker, Tim		Singleton, Chris	
Clemente Award		LaMar, Chuck		Snyder, Earl	
Cleveland, Vs		Larson, Brandon		Sosa, Jorge	
Colome, Jesus		Lee, Travis Los Angeles-AL (Anaheim) Vs	140	Southwest Michigan Devil Rays Spring Training	
Community, Rays in the		Los Angeles-NL, Vs	360	Standings, 2004 Major League	783
Corcoran, Tim		Lugo, Julio	144	Stokes, Brian	180
Cordova, Marty	208	Lukevics, Mitch	12	Strike Zone	33
Costello, Veronica	7	Massiatte, Dan	233	Switch Hitters	49
Crawford, Carl		McClung, Seth		Sweeney, Brian	
Crenshaw, Ken		McLaren, John	31	Switzer, Jon	
Crippen, Dick	10	Medical Glossary	468	Tavarez, Jose	9
Dates in Rays History, Import	tant462-466	Medical Staff Milestones To Be Achieved	40	Texas, Vs	
Day-by-Days, Rays 2004	262	Miller, Trever		Toronto, Vs Transactions, 2004	265 288
1998-2003	333-344	Minnesota, Vs		Triple Plays, Rays	
Dengler, Sandy		Minor Leagues		Tropicana Field	
Detroit, Vs	349	Biographies		Firsts	304
Devil Ray, What Is A	67	History, Rays	387	Info, Seating Diagram	476, 477
Diaz, José		Staff		Tours	
Dirt Basepaths		Single Season, Career Ldrs		Uniforms	
Draft, Free Agent	129	Summary, 2004		Upton, BJ	184
Durham Bulls	366	Montgomery Biscuits Months, Rays W-L By	302	Vaughn, RickVisalia Oaks	
Expansion Clubs	23	Moeller, Dan	39	Waechter, Doug	188
All-Time W-L	281	Nafe. Rick		Waiver Rules	200
Postseason	460	Naimoli, Vincent J	4	Walk-off Wins, Rays All-time	
Fielding Stats, Rays 2004	282	National League Opponents, Vs		Walkway, Progress Energy	10
Firsts		National League Stats, 2004	286	Washington DC, Vs	360
Devil Rays History, In		Neagle, Denny	234	Webb, John	
Game Win		New York (AL), Vs	353	Westmoreland, Chris	
Fernandez, Chris		New York (NL), Vs Niemann, Jeff	560	Wilkin, Tim Williams, Rick	
Florida, Vs		No-Hitters		World Series, Shares	
Foley, Tom		Nomo, Hideo		Young, Delmon	
Fossum, Casey		Nuñez, Franklin		Youngest Teams, Majors'	103
Front Office Directory					
	2	Oakland, Vs	354	Ziegler, Jeff	14
Gallagher, Guy	2 38	Oakland, Vs Opening Day Lineups		Ziegler, JeffZimmer, Don	14 34
Garcia, Angel	38 103	Oakland,Vs Opening Day Lineups Opponents	194	Ziegler, Jeff	14 34
	2 38 103 210	Oakland, Vs Opening Day Lineups	194	Ziegler, Jeff	14

The 2005 Media Guide was published by the Devil Rays Public Relations Department: Rick Vaughn, Chris Costello, Carmen Molina and Jason Latimer. Thanks also to Eric Ruiz, David Vincent (National Baseball Hall of Fame), the Elias Sports Bureau, Jeff Chernow and Stats Inc., Howe Sportsdata International and Baseball America, Photography: Skip Milos, Rick Vaughn, Charles Parker and Liz Lauck. Printed by Martin Lithograph Inc. Cover Design: Erik Ruiz. Layout and design by Charles Parker. ©2005 Tampa Bay Devil Rays.



Front Office Directory

Tampa Bay Devil Rays Baseball Club, Tropicana Field, One Tropicana Drive, St. Petersburg, FL 33705 General Information (727) 825-3137 Website: www.devilrays.com Toll-Free Information and Tickets 1-888-FAN-RAYS (326-7297) Public Relations (727) 825-3242, Public Relations Fax (727) 825-3111

OWNERSHIPGROUP

P.J. Benton, Joseph Chlapaty, Mel Danker, Franklin Eck, Florida Progress Corporation, Claude Focardi, Jim Goodmon, Robert Kleinert, Gary Markel, Arthur Nagle, Vincent Naimoli, Daniel O'Connell, Frank Richardson, Lance Ringhaver, Thomas Sansone, Gus Stavros, Stuart Sternberg, Stephen Waters

Frank Richardson, Lance Ringhaver, Thomas Sansone, Gus Stavros, Stuart Sternbe	rg, Stephen Waters
FFICERS	
Managing General Partner, Chief Executive Officer	Vincent J. Naimoli
OfficersDavid J.Auker, John Browne, Veronica S.	Costello, John P. Higgins,
Chuck LaMar, Rick Nafe, Matthew P. Silverman, J	
Executive Assistant to the Managing General Partner	
Administrative Assistant to the Managing General Partner	Jennifer Lyn Tran
DMINISTR <i>A</i> TION	
Senior Vice Presidentof Administration/General Counsel/Chief Financial Officer	John Higgins
Vice President of Planning and Development	Matt Silverman
Director of Business Administration	Bill Wiener, Jr.
Controller	Patrick Smith
Supervisor, Accounting	Sandra Faulkner
Purchasing Coordinator	
Benefits Coordinator	Debbie Perry
Accounts Payable Coordinator	Sam Reams
Payroll Supervisor	
ASEBALLOPERATIONS	
Senior Vice President, Baseball Operations/General Manager	Chuck LaMar
Director of Major League Administration	
Assistant General Manager	
Assistant General Manager	Scott Proefrock
Director of Player Development/Scouting	
Special Assistant to GM	
Special Assistant to GM/Scouting	
Senior Baseball Advisor	
Assistant, Player Development/Scouting	Mitch Lukevics
Assistant Scouting Director	R.J. Harrison
Field Coordinator	
Assistant to Baseball Development	Andrew Friedman
Administrative Assistant, Scouting	
Administrative Assistant, Player Development	Giovanna Rodriguez
Medical Director	Dr. James Andrews
Medical Team Physician	Dr. Michael Reilly
Orthopedic Team Physician	Dr. Koco Eaton
Head Athletic Trainer	Ken Crenshaw
Assistant Athletic Trainer	Ron Porterfield
Strength and Conditioning Coach	Kevin Barr
Video Coordinator	
Director of Team Travel	Jeff Ziegler
Equipment Manager, Home Clubhouse	
Assistant Manager, Home Clubhouse	Jose Fernandez

BUSINESS OPERATIONS	
	5
Senior Vice President of Business Operations	David J.Auker
Administrative Assistant	Silvia Bynes
Vice President, Employee & Guest Relations	Jose lavarez
Vice President of Community Relations & Business Affairs	Veronica Costello
Executive Director, Community Development and Rays of Hope Foundation	
Director, Community Relations	
Community Relations Assistants	erie Lewison, Shaun Gurd
Manager, Promotions & Advertising	Dobbio Prooks
	Debble brooks
MARKETING	
Vice President, Marketing	John Browne
Senior Director, Corporate Partnerships/Broadcasting	Larry McCabe
Directors of Corporate PartnershipsAaron Cohn, K	levin Gallagher, P.J. Laferla,
G	eorge Manias, Dana Metz
Managers of Corporate Partnership CoordinationErin	Buscemi, Jason Wilmoth
Account Executives, Corporate PartnershipsW	es Engram, Kraig Obarski
Manager of Sponsorship Coordination	Beth Bohnsack
Manager of Corporate Partnership Coordination & Television Operations	Joe Ciaravino
PUBLICRELATIONS	
Vice President, Public Relations	Rick Vaughn
Public Relations Coordinator	Carmen Molina
Director, Media Relations	Chris Costello
Media Relations Coordinator	
Website Producer, Major League Baseball Online Services	Eric Helmer
Website Beat Writer, Major League Baseball Online Services	Paul C. Smith
SALES	
Vice President, Sales	TRD
Director, Event Productions & Entertainment	
Manager of Print and Graphic Production	Charles Parker
Manager of Video and Graphic Production	lason Rundle
Assistant Event Producer	Stephanie Renica
Graphic Designer and Photo Manager	Frik Ruiz
Video Producer	Doug Elsberry
Matrix Producer	
Public Address Announcer	
Director, Ticket Operations	
Assistant Director, Ticket Operations	Ken Mallory
Ticket Operations Representative	Karen Richardson
Customer Service Director	ohn Heffernan
Customer Service RepresentativesCraig C	hampagne, Kristi Capone
Director of Sales	Clark Beacom
Senior Account ExecutivesBrian Ross, Je	
Account ExecutivesRyan Shirk, Josh Muirhea	
Scott	Blanchard, Tony Dispenza
Group Sales RepresentativesBarry Jones, Lacey Koerner, I	Kristin Aiello, Carey Cox,
Jerry Garland, Mandy Law, S	Scott Epp, Karin Beckman
STADIUMOPERATIONS	
Vice President, Operations/Facilities	Rick Nafe
Administrative Assistant	
Building Manager	
Event Manager	
Event Coordinator	Todd Hardy
Manager, Suites/Customer Liaison Services	Cass Halpin
Booking Coordinator	
Head Groundskeeper	Dan Moeller
Director, Audio/Visual Services	Ron Golick





Vincent J. Naimoli

Managing General Partner and Chief Executive Officer

The man who secured Tampa Bay's long-awaited Major League Baseball franchise on March 9, 1995, continues to work as hard as anyone to build a championship team.

Taking the torch from a long line of community leaders, in 1991 Naimoli accepted the challenge of bringing the National Pastime to the region. Summoning the grit and

problem-solving savvy that took him from a humble start in Paterson, N.J., to an NROTC scholarship at Notre Dame (U.S.M.C. option), two master's degrees, the engineering and business worlds, and legendary status as a corporate turnaround specialist, he rallied civic and financial backers to the baseball cause. Naimoli had the ticket-buying public behind him, too, and on March 31, 1998, a \$250-million-a-year economic entity began play at Tropicana Field.

Naimoli forged a naming-rights deal with Tropicana Products that will enable St. Petersburg to receive payments of more than \$13 million over the life of the contract, and he and fellow Rays owners paid for improvements at The Trop and the club's spring stadium, Progress Energy Park, Home of Al Lang Field. He insisted that Tropicana Field's design reflect baseball traditions, among them asymmetrical outfield dimensions, seats close to the action, and dirt base paths. Ever the engineer, he let innovation enhance that traditional feel by arranging the purchase of a revolutionary grasslike playing surface, FieldTurf, for the air-conditioned dome before the 2000 season, earning unanimous approval from the league, players, fans and media. Old-time details blend with modern comforts to create a stadium ranked second in the majors by a group of fans who watched games at every one on their 30 Ballpark Millennium Tour.

While building a franchise from within, Naimoli also has focused on the game's welfare. In addition to serving on MLB's committees for International Relations, Legislative Affairs and Equal Opportunity, he was named in January 1999 to the Blue Ribbon Task Force on Baseball Economics, whose recommendations addressed longstanding problems.

On May 8, 2004, he was be inducted into the National Italian American Sports Hall of Fame along with fellow inductees Dan Marino, John Calipari and Frank Viola. In January of this year, Naimoli was chosen as an Honorary Chief Master Sergeant at MacDill Air Force Base in Tampa.

As CEO of Anchor Industries International, Naimoli was voted 1995 Florida Entrepreneur of the Year in the "turnaround" category. In 1999 he joined former First Lady and current Senator Hillary Clinton, Senator John Glenn and Chief Justice of the Supreme Court William Rehnquist in receiving the Ellis Island Medal of Honor from the National Ethnic Coalition of Organizations. He also has served on financial and athletic committees at alma mater Notre Dame, as well as serving as Chairman of the Notre Dame College Business Administration Advisory Council. In addition, he chaired the University of Tampa Board of Trustees, and serves on the board at Fairleigh Dickinson University, where he earned an M.B.A. magna cum laude before completing Harvard Business School's advanced management program in 1974. In the community, Naimoli has received numerous honors for service, including the first Bridging the Bay Award, in 1996.

One of four children of a second-generation Italian immigrant who worked for the New York subway system and became a self-taught stationary engineer, Naimoli graduated from Notre Dame in 1959 out of Paterson Central High School. He still attends Fighting Irish football games with his wife, Lenda, who retired as an Eastern Airlines flight attendant after 24 years and who has an identical twin, Mrs. J.E. (Glenda) Young. He has four daughters — Christine, an Arizona State graduate; Tory Ann Jarvis, Stephens College and Kellogg Graduate School alumna; Alyson, a Notre Dame graduate; and Lindsey, currently matriculating at Notre Dame — and three Jarvis grandchildren: Jack Burke, Matthew Vincent and William Joseph.



Chuck LaMar

SeniorVice Presidentof BaseballOperations and General Manager

Senior Vice President and General Manager Chuck LaMar begins his tenth season with the Rays as he continues to operate the club's baseball operations with a heavy emphasis on scouting and player development. As a result, the Rays have a developed a heralded nucleus of young players including All-Star Carl Crawford, Rocco

Baldelli, Delmon Young, B.J. Upton, Scott Kazmir, and Dewon Brazelton, a group whose average age is just under 22 years.

All were acquired through the draft except Kazmir who was obtained in a trade with the New York Mets last July.

LaMar has assembled an experienced and respected baseball operations staff and has led them through nine amateur drafts in addition to the expansion draft.

As testament to his scouting acumen, LaMar was named to the selection committee for the 2000 United States Olympic Gold-Medal-wining team and to the advisory committee for the 2000 Major League Futures All-Star Game. The previous year he was named to the Pan Am Games Selection Committee.

Chuck has been a leader in the community as well. The Chuck LaMar Mercury Marine Grand Slam Celebrity Fishing Tournament, contested the past seven Novembers in the waters off St. Petersburg, has raised more than \$1 million for the Tampa-based Pediatric Cancer Foundation. LaMar has been involved in a number of other local charities, including the YMCA, the Boys & Girls Clubs of Tampa Bay, Clearwater for Youth and the Suncoast Children's Dream Fund.

LaMar came to the Rays shortly after the franchise was founded in 1995, following five years in Atlanta as director of scouting and player development and then assistant general manager for player personnel. With the Braves, LaMar helped oversee a minor league system that national publications repeatedly ranked No. I, and he helped implement baseball's first minority intern program in the areas of scouting and player development. With Tampa Bay in 1996, he established the Career Initiative Program, which promotes diversity by exposing members of minority groups to the player development, scouting and conditioning aspects of baseball.

LaMar started his major league career in 1985 as a scouting supervisor with the Reds, helping build a world champion as he later did with the Braves. He directed Pittsburgh's minor league operations in 1989 and 1990, and the Pirates won their last three division crowns in 1990-92.

The native of Twin Falls, Idaho, captained three sports at Madison High School in Houston, Texas. He was baseball captain at Texas Christian, leading TCU in the Southwest Conference hitting in 1977, graduating in '78. He taught and coached at St. Thomas High in Houston, then served as an assistant coach at Indiana and head coach at Mary Hardin-Baylor, in Belton, Texas.

Three members of Chuck's family played minor league ball: grandfather Charles Hart LaMar, father Charles William LaMar, and younger brother Danny, a first-round draft choice of the Reds in 1979. Chuck, wife Cheryl and Sarah (22), Emily (20) and Charlie (12) reside in Clearwater.



John P. **Higgins** SeniorVice Presidentof

Administration/Gener@ounsel

ohn P. Higgins joined the Devil Rays organization as its first employee on April 1, 1995, when he was named the team's senior vice president and general counsel. He serves as the team's attorney, managing all contractual and legal matters, in addition to working closely with the sales,

marketing and baseball operations departments. In April of 1999, his duties were expanded when he was named chief financial officer, and in that capacity he oversees the organization's accounting, finance and office administration.

Higgins has practiced law in the Tampa Bay area since 1979, specializing in corporate, commercial and real estate law. He is also a certified public accountant. For three years, he represented Vince Naimoli and the rest of the Tampa Bay ownership group in its efforts to acquire a Major League Baseball franchise. In addition to his responsibilities with the Devil Rays, he is "of counsel" to the Holland & Knight law firm.

Higgins received his bachelor of business administration degree from the University of Notre Dame in 1975 and his juris doctorate degree from Duke University School of Law in 1979. He resides in St. Petersburg, his home since 1960, with his wife, Robin, and sons, Sean Patrick (19) and Patrick Ryan (16). He has served as chairman of the St. Petersburg Area Chamber of Commerce and the Pinellas Association for Retarded Children and on the boards of numerous area charitable and civic organizations. He currently serves on the Board of Trustees of St. Petersburg Catholic High School



David J. Auker SeniorVice Presidentof BusinessOperations

twenty-one year veteran of sports administration, Dave Auker returned to the Devil Rays on December 1, 2003 as Senior Vice President of Business Operations. In his new role, Auker oversees Customer Relations, Ticket Sales, Marketing Partnerships, Public Relations and Community Relations.

He previously had served as the Rays Vice President of Sales & Marketing in 1998. Prior to the Rays, he worked in a variety of sales and marketing roles with the Detroit Pistons and Cleveland Cavaliers of the NBA. Most recently, he held the position of Senior Vice President of Business Development for Palace Sports & Entertainment in Auburn Hills, Michigan.

Auker, a 1983 graduate from Grove City College in Pennsylvania has a B.A. in Business Administration.

Dave and his wife, Louise, have three daughters.



John **Browne**

Vice President, Marketing

ohn Browne joined the Devil Rays in April 1997 as director of corporate sales and was promoted to vice president in May of 1999. He was in the Chicago White Sox organization for six years, the first three as general manager for Class A Sarasota, where he was named Florida State League Executive of the Year in 1993. Before moving up to manage Chicago's sponsorship sales and broadcast operations, he

oversaw spring operations in the years Bo Jackson made his comeback and Michael Jordan pursued a career in pro baseball. Before joining the White Sox in 1991, the summa cum laude St. John's graduate was general manager of the Burlington (N.C.) Indians, a Cleveland rookie affiliate. Browne, a native of Wayne, N.J., lives in Palm Harbor with wife Anne and their sons, John III (9) and Patrick (5).



Veronica S. Costello Vice President

for Community Relations and Business Affairs

President for Community Relations and Business Affairs for the Tampa Bay Devil Rays and becomes the first woman named to the Rays' senior management team. The newly created position includes responsibility for the club's com-

munity programs and charitable causes as well as developing strong partnerships with area businesses and organizations.

Costello also served in several senior management positions for the Tampa Bay Buccaneers during her eight years with the team. Before leaving in the fall of 2003, she was Executive Director of the Buccaneers' Glazer Family Foundation. She was also Vice President of Sales Administration, where she managed record team ticket sales while overseeing the selling of luxury suites and club seats at the new Raymond James Stadium.

During the past year, she has provided consulting services to a variety of corporate and non-profit clients throughout Florida and the U.S., including the Devil Rays.

Costello, a Florida native and graduate of Florida State University, has lived in the Tampa Bay area for almost 20 years. After serving nine years as legislative aide in Tallahassee, she was named central Florida liaison to U.S. Senator Bob Graham in 1986. She later served as Vice President of Public Affairs for both Hill and Knowlton and Tucker Hall with a concentration on corporate positioning, issues management and community relations. She is married to Harry Costello and has two stepsons, Brian and Mark. They reside in Tampa.

FIRST EMPLOYEE

John P. Higgins, Senior Vice President and General Counsel, joined the Devil Rays organization as its first employee on April 1, 1995.



Rick **Nafe**

Vice President, Operations and Facilities

A prominent member of the Tampa Bay sports scene for the past two decades, Rick Nafe was named Vice President of Operations/Facilities on October 22, 1996.

Nafe joined the Devil Rays from the Tampa Sports Authority (TSA) where he served as Executive Director since 1992. He joined TSA as Director of Operations in 1980.

During his tenure as Executive Director, Nafe coordinat-

ed efforts with Tampa and Hillsborough County to build Legends Field for New York Yankee spring training, the St. Pete Times Forum as a home to the Tampa Bay Lightning and secure and design the new Raymond James Stadium for the Tampa Bay Buccaneers and USF Bulls.

Nafe served as venue host and committee chairman for Tampa's Super Bowl XVIII and XXV. He also was a member of the National Football League's operations staff for nine other Super Bowls.

Rick was instrumental in creating the Stadium Managers Association in 1985, and served as President during its first twelve years of existence. He currently serves that organization as a board member and program chairman. Additionally, he is heavily involved in all types of community work.

Nafe is a native of Miami and a 1975 graduate of Florida State University. He and his wife, Ellen, have three children: Travis (23), Parker(21) and Katie, (19).



Matthew P. Silverman

Vice President, Planningand Development

att Silverman joined the Devil Rays in May 2004. In his newly-created role, Matt interfaces with all departments of the organization, with a focus on business planning, process engineering and value enhancement. He also oversees a number of special projects.

Before joining the Devil Rays, Matt served as a consultant for a number of financial firms in New York City. From 1998 to 2003, Matt worked for Goldman Sachs in its Merchant Banking Division and its Firmwide Strategy Group. In 1998, Matt received a bachelor in economics from Harvard University. A native of Dallas, TX, Matt currently resides in Tampa.



Jose **Tavarez**

Vice President, Employee and Guest Relations

Jose Tavarez joined the Devil Rays in October 2000 as director of guest services and was promoted to vice president in January 2002. He is responsible for all aspects of customer service and fan comfort at Tropicana Field, as well as developing and administering employment policies and procedures, staff recruiting, internship programs, equal-

opportunity compliance and monitoring.

Tavarez served 27 years in the United States Air Force, reaching the rank of command chief and senior adviser at McGuire Air Force Base, in Wrightstown, N.J. He advised the commander on welfare and morale issues affecting 120,000 service people in 15 countries. He also earned a bachelor of science degree in economics, graduated first in his Non Commission Officer Leadership School class, and won the prestigious Tactical Air Command Aircrew of Distinction.

Jose was born in Santiago, Dominican Republic, and raised in New York City. He graduated from Aviation High, in Queens — the only Federal Aviation Administration-approved high school in the country. In addition to training as a helicopter flight engineer, he has 26 years of executive management experience in public relations, human resource administration, finances and logistics. Jose and his wife, Celia, live in Lithia with sons Joe (19) and Gabe (17).



Rick **Vaughn**

Vice President Public Relations

Rick Vaughn, Rays VP of public relations since April 15, 1996, begins his 18th season in Major League Baseball and 22nd in pro sports.

At the 2003 Baseball Winter Meetings he received the prestigious Robert O. Fishel Award for Public Relations Excellence. The award, named after the long-time baseball executive, goes to the "Active, non-uniformed representative

of Major League Baseball whose ethics, character, dedication, service, professionalism and humanitiarianism best represent the standards propounded by Robert O. Fishel."

In November, 2002 he served as public relations director for the Major League Baseball All-Star team's tour of Japan. He spent 10 years in the Baltimore Orioles' PR office, the last five as director of public relations, and then two as director of communications for the NFL's Washington Redskins before joining the Rays. Vaughn began his career with American University and the Washington Federals of the United States Football League after graduating in 1979 from George Mason University, where he threw the first no-hitter in school history. Alexandria, Va., two years ago named the former T.C. Williams High right-hander among its 100 greatest high school athletes.

The native of Washington, D.C., and his wife, Sue, reside in Palm Harbor with daughters Amanda (19) and Elissa (15).



Dick **Crippen**

Executive Director of Community Development and the Rays of Hope Foundation

fter 36 years of broadcasting Tampa Bay sports, Dick Crippen became the Devil Rays' first executive director of community development on Dec. 31, 1999. In 2001, he took on the same role with the Rays of Hope Foundation, which assists agencies and charitable causes, particularly those dedicated to children. In addition to help-

ing community efforts, Crippen emcees game activities, keys the club's speakers bureau, and aids in ticket and sponsorship sales. The former sports director at Channel 10 (1965-1981) and Channel 8 (1981-1999) lists four Florida Outstanding Sportscaster of the Year awards among many honors. Crippen and his wife, Penny, live in St. Petersburg. They have two children: Kevin (35) and Wendy (32).



Scott **Proefrock**

AssistantGeneral Manager

ne of Chuck LaMar's first acts with the Rays was to name Scott Proefrock director of baseball administration on July 27, 1995. He rose to assistant GM on Jan. 7, 1997, and aids LaMar with trades, free agent acquisitions, arbitration, player development and scouting. Proefrock's duties include negotiating contracts, preparing budgets, interpreting the Basic Agreement and Major League Rules, and maintaining baseball data systems.

Proefrock, a certified public accountant, served LaMar in scouting and player development with the Pirates (1987-90) and Braves (1990-95) after graduating from William & Mary and earning a master's in sports management from the University of Massachusetts. The native of Dayton, Ohio, lives in Tampa with his wife, K.K., and their children, Casey (8), Megan (6) John (2), and Kate (2).

PROGRESS ENERGYWALKWAY

Leading the way through the main parking lot on the east side of the entrance to Tropicana Field is Sunsations, The Progress Energy Walkway, the largest ceramic tile mosaic mural in the Southeast and one of the five largest in the country. It is 900 feet long by 30 feet wide and contains 1,849,091 tiles. The mosaic is an impressionistic design of the sun and sea, for which Florida is famous. The design is complete with sand, beach towels, water, fish, sharks, turtles, and devil rays. The walkway also features a sophisticated sound system that plays thematic music and play-by-play descriptions of the game in progress. Theatrical lighting in different shapes and configurations heightens the night-time experience. The sun is artfully depicted in a dramatic, arched, 23-foot high original steel structure that forms the gateway to the stadium.



Bart **Braun**

AssistantGeneralManager

Braves on July 27, 1995, and was promoted to assistant GM for baseball operations on Jan. 7, 1997. Braun, an Oakland 1976 third-round draft choice who twice reached Triple-A while pitching seven years in the minors with the Athletics, Indians, Blue Jays and Angels, began his scouting career with the Tigers in 1983. He joined the Pirates' scouting department the next

year and in 1989 became Pittsburgh's regional scouting supervisor. In 1991, he moved to Atlanta, where he served the Braves as national scouting supervisor. The native of Vallejo, Calif., who attended Solano Junior College (Fairfield, Calif.), also served as a pitching coach in the Angels' system for two years. He and his wife of 25 years, Patricia, have one son: Bart, Jr. (2/8/82).



Cam **Bonifay**

Director of Player Personnel& Scouting

am Bonifay joined the Devil Rays on Nov. 19, 2001, filling a new position as Director of Player Personnel. His duties include overseeing player development and scouting departments. Prior to coming to Tampa Bay, Bonifay spent 13 years with the Pittsburgh Pirates, the last eight as senior vice president and general manager. The Sporting News named him Major League Executive of the Year in 1997. He received the

"Service to Baseball" award in 1997 from the Topps Company. Bonifay, born in St. Petersburg, was an All-America first and third baseman and a football kicker at Georgia Tech, graduating in 1974 with a degree in industrial management. He played a season in the St. Louis system before scouting for the Reds and Cards. His father, Bob, was GM of the St. Petersburg Saints in the 1950s and a business manager and GM in the Detroit and Cincinnati chains. Cam's family includes wife Leigh and six children: Rays scout Jonathan (30), Pittsburgh Pirates' minor league player Josh (27), Jennifer (26), Ryan (15), Michael (13) and Anna (6).

RAYS TOP \$1 MILLIONIN CHARITABLE GIVING FOR 7TH STRAIGHTYEAR

In 2004, the Devil Rays organization topped \$1 million in charitable giving for the seventh straight year. That generosity was directed at some 800 charities in the Tampa Bay area.



Mitch **Lukevics**

Assistantto Player Developmentand Scouting

the Rays on Nov. 9, 1995, serving as pitching coach for the Gulf Coast League team through 1996 and taking his current position in 1997. The 1975 White Sox second-round pick worked in the Chicago farm system as a pitching coach (1981-85) and minor league administrator (1986-1988) before directing the Yankees' minor league operations from 1989 to 1995. As

a pitcher, Lukevics was 24-5 at Penn State, where he earned a degree in health and physical education, and hurled 8 1/3 innings in a 3-1 loss to Arizona State in the Nittany Lions' College World Series opener his freshman year, 1973. He went 42-39 in 176 games over six seasons with White Sox affiliates. Mitch and his wife, Karen, reside in Tampa with their two children, Matt (22) and Megan (19).



Tim Wilken

SpecialAssistantto the General Manager/Scouting

im Wilken was named Special Assistant to the General Manager on August 13, 2003. His duties for 2005 will include assisting in overseeing the scouting department.

Wilken, now in his 27th season and a graduate of nearby Dunedin High School, served the Toronto Blue Jays organization as an area scout, minor league coach and manager, national cross checker and U.S. Scouting Director before he was named vice

president of baseball operations on October 31, 2000.

While he was the Jays' U.S. Scouting Director the club signed future major leaguers Billy Koch, Vernon Wells, Orlando Hudson, Mike Young, Jay Gibbons, Craig Wilson, Casey Blake, Felipe Lopez Alex Rios and Josh Phelps. It was while Wilken was national cross-checker that the Jays drafted Shawn Green, Shannon Stewart, Roy Halladay, Steve Karsay, Chris Carpenter and Ryan Freel.

As an area scout, Wilken was involved in the signing of future major leaguers Jimmy Key, Mike Sharperson, Pat Borders, Derek Bell, Rob Ducey and Kevin Cash.

He began his career in 1979 when he was hired as an area scout by Blue Jays General Manager Pat Gillick. He was a coach for the Blue Jays affiliate at Medicine Hat in the Pioneer League in 1980 and coached and managed the Bradenton Blue Jays of the Gulf Coast League in 1981.

Wilken was named National Cross-checker in 1989, then was promoted to Director of U.S. Scouting in 1995.

Wilken attended St. Petersburg Junior College and Spring Hill College in Mobile, Ala.

His father, Karl, pitched in the St. Louis Browns and Washington Senators organizations. Tim has one child, Karis, born January 22, 1993. The Dunedin, Fla., resident is engaged to Sheri Clark.



Rick Williams

Special Assistant to the General Manager

Rick Williams was named Special Assistant to the General Manager on December 6, 2004, re-joining the Rays organization. Rick was Tampa Bay's first major league pitching coach, serving in the capacity all of 1998 and 1999 and part of the 2000 season. This will be the 48-year old's 29th season in professional baseball as a player, coach, manager, scout or special assistant.

Following his initial stint with the Rays, he joined the Florida

Marlins as a pro scout and was later promoted to director of player development. Under his guidance in 2001, the Marlins organization finished 54 games over .500 at 373-319 (.539). Most recently Rick has served as a pro scout for the Montreal Expos the last three years. He also coached in both organizations a combined 17 years before being named to the Devil Rays first coaching staff. In that inaugural season he guided the Rays staff to the fourth-best ERA (4.35) in the American League, the best finish of any expansion team.

Rick has managed, coached and played in all four major winter leagues, and was a part of two Caribbean Championship clubs.

He was signed by the Montreal Expos as a free agent after attending the University of South Alabama, where he played under former major league manager Eddie Stanky. He reached the Triple-A level in just his second season but an arm injury ended his playing career after four years.

He is the son of former major league manager Dick Williams.

Rick and wife, Suzanne, make their home in St. Petersburg with children Marissa (20) and Ricky (17).



R.J. **Harrison**

AssistantScoutingDirector

Coordinator before being named to his current post on Dec. 6, 2004.

Prior to joining the Rays he spent eight seasons as a manager or coach in the Seattle Mariners and San Francisco Giants organizations.

He was drafted as a catcher by the St. Louis Cardinals in 1975 and was a member of the Florida State League champion St. Petersburg Cardinals that season. He converted to pitcher the following year and played six more seasons in the Cardinals and Mariners systems before moving to the dugout.

R.J. attended Arizona State University and played in two College World Series. He and wife of 26 years, Jane, have two daughters, Lauren (21) and Anna (18). They reside in Phoenix.



Sandy **Dengler**

Director of Major League Administration

S andy Dengler enters her 28th season in pro baseball. She joined the Devil Rays in December 1997 as assistant to the general manager and in 2001 was promoted to her current post, in which she aids the GM and assistant general managers in the day-to-day functioning of the baseball operations department. Her duties include negotiating contracts with players who have up to three years of big league service. Sandy spent

nine years as business manager of the Pirates' facility in Bradenton after 13 as a Major League Baseball administrator in player relations, a job in which she analyzed player salaries and provided fiscal data to the clubs. The Syracuse graduate owns an M.S. degree in industrial labor relations from Cornell. She and husband Julius live in Bradenton and have two sons, Kyle (24) and Wesley (21).



Jeff **Ziegler**

Team Travel Director

eff Ziegler was named to his post on Jan. 21, 1999. His duties include securing the team's air and ground transportation, hotel accommodations, ticket requests and per diem for coaches, players and staff. Ziegler spent 13 years with the St. Petersburg Police Department as a patrol officer and a detective for vice/narcotics and internal affairs. In 1997 and 1998, he

served Major League Baseball as resident security agent assigned to the Devil Rays, assisting the club during the November 1997 expansion draft and its startup at Tropicana Field the next year. Ziegler, a native of Warren, Ohio, moved to Florida in 1986 with his wife, Kathy, and received his bachelor's degree (cum laude) from Saint Leo College (now University), in Pasco County. Ziggy and Kathy live in Parrish with son Jordan (15) and daughter Allyssa (11).

2004TEAMHOTELS

AnaheimDouble Tree (Anaheim)(714)634-4500
(714)978-2370 (FAX)

Mariottinner Harbor(Baltimoæ) (410)962-0202 (410)625-7892 (FAX)

WestinCopley Place (Boston) (617)262-9600 (617)424-7483 (FAX)

Westin Michigan Avenue (Chicago) (312)943-7200 (312)397-5580 (FAX) Hyatt Regency (Cleveland) (216)575-1234 (216)575-1690 (FAX)

The Ritz Carlton (Detroit) (313)441-2000

(313)441-2051 (FAX)
The FairmontKansasCity

(816)756-1500 (816)756-1635 (FAX) **MarriottMarina**

(Florida) (954)463-4000 (954)527-6705 (FAX) **MarriottCity Center(Minnesota)**(612)349-4000
(612)332-7165 (FAX)

Westin Times Square (NY) (212)201-2700 (212)201-2701 (FAX)

RenaissanceParc 55 (Oakland) (415)392-8000 (415)403-6602 (FAX)

SheratonSeattle (Seattle) (206)621-9000 (206)621-8441 (FAX)

WestinHarbour Castle(Toronto)(416)869-1600
(416)869-0573 (FAX

(416)869-0573 (FAX) ArlingtonHilton

(Texas) (817)640-3322 (817)633-1430 (FAX)

WestinCincinnati (573)621-7700 (573)852-5760 (FAX)

WestinConvention Center(Pittsburgh) (412)281-3700 (412)227-4500 (FAX)

RAYS INTHE COMMUNITY



On Nov. 6, Rays several Rays players and cocches, including Aubrey Huff, conducted an instructional clinicfor the players from the Hardee County Little League in Wauchula. That community was among the hardest hit by the hurricanes that crossed the penninsula in the summer of 2004.

he Tampa Bay Devil Rays and its charitable arm, the Rays of Hope Foundation, continued their commitment to giving back to the community in 2004 with more than \$1 million in grants, in-kind contributions and game tickets to more than 800 organizations in the West Central Florida region. Whether it be the restoration of youth baseball fields, hurricane relief or response to numerous donation requests, the Rays and its Foundation remain focused on helping our youth, supporting education and endorsing general wellness and prevention programs.

When disaster struck the State of Florida in what was the most active hurricane season in the state's history, the Rays responded in several ways. Initially, the club partnered with the United Way of Tampa Bay and set up collection points at home games in August and September to aid relief efforts for those affected by the hurricanes. \$65,000 was contributed by fans, players, coaches and the Rays organization along with several tons of supplies.

In November, Rays players Aubrey Huff, Doug Waechter and Matt Diaz and coaches Lee Elia and Tom Foley conducted an instructional clinic for the players from the Hardee County Little

League in Wauchula, an area particularly hard hit by the storms. The Rays provided instruction to the Little Leaguers, gifts, and delivered a much needed morale boost to the league and its supporters. The players also presented a check from the Rays of Hope Foundation to help the league replace baseball equipment lost in the storms.

The Rays Youth Baseball Field Renovation Program followed up its Belmont Heights Park renovation with another Little League field, Rowlett Park in Tampa. The project started with volunteers from MetLife, Devil Rays staff and the City of Tampa Parks and Recreation



Jorge Cantu gets a treat from a young patient at The Children's Hospital at St. Joseph's.

Rays in the Community continued

Department painting 10 baseball field dugouts and one very large concession stand. Little League Baseball International, MetLife and the Rays of Hope Foundation contributed the money for irrigation systems for all the fields. The fields will be ready in time for the start of the Little League season.

In mid-July, the Devil Rays hosted the RBI (Reviving Baseball in Inner Cities) Southeast Regional Tournament at the Raymond A. Naimoli Complex, with the championship game being held at Tropicana Field. Nearly 300 children from Memphis, Atlanta, Miami, Bradenton, Tampa, St. Petersburg and Clearwater participated in three divisions. The winners of each division advanced to the RBI World Series in Detroit. RBI is a grassroots outreach program designed to promote interest in baseball, increase the self-esteem of disadvantaged children and encourage kids to stay in school. Managed by Major League Baseball in partnership with the Boys and Girls Clubs of America and Rawlings Sporting Goods, the RBI program reaches over 120,000 youth playing in 185 cities worldwide. The Rays have sponsored leagues in Tampa and St. Petersburg since 1997.

Most of the Rays' monetary contributions in 2004 were given by its Rays of Hope Foundation. The Foundation presented major gifts to the YMCA of Greater St. Petersburg, Gulf Coast Division of Children's Home Society of Florida, Hillsborough Education Foundation, Pinellas County Education Foundation and St. Anthony's Hospital Foundation.



Rays players at MacDill Air Force Base in Tampa.

Centerplate, the Rays' concessionaire, once again worked with the Rays and local charities who were given the opportunity to raise money at Devil Rays home games. This was done by volunteers manning the concession stands, a community partnership that has help raised about \$4.625 million for Tampa Bay area charitable organizations in the Rays seven years of existence.

The Rays hosted their Fourth "Grand Slam Gala" in March to benefit the Rays of Hope Foundation and its programs. All of the team, players and coached attended the party which raised more than \$60,000 last year.

The Rays and the Muscular Dystrophy Association "Shirts Off Our Back" night is when fans buy chances to win the game-worn uniform tops of each player following the last home game of the season. This night has helped the Muscular Dystrophy Association raise close to \$100,000 the past seven seasons. The Rays organization has proudly donated the uniforms for such a worthy cause. The 2005 "Shirts Off Our Back" Day will be on October 2 vs. Baltimore.

The Rays annual community relations caravans made more than 25 stops in the Tampa Bay area the week of February 5-13. Rays players, broadcasters, front office staff and Raymond, the team mascot, met fans throughout the region. Visits to Tampa's MacDill Air Force Base; Boys and Girls Clubs, the Science Center in St. Petersburg, St. Joseph's Children's Hospital and All Children's Hospital in St. Petersburg were included in the itinerary. Players, coaches and front office staff attended luncheons hosted by the Chambers of Commerce in Pinellas, Manatee/Sarasota Counties and Tampa.

In 2001, the Devil Rays initiated the Tony Saunders Courage Award given annually to a local student/athlete who best exemplifies the courage, character, competitive desire and fighting spirit of the former Devil Rays pitcher. Student/athletes who have either demonstrated extraordinary effort or excelled in their sport while overcoming any form of adversity merit consideration. The



Toby Hall with the youngsters from the Tampa Boys and Girls Club.

winner receives a \$2,500 scholarship from the Rays of Hope Foundation. Last year's winner was Josh Freemyer, a senior at Olympia High School in Orlando.

In partnership with the NAACP, the Devil Rays began an annual \$2,500 scholarship in the name of Hall of Famer Monte Irvin to a deserving minority student athlete from the Tampa Bay area. The 2004 winner was Anthony Dudley a student at the University of Central Florida and a St. Petersburg High School graduate.

The Devil Rays Wives presented a check for \$62,000 to the ALS Association (Lou Gehrig's disease), the proceeds from their annual celebrity dinner where Devil

Rays players served as waiters. The event has raised approximately \$330,000 in six years.

The Chuck LaMar Mercury Marine Grand Slam Celebrity Fishing Tournament in St. Petersburg raised \$300,000 last November 12-14, bringing the seven-year sum to more than \$1 million in total funds generated for the Pediatric Cancer Foundation.

For the second consecutive year, Rays Manager Lou Piniella hosted the Abilities Golf Tournament in St. Petersburg at the Bayou Club on November 15. The tourney benefited the Abilities Foundation's B&G Endowment Fund which supports the emergency employment, housing and health needs of people with disabilities.

The team hosted its annual Thanksgiving dinner for the needy as more than 25 employees and members of the coaching staff served over 400 meals at Society of St.Vincent de Paul in St. Petersburg. The Rays also hosted their annual holiday party for children from the Boys and Girls Clubs of the Suncoast at Tropicana Field. In addition to the fun and festivities at the party and the opportunity to visit with Rays players, each youngster got a new pair of shoes courtesy of the Devil Rays.

At every Tuesday home game, the Rays host a youngster from either the Make-A-Wish Foundation or the Children's Dream Fund. That youngster serves as honorary bat boy and meets the Rays players and coaches prior to the game.

Former Ray Fred McGriff's five-some won the Third Annual Rays of Hope Golf Tournament on March 1 at the Renaissance Vinoy Resort and Golf Club in St. Petersburg. The sold-out tournament has netted over \$110,000 for charitable causes in the Tampa Bay area during its three years in existence.

Silent auctions featuring unique, autographed memorabilia were held at Tropicana Field at every

Saturday home game. The money raised went to the Rays of Hope Foundation to be used for its grant program.

The Charity Ticket Program supported by Rays players, coaches, owners and season tickets holders combined to donate close to 16,000 for tickets for disadvantaged children to attend Devil Rays games in 2004. Contributors included Danys Baez, Geoff Blum, Jose Cruz, Jr., Toby Hall, Aubrey Huff, Tino Martinez, Trever Miller, Lou Piniella and Don Zimmer.


Raymond shares some fun with children from the Tarpon Springs Boys and Girls Club as part of the 2005 Rays Caravan.



YOUR VIRTUAL PRESS BOX

www.mlbpressbox.com

Statistical Reports,
Box Scores,
Game Notes,
Press Releases,
Press Conferences,
Transcripts,
Online Credentialing,
Headshots and Logos.




Major League Baseball's Virtual Press Box

For accredited media members only.

Brought to you by
THE OFFICIAL SITE OF MAJOR LEAGUE BASEBALL





Lou Manager

Piniella

Louis Victor Piniella

Born: 8-28-43

Bats: R Throws: R

Birthplace: Tampa, FL

HT: 6'2" WT: 225 Residence:Tampa, FL

Tenure: This is his 43rd year in professional baseball, his 37th at the big league level and his 18th

as a major league manager

Position:Outfielder

14

Managing/CoachingCareer

• Named the Rays third manager on October 28, 2002...In two years, the Tampa native has led the Rays to improvements in each year going from 55 wins in 2002 to 63 wins in 2003 to a club record 70 wins in 2004...He has compiled a 133-190 (.412) managing record with the Rays, best managerial record in club history...His predecessors were Larry Rothschild (205-294 .411) and Hal McRae (113-196, .369)...Lou will enter the 3rd year of a four-year contract extending through the 2006 season...The Devil Rays received the rights to negotiate with Piniella and acquired shortstop Antonio Perez from the Seattle Mariners in exchange for outfielder Randy Winn. The transaction was agreed upon by both clubs on Friday, October 18, 2002, and was contingent upon the Rays reaching an agreement with Piniella for their managerial position.

ALL-TIME— Piniella owns a 1,452-1,325 career managerial record for a .523 winning percentage... Piniella is 20th in all-time wins among ML managers...Trails Hall of Famer Earl Weaver who is in 19th place by 28 wins...He ranks 21st all-time in games managed with 2,777. Fred Clarke is 20th on the list at 2,783. Lou is also 41st in all-time winning pct (.523)...Is the only manager to lead two teams to wire-to-wire finishes (1990 Cincinnati and 2001 Seattle)...Led 2001 Mariners to an AL record 116 wins, matching the 1906 Cubs for most in ML history.

AMONGACTIVES — His 1,452 wins are 4th among active managers and his 5 postseason appearances are tied for 4th

most with Dusty Baker behind Bobby Cox (14),Tony LaRussa (9) and Joe Torre (9)...His .523 winning percentage is 5th among actives (minimum 1,000 games).

All-TimeLeaders, ManagerialWins

Connie Mack	3731
2) John McGraw	2763
3) Sparky Anderson	2194
4) Bucky Harris	2157
5) Joe McCarthy	2125
6) Tony LaRussa	2114
7) Walter Alston	2040
8) Leo Durocher	2008
9) Bobby Cox	2002
10) Casey Stengel	1905
11) Gene Mauch	1902
12) Bill McKechnie	1896
13) Joe Torre	1781
14) Ralph Houk	1619
15) Fred Clarke	1602
16) Tom LaSorda	1599
17) Dick Williams	1571
18) Clark Griffith	1491
19) Earl Weaver	1480
20) Lou Piniella	1452

Managers with 1400 wins & 1400 hits

	Wins	Years	Hits	Years
Fred Clarke	1602	(1897-1915)	2672	(1884-1915)
Joe Torre	1781	(1977-2004)	2342	`(1960-77)´
Al Lopez	1410	(1951-69)	1547	(1928-42)
Jimmy Dykes	1406	(1934-61)	2256	(1918-39)
Miller Huggins	1413	(1913-29)	1474	(1904-16)
Lou Piniella	1452	(1986-2004)	1705	(1964-84)

Awards

AL Manager of the Year: 1995, 2001 (BBWAA) 1990, 1995, 2001 (Boston BBWAA) 1995, 2001 (The Sporting News)

ML Manager of the Year: 1995 (AP)

World Series Rings: 3 (1977 and 1978 as a player with the Yankees and 1990 as Manager of the Reds)

Rookieof the Year: 1969

AL All-Star 1972 (player), 2000 and 2001 (coach)

NLAII-Star 1991 (manager)

1,400 OF EACH — On May 31, 2004, Memorial Day, Lou picked up his 1,400th career win, the 23rd manager to do so, with a 7-3 win at Minnesota... He also became the 6th manager ever to win 1400 games and get 1400 hits in the major leagues, only the 5th to do it in the modern era...Piniella and Joe Torre are the only active mangers to accomplish the feat. Lou needs only 48 wins to become only the 3rd manager to get 1500 wins and 1500 hits.

SPRINGTRAINING—In 2004, Lou led the Rays to an 11-8 record, their first-ever winning season in Grapefruit League play... Lou has a 244-229 (.516) record in spring training. His teams have won 20+ games three times: 1992 Cincinnati (22-9), 1994 Seattle (21-9) and 1999 Seattle (20-12).

OPENING DAY — Lou's team's have gone 10-7 on Opening Day.

EJECTIONS — Lou has been ejected 57 times as a manager and 71 times overall, and 7 as a Devil Ray...Among active managers, only Atlanta's Bobby Cox has more (112)...Lou was ejected 3 times last season...Hall of Famer John McGraw was ejected 131 times, believed to be the alltime leader... The Earl of Baltimore, Earl

Most Ejections Active Managers					
Bobby Cox	112				
Lou Piniella	71	(57 as manager)			
Tony La Russa	70				
Joe Torre	50	(43 as manager)			

Weaver, another Hall of Famer, was ejected 98 times.

Tampa Bay 2003-2004

- Led the Rays to a club record 70 wins and their first-ever winning season at home with a 40-38 mark at Tropicana Field... On Feb. 3, 2004 at a Rays off-season caravan stop at the Tampa Chamber of Commerce, Piniella predicted the Rays would not finish in last place, something they had done in the previous six seasons. The Rays finished fourth, three games ahead of Toronto.
- On June 26, the Rays became the first team in history to climb over .500 after being 18 or more games under .500...The Rays were 10-28 on May 19, but went 26-7 in their next 33 games to get to 36-35...They reached a season high 2 games over .500 on July 3 at 40-38.
- During the season, he passed Hall of Famers Wilbert Robinson, Miller Huggins and fellow Tampa native AL Lopez on the all-time list of managing wins. He passed Lopez on June 17 when the Rays won at San Diego.
- The Rays won a club record 12 consecutive games, June 9-22, tied with Houston for the longest win streak in the majors. It was the 2nd longest win streak Lou had ever been involved with as a player or manager behind a 15-game streak with Seattle in 2001. The Rays also lost 12 straight, Aug 27-Sep 10, longest in Lou's managing career, becoming only the 2nd team in major league history to win 12+ in a row and lose 12+ in a row in the same season... The 1987 Milwaukee Brewers also did it.
- The Rays franchise best 20-6(.769) record in June was the best month by an American League team in 2004...It was the 2nd highest win pct. for one month in Lou's managerial career behind the 20-5 (.800) record his Mariners posted in April of 2001.

Trades Involving Managers

- Aug. 3, 1960 Detroit traded Manager Jimmy Dykes to Cleveland for Manager Joe Gordon.
- Nov. 27, 1967 The New York Mets traded pitcher Bill Denehy and \$100,000 to Washington for Manager Gil Hodges.
- Nov. 5, 1976 Oakland traded Manager Chuck Tanner to Pittsburgh for catcher Manny Sanguillen and \$100,000.
- In his first year as manager of the Rays in 2003, he led the club to its greatest improvement from one year to the next going from 55 wins to 63...Only Kansas City (+21) had a greater improvement in the AL...Finished 6th in the BBWAA voting for AL Manager of the Year...Received four 2nd place votes and a third place for a total of 13 points...It was the 12th time he has received consideration for manager of the year...The Rays also improved their overall team numbers in pitching, hitting and defense from the year before.
- On his 60th birthday August 28 the Rays won at Seattle, knocking the Mariners out of first place for good.
- **SEATTLE, 1993-2002** Is the winningest manager in Mariners history with a mark of 840-711 for a .542 winning percentage...Prior to his arrival, the club had one winning season and a .427 winning pct. in its first 16 seasons...In his first season, guided the Mariners to an 82-80 mark in 1993, the second winning season in club history ...The Mariners won 18 more games than in 1992, the largest improvement in the AL.
- Led Seattle to first-ever playoff appearance in 1995...Mariners won first AL West crown with 79-66 mark, a then club-record 13 games over .500.
- Claimed career win #700 April 17, 1996 vs. Detroit...win at Boston May 22, 1996 was his 234th as Mariners skipper, a new club record.
- Led the 1997 club to 90 wins and their second division title in three years...recorded career win #1,000 on August 18, 1999 at Toronto.
- Won 795 games as a manger in the '90s, trailing only Atlanta's Bobby Cox (900)...was coach on AL All-Star team in 2000...earned career win #1,100 Sept. 15, 2000 at Baltimore.
- Led 2000 Mariners to a then club-record 91 wins and the AL Wild Card...team swept Chicago in the Division Series before falling 4-2 to New York in the ALCS.
- Led 2001 Mariners to an American League record 116 wins, matching the 1906 Cubs for most in ML history...defeated Cleveland 3-2 in Division Series before falling to NY in ALCS...was coach on 2001 AL All-Star team.
- Logged career win #1,300 as a manager on Aug. 15 vs. Boston in 2002, his final season at
 Seattle...The Mariners were in first place for 136 days between April 9 and August 23. They fell
 out the next day as Oakland was in the midst of a 35-8 run...The 93 wins were the most by a
 third place team since 1978 when the Milwaukee Brewers finished 3rd in the American League
 East with an identical 93-69 mark.
- CINCINNATI, 1990-92—Was named manager of Cincinnati for the 1990 season and guided Reds to their first pennant since 1976 with a 91-71 mark...Reds set club record with nine straight wins to start season and became first NL team ever to go wire-to-wire under 162-game format...after topping Pittsburgh four games to two in NLCS, pulled off a stunning sweep of the Oakland Athletics in the World Series...was skipper of the 1991 National League All-Stars.
- **NEW YORK, 80s** Began coaching career as a player/hitting instructor with the New York Yankees in 1981...became a full-time coach after his retirement in June of 1984...was named manager of the Yankees for 1986 and led the pin-stripers to a second- place finish in the AL East with a 90-72 mark, the fifth-best record in the Majors...was named General Manager of the Yankees in October of 1987, following the resignation of Woody Woodward...returned to dugout on June 23, 1988 to replace Billy Martin and posted a 45-48 mark over the season's final 93 games...was a special advisor and TV broadcaster for the Yankees in 1989.

Playing Career

- Originally signed with the Cleveland Indians on June 9, 1962...was selected by the Washington Senators in the expansion draft for 1963 and was assigned to Peninsula...was traded to the Baltimore Orioles on Aug. 4, 1964 to complete March 31 deal that sent pitcher Buster Narum to Senators...after 20 games at Aberdeen, made Major League debut with Orioles...was traded back to Cleveland prior to the 1966 season for catcher Cam Carreon...after three seasons at Portland, played in six games with the Indians in 1968.
- Was selected by the Seattle Pilots in 1968 Expansion Draft, but never played in a game for the Pilots as he was traded to expansion cousin Kansas City on April 1, 1969 for outfielder Steve Whitaker and pitcher John Gelnar...collected first hit and scored first run in Royals history...went on to win AL Rookie of the Year honors in 1969, hitting .282 with 11 HR and 68 RBI...received All-Star honors in 1972.
- On Dec. 7, 1973, was traded with pitcher Ken Wright to the New York Yankees for pitcher Lindy McDaniel...spent the next 11 seasons with Yankees...missed most of 1975 with inner ear problem that required mid-season surgery...returned to action in 1976 and finished second in AL Comeback Player of the Year voting.
- Finished in the top 10 in batting in the AL four times: 2nd to Rod Carew in 1972 (.312); 4th in 1974 (.305), 4th in 1978 (.314) and 8th in 1970 (.301)
- Led the AL in doubles in 1972 with 33.
- Had career-high 16 outfield assists in 1974 3rd in the AL. Had 73 assists in the 1970's 5th best among AL outfielders.
- Was an excellent post-season performer batting .305 (43-141)...hit safely in all five 1977 ALCS games and all six 1978 World Series contests...also hit in first three games of 1981 World Series, running his personal WS streak to nine...Had "walk-off" game-winning single with 2 out in the 10th inning in the 1978 World Series giving the Yankees a 4-3 win in pivotal game 4 as the Yankees won the series 4 games to 2 after dropping the first two.
- Became player/coach on August 24, 1981, serving as a hitting instructor...officially retired on June 17, 1984 and was named a full-time coach...was honored at Yankee Stadium with "Lou Piniella Day" on Aug. 5, 1984.

Personal

- Louis Victor Piniella...Born and resides in Tampa, FL with wife Anita...has three children: sons Lou Jr. (1-11-69) and Derek (4-4-79) and daughter Kristi (12-25-71) and two grandchildren, Kassidy and Sophie.
- Lou and his wife were born in Tampa, as were Lou's parents. His family is originally from Spain.
- Lou and Anita are involved in countless charities in the Tampa Bay area. Lou served as chairman
 of the Abilities Golf Tournament in St. Petersburg for the past two years.
- Is also very active as a spokesman on behalf of prostate cancer awareness and for Heartbeat International, an organization that helps provide pacemakers for those around the world who cannot otherwise afford one.
- Graduated from Tampa Jesuit H.S. where he was a prep All-American in basketball...Once scored 57 points in a game against Brandon High School and averaged over 30 points a game.
- Played Pony League, American Legion and Colt League in West Tampa with Tony LaRussa and Kenny Suarez.
- Attended the University of Tampa and was named to the NCAA College Division All-America squad in baseball.
- Received the Ellis Island Medal of Honor in 1990, for "significant contributions to our nation's heritage"...led the Cincinnati Reds goodwill tour to Gifu, Japan in November of 1991.
- Is a cousin of former ML infielder Dave Magadan.



Piniellas Record as a Manager

YEAR	CLUB	LG	W	L	PCT.	FINISH
1986	NEW YORK	AL	90	72	.556	Second
1987	NEW YORK	AL	89	73	.549	Fourth
1988	NEW YORK	AL	45	48	.484	_
1990	CINCINNATI	NL	91	71	.562	First
1991	CINCINNATI	NL	74	88	.457	Fifth
1992	CINCINNATI	NL	90	72	.556	Second
1993	SEATTLE	AL	82	80	.506	Fourth
1994	SEATTLE	AL	49	63	.438	Third
1995	SEATTLE	AL	79	66	.545	First
1996	SEATTLE	AL	85	76	.528	Second
1997	SEATTLE	AL	90	72	.556	First
1998	SEATTLE	AL	76	85	.466	Third
1999	SEATTLE	AL	79	83	.488	Third
2000	SEATTLE	AL	91	71	.562	Second*
2001	SEATTLE	AL	116	46	.716	First
2002	SEATTLE	AL	93	69	.574	Third
2003	TAMPA BAY	AL	63	99	.389	Fifth
2004	TAMPA BAY	AL	70	91	.435	Fourth
Manage	rialTotals		1,452	1,325	.523	

*Wild Card winner

Piniellas Record as a Manager in the Playoffs

			8		
YEAR	CLUB	SERIES	W	L	PCT.
1990	CIN vs. PIT	NLCS	4	2	.667
	CIN vs. OAK	WS	4	0	1.000
1995	SEA vs. NY	DS	3	2	.600
	SEA vs. CLE	ALCS	2	4	.333
1997	SEA vs. BAL	DS	1	3	.250
2000	SEA vs. CHI	DS	3	0	1.000
	SEA vs. NY	ALCS	2	4	.333
2001	SEA vs. CLE	DS	3	2	.600
	SEA vs. NY	ALCS	1	4	.200
PlayoffTota	als		23	19	.548

PR	EEG	AMES	CHE	DULE

2:15 START	6:15 START	
Devil Rays Batting11:45-12:45	Devil Rays Batting	3:45-4:45
Visitors Batting12:45-1:25	Visitors Batting	4:45-5:25
Devil Rays Infield1:25-1:35	Devil Rays Infield	5:25-5:35
Visitors Infield1:35-1:45	Visitors Infield	5:35-5:45
Grounds Crew1:45	Grounds Crew	5:45
4:15 START	7:15 START	
Devil Rays Batting1:45-2:45	Devil Rays Batting	4:45-5:45
Visitors Batting2:45-3:25	Visitors Batting	5:45-6:25
Devil Rays Infield3:25-3:35	Devil Rays Infield	
Visitors Infield3:35-3:45	Visitors Infield	6:35-6:45
Grounds Crew3:45	Grounds Crew	6:45

							_						
Year	Team	Avg.	G	AB	R	Н	2B	3B	HR	RBI	BB	SO	SB
1962	Selma	.270	70	278	40	75	10	5	8	44	10	57	4
1963	Peninsula	.310	143	548	71	170	29	4	16	77	34	70	8
1964	Aberdeen	.270	20	74	8	20	8	3	0	12	6	9	1
	BALTIMORE	.000	4	1	0	0	0	0	0	0	0	0	0
1965	Elmira	.249	126	490	64	122	29	6	11	64	22	57	5
1966	Portland	.289	133	457	47	132	22	3	7	52	20	52	6
1967	Portland	.308	113	396	46	122	20	1	8	56	23	47	2
1968	Portland	.317	88	331	49	105	15	3	13	62	19	31	0
	CLEVELAND	.000	6	5	1	0	0	0	0	1	0	0	0
1969	KANSAS CITY	.282	135	493	43	139	21	6	11	68	33	56	2
1970	KANSAS CITY	.301	144	542	54	163	24	5	11	88	35	42	3
1971	KANSAS CITY	.279	126	448	43	125	21	5	3	51	21	43	5
1972	KANSAS CITY	.312	151	574	65	179	*33	4	11	72	34	59	7
1973	KANSAS CITY	.250	144	513	53	128	28	1	9	69	30	65	5
1974	NEW YORK (AL)	.305	140	518	71	158	26	0	9	70	32	58	1
1975	NEW YORK (AL)	.196	74	199	7	39	4	1	0	22	16	22	0
1976	NEW YORK (AL)	.281	100	327	36	92	16	6	3	38	18	34	0
1977	NEW YORK (AL)	.330	103	339	47	112	19	3	12	45	20	31	2
1978	NEW YORK (AL)	.314	130	472	67	148	34	5	6	69	34	36	3
1979	NEW YORK (AL)	.297	130	461	49	137	22	2	11	69	17	31	3
1980	NEW YORK (AL)	.287	116	321	39	92	18	0	2	27	29	20	0
1981	NEW YORK (AL)	.277	60	159	16	44	9	0	5	18	13	9	0
1982	NEW YORK (AL)	.307	102	261	33	80	17	1	6	37	18	18	0
1983	NEW YORK (AL)	.291	53	148	19	43	9	1	2	16	11	12	1
1984	NEW YORK (AL)	.302	29	86	8	26	4	1	1	6	7	5	0
ML Tota	ls	.291	1747	5867	651	1705	305	41	102	766	368	541	32

All-StarGame

Year	Club-Site	Avg.	G	AB	R	Н	2B	3B	HR	RBI	BB	SO	SB
1072	Al Atlanta	000	-1	1	0	٥	0	0	0	0	^	0	

DivisionSeries


Year	Club, Opp.	Avg.	G	AB	R	Н	2B	3B	HR	RBI	BB	SO	SB
1981	NY vs MIL	.200	4	10	1	2	1	0	1	3	0	0	0

League ChampionshipSeries

Year	Club, Opp.	Avg.	G	AB	R	Н	2B	3B	HR	RBI	BB	SO	SB
1976	NY vs KC	.273	4	11	1	3	1	0	0	0	0	1	0
1977	NY vs KC	.333	5	21	1	7	3	0	0	2	0	1	0
1978	NY vs KC	.235	4	17	2	4	0	0	0	0	0	3	0
1980	NY vs KC	.200	2	5	1	1	0	0	1	1	2	1	0
1981	NY vs OAK	.600	3	5	2	3	0	0	1	3	0	0	0
LCS To	tals	.305	18	59	7	18	4	0	2	6	2	6	0

World Series

Year	Club, Opp.	Avg.	G	AB	R	Н	2B	3B	HR	RBI	BB	SO	SB
1976	NY vs CIN	.333	4	9	1	3	1	0	0	0	0	0	0
1977	NY vs LA	.273	6	22	1	6	0	0	0	3	0	3	0
1978	NY vs LA	.280	6	25	3	7	0	0	0	4	0	0	1
1981	NY vs LA	.438	6	16	2	7	1	0	0	3	0	1	1
World S	eries Totals	.319	22	72	7	23	2	0	0	10	0	4	2



Lee

HittingCoach

Elia

Lee Constantine Elia
Born:7-16-37
Bats:R Throws:R HT: 5'|| WT: 200
Birthplace:Philadelphia, PA Residence:Odessa, FL
Tenure: This is his 44th season in professional baseball,

his 21st as a major league manager or coach

Position!nfielder

4

Managing/CoachingCareer

- Named Rays hitting coach on Nov. 5, 2002...is the 5th hitting coach in club history following Steve Henderson (1998), Leon Roberts (1999-2000), Wade Boggs (2001) and Milt May (2002).
- Was a member of Lou Piniella's staff in Seattle for seven years...was hitting coach from 1993-97 then re-joined the staff for 2001-02 as Major League Field & Coaching Consultant.
- As a hitting instructor for the Mariners, he helped Seattle set or tie six major league records, 31 club marks and 11 individual team records in 1996 as well as numerous individuals establishing career highs.
- Spent the 1998 and 1999 seasons as a special assignment scout for the Philadelphia Phillies and served as bench coach for the Toronto Blue Jays in 2000.
- Also served as a major league coach for the Phillies (1980-81, third base coach; '85-87, dugout coach) and the New York Yankees (1989, third base coach)...won a World Series with the Phillies in 1980, his first season as a big league coach.
- Had managerial stints with the Chicago Cubs (1982-83) and Phillies (1987-88).
- Began coaching career as a player/coach with Eugene in 1973, then as a full-time coach with Toledo in 1974.
- First managerial assignment was with the Phillies' Spartanburg club in 1975; was named the Western Carolinas Manager of the Year, after leading his squad to the league championship.
- Also received Manager-of-the-Year honors in 1978 with Reading of the Eastern League.
- Returned to Phillies organization in 1984 as manager at Triple-A Portland.
- Re-joined Phillies organization once again in 1990, as manager at Clearwater...in 1991, was named Florida State League Manager of the Year...was also named International League Manager of the Year in 1992 with Scranton/Wilkes-Barre.

Playing Career

- Was originally signed to a professional contract by the Philadelphia Phillies in 1959...spent six years in the Phillies farm system before being traded to the Chicago White Sox on Dec. 1, 1964.
- Best professional season came in 1965 when he batted .261 with 29 HR and 75 RBI for Indianapolis.
- Made Major League debut with the White Sox in 1966 and played 75 of his 80 games at shortstop.
- Was sold to the Chicago Cubs on May 23, 1967...played in 15 games with the Cubs during the 1968 season.

Personal

- Resides in Odessa, FL with wife Priscilla...has two daughters, Tana (8/19/70) and Ashley Ann (2/6/89).
- Was inducted into the Pennsylvania Sports Hall of Fame on Nov. 15, 2003.
- Graduated from Olney H.S...attended the University of Delaware, where he starred in football.

- · As a ML player, his two managers were Leo Durocher and Eddie Stanky.
- He has produced a hitting instructional video available for sale in the Devil Rays Dugout store.

Playing Record

, 0													
Year	Team	Avg.	G	AB	R	Н	2B	3B	HR	RBI	BB	SO	SB
1959	Elmira	.297	98	374	103	111	18	1	8	66	99	42	19
1960	Williamsport	.233	124	421	51	98	11	0	10	59	61	55	5
1961	Chattanooga	.266	148	523	83	139	33	3	4	56	75	87	7
1962	Buffalo	.236	125	382	51	90	10	3	16	50	60	115	4
1963	Arkansas	.263	147	487	59	128	19	8	18	73	60	98	9
1964	Arkansas	.262	130	442	58	116	24	4	16	57	59	102	5
1965	Indianapolis	.261	137	487	77	127	20	2	29	75	46	101	2
1966	Indianapolis	.247	21	85	16	21	5	1	4	14	5	16	2
	CHICAGO (AL)	.205	80	195	16	40	5	2	3	22	15	39	0
1967	Indy/Tacoma	.267	128	457	58	122	24	2	14	59	48	96	6
1968	Tacoma	.233	13	43	4	10	2	0	3	8	6	11	0
	CHICAGO (NL)	.176	15	17	1	3	0	0	0	3	0	6	0
1969	Syracuse	.283	17	53	3	15	3	0	1	5	3	1	0
	Tacoma	.154	3	13	1	2	1	0	0	0	0	3	0
1973	Eugene	.286	17	35	6	10	2	0	1	4	1	3	0
Major Lo	eague Totals	.203	95	212	17	43	5	2	3	25	15	45	0

Managing Record

Year	Club	League	Record	Pct.	Position
1975	Spartanburg	WCar	81-59	.579	1st, 1st
1976	Spartanburg	WCar	59-80	.424	3rd, 4th
1977	Reading	East	63-75	.457	3rd
1978	Reading	East	79-57	.581	3rd, 1st
1979	Oklahoma City	AmAs	72-63	.533	1st
1982	CHICAGO	NL	73-89	.451	5th
1983	CHICAGO	NL	54-69	.439	5th
1984	Portland	PCL	62-78	.443	4th, 5th
1987	PHILADELPHIA	NL	51-50	.505	4th
1988	PHILADELPHIA	NL	60-92	.395	6th
1990	Clearwater	FSL	50-87	.365	5th (W), 5th (W)
1991	Clearwater	FSL	81-49	.623	1st (W), 1st (W)
1992	Scranton/Wilkes-Barre	Int	84-58	.592	1st (E)
Minor Lea	gue Totals gue Totals		631-606 238-300	.510 .442	

TROPICANA FIELD GROUND RULES

BackstopArea

Pitched or thrown ball lodging in padding behind home plate: Out of Play (award by bookrule)

Catwalks Lights and Suspended Objects

Battedball striles catwalk light or suspended bject over fair territory:

- Batted ball that strikes either of the lower two catwalks, lights or suspended objects in fair territory:
 Home Run
- Batted ball that is not judged a home run and remains on a catwalk, light or suspended object: Two
 Bases
- Batted ball that is not judged a home run and strikes a catwalk, light or suspended object in fair territory shall be judged fair or foul in relation to where it strikes the ground or is touched by a fielder. If caught by fielder, batter is out and runners advance at own risk.

Battedball striles catwalk Jight or suspended bject over foul territory: DEAD BALL

- Ball to be judged **foul**, regardless of where it strikes the ground or is touched by fielder.
- · If caught by fielder: Foul Ball, Cannotbe Caught



Tom

Third Base Coach

Foley

Born:9-9-59
Bats:L Throws: R
Birthplace:Columbus, GA

HT: 6'1" WT: 175
ResidencePalm Harbor, FL

Tenure: This is his 29th season in professional baseball, 10th season in the Devil Rays organization where he has served as a minor league manager, field coordinator and director of minor league operations

Position:Infielder

Front Office/Coachin Career

- Returns for his fourth season as Rays third base coach...Was named to the post on October 25, 2001... Is the Rays' 4th third base coach following Greg Riddoch (1998-99), Billy Hatcher (2000-01) and Terry Collins (2001).
- Served as the Rays field coordinator in 1996 and oversaw the first mini-camp in club history
 that June following the Rays' first amateur draft...That summer he also managed at Butte (MT),
 the Rays' entry in the Pioneer Rookie League...Led the club to a 37-35 record, a postseason
 berth and was named the league's Manager of the Year.
- Stayed on as field coordinator through 1999 and then served as director of minor league operations for two years.
- Managed in the Arizona Fall League in 2001 piloting the Maryvale Seguaros.

Playing Career

- Spent 13 seasons in the major leagues, all in the National League...Was primarily a shortstop with 463 games logged there, but played all 4 infield positions: 1B (61 games) 2B (385), 3B (90)...Also played one game in the outfield and pitched in a game.
- In his first major league start for Cincinnati on April 17, 1983, he had a bases loaded walk and a 2-run double in the first inning before ever taking the field.
- Was dealt to the Phillies on August 7, 1985, and finished the season with a career-high 9-game
 hitting streak...Went to camp with the Phillies in 1986 as the projected starter, but in a spring
 training game he knocked himself out with a slide at second base and the following day fractured his right wrist when he was hit by a pitch from Roger McDowell.
- Was traded from the Phillies to Montreal on July 24, 1986, and in his first day in an Expos uniform he was 5-for-9 vs. the Reds in the completion of a suspended game plus a regularly scheduled tilt.
- Best season came with Montreal in 1987 when he batted .293 in 106 games...Played shortstop
 for the injured Hubie Brooks and also shared 2nd base duties with Vance Law that
 season...Expos were 91-71, but finished 4 games behind the NL Champion St. Louis Cardinals.
- In 1988, he established career highs in games (127), hits (100) and RBI (43) and was the Expos
 most consistent performer at the middle infield position in his 97 starts...On July 2 vs. the
 Braves he had the only 2-homer game of his career connecting off Rick Mahler and Bruce
- Had a string of 61 errorless games at shortstop end on August 11, 1990...For the first time, played all four infield positions that season...In 1991, borrowed Andres Galarraga's glove and played career-high 31 games at first base.

Personal

- Married Marta Wright on August 28, 1981...The couple has three children: Bryan (3-14-84), Brett (9-26-86) and Brooke (10-12-90).
- Graduated from Palmetto High School in Miami where he was an ambidextrous athlete, throwing righthanded as a shortstop and lefthanded as a football quarterback...Also attended Dade South Community College in Miami.
- As a youth, spent four years in Japan as his father was in the U.S.Army...Also lived in France and Hawaii.

Playing Record

	, 0												
Year	Club	AVG	G	AB	R	Н	2B	3B	HR	RBI	BB	SO	SB
1977	Billings	.254	59	209	37	53	7	1	2	21	37	43	7
1978	Shelby	.231	124	424	55	98	19	1	2	41	50	43	8
1979	Tampa	.229	125	414	38	95	12	6	0	37	37	39	5
1980	Waterbury	.249	131	477	49	119	16	4	4	41	47	50	3
1981	Indianapolis	.233	103	347	47	81	12	2	6	27	27	27	6
1982	Indianapolis	.269	129	427	65	115	20	9	8	63	42	48	1
1983	CINCINNATI	.204	68	98	7	20	4	1	0	9	13	17	1
1984	CINCINNATI	.253	106	277	26	70	8	3	5	27	24	36	3
1985	CINCINNATI	.196	43	92	7	18	5	1	0	6	6	16	1
	PHILAEDLPHIA	.266	46	158	17	42	8	0	3	17	13	18	1
1986	Reading	.182	3	11	2	2	2	0	0	0	1	0	0
	PHILADELPHIA	.295	39	61	8	18	2	1	0	5	10	11	2
	MONTREAL	.257	64	202	18	52	13	2	1	18	20	26	8
1987	MONTREAL	.293	106	280	35	82	18	3	5	28	11	40	6
1988	MONTREAL	.265	127	377	33	100	21	3	5	43	39	49	2
1989	MONTREAL	.229	122	375	34	86	19	2	7	39	45	53	2
1990	MONTREAL	.213	73	164	11	35	2	1	0	12	12	22	0
1991	MONTREAL	.208	86	168	12	35	11	1	0	15	14	39	2
1992	MONTREAL	.174	72	115	7	20	3	1	0	5	8	21	3
1993	PITTSBURGH	.253	86	194	18	49	11	1	3	22	11	26	0
1994	PITTSBURGH	.236	59	123	13	29	7	0	3	15	13	18	0
1995	MONTREAL	.208	11	24	2	5	2	0	0	2	2	4	1
Major League Totals		.244	1108	2708	248	661	134	20	32	263	232	387	32



Billy

First Base Coach

Hatcher

William Augusta Hatcher

Born:10-4-60

Bats:R Throws:R HT: 5'10" WT: 190
Birthplace:Williams,AZ ResidenceSt. Petersburg, FL

Tenure: This is his 25th season in professional

baseball, his 10th as a coach.

Position:Outfielder

20

Coaching Career

- Enters his 10th year with the organization...is the only member of the coaching staff to be with the major league club all seven years.
- This will be his fifth year as the Rays first base coach (1998, 1999, 2003). Served as third base coach in 2000 and remained there until April 18, 2001, when he moved to bench coach after Hal McRae was named manager.
- Began his coaching career on Dec. I, 1995, as the Devil Rays' roving minor league instructor and spent the 1996 season in that role.

 The following year he served as a coach for the Florida State League champion St. Petersburg Devil Rays under Manager Bill Evers.

Playing Career

- His Major League career spanned 12 seasons with seven clubs: Chicago Cubs, Houston Astros, Cincinnati Reds, Pittsburgh Pirates, Boston Red Sox, Philadelphia Phillies and Texas Rangers.
- Owns a .404 (21-for-52) career batting average in postseason play (14 games).
- In 1990, he batted .519 (14-27) in postseason play, including .750 (9-for-12) in the World Series to lead Lou Piniella's Reds to a four-game sweep of the Athletics.
- Established three World Series records: highest average for a four-game series (min. 10 ABs), most consecutive hits in one series (7), and most doubles (4) in a four-game series.
- Also had a big effort in Game 3 of the NLCS with a single, double and homer to lead Cincy to a 6-3 win over Pittsburgh.
- Hit a dramatic postseason home run in Game 6 of the 1986 NLCS for the Astros off the Mets' Jesse Orosco that tied the game in the 14th inning. The Mets eventually won in 16 innings to clinch the NL pennant.
- Had his best season with the Astros in 1987 when he led the club with a .296 average and had
 career highs in stolen bases (53, 3rd in the NL), home runs (11) and RBI (63). He opened that
 season with a 16-game hitting streak.
- On August 21, 1990, tied a major league record with four doubles for the Reds against Chicago (NL).
- Led all N.L. outfielders in fielding percentage in 1990 with a .997 mark.
- Stole home on August 3, 1992, for the Red Sox against Toronto's Juan Guzman.
- Was drafted in the January phase of the 1981 draft by the Chicago Cubs (6th round).

Personal

- Billy and his wife, Karen, reside in St. Petersburg with their children Derek (6-14-86) and Chelsea (4-3-90)...Derek is a multi-sport letterman as a senior at Berkley Prep. in Tampa and recently committed to play football (defensive back) at Division I-AA University of Richmond...He was named 2004 Class A Player of the Year in football.
- Graduated from Williams (AZ) H.S. in 1979...pitched an 11-inning no-hitter as a junior in H.S...attended Yavapai C.C. in Prescott, AZ...named to the Junior College All-American team.

Playing Record

Year	Team	Avg.	G	AB	R	Н	2B	3B	HR	RBI	ВВ	SO	SB
1981	Geneva	.280	75	289	57	81	15	3	4	40	36	41	13
1982	Salinas	.311	138	549	92	171	18	8	8	59	40	47	84
1983	Midland	.299	135	545	132	163	33	11	10	80	65	61	56
1984	lowa	.276	150	595	96	164	27	18	9	59	51	54	56
	CHICAGO (NL)	.111	8	9	1	1	0	0	0	0	1	0	2
1985	lowa	.280	67	279	39	78	14	5	5	19	24	40	17
	CHICAGO (NL)	.245	53	163	24	40	12	1	2	10	8	12	2
1986	HOUSTON	.258	127	419	55	108	15	4	6	36	22	52	38
1987	HOUSTON	.296	141	564	96	167	28	3	11	63	42	70	53
1988	HOUSTON	.268	145	530	79	142	25	4	7	52	37	56	32
1989	HOUSTON	.228	108	395	49	90	15	3	3	44	30	53	22
	PITTSBURGH	.244	27	86	10	21	4	0	1	7	0	9	2
1990	CINCINNATI	.276	139	504	68	139	28	5	5	25	33	42	30
1991	CINCINNATI	.262	138	442	45	116	25	3	4	41	26	55	11
1992	CINCINNATI	.287	43	94	10	27	3	0	2	10	5	11	0
	BOSTON	.238	75	315	37	75	16	2	1	23	17	41	4
1993	BOSTON	.287	136	508	71	146	24	3	9	57	28	46	14
1994	BOSTON	.244	44	164	24	40	9	1	1	18	11	14	4
	PHILADELPHIA	.246	43	134	15	33	5	1	2	13	6	14	4
1995	TEXAS	.083	6	12	2	1	1	0	0	0	1	1	0
	American League Totals		261	999	134	262	50	6	11	98	57	102	22
	I League Totals eague Totals	.265 .264	972 1233	3340 4339	452 586	884 1146	160 210	24 30	43 54	301 399	210 267	374 476	196 218

ChampionshipSeries Record

Year	Team	Avg.	G	AB	R	Н	2B	3B	HR	RBI	BB	SO	SB
1986	Hou. vs. NYM	.280	6	25	4	7	0	0	1	2	3	2	3
1990	Cin. vs. Pitt	.333	4	15	2	5	1	0	1	2	0	2	0
Totals		.300	10	40	6	12	1	0	2	4	3	4	3

World Series Record

Year	Team	Avg.	G	AB	R	Н	2B	3B	HR	RBI	BB	SO	SB
1990	Cin vs Oak	750	4	12	6	9	4	1	0	2	2	0	0



Chuck

PitchingCoach

Hernandez

Carl Amato Hernandez

Born:||-||-60

Bats:L Throws:L Ht:6-3 Wt: 230
Birthplace:Tampa, FL Residence:Tampa, FL

Tenure: This is his 28th season in professional baseball, 20th as a coach, 9th in the Rays

organization. **Position:**Pitcher

55

Coaching Career

- Was named Devil Rays pitching coach on November 5, 2003.
- Is the fifth pitching coach in club history following Rick Williams (1998-2000), Bill Fischer (2000-01), Jackie Brown (2002) and Chris Bosio (2003).
- In 2004, his first with the major league Rays, the team lowered its ERA from 4.93 in 2003 to 4.81...ln addition, the Rays bullpen had the 3rd best ERA in the AL, 3.90 (IP-549.1, ER-238) and posted a 23-20 record...They converted 35 of 45 save opportunities, a pct. of .777, 4th best in the majors.
- Prior to joining the Rays spent the previous seven seasons (1997-2003) as a coach in the Rays minor league system including the last six as minor league pitching coordinator....He joined the Devil Rays organization on October 29, 1996...In the Rays system, only five coaches have been in a Rays uniform as long or longer: Billy Hatcher, Steve Henderson, Billy Evers, Steve Livesey and Charlie Montoyo.
- Was a coach in the Angels' organization for 12 years including four (1993-1996) as major league pitching coach...Coached in the Angels' minor league system at Class A Palm Springs (1986), Class AA Midland (1987) and Class AAA Edmonton (1988-90) before becoming the Angels' roving minor league instructor in 1991.
- Joined the Angels major league staff on May 22, 1992, following the Angels team bus crash that
 injured several members of the coaching staff...At 31 years of age, became one of the youngest
 ever major league pitching coaches...Succeeded Marcel Lachemann...In his 2nd year in 1993,
 the Angels staff led the majors with 26 complete games.
- Began his coaching career with the Gulf Coast League White Sox in 1985.

Playing Career

 Was drafted by the Oakland A's in the 28th round of the 1978 June free agent draft, but didn't sign...Attended Hillsborough Community College and in January 1979 was drafted by the New York Yankees.

- Spent 4-1/2 seasons in the Yankees system, but was released mid-season in 1983 and signed by the White Sox...Helped the Appleton Foxes win the Midwest League Class A Championship that season.
- His playing career ended that fall when he suffered a broken left arm while pitching in an
 instructional league game for the White Sox at Sarasota's Payne Park in 1983. Injury was similar to that of former Devil Ray Tony Saunders who suffered the injury in 1999 and again in 2000.
- Rehabbed all of 1984 and joined the White Sox minor league coaching staff in 1985.

Personal

- · Born and raised in Tampa.
- Attended Tampa Catholic High School where he played football, basketball and was an All-State pitcher.
- · Also attended Hillsborough Community College
- He and his wife, Donna, have two sons: CJ (9-17-90) and Cody (7-4-94).
- He is the brother-in-law of Nardi Contreras, former major league pitching coach for the Yankees, Mariners and White Sox.
- Chuck is also the brother-in-law of former major league pitcher Rich Monteleone.

Playing Record

Year	Club	W - L	ERA	G	GS	CG	SHO	SV	IP	Н	R	ER	BB	SO
1979	Ft. Lauderdale	5 - 7	2.56	20	16	4	2	0	95.0	73	34	27	84	63
1980	Ft. Lauderdale	0 - 1	18.00	1	1	0	0	0	2.0	2	4	4	4	1
	Greensboro	4 - 6	6.16	17	14	1	0	0	73.0	64	58	50	73	57
1981	Oneonta	4 - 2	4.50	11	10	2	1	0	50.0	46	33	25	56	53
	Greensboro	1 - 1	3.18	5	4	0	0	0	17.0	19	11	6	16	13
1982	Ft. Lauderdale	6 - 9	3.83	18	18	4	2	0	115.0	99	55	49	64	58
1983	Nashville	1 - 2	6.00	5	5	0	0	0	24.0	27	19	16	17	14
	Appleton	6 - 5	4.41	15	15	1	0	0	83.2	79	45	41	47	73
Minor	League Totals	27 - 33	4.27	92	83	12	5	0	459.2	409	259	218	361	332



lohn

Bench Coach

McLaren

John Lowell McLaren Born: 9-29-5 I Bats: R Throws: R

Bats:R Throws:R HT: 6'0" WT: 205
Birthplace:Galveston,TX Residence:Phoenix,AZ
Tenure: This is his 36th season in professional baseball,

his 20th as a major league coach

PositionCatcher

Managing/CoachingCareer

- Named the Rays bench coach on November 11, 2002...is the 5th bench coach in club history, following Frank Howard (1998-99), Bill Russell (2000), Hal McRae (2001) and Billy Hatcher (2001-02).
- Also serves as the Rays' spring camp coordinator.
- Prior to coming to the Rays he spent the last 12 seasons serving on Lou Piniella's staffs, including the last six as bench coach, began his tenure with Piniella in 1992 as third base coach for the Cincinnati Reds.
- In addition to bench coach, he also served as bullpen (1993-94), dugout (1995) and third base coach (1996-97) in his 10 seasons with Seattle under Lou...was also the Mariners' spring camp coordinator.
- Skippered the Rays to an 8-6 win in 10 innings May 3, 2003 at Detroit while Piniella served a
 one-game suspension; is now 5-2 in full games...Worked four games as manager (4-0) June 3-6,
 2001, with Piniella in Tampa following the death of his father-in-law...also worked May 31, 1997,
 when Piniella was attending son Derek's high school graduation and Sept. 12, 1999, while Piniella

was attending the funeral services for Catfish Hunter.

- He has also coached at the major league level with the Toronto Blue Jays (1986-90, third base coach) and Boston Red Sox (1991, bullpen coach).
- Began career as a coach with Toronto's Utica farm team in 1977, then managed in the Blue Jays minor league system for eight years...also served as scout for Toronto from 1977-1980.
- Made managerial debut with Medicine Hat of the Pioneer League in 1978.
- In 1981, he guided Kinston to a first-half Carolina League title.
- Also led Knoxville to the Southern League championship in 1984 and 1985...was named Co-Manager of the Year in the Southern League in 1985.
- Managed nine seasons in winter ball for the Willard team in Colombia (1981-82) and Lara (1984-87, 1993) and LaGuaira (1997-98) clubs in Venezuela.

Playing Career

- Was selected by the Houston Astros in the seventh round of the 1970 June draft and was assigned to Covington of the Appalachian League...homered in his first professional game on June 30.
- Played seven minor league seasons (1970-76).
- Led Western Carolina League catchers in putouts and assists in 1971...in 1973 at Columbus, led Southern League catchers in fielding.
- Best offensive season came in 1975, when he batted .270 with 13 HR and 57 RBI for lowa and Dubuque.

Personal

- Married Maria in Arizona, six days after joining the Rays (11-17-02).
- Graduated from Westbury H.S. in Houston, TX, in 1970...attended Blinn J.C., St. Thomas University and Houston Baptist University.
- Helped coach Canada's national team in 1977.
- Received the Lewis B. McAvery Award for outstanding contributions to professional baseball in Kinston, NC in 1981 and the Neil Ridley Award for excellence from Knoxville in 1986...was inducted into the Kinston Baseball Hall of Fame in 1991.
- Presented with the Milo Hamilton Community Service award by the RBI Foundation of Houston in 2000.

Playing Record

				-		,							
Year	Team	Avg.	G	AB	R	Н	2B	3B	HR	RBI	BB	SO	SB
1970	Covington	.240	40	121	22	29	2	0	3	11	20	22	0
1971	Sumter	.269	108	338	43	91	15	0	13	46	39	58	2
1972	Cocoa	.264	72	227	23	60	10	0	1	25	37	34	2
1973	Columbus (GA)	.247	83	231	19	57	7	0	2	20	24	40	2
1974	Columbus (GA)	.222	67	212	25	47	10	0	3	23	34	45	2
1975	Iowa	.571	4	7	1	4	2	0	1	2	5	2	0
	Dubuque	.263	102	297	19	78	17	0	12	55	48	44	5
1976	Memphis	.220	36	82	7	18	1	0	2	12	16	13	0
Minor I	eague Totals	253	512	1515	159	384	64	0	37	194	223	258	13

Managing Record

Club	League	Record	Pct.	Position	
Medicine Hat	Pioneer (Rookie)	28-40	.412	7th	
Utica	New York-Penn (A)	25-41	.379	4th	
Medicine Hat	Pioneer (Rookie)	16-54	.229	4th	
Kinston	Carolina (A)	72-68	.514	1st, 4th	
Kinston	Carolina (A)	76-59	.563	3rd, 2nd	
Knoxville	Southern (AA)	64-82	.438	4th, 4th	
Knoxville	Southern (AA)	70-75	.483	1st, 5th	
Knoxville	Southern (AA)	79-64	.552	2nd, 1st	
	Medicine Hat Utica Medicine Hat Kinston Kinston Knoxville Knoxville	Medicine Hat Pioneer (Rookie) Utica New York-Penn (A) Medicine Hat Pioneer (Rookie) Kinston Carolina (A) Kinston Carolina (A) Knoxville Southern (AA) Knoxville Southern (AA)	Medicine Hat Pioneer (Rookie) 28-40 Utica New York-Penn (A) 25-41 Medicine Hat Pioneer (Rookie) 16-54 Kinston Carolina (A) 72-68 Kinstoni Carolina (A) 76-59 Knoxville Southern (AA) 64-82 Knoxville Southern (AA) 70-75	Medicine Hat Pioneer (Rookie) 28-40 .412 Utica New York-Penn (A) 25-41 .379 Medicine Hat Pioneer (Rookie) 16-54 .229 Kinston Carolina (A) 72-68 .514 Kinston Carolina (A) 76-59 .563 Knoxville Southern (AA) 64-82 .438 Knoxville Southern (AA) 70-75 .483	Medicine Hat Pioneer (Rookie) 28-40 412 7th Utica New York-Penn (A) 25-41 .379 4th Medicine Hat Pioneer (Rookie) 16-54 .229 4th Kinston Carolina (A) 72-68 .514 1st, 4th Kinston Carolina (A) 76-59 .563 3rd, 2nd Knoxville Southern (AA) 64-82 .438 4th, 4th Knoxville Southern (AA) 70-75 .483 1st, 5th

Managerial Totals 430-483



Matt BullpenCoach

Sinatio

Matthew Stephen Sinatro **Born:** 3-22-60

Bats:R Throws:R HT: 5'9" WT: 205
Birthplace:West Hartford, CT Residence: Issaquah, WA
Tenure: This is his 26th season in professional baseball,

10th as a major league coach

Position:Catcher

56

Coaching/Scoutingareer

- Named Rays bullpen coach on November 11,2002, becoming the 5th bullpen coach in club history: Orlando Gomez (1998-99), Terry Collins (2000), Darren Daulton (2001) and Glenn Ezell (2001-02).
- Spent the previous eight seasons as bullpen coach for the Seattle Mariners.
- In addition to bullpen responsibilities, he works with the catchers and helps break down video footage of upcoming opponents.
- Spent the 1993-94 seasons as major league advance scout for the Mariners.

Playing Career

- Played in 140 major league games with the Braves, Athletics, Tigers and Mariners from 1981-92.
- His first ML hit was a game-winning RBI single off Houston's Joe Niekro on Sept. 23, 1981 for Atlanta.
- His most extensive big league action came in 1992 for Atlanta when he appeared in 37 games...collected his only ML home run that season off Pete Falcone of the New York Mets on August 27.
- Made his AL debut July 22, 1987, for Oakland vs. Detroit.
- Finished his playing career with Seattle, playing parts of the 1990, '91 and '92 seasons with the Mariners.
- Underwent neck surgery on June 26, 1992, and missed the remainder of the season.
- Played in 1,199 minor league games.
- Originally signed with the Atlanta Braves as a second round selection in the 1978 June draft.

Personal

- Resides in Issaquah, WA with wife Liz...has three sons: Jimmy (9/23/93), Matthew (4/22/95) and Danny (9/18/97).
- Graduated from Conard H.S. in West Hartford, CT in 1978, where he played football, basketball and baseball.

THE STRIKEZONE

The strike zone is that area over home plate the upper limit of which is a horizontal line at the midpoint between the top of the shoulders and the top of the uniform pants, and the lower level is a line at the hollow beneath the kneecap. The strike zone shall be determined from the batter's stance as the batter is prepared to swing at a pitched ball.

Pla	ying	Reco	ord
-----	------	------	-----

Year	Team	Avg.	G	AB	R	Н	2B	3B	HR	RBI	BB	SO	SB
1978	Kingsport	.205	35	112	15	23	7	0	0	6	14	12	4
1979	Greenwood	.252	120	385	54	97	16	4	7	57	42	59	25
1980	Savannah	.278	122	449	76	125	16	1	11	50	48	57	17
1981	Richmond	.235	121	430	43	101	13	2	6	53	42	58	18
	ATLANTA	.281	12	32	4	9	1	1	0	4	5	4	1
1982	ATLANTA	.136	37	81	10	11	2	0	1	4	4	9	0
	Richmond	.252	72	246	39	62	7	1	8	29	30	45	13
1983	Richmond	.211	110	365	36	77	11	1	4	41	28	61	6
	ATLANTA	.167	7	12	0	2	0	0	0	2	2	2	1
1984	ATLANTA	.000	2	4	0	0	0	0	0	0	0	0	0
	Greenville	.227	101	352	36	80	16	1	5	49	28	61	6
1985	Greenville	.279	49	172	25	48	4	1	6	28	15	13	4
	Richmond	.284	24	67	7	19	3	0	1	8	3	10	1
1986	Richmond	.197	28	66	8	13	2	0	2	7	5	12	0
	Buffalo	.250	11	32	4	8	3	0	0	3	1	6	0
1987	Tacoma	.251	79	215	30	54	13	0	5	32	35	34	6
	OAKLAND	.000	6	3	0	0	0	0	0	0	0	1	0
1988	Tacoma	.231	77	234	28	54	8	1	2	23	37	41	2
	OAKLAND	.333	10	9	1	3	2	0	0	5	0	1	0
1989	Tucson	.229	34	96	11	22	5	0	0	8	13	16	1
	DETROIT	.120	13	25	2	3	0	0	0	1	1	3	0
	Calgary	.344	12	32	2	11	1	0	0	4	3	5	0
1990	SEATTLE	.300	30	50	2	15	1	0	0	4	4	10	1
	Calgary	.300	9	20	1	6	0	0	1	2	2	3	0
1991	SEATTLE	.250	5	8	1	2	0	0	0	1	1	1	0
	Calgary	.260	40	131	13	34	8	0	3	19	16	20	1
1992	SEATTLE	.107	18	28	0	3	0	0	0	0	0	5	0
Major L	eague Totals	.190	140	252	20	48	6	1	1	21	17	35	2



Don Senior Baseball Advisor Zimmer

Donald William Zimmer Born: 1-17-31

Bats:R Throws: R
Birthplace:Cincinnati, OH
Residence:Treasure Island, FL

Tenure: Begins his 57th year in baseball, 47th in the major leagues as

a player, coach or manager

Position:Infielder

Devil Rays

Was named Senior Baseball Advisor for the Devil Rays on January 8, 2004...Zim is in uniform
as a coach during spring training and for pre-game practices at all regular season home
games...He also assists the Devil Rays in the area of community affairs.

Coaching Career

- Wears No. 57 for his 57 years in baseball.
- Has been a major league coach or manager every year since 1971, 34 years total...Prior to
 joining the Rays he spent 8 seasons as bench coach on the staff of New York Yankees Manager
 Joe Torre.
- The Devil Rays are the 9th major league club in which he has worn a uniform as a coach or

- manager...Also Expos, Padres, Red Sox, Rangers, Yankees, Cubs, Giants and Rockies.
- Managed 13 seasons in the majors compiling an 885-858 (.508) record with the Padres, Red Sox, Rangers and Cubs. He was named National League Manager of the Year in 1989 after guiding the Cubs to the National League East Division title with a 93-69 record...Received 23 of 24 first place votes from the BBWAA.
- Appeared as a coach in the postseason for the Red Sox in 1975, the Cubs in 1984, the Giants in 1987 and in each of his eight seasons with the Yankees (1996-2003).
- Managed the Red Sox in 1978 when they lost a one-game playoff to the Yankees and their right-fielder Lou Piniella.
- Managed the Yankees for the first 36 games (21-15) of the 1999 season when Joe Torre was recovering from prostate cancer.
- Became the third base coach on Manager Lou Piniella's staff with the Yankees midway through 1986 after he and Cubs Manager Jim Frey were dismissed.
- He owns six World Series rings: four as a coach with the Yankees and two as a player for Brooklyn in 1955 and Los Angeles in 1959.
- In 1990, he managed the major league all-star team that toured Japan.

Playing Career

- His major league playing career spanned 12 seasons (1954-65) as an infielder with the Dodgers (Brooklyn and Los Angeles), Cubs, Mets, Reds and Washington Senators. He also played the 1966 season in Japan with the Toei Flyers.
- Began his playing career in 1949 after signing with the Brooklyn Dodgers...In 1950, he stole home 10 times while playing for Hornell of the Pennsylvania-Ohio-New York League.
- While playing for St. Paul in the American Association he was hit in the head by a pitch from Jim Kirk on July 7,1953...Missed the rest of the season...Had 23 home runs and 63 RBI at the time he was injured.
- Made his major league debut for the Brooklyn Dodgers the next season and on July 2 at Philadelphia he tripled off Curt Simmons for his first major league hit.
- Was hit in the head again by a pitch in 1956 this time by Cincinnati's Hal Jeffcoat...Suffered fractured cheekbone and didn't play the rest of the season...(Got hit again as a coach with the Yankees in 1999 when Yankee Chuck Knoblauch's foul ball found him in the dugout.)
- Made the 1961 All-Star team as a second baseman for the Cubs.
- In his 12 major league seasons he batted .235 with 91 home runs and 352 RBI.
- Was the first player to try on a Mets uniform modeling it at Huggins-Stengel Field in St. Petersburg before spring training opened in 1962...Was the Mets' first third baseman but started the season 0-for-34 before getting his first hit.

Personal

- Don and his wife Jean (Soot) have lived on Treasure Island, Florida, for 48 years...Their home
 is approximately 7 miles from Tropicana Field...Don and Soot, his high school sweetheart, were
 married on August 16, 1951, at home plate in the baseball stadium at Elmira, New York.
- Played on several of the best amateur basketball and softball teams in the history of St. Petersburg.
- Attended Western Hills High School in Cincinnati with former Kansas City and Cubs Manager Jim Frey.
- Teamed with NY Daily News columnist Bill Madden for a New York Times best-seller Zim: A
 Baseball Life...Book was released in 2001...The two combined on another book The Zen of
 Zim released in July, 2004.
- Has two children: Thomas and Donna.
- In December, 2003 a poll conducted by the New York Daily News and radio station WFAN crowned Zim as the New York Sports Personality of the Year.



Managing Record


Year	Club	League	Record	Pct.	Position
1967	Knoxville	Southern	26-46	.361	Sixth
	Buffalo	International	33-40	.452	Seventh
1968	Indianapolis	Pacific Coast	66-78	.458	Fifth
1969	Key West	Florida State	67-63	.515	Third (tie)
1970	Salt Lake City	Pacific Coast	44-99	.308	Fourth
1972	San Diego	National	54-88	.380	Sixth
1973	San Diego	National	60-102	.370	Sixth
1976	Boston	American	42-34	.552	Third
1977	Boston	American	97-64	.602	Second (tie)
1978	Boston	American	99-64	.607	Second
1979	Boston	American	91-69	.569	Third
1980	Boston	American	82-73	.529	Fourth
1981	Texas	American	33-22	.600	Second (1st half)
			24-26	.480	Third (2nd half)
1982	Texas	American	38-58	.396	Sixth
1988	Chicago	National	77-85	.475	Fourth
1989	Chicago	National	93-69	.574	First
1990	Chicago	National	77-85	.475	Fourth (tie)
1991	Chicago	National	18-19	.486	Fourth `
Minor Lea	gue Totals		236-326	.420	-
Major Lea	gue Totals		885-858	.508	

Playing Record

				- 14	7 · · · · 8		colu						
Year	Team	Avg.	G	AB	R	Н	2B	3B	HR	RBI	ВВ	SO	SB
1949	Cambridge	.227	71	304	56	69	14	3	4	30	40	62	26
1950	Hornell	.315	123	518	146	163	34	5	23	122	51	70	63
1951	Elmira	.273	137	546	94	149	28	2	9	70	24	74	25
1952	Mobile	.319	153	613	107	190	32	7	17	91	25	11	14
1953	St. Paul	.300	81	320	57	96	14	4	23	63	21	50	12
1954	St. Paul	.291	71	268	54	78	9	6	17	53	28	44	13
	BROOKLYN	.182	24	33	3	6	0	1	0	0	3	8	2
1955	BROOKLYN	.239	88	280	38	67	10	1	15	50	19	66	5
1956	BROOKLYN	.300	17	20	4	6	1	0	0	2	0	7	0
1957	BROOKLYN	.219	84	269	23	59	9	1	6	19	16	63	1
1958	LOS ANGELES	.262	127	455	52	119	15	2	17	60	28	92	14
1959	LOS ANGELES	.165	97	249	21	41	7	1	4	28	37	56	3
1960	CHICAGO-NL	.258	132	368	37	95	16	7	6	35	27	56	8
1961	CHICAGO-NL	.252	128	447	57	120	25	4	13	40	25	70	5
1962	NEW YORK-NL	.077	14	52	3	4	1	0	0	1	3	10	0
	CINCINNATI	.250	63	192	16	48	11	2	2	16	14	30	1
1963	LOS ANGELES	.217	22	23	4	5	1	0	1	2	3	10	0
	WASHINGTON	.248	83	298	37	74	12	1	13	44	18	57	3
1964	WASHINGTON	.246	121	341	38	84	16	2	12	38	27	94	1
1965	WASHINGTON	.199	95	226	20	45	6	0	2	17	26	59	2
1966	Toei (Japan)	.182	87	203	14	37	2	0	9	29	0	0	0
1967	Knoxville	.204	25	49	2	10	3	0	0	5	0	0	0
	Buffalo	.182	16	33	2	6	2	0	1	2	0	0	0
Minor L	eague Totals	.287	679	2651	518	761	136	27	94	436	189	311	153
America	an League Totals	.235	299	865	95	203	34	3	27	99	71	210	6
Nationa	I League Totals	.236	796	2418	258	570	96	19	67	253	175	468	39
Major L	eague Totals	.235	1095	3283	353	773	130	22	91	352	246	678	45

MEDICAL STAFF EARNS IN AUGURALAWARD

The Tampa Bay Devil Rays are the 2004 recipient of the first Dick Martin Award for Medical Staff of the Year from Baseball Prospectus. The award is named for the longtime Minnesota Twins trainer, now retired, for his 30-year career in baseball. "The award is given on a number of factors, including but not limited to quantitative measures such as days lost to the DL, dollars lost to the DL, percentage of payroll lost to the DL and year over year improvements and trends regarding these numbers." The Rays medical staff led all of Major League Baseball with only 315 days lost to the disabled list. The Rays were presented the award at the Baseball Winter Meetings in Anaheim.



Ken Crenshaw

Athletic Trainer

Ken is entering his 10th season with the Devil Rays, his third as Major League Head Athletic Trainer. In 2004, the Rays medical staff, led by Crenshaw, was named medical staff of the year by Baseball Prospectus. The Rays led the majors last season with only 315 days lost to the disabled list.

Ken also served the big league club for five years as assistant trainer and two seasons before that working with the organization's minor league players on strength training, conditioning, proper nutrition and rehabilitation coordination.

Before coming to the Rays, Crenshaw spent four years as the strength and conditioning coordinator with the Atlanta Braves and three years as an athletic trainer in the Pittsburgh Pirates organization.

Ken is a native of Carrizozo, NM, and a graduate of New Mexico State University with a degree in sports medicine. Ken is a certified member of the National Athletic Trainers Association (NATA) and the National Strength and Conditioning Association (NSCA).

He and his wife, Robyn, reside in Bradenton, Fla. with their three sons: Wacy James, Wyatt Cal and Dustin Caleb.



Ron Porterfield

Assistant Athletic Trainer

Ron will begin his third season as major league assistant trainer, after six seasons as minor league medical and rehabilitation coordinator. In that position he oversaw all minor league trainers and rehabilitation with minor league players, and assisted the major league club.

Prior to joining the Rays, Porterfield served as trainer in the Houston Astros organization for nine years. He began in 1988 with the Auburn Astros of the New York-Penn League and finished with three seasons with the Triple-A Tucson Toros. Along the way he spent seasons in Kissimmee, Fla. (Rookie), Auburn, NY (A), Columbus, Geo. (AA) and Jackson, Miss. (AA).

He is a graduate of New Mexico State University and is certified by the National Athletic Trainers Association (NATA).

He and wife, Barbara, have a son Alec (8), and a daughter Abbey (5), and reside in Largo, Fla.



Kevin Barr

Strength and Conditioning Coordinator

Kevin, 36, will begin his 11th season in professional baseball. He earned his bachelor's degree in exercise physiology and his master's degree in sports physiology from Ohio University. Following graduation, Kevin started as the Florida Marlins strength and conditioning intern from 1994-1995 before serving as the Kansas City Royals

Major League strength and conditioning coordinator from 1996-1998. He also served as the minor league strength and conditioning coordinator for the Cincinnati Reds (1999-2000) and the Florida Marlins (2001). He played baseball at the University of Toledo (1988-91) before transferring to Ohio University.

Kevin resides in Sarasota with his wife Heather and their daughter Savannah (2/1/02) and son Christopher (8/13/03).



Chris Fernandez

Video Coordinator

"Chico" is in his eighth season with the Devil Rays, sixth as video coordinator. He started with the organization in clubhouse operations.

Fernandez worked for the Cincinnati Reds and Toronto Blue Jays organizations before joining the Rays. Prior to that, the St. Petersburg native coached high school baseball for five years following graduation.

He and wife, Merrilyn, have a son, Chad Joseph, (10-4-00).



ChrisWestmoreland

Equipment and Home Clubhouse Manager

Westy, 33, is entering his ninth season with the Devil Rays organization. He was promoted to major league equipment and home clubhouse manager in 2003 after six years as minor league equipment manager.

Prior to joining the Rays, Westy spent two seasons as minor league equipment manager for the Montreal Expos and two seasons as clubhouse manager for the Double-A Knoxville Smokies of the Toronto Blue Jays organization. He also spent a spring as a clubhouse assistant for the Texas Rangers as well as the major league All-Star Game at The Ballpark in Arlington.

He attended Sante Fe Community College in Gainesville and the University of Tennessee. He resides in St. Petersburg with wife, Anita, and daughter, Sierra (8/23/02).



Guy Gallagher

Visiting Clubhouse Manager

Guy begins his eighth season on the major league staff after serving the organization as minor league equipment and clubhouse manager in 1996-97.

Before joining Tampa Bay, he spent 12 seasons with the Florida State University baseball program as a student assistant and equipment and clubhouse manager. He graduated from FSU in 1990 with a bachelor's degree in physical education. A native of St. James, NY, Guy and his wife, Michelle, live in Safety Harbor, Fla.

ClubhouseStaff



Jose Fernandez



BJ Harp



Torian Sands



Jaimie "Dirk" Greene



Brandon "Tank" Richesin



Mike Ferrario



Scott Cursi

#77

Bullpen Catcher

Scott Cursi is entering his seventh season as the Rays' bullpen catcher, his ninth in professional baseball. He spent three seasons as bullpen catcher for the Orlando Cubs and Orlando Rays of the Southern League from 1996-98. In addition to his catching duties, he

serves as a batting practice pitcher.

Cursi, 34, played collegiately at Seminole (Fla.) Community College and graduated from the University of Central Florida with a degree in Physical Education. Before his move to Florida he spent four years as a coach for Bishop Waterson High School in Columbus, Ohio, under local legend Mike McCormick.

Cursi is single and resides in St. Petersburg, Fla.



Dan Moeller

Head Groundskeeper

Dan Moeller was promoted to Head Groundskeeper on January 2, 2001. He oversees field maintenance for Tropicana Field, Progress Energy Park, and the Raymond A. Naimoli Baseball Complex.

Moeller, 45, joined the Rays in December, 1997 and was named Assistant Head Groundskeeper of the Naimoli Complex in 1998, a position he held for three years. In that position he oversaw the maintenance of six fields, while supervising several employees. Moeller was in private business before joining the organization.

In the community, Moeller has served as president of Northeast Little league the last six years. He oversees the participation of 700 players and 1,250 parents, manages the operating budget and facilitates the maintenance of seven league fields at two complexes.

Born in Largo, Fla., Moeller has two sons: Scott (19) and Jesse (8).

GroundsCrew Staff



Chris Bonneau



Mark Bonneau



David Booze



Jason Hess



Jeff Jacobson



James Michael



Matt Regan



Peter



Larry Weeks



MedicalStaff







Dr. Andrews

Dr. Reilly

Dr. Eaton

The Devil Rays medical staff is headed by world renowned orthopedic surgeon Dr. James Andrews

Dr. Andrews serves as the Devil Rays medical director and leads a staff of highly respected physicians: Medical Team Physician Dr. Michael Reilly, and Orthopedic Team Physician Dr. Koco Eaton.

Dr. Andrews is recognized throughout the world for his scientific and clinic research contributions in knee, shoulder and elbow injuries, and his skill as an orthopedic surgeon. With his medical, research and education colleagues, he has made major presentations on every continent. He is one of the founding members of the Alabama Sports Medicine and Orthopedic Center and the American Sports Medicine Institute in Birmingham. He is also Medical Director of Greater Atlanta Sports Medicine in Atlanta, GA.

Dr. Andrews currently serves on the Sports Medicine Committee of the United States Olympic Committee and served as a member of the Atlanta Medical Commission for the 1996 Olympics. He serves as consultant for numerous professional and collegiate athletic teams and is the Chairman of the International Baseball Association Medical Committee.

At present, Dr. Andrews serves as Co-Medical Director for Intercollegiate Sports at Auburn University and as orthopedic consultant for the football team of the University of Kentucky, and the athletic teams of Troy State University, University of West Alabama and Tuskegee University.

A member of the Alabama Sports Hall of Fame and a winner of the Alabama Sports Hall of Fame 1992 Distinguished Sportsman Award, Dr. Andrews graduated from Louisiana State University in 1963. He completed medical school at LSU in 1967 and his orthopedic residency at Tulane in 1972.

Dr. Reilly is a native of St. Petersburg where he has a private practice. He is board certified in Family Practice and Sports Medicine. He earned degrees from the University of Notre Dame and Loyola Medical School in Chicago. Over the past two decades he has volunteered thousands of hours of free medical service to those in need throughout the Tampa Bay area. He is currently President of the Major League Baseball Team Physician's Association and past Chief of Staff at St. Anthony's Hospital. From 1992 to 2002, he was the head and assistant team doctor for the Tampa Bay Lightning of the National Hockey League. He is a state and nationally ranked tennis player.

Dr. Eaton currently has a private practice in sports medicine and orthopedic surgery in St. Petersburg. He provided coverage for the Baltimore Orioles during spring training from 1990 to 1992 and served as an orthopedic consultant to the Birmingham Barons, the Class AA affiliate of the Chicago White Sox. He graduated from Columbia University in 1983 and Johns Hopkins School of Medicine in 1987. His studies also included a Fellowship at the American Sports Medicine Institute under the direction of Dr. Andrews.



Roberto

Second Baseman

WT: 195

Alomar

Roberto Velazquez Alomar **Born:** 2-5-68

Bats: S Throws: R

Birthplace:Ponce, PR ResidenceSalinas, PR

Acquired: Signed as a free agent on January 17, 2005

HT: 6'0"

Tenure: 17 years

ContractStatus:Signed through 2005

Signing Scout: Luis Rosa

2

X-Ray Report

- Roberto, his older brother Sandy, Jr and father Sandy, Sr. have played in a combined 5,137 major league games...Sandy Sr., was an infielder in the major leagues for 15 seasons (1964-78) with the Brewers, Braves, Mets, Angels, Yankees and Rangers and had a .245 career average in 1,481 games...Sandy, Jr., has a .273 career average in 1,277 games with the Padres, Indians, White Sox and Rockies and is a 6-time All-Star catcher.
- All three Alomar's are with new teams this season...Sandy, Jr., signed with the Rangers in December and in November Sandy Sr., was named bench coach on Mets Manager Willie Randolph's staff.
- The Alomar's are one of 11 families to have a father and two sons to play in the major leagues. The others: Buddy, David and Mike Bell; Bob, Aaron and Bret Boone; Jimmy Sr., Jimmy Jr. and Johnny Cooney; Larry, Charlie and Tookie Gilbert; Sammy, Jerry and Johnny Hairston; Jerry Sr., Jerry Jr., and Scott Hairston; Manny, Jose and Andy Mota; George, Dave and Dick Sisler; Mel, Sr., Mel Jr., and Todd Stottlemyre and Dixie, Sr., Dixie Jr., and Harry Walker.
- None have come close to the collective numbers of the Alomar's...Next behind the Alomar's 5,137 games and 5,060 hits are the Boone's with 4,678 games and 4,235 hits.
- All three Alomar's have played in an All-Star Game...Only one other family has a father and 2 sons to have played in an All-Star Game: Bob Boone and sons Bret and Aaron. Both Sandy and Roberto have been All-Star Game MVPs (1997 and 1998 respectively).
- Roberto and his brother, Sandy, are one of four sets of brothers in major-league history to play together with three different teams, joining Arthur and John Irwin, Bobby and Billy Schantz, and Lloyd and Paul Waner...they have been teammates with San Diego (1988-89), Cleveland (1999-2000) and the White Sox (2003-04).

2004 Season

- For the second consecutive season was traded to the White Sox in the second half of the season...Began the year with Arizona but was dealt to Chicago on Aug 5 in exchange for cash considerations and a player to be named later...For both clubs combined he batted .263 (45-171) with four home runs and 24 RBI in 56 games...Started only 40 games all season.
- Missed a total of 83 games due to two injuries...Missed 56 games with Arizona, Apr 21- June 22 with a broken left hand suffered on April 20 when he was hit by a pitch from Milwaukee's Ben Sheets...Broke the bone connecting the pinky to the wrist...Also missed the final 27 games of the season with the White Sox due to a lower back injury.
- Was in the lineup for his 15th Opening Day game on April 6 for Arizona and started 9 of the
 first 13 games before his hand injury...Returned June 22 and started slowly going 1-for-11, then
 batted .391 (25-64) over his next 21 games until he was traded to the Sox on Aug 5... Went

ALOMAR continued

- 4-for-5 with a home run, three RBI in his final game with Arizona on Aug 4 vs. Florida...Batted only .180 (11-61) with Chicago before playing his last game on Sep 5.
- Collected his 500th double on June 26 at Detroit off Jeremy Bonderman...Became the 42nd player in major league history to reach 500 doubles, only the 4th second baseman.
- Batted .359 (23-64) with runners on and .368 (14-38) with runners in scoring position.
- Compiled a .975 (4 E/160 TC) combined fielding percentage, his lowest mark since 1989 (.967).
- Was 0-2 in stolen base attempts, his first major-league season without a stolen base...Hasn't stolen a base since Aug 20, 2003 at Anaheim when he got two in a game in which he had 4 infield hits for the White Sox.
- Went 2-for-4 on Sep 1 vs. Oakland, moving past Lou Gehrig (49th, 2,721 hits) on the all-time hit list.

Career

 A 12-time All-Star, 1990-2001...Has amassed 25,596,174 all-star votes from the fans during his career...Only 2 players have had more total all-star votes (since 1970): Ken Griffey, Jr. and Barry Bonds...Started 11 straight ASG, 1991-01.

All-Time All-Star	Ballot Leaders
Ken Griffey, Jr	37,524,916
Barry BondsRoberto Alomar	28,462,708
Roberto Alomar	25,596,174
Cal Ripken	25,323,231
Ozzie Smith	24,266,021

- Has won 10 Rawlings Gold Gloves more than any other second baseman...Is one
 - of 4 infielders to win 10+ Gold Gloves joining Brooks Robinson (16), Ozzie Smith (13) and Mike Schmidt (10).
- He is the all-time American League leader in career fielding percentage (for 1,000 games) at .987...Has led the AL in fielding pct. by second basemen on 4 occasions (1992-95-99-01)...Owned the AL record for consecutive errorless games (104 from June 21, 1994 to July 4, 1995) and consecutive errorless chances by a second baseman (484), but both records have since been broken.... Has twice tied the AL record for fewest errors in a season by a 2nd baseman with 5 in 1992 and 2001...Has played in 2,322 games at 2B, 3rd all-time behind Eddie Collins (2,650) and Joe Morgan (2,527).
- He is 276 hits shy of 3,000 for his career and 26 stolen bases shy of 500...Only six players in
 major league history have reached both plateaus: Ty Cobb, Honus Wagner, Paul Molitor, Eddie
 Collins, Rickey Henderson and Lou Brock...As a matter of fact, only seven players all-time have
 eclipsed Alomar's totals in hits and steals: the previous group plus Barry Bonds.
- Only 5 players in major league history have reached his levels in hits (2724), steals (474) and RBI (1134):Ty Cobb, Eddie Collins, Honus Wagner, Barry Bonds and Paul Molitor.
- His 2,724 hits are 50th all-time, 3rd among active players behind Rafael Palmeiro (2,922) and Barry Bonds (2,730)....Of the 49 players ahead of him on the list, only 3 who are eligible are not in the Hall of Fame: Vada Pinson, Andre Dawson and Al Oliver... 7 others aren't eligible: Pete Rose, Cal Ripken, Harold Baines, Tony Gwynn, Rickey Henderson, Palmeiro and Bonds...Alomar is 8 hits shy of matching Hall of Famer Tony Perez, the father of teammate, Eduardo.
- His next extra base hit will be move him past Johnny Bench on the all-time list (84th)...His 1,930 singles are first among active players and 54th all-time...He is also 40th all-time in stolen bases, 3rd among active players Behind Kenny Lofton (545) and Barry Bonds (506).
- Has batted above .300 nine times in his career, stolen 30-plus bases eight times, scored 100-plus runs six times, hit 40-plus doubles four times, 20-plus homers three times and driven in 100plus runs twice.
- Has a .309 batting average in the American League, 5th best among active players and 60th all-time...His .312 career average with the Orioles is their best all-time...His .307 with the Blue Jays ranks as their 2nd best career average and his .323 mark as a Cleveland Indian is 8th all-time in their history.

- Is currently one of only seven players in major league history with a .300 average, 400 steals and 500 doubles (Ty Cobb, Ed Delahanty, Tris Speaker, Honus Wagner, Paul Molitor and Barry Bonds).
- · There are 17 second basemen in the Hall of Fame...Below are their combined averages and how they compare with Alomar's numbers heading into 2005 and a breakdown Alomar and each of the second basemen in the Hall of Fame.

				,											
	Fame 2nd	d Basem	en	.303	2179 2379	8149 9073	1333 1508	2467 2724			14	133 210	106		
Robert) Alomai			.300	23/9	9073	1000	212	+ 50	4 0	00	210	1134	4 4/4	
	G	АВ	R		H 2	3 B	HR	RBI	ВВ	SO	SB	cs	AVG	SLG OBA	OPS
Rogers Hornsby	2259	8173	1579	293	0 54	1 169	301	1584	1038	679	135	64	.358	.577 .434	1.010
Nap Lajoie	2480	9589	1504	324	2 65	7 163	82	1599	516	85	380	21	.338	.466 .380	.846
Collins	2826	9948	1821	331	2 43	8 186	47	1300	1503	286	745	173	.333	.429 .424	.853
Carew	2469	9315	1424	305	3 44	5 112	92	1015	1018	1028	353	187	.328	.429 .393	.822
Gehringer	2323	8860	1774	283	9 57	4 146	184	1427	1185	372	181	89	.320	.480 .404	.884
Frankie Frisch	2311	9112	1532	288	80 46	6 138	105	1244	728	272	419	74	.316	.432 .369	.801
Jackie Robinson	1382	4877	947	151	8 27	3 54	137	734	740	291	197	54	.311	.474 .409	.883
Billy Herman	1922	7707	1163	234	5 48	6 82	47	839	737	428	67	6	.304	.407 .367	.774

115 178 1191 870 864 148 79

76 282 1061 761

96 268

53 727 981

1133 1865

2517 449

> 303 188

SWITCH-HITTING- Is a natural left-handed hitter... His father taught him to switch hit when he was seven...He is also 4th all-time in most career hits by a switch-hitter...Only Pete Rose (4,256), Eddie Murray (3,255) and Frankie Frisch (2,880) have more...His 794 extra base hi ts are 5th all-time among switch-hitters...Has homered from both sides of the plate four times in his career, most recently on July 16, 2001 at Houston.

- Is a .314 (HR-140) lifetime hitter from the left side and a .267 (HR-70) from the right side. His 210 home runs are 15th all-time among switch-hitters.
- Has hit over .300 from the left side 12 times in his

Roberto Alomar

Red Schoedienst

Rvne Sandberg

Joe Morgan

Rid McPhee

Johnny Evers

Tony Lazzeri

Nellie Fox

Doerr

2379

1740 6297 986 1840 334

2216 8479 1223 2449 427 78 84 773 606 346 89 27

2367 9232 1279 2663 355 112 35 790 719 216 76 80 .288 .363 .348 .710

1865 7093 1094 2042 381 89 223 1247 809 608 54 64 .288 .461 .362 .823

2164 8385 1318 2386 403

2649

2135

9073 1508 2724 504

8291 1678 2250

6137 919 1659 216 70 12 538 778 142 324 8

- Has played in 2,379 games, 2nd most among players born in Puerto Rico...Trails Roberto Clemente (2,433) by just 54 games...Is the all-time leader among Puerto Rican-born players in runs, doubles, and stolen bases...Is 2nd behind Clemente (3,000) in hits.
- His 504 doubles are 4th among active players and 40th all-time one behind Tony Perez and two behind Babe Ruth...Only 3 other second basemen have 500 or more doubles: Rogers Hornsby, Charlie Gehringer and Nap Lajoie.
- · Has never won a Most Valuable Player but has finished in the top six of the American League Most Valuable Player voting on five occasions: 2001 (4th), 1999 (3rd), 1993 (6th), 1992 (6th), 1991
- · Has amassed 846 points in the MVP voting alltime, 12th among active players behind Bonds

	Most HRs by	•
Sw	itch Hitter(Ca	reer)
١.	Mickey Mantle	536
2.	Eddie Murray	504
3.	Chili Davis	350
4.	Reggie Smith	314
5.	Chipper Jones	310
6.	Ruben Sierra	302
7.	Bobby Bonilla	287
8.	Bernie Williams	263
9.	Ted Simmons	248
10.	Ken Singleton	246
11.	Mickey Tettleton	245
12.	Ken Čaminiti	239
13.	Howard Johnson	228
14.	Jose Valentin	226
15.	Roberto Aloma	r210

RRI SR

814

.72

.795

727

.292 .467 .380

.289 .387 .337

.285 .452 .344

.271 .427 .392

.271 .372 .355

.270 .334 .356

HR

80 210 1134 1032 1140 474 114 .300 .443 .371

1260 344 107

1015 689 162

Λ

229 568

- (3,346), Frank Thomas (1,704), Mike Piazza (1,293), Ken Griffey Jr. (1,254), Alex Rodriguez (1,246), Jeff Bagwell (1,120), Sammy Sosa (1,088), Juan Gonzalez (1,079), Chipper Jones (966), Manny Ramirez (907) and Gary Sheffield (894).
- Has won four Silver Slugger Awards (1992-96-99-00) given to the best offensive player at each position...The award was initiated in 1980 and only one second baseman has won more than 4: Ryne Sandberg -7...Julio Franco, Craig Biggio and Lou Whitaker each won 4 as well.
- Has been named to five postseason All-Star teams by The Sporting News...named Most Valuable Player of 1998 All-Star Game at Colorado.
- Owns a career .381 (61-160) average with six home runs with the bases loaded.

Highlights

- Was acquired by the White Sox from the New York Mets on July, **2003** in return for minor-league pitchers Edwin Almonte and Royce Ring and infielder Andrew Salvo...committed three errors in first eight games following the trade but did not make an error over his final 59 games...Average with the Sox reached .305 (32-105) after a 2-4 outing on 8/8 vs. Oakland but hit just .216 (32-148) over his final 40 games.
- Returned to National League in 2002 for first time since 1990, spending first season with the Mets...was traded by Cleveland to the Mets in an 8-player deal...Posted 13th (and most recent) career multi-homer game on Apr 14 vs. Montreal, both off Tony Armas Jr...Collected 2,500th career hit on July 26 vs. Cincinnati (off Elmer Dessens), the 77th player in major-league history to reach that milestone and the seventh switch-hitter, joining Pete Rose, Eddie Murray, Frankie Frisch, George Davis, Max Carey and Tim Raines...hit 200th career home run on Aug 24 at Colorado...following the season, played for Major League All-Star Team that toured Japan, hitting .333 (6-18).
- In 2001 became the fifth player in major-league history (first infielder) to hit .330 with at least 30 doubles, I0 triples, 20 home runs, I00 RBI and 20

stolen bases...Pittsburgh's Dave Parker in 1978 was the last player to reach those levels...tied for second in the AL in triples (12), ranked third in average (.336), fourth in on-base percentage (.415) and runs scored (113) and sixth in hits (193)...Collected 10th (and most recent) career Gold Glove Award...also ranked among leaders in steals of third (3rd, 8) and infield singles (4th, 33)...hit .424 (56-132) with runners in scoring position and .406 (101-249) with runners on base, both second in the AL...led AL second basemen with .993 fielding percentage...named to 12th All-Star Team but just his second as a reserve...collected career-high five hits on July 3 vs.

All-TimeHit Leaders Pete Rose.....4256 2. Ty Cobb.....4189 Hank Aaron3771 4. 5. 6. 7. 8. Stan Musial......3630 Tris Speaker3514 Carl Yastrzemski.....3419 Honus Wagner3415 Paul Molitor.....3319 Eddie Collins3312 Willie Mays3283 10. Eddie Murray3255 11. 12. Nap Lajoie3242 13. Cal Ripken.....3184 14. George Brett3154 Paul Waner3152 15. Robin Yount.....3142 16. 17. Tony Gwynn3141 18. Dave Winfield.....3110 19. Rickey Henderson3055 Rod Carew3053 20. 21. Lou Brock3023 22. Wade Boggs.....3010 23. Al Kaline3007 24. Roberto Clemente......3000 25. Cap Anson......2995 Sam Rice...... 2987 26. Sam Crawford2961 27. Frank Robinson2943 28. 29. Willie Keeler.....2932 Rogers Hornsby2930 30 Jake Beckley2930 32. Al Simmons......2927 33. Rafael Palmeiro2922 34. Zack Wheat2884 35. Frankie Frisch.....2880 36. Mel Ott2876 37. Babe Ruth2873 38. Harold Baines.....2866 39. Jesse Burkett......2850 40. Brooks Robinson2848 41. Charlie Gehringer 2839 42. George Sisler2812 43. Andre Dawson.....2774 44. Vada Pinson.....2757 45. Luke Appling2749 Al Oliver2743 46. Goose Goslin.....2735 47. 48. Tony Perez.....2732 Barry Bonds2730 49.

Roberto Alomar2724

Boston...drove in 1,000th career run on Aug 24 at Seattle.

- Earned ninth Rawlings Gold Glove Award and fourth Silver Slugger Award in 2000...ranked second in the AL in stolen bases (39), 9th in runs scored (111) and 10th in hits (189)...also ranked among the AL leaders in steals of third (1st), singles (8th, 128) and sacrifice bunts (10th, 11)...elected to 10th straight All-Star Game and 11th overall, going 0-2 with a walk at Turner Field...stole 400th career base on July 18 vs. Houston, the 36th player in major-league history to reach that milestone...hit sixth career grand slam on Aug 27 at Anaheim...hit two home runs on Apr 19 vs. Oakland, Aug 6 vs. Anaheim and Sep 6 vs. Tampa Bay (off Ryan Rupe and Travis Harper)... compiled 18-game hitting streak from 9/16-10/1 (.447, 34-76)...following the season, played for Major League All-Star Team that toured lapan, homering in his first at-bat.
- Joined brother Sandy on the Indians in 1999 and recorded one of the best offensive and defensive seasons in franchise history...become first player in Indians history to record 20 home runs with 100 runs scored, 30 stolen bases and 100 RBI in the same season...led AL with career-high 138 runs scored, the second-highest total in Cleveland history...also led AL in sacrifice flies (13), tied for fourth in stolen bases (37), ranked sixth in walks (99), tied for seventh in on-base percentage (.422) and was eighth in RBI (120)...tied with teammate Manny Ramirez for third in the AL Most Valuable Player voting behind Ivan Rodriguez and Pedro Martinez ... Also won his eighth career Rawlings Gold Glove Award...elected to start ninth straight All-Star Game and 10th overall, going 0-2 with an RBI at Boston...collected 2.000th career hit on Sept. 22 at Detroit off Brian Moehler, becoming the youngest player (31 years, seven months) to reach that milestone since Milwaukee's Robin Yount on Sept. 6, 1986 (10 days shy of 31st birthday)...six other members of the 3,000-hit club also notched 2,000th hit before turning 32 (Ty Cobb, Tris Speaker, Stan Musial, Hank Aaron, Al Kaline and Yount)
- ■In <u>1998</u> was awarded seventh career Gold Glove Award...tied for AL lead among second basemen with .985 fielding percentage...named to The Sporting News postseason All-Star Team for third time in his career...finished Orioles career as franchise's all-time leader with a .312 (496-1,588) average...named Most Valuable Player of All-Star Game in Colorado, going 3-4 with a home run, RBI

StolenBases All-Time 36. Paul Molitor504 37. Clyde Milan.....495 Willie Keeler495 39. Omar Moreno487 40. Roberto Alomar......474 **Active StolenBase Leaders** Kenny Lofton545 2. Barry Bonds506 3. Roberto Alomar.....474 4. Eric Young450 Marquis Grissom.....428 RunsScored, All-Time I. Barry Bonds2070 Rafael Palmeiro1616 3. Craig Biggio1603 4. Roberto Alomar......1508 5. Jeff Bagwell1506 Active Runs Scored Leaders 1. Barry Bonds2070 2. Rafael Palmeiro1616 3. Craig Biggio1603 4. Roberto Alomar...... I 508 5. Jeff Bagwell1506 Doubles, All-Time 36. Mark Grace.....511 37. Rickey Henderson510 38. Babe Ruth506 39. Tony Perez.....505 40. Roberto Alomar......504 Active Doubles Leaders Rafael Palmeiro.....572 Craig Biggio564 3. Barry Bonds563 Roberto Alomar.....504 John Olerud493 Games Played, All-Time 71. Lou Whitaker.....2390 72. Jake Beckley2386 73. Bobby Wallace2383 74. Enos Slaughter.....2380 75. Roberto Alomar......2379

Active Games Played Leaders

3. Craig Biggio2409

4. Roberto Alomar......2379

5. Steve Finley......2289

Rafael Palmeiro2721

Barry Bonds2716

and stolen base...brother Sandy Jr. was MVP of the 1997 Midsummer Classic, the first brother combination to win the award.

- ■Suffered through injury plagued **1997** season, spending nearly a month on the disabled list with pulled right groin...in addition, did not bat righthanded after May 31 with left shoulder strain...reported to spring training with severely sprained left ankle that hampered him most of the first half...homered three times with career-high six RBI on Apr 26 vs. Boston, the 16th Orioles player to hit three home runs in one game and first at Camden Yards...compiled .988 fielding percentage, second among AL second basemen...was disabled from July 29-Aug 26 with pulled right groin suffered on July 29 vs. Texas...was suspended for first five games of season for altercation with umpire John Hirschbeck on Sept. 27, 1996 at Toronto...underwent surgery on Nov. 14 in Los Angeles to repair torn labrum in left shoulder in procedure performed by Dr. Lewis Yocum.
- Ranked seventh in the AL in 1996 with a .3282 average, .0001 off the Orioles club record set by Ken Singleton in 1977...also set a franchise record with a then career-high 132 runs scored...won Silver Slugger Award and was named to The Sporting News postseason All-Star Team...also won sixth straight Gold Glove Award...named by Baseball America as Best Defensive Second Baseman, Best Baserunner, Best Bunter and Second-Best Hitter (behind Frank Thomas) in the AL...set a club record with 39 hits in April and collected 40 hits in May, one off the record...compiled career-high 22-game hitting streak from May 12-June 8...was hitting .410 on June 9, becoming just the fifth player in the 1990's

Fx	traBaseHits,All-T	ime
80.	Chili Davis	
81.	loe Cronin	
82.	Íake Beckley	802
83.	Steve Finley	799
84.	Steve Finley	794
	Roberto Alomar	.794
Act	ive ExtraBaseHitLea	ders
1.		
2.	Barry Bonds Rafael Palmeiro	1161
3.	leff Bagwell	962
4.	Sammy Sosa	957
5.	Sammy Sosa Ken Griffey Jr	937
6.	Frank Thomas	891
7. 8.	Larry Walker	880
8. 9.	Andres Galarraga	8/3 0/0
10.	Craig Biggioluan Gonzalez	0 1 7 947
II.	Gary Sheffield	825
12.	Luis Gonzalez	813
13.	Steve FinleyRoberto Alomar	799
14.	Roberto Alomar	.794
	Singles All-Time	
50.		1055
51.	Patsy Donovan Harold Baines	1945
52.	Charlie Gehringer	1935
53.	Al Simmons	1932
54.	Roberto Alomar	1930
Δ	active SinglesLeade	rc
1. 2.	Roberto Alomar	
3.	Craig Biggio	
4.	Rafael Palmeiro	1761
5.	Omar Vizquel	1679
	•	

with an average above .400 after June I...named to sixth straight All-Star Game and seventh overall, going I-3 at Veterans Stadium...played for San Juan in the Puerto Rican Winter League and was managed by his father, Sandy Sr...won batting title for second straight season at .347.

- Captured fifth straight Gold Glove Award in 1995 after leading AL second basemen with a .994 fielding percentage (4 E/643 TC) and 272 putouts...played his 90th consecutive error-free game on June 17 vs. Texas, breaking the AL record for second baseman held by Jerry Adair...set AL record for consecutive errorless chances with 460 on June 27 ...streaks reached 104 games and 482 chances before ending on July 4 at California...was only Blue Jays player to hit above .300...was successful on 90.9 percent (30 of 33) of his stolen-base attempts, second in the AL.
- ■In 1994 hit above .300 for third straight season...won fourth Rawlings Gold Glove Award...named to fourth straight All-Star Team and fifth overall, going 1-3 with a run scored at Pittsburgh...broke right leg on Dec. 27, 1993 sliding into second base while playing winter ball in Puerto Rico...did not play in spring training game until Mar 15.
- Won third straight Rawlings Gold Glove Award in **1993**... ranked second in the AL in stolen bases (career-high 55), third in average (.326) behind teammates John Olerud (.363) and Paul Molitor (.332), fourth in hits (192) and seventh in on-base percentage (.408)...tied Rickey

	Mile	estoneHits	
No.	Pitcher	Location	Date
T	Nolan Ryan, Houston	at San Diego	April 22, 1988
1,000	Danny Darwin, Boston	at Boston	August 13, 1993
2,000	Brian Moehler, Detroit	at Detroit	September 22, 1999
2,500	Elmer Dessens, Cin	at New York-NL	July 26, 2002

Henderson for AL lead with 15 steals of third base...hit first career inside-the-park home run off Boston's Tony Fossas on June 18...collected 1,000th career hit on Aug 13 at Boston...played in fourth straight All-Star Game in Baltimore, going 1-3 with a solo home run.

- Ranked second among AL second basemen with .993 fielding percentage in 1992... named to the Associated Press Major-League All-Star Team and to *The Sporting News* AL postseason All-Star Team...elected to the All-Star Game in San Diego, setting a record with two stolen bases in one inning.
- 1991 was his first season in the AL with Toronto after being traded by San Diego with Joe Carter to Blue Jays in exchange for Tony Fernandez and Fred McGriff on Dec. 5, 1990...earned his first Rawlings Gold Glove Award...ranked second in the AL in stolen bases (53), stolen-base percentage (82.2) and sacrifice bunts (16) and was third in triples (11)...became second player in Blue Jays history to be voted into the All-Star Game, joining George Bell in 1987...made first start in the Midsummer Classic...became the 55th player in major-league history to homer from both sides of the plate on May 10 vs. the White Sox...stole career-high four bases on June 8 at Baltimore, setting a Blue Jays club record.
- ■Spent first full season in the major leagues with San Diego in **1989**...at age 21, was the youngest player on a NL Opening Day roster...led the NL with 17 sacrifice hits, tied for second with 42 stolen bases and ranked third with 184 hits.
- Was selected as San Diego's Rookie of the Year in **1988** after leading the club in runs scored (84), doubles (24) and sacrifice hits (16)...was recalled by Padres after playing in nine games at Class AAA Las Vegas...collected first major-league hit off Houston's Nolan Ryan in first at-bat on April 22.

PostseasonHighlights

- Has appeared in 58 postseason games, I2th among active players...Has played more games (28) in the ALCS than any other 2B...Has appeared in the postseason seven times, batting .313 (72-230) with 16 doubles, four home runs and 33 RBI, 32 runs scored and 20 stolen bases in 58 games...is a .347 (17-49) hitter in I2 World Series games...was member of 1992-93 Blue Jays teams that won back-to-back World Series, the first team to accomplish the feat since the 1977-78 Yankees.
- 1996:In Game 4 of the ALDS vs. Cleveland, singled off Jose Mesa to tie the game with two outs and two strikes in the ninth inning and then hit game-winning homer, a solo shot off Mesa, in the 12th as Orioles dethroned defending AL champions, three games to one.
- 1993:Hit combined .388 (19-49) with 10 RBI and eight stolen bases in 12 games to help Blue Jays win second straight world championship...batted .292 (7-24) with team-high four stolen bases in ALCS vs. White Sox...batted .480 (12-25) with four steals in World Series vs. Philadelphia...tied World Series record with two at-bats in one inning (eighth) of Game 4 at Veterans Stadium.
- 1992: Helped lead Toronto to first-ever World Series title...named Most Valuable Player of the ALCS vs. Oakland, hitting .423 (11-26)...hit game-winning homer off Dennis Eckersley in Game 4 to give Blue Jays 3-1 series lead...his 20 combined hits in 1991-92 ALCS set a new record.
- 1991:Set an ALCS record for most singles in a five-game series with nine...hit .474 (9-19) with three runs scored, four RBI and two stolen bases in the Blue lays series loss to Minnesota.

Personal/Misc

- · Single.
- Is active in the community in his home country of Puerto Rico...Conducts free baseball clinics and provides equipment for his former little league and high school.
- Donated \$252,000 toward research on the disease Adrenoleukodystrophy (ALD) and as a
 result of his relationship with Umpire John Hirschbeck. ALD is a rare genetic disorder that
 attacks nerve cells in the brain.
- While in San Diego, he participated in the "Stay in School Campaign" volunteering as a guest speaker at many area schools, both English and Spanish-speaking.
- In Toronto, Roberto was a charter member of the Hugh MacMillan Foundation and hosted a
 celebrity golf tournament for four years to benefit the foundation...Raised \$285,000 for the
 foundation which funds a hospital and school...In Toronto, he was also involved in the DARE
 program and filmed a PSA on the perils of drunk driving.
- With the Orioles, he donated over 2,000 tickets as part of the "Alomar All-Stars" program for children from non-profit, youth oriented organizations.
- With Cleveland teamed up with his brother, Sandy, and purchased 27 tickets (27 was the combination of their uniform numbers, #12 and #15) for every home date in 1999 for local charities.

Year	Club	AVG	G	AB	R	Н	2B	3B	HR	RB	SH	SF	НВ	ВВ	IBB	SO	SB	cs	GDP	SLG	ОВР	Е
1985	Charleston	.293	137	546	89	160	14	3	0	54	12	4	0	61	3	73	36	19	9	.330	.362	36
1986	Reno	.346	90	356	53	123	16	4	4	49	6	7	3	32	2	38	14	8	7	.447	.397	18
1987	Wichita	.319	130	536	88	171	41	4	12	68	1	7	2	49	5	74	43	15	9	.478	.374	36
1988	Las Vegas	.270	9	37	5	10	1	0	2	14	2	1	0	1	0	4	3	0	0	.459	.282	1
1988	SAN DIEGO	.266	143	545	84	145	24	6	9	41	16	0	3	47	5	83	24	6	15	.382	.328	16
1989	SAN DIEGO	.295	158	623	82	184	27	1	7	56	17	8	1	53	4	76	42	17	10	.376	.347	28
1990	SAN DIEGO	.287	147	586	80	168	27	5	6	60	5	5	2	48	1	72	24	7	16	.381	.340	19
1991	TORONTO	.295	161	637	88	188	41	11	9	69	16	5	4	57	3	86	53	11	5	.436	.354	15
1992	TORONTO	.310	152	571	105	177	27	8	8	76	6	2	5	87	5	52	49	9	8	.427	.405	5
1993	TORONTO	.326	153	589	109	192	35	6	17	93	4	5	5	80	5	67	55	15	13	.492	.408	14
1994	TORONTO	.306	107	392	78	120	25	4	8	38	7	3	2	51	2	41	19	8	14	.452	.386	4
1995	TORONTO	.300	130	517	71	155	24	7	13	66	6	7	0	47	3	45	30	3	16	.449	.354	4
1996	BALTIMORE	.328	153	588	132	193	43	4	22	94	8	12	1	90	10	65	17	6	14	.527	.411	11
1997	BALTIMORE	.333	112	412	64	137	23	2	14	60	7	7	3	40	2	43	9	3	10	.500	.390	6
1998	BALTIMORE	.282	147	588	86	166	36	1	14	56	3	5	2	59	3	70	18	5	11	.418	.347	11
1999	CLEVELAND	.323	159	563	138	182	40	3	24	120	12	13	7	99	3	96	37	6	13	.533	.422	6
2000	CLEVELAND	.310	155	610	111	189	40	2	19	89	11	6	6	64	4	82	39	4	19	.475	.378	15
2001	CLEVELAND	.336	157	575	113	193	34	12	20	100	9	9	4	80	5	71	30	6	9	.541	.415	5
2002	NEW YORK (NL)	.266	149	590	73	157	24	4	11	53	6	1	1	57	4	83	16	4	12	.376	.331	11
2003	NEW YORK (NL)	.262	73	263	34	69	17	1	2	22	4	4	2	29	2	40	6	0	8	.357	.336	6
	CHICAGO (AL)	.253	67	253	42	64	11	1	3	17	8	4	1	30	1	37	6	2	9	.340	.330	3
2004	ARIZONA	.309	38	110	14	34	5	2	3	16	2	0	1	12	0	18	0	2	2	.473	.382	3
	Tucson	.400	2	5	2	2	0	0	0	0	0	0	0	1	0	2	0	0	0	.400	.500	0
	CHICAGO (AL)	.180	18	61	4	11	1	0	1	8	1	1	0	2	0	13	0	0	2	.246	.203	1
Minor I	_eague Totals	.315	368	1480	237	466	72	11	18	185	21	19	5	144	10	191	96	42	25	.415	.373	91
Americ	an League Totals	.313	1671	6156	1141	1967	380	61	172	886	98	79	40	786	41	768	362	78	134	.470	.385	100
Nation	al League Totals	.279	708	2717	367	757	124	19	38	248	50	18		246	21	372	112	36	72	.380	.339	83
Major L	egaue Totals	.300	2379	9073	1508	2724	504	80	210	1134	148	97	50 1	032	62	1140	474	114	206	.443	.371	183

¹⁻Signed by the San Diego Padres as a free agent, Feb. 16, 1985...Signed by Luis Rosa.

²⁻Acquired by the Toronto Blue Jays along with OF Joe Carter in exchange for INF Tony Fernandez and INF Fred McGriff, Dec. 5, 1990.

³⁻Signed as a free agent by the Baltimore Orioles, Dec. 21, 1995.

⁴⁻Acquired by the New York Mets along with LHP Mike Bacsik and INF Danny Peoples from the Orioles in exchange for RHP Jerrod Riggan, OF Alex Escobar, OF Matt Lawton and two players to be named (INF Earl Snyder and LHP Billy Traber), Dec. 11, 2001.

⁵⁻Acquried by the Chicago White Sox from the Mets in exchange for RHP Edwin Almonte, RHP Andrew Salvo and LHP Royce Ring, July 1, 2003. 6-Signed as a free agent by the Arizona Diamondbacks, Jan. 5, 2004.

⁷⁻Acquired by the Chicago White Sox from the Diamondbacks in exchange for cash considerations and a player to be named later, Aug. 5, 2004.

⁸⁻ Signed by the Tampa Bay Devil Rays as a free agent, Jan. 17, 2005.

DivisionSeries Record

Year	Team	AVG	G	AB	R	Н	2B	3B	HR	RBI	SH	SF	НВ	ВВ	IBB	SO	SB	CS	GDP	SLG	OBP	E
1996	BAL vs. CLE	.294	4	17	2	5	0	0	1	4	0	1	0	2	0	3	0	0	0	.471	.350	0
1997	BAL vs. SEA	.300	4	10	1	3	2	0	0	2	1	0	0	1	1	1	0	0	0	.500	.364	0
1999	CLE vs. BOS	.368	5	19	4	7	4	0	0	3	0	1	0	2	0	3	2	0	0	.579	.409	1
2001	CLE vs. SEA	.190	5	21	3	4	3	0	0	3	0	0	0	2	0	5	0	0	2	.333	.261	0
Divisio	n Series Totals	.284	18	67	10	19	9	0	1	12	1	2	0	7	1	12	2	0	2	.463	.342	1

League ChampionshipSeries Record

Year	Team	AVG	G	AB	R	Н	2B	3B	HR	RBI	SH	SF	ΗВ	ВВ	IBB	SO	SB	CS	GDP	SLG	OBP	E
1991	TOR vs. MIN	.474	5	19	3	9	0	0	0	4	2	0	0	2	0	3	2	0	0	.474	.524	0
1992	TOR vs. OAK	.423	6	26	4	11	1	0	2	4	0	0	0	2	0	1	5	0	2	.692	.464	0
1993	TOR vs. CWS	.292	6	24	3	7	1	0	0	4	0	0	0	4	0	3	4	0	1	.333	.393	0
1996	BAL vs. NYY	.217	5	23	2	5	2	0	0	1	0	1	0	0	0	4	0	0	0	.304	.208	2
1997	BAL vs. CLE	.182	6	22	2	4	0	0	1	2	0	0	0	7	2	3	0	0	2	.318	.379	2
LCS To	itals	.316	28	114	14	36	4	0	3	15	2	1	0	15	2	14	11	0	5	.430	.392	4

World Series Record

Year	Team	AVG	G	AB	R	Н	2B	3B	HR	RBI	SH	SF	ΗВ	ВВ	IBB	SO	SB	CS	GDP	SLG	OBP	E
1992	TOR vs. ATL	.208	6	24	3	5	1	0	0	0	0	0	0	3	0	3	3	0	1	.250	.296	0
1993	TOR vs. PHI	.480	6	25	5	12	2	1	0	6	0	0	0	2	0	3	4	2	1	.640	.519	2
World	Series Totals	.347	12	49	8	17	3	1	0	6	0	0	0	5	0	6	7	2	2	.449	.407	2

All-StarRecord

Year	Team	AVG	G	AB	R	Н	2B	3B	HR	RBI	SH	SF	ΗВ	ВВ	IBB	SO	SB	CS	GDP	SLG	OBP	Е
1990	NL, Chicago	.000	1	1	0	0	0	0	0	0	0	0	0	0	0	0	0	0	0	.000	.000	0
1991	AL, Toronto	.000	1	4	0	0	0	0	0	0	0	0	0	0	0	0	0	0	0	.000	.000	0
1992	AL, San Diego	.333	1	3	1	1	0	0	0	0	0	0	0	0	0	0	2	0	0	.333	.333	0
1993	AL, Baltimore	.333	1	3	1	1	0	0	1	1	0	0	0	0	0	0	0	0	0	1.333	.333	0
1994	AL, Pittsburgh	.333	1	3	1	1	0	0	0	0	0	0	0	0	0	0	1	0	0	.333	.333	0
1995	AL, Texas	.000	1	1	0	0	0	0	0	0	0	0	0	0	0	0	1	0	0	.000	.000	0
1996	AL, Philadelphia	.333	1	3	0	1	0	0	0	0	0	0	0	0	0	0	0	0	0	.333	.333	0
1997	AL, Cleveland	.000	1	2	0	0	0	0	0	0	0	0	0	0	0	0	0	0	0	.000	.000	0
1998	AL, Colorado	.750	1	4	2	3	0	0	1	1	0	0	0	1	0	0	1	0	0	1.500	.800	0
1999	AL, Boston	.000	1	2	0	0	0	0	0	1	0	0	0	0	0	1	0	0	0	.000	.000	1
2000	AL, Atlanta	.000	1	2	0	0	0	0	0	0	0	0	0	1	0	0	0	0	0	.000	.333	0
2001	AL, Seattle	.000	1	2	0	0	0	0	0	0	0	0	0	0	0	0	0	0	0	.000	.000	0
All-Star	Totals	.233	12	30	5	7	0	0	2	3	0	0	0	2	0	1	5	0	0	.433	.281	1

Career Bests

Hits:5, 7/3/01 vs. Boston; HittingStreak:22G, 5/12-6/8/96; RBI:6, 4/26/97 vs. Boston; Runs:4, 5x-last 9/19/01 vs. Kansas City; HR:3, 4/26/97 vs. Boston; Grand Slams: 7:8/29/93 @ Seattle (Erik Hanson), 5/4/96 vs. Milwaukee (Kevin Wickander), 5/4/97 vs. Oakland (Don Wengert), 5/7/99 vs. Tampa Bay (Eddie Galliard), 7/23/99 @ New York-AL (David Cone), 8/27/00 @ Anaheim (Mark Petkovsek), 7/1/04 vs. Arizona (Ismael Valdez); Walks:4, 4/10/96 vs. Cleveland; Strileouts:3, 15x-last 8/27/04 @ Cleveland; StolenBases:4, 6/8/91 (@ Baltimore

RAYS SWITCH-HITTERS

The Rays have had nine switch-hitters in the club's brief history: Kevin Stocker, Felix Martinez, David Lamb, Quinton McCracken, Randy Winn, Javier Valentin, Geoff Blum, Jose Cruz, Jr. and Roberto Alomar.

		20	04					CA	REE	R _	
	Avg	AB	Н	HR	RBI		Avg	AB	Н	HR	RBI
Total	.263	171	45	4	24		.300	9073	2724	210	1134
Home	.284	102	29	4	20		.309	4452	1374	111	580
Away	.232	69	16	0	4		.292	4621	1350	99	554
Anaheim	-	-	-	-	-		.291	443	129	19	73
Baltimore	-	-	-	-	-		.276	315	87	4	33
Boston	.000	6	0	0	0		.288	486	140	10	58
Chi. White Sox	-	-	-	-	-		.324	494	160	21	73
Cleveland	.136	22	3	1	4		.308	429	132	8	52
Detroit	.208	24	5	0	3		.305	574	175	16	91
Kansas City	.125	8	1	0	0		.333	492	164	9	66
Minnesota	.333	9	3	0	1		.305	495	151	12	66
N.Y. Yankees	-	-	-	-	-		.314	471	148	14	67
Oakland	.500	4	2	0	1		.335	418	140	15	57
Seattle	.200	5	1	0	2		.306	395	121	7	57
Tampa Bay	-	-	-	-	-		.356	163	58	5	22
Texas	-	-	-	-	-		.316	493	156	9	72
Toronto	-	-	-	-	-		.290	238	69	6	28
Arizona	-	-	-	-	-		.161	31	5	0	1
Atlanta	-	-	-	-	-		.274	292	80	3	33
Chi. Cubs	-	-	-	-	-		.290	169	49	2	19
Cincinnati	-	-	-	-	-		.299	271	81	7	25
Colorado	.192	26	5	0	3		.338	65	22	3	11
Florida	.800	5	4	1	3		.297	138	41	3	15
Houston	.000	1	0	0	0		.304	283	86	7	37
Los Angeles	.375	16	6	1	1		.279	219	61	2	14
Milwaukee	.500	2	1	0	0		.300	367	110	9	44
Montreal	-	-	-	-	-		.253	265	67	3	16
N.Y. Mets	-	-	-	-	-		.299	154	46	4	19
Philadelphia	-	-	-	-	-		.296	253	75	3	30
Pittsburgh	-	-	-	-	-		.264	197	52	3	17
St. Louis	.250	8	2	0	1		.294	180	53	1	14
San Diego	.364	22	8	1	5		.290	62	18	3	9
San Francisco	.308	13	4	0	0		.217	221	48	2	15
Pre All-Star	.288	80	23	1	12	T	.299	5055	1509	116	612
Post All-Star	.242	91	22	3	12		.302	4018	1215	94	522
vs. Left	.286	42	12	1	9		.267	2608	696	70	310
vs. Right	.256	129	33	3	15		.314	6465	2028	140	824
Grass	.263	171	45	4	24	\neg	.300	6450	1935	151	802
Turf	-	-	-	-	-		.301	2623	789	59	332
As PH	.125	8	1	0	0		.225	40	9	0	5
As DH	.125	16	2	0	4		.273	77	21	3	18
March/April	.222	36	8	0	5	T	.292	1344	393	26	150
May	-	-	-	-	-		.308	1641	506	45	224
June	.267	15	4	0	2		.301	1564	470	34	184
July	.340	50	17	2	6		.298	1498	446	33	181
August	.213	61	13	2	8		.293	1603	469	37	190
Sept/Oct	.333	9	3	0	3		.309	1423	440	35	205


Player	Stat	Milestone	Context
Roberto Alomar	G	2481	(48th all-time, passing Nap Lajoie)
Roberto Alomar	AB	9527	(33rd all-time, passing Jake Beckley)
Roberto Alomar	R	1580	(43rd all-time, passing Rogers Hornsby)
Roberto Alomar	Н	2867	(37th all-time, passing Harold Baines)
Roberto Alomar	2B	529	(27th all-time, passing Frank Robinson)
Alex Gonzalez	RBI	500	, , , , , , , , , , , , , , , , , , , ,
Alex Gonzalez	SB	100	
Aubrey Huff	HR	100	(Devil Rays franchise record, passing Fred McGriff)

MAJORLEAGUE FIELDINGTOTALS

Year	Position	PCT	G	PO	Α	E	TC	DP
1988	2B	.980	143	319	459	16	794	88
1989	2B	.967	157	241	472	28	841	91
1990	2B	.976	137	311	392	17	720	73
1991	2B	.981	160	333	447	15	795	79
1992	2B	.993	150	287	378	5	670	66
1993	2B	.980	151	254	439	14	707	92
1994	2B	.991	106	176	275	4	455	71
1995	2B	.994	128	272	367	4	643	84
1996	2B	.985	141	279	445	11	735	107
1997	2B	.988	109	203	300	6	509	66
1998	2B	.985	144	251	449	11	711	86
1999	2B	.992	156	270	466	6	742	102
2000	2B	.980	155	293	437	15	745	109
2001	2B	.993	157	268	423	5	696	88
2002	2B	.983	147	273	348	11	632	94
2003	2B	.985	139	256	342	9	607	87
2004	2B	.975	41	71	85	4	160	24
Totals	2B	.984	2321	4458	6524	181	11163	1407

CAREERBY PARK

PARK	AVG	AB	Н	HR	RBI
Ameriquest Field	.351	191	67	4	29
Angel Stadium of Anaheim	.258	225	58	8	37
Arlington Stadium	.286	77	22	1	10
Atlanta-Fulton County	.311	103	32	1	11
Bank One Ballpark	.338	68	23	3	12
Busch Stadium	.298	94	28	0	7
Cinergy Field	.302	129	39	6	16
Clev. Municipal Stadium	.271	85	23	3	12
Comerica Park	.322	90	29	3	23
Coors Field	.341	41	14	3	8
Dodger Stadium	.252	111	28	0	6
Dolphins Stadium	.303	66	20	1	8
Fenway Park	.262	248	65	2	22
H.Bithorn Stadium, P.R.	.357	14	5	0	1
Metrodome	.263	232	61	9	37
Jacobs Field	.320	1022	327	27	140
Kauffman Stadium	.329	225	74	4	25
Memorial Stadium	.258	31	8	0	1
Miller Park	.316	19	6	0	2
County Stadium	.325	163	53	4	23
Minute Maid Park	.273	22	6	2	5
Monster Park	.160	81	13	1	6
Network Associates Col.	.313	208	65	5	28
Olympic Stadium	.200	125	25	1	4
Camden Yards	.332	931	309	33	134
PETCO Park	.273	11	3	0	1
PNC Park	.200	30	6	0	2
Qualcomm Stadium	.288	881	254	13	93
SBC Park	.324	34	11	0	3
Safeco Field	.269	52	14	1	5
Shea Stadium	.254	485	123	6	39
Rogers Centre	.314	1435	450	33	200
Astrodome	.323	124	40	4	15
Kingdome	.342	161	55	3	31
Three Rivers Stadium	.260	77	20	0	4
Tiger Stadium	.277	191	53	6	25
Tropicana Field	.313	83	26	2	7
Turner Field	.273	55	15	0	6
U.S. Cellular Field	.296	416	123	10	46
Veterans Stadium	.272	125	34	1	11
Wrigley Field	.303	76	23	1	5
Yankee Stadium	.314	236	74	9	34



Right-Hande@itcher Danys

Danys Baez Born:9-10-77

Throws: R **HT:** 6'3" WT: 225 Birthplace:Pinar Del Rio, Cuba

Residence:Miami, FL

Acquired: Signed as a free agent, January 6, 2004

Tenure: 3 years, 102 days ContractStatusSigned through 2005

(club option for 2006)

X-Ray Report

- In 2003, Danys became a father for the first time on June 20 when he and his wife, Mireya, celebrated the birth of Daniella Lucia. Two months later, his parents, Miriam and Gilberto, arrived in the United States from Cuba for the first time. Parents of defected Cuban athletes must wait five years before they can leave Cuba. They met their daughter-in-law and their granddaughter for the first time and saw Danys pitch for the first time since the mid-'90s with the Cuban National team. Danys defected to Costa Rica prior to the last game of the Pan American Games on August I, 1999, while in Winnipeg, Canada. He pitched for the gold-medal winning Cuban National Team. He signed with the Indians in November of that year.
 - Danys studied physics in Cuba.
- Danys is the 4th Cuban-born player to wear a TB uniform joining Rolando Arrojo (1998-99), Jose Canseco (1999-00) and Rey Ordonez (2003).
- Is an animal lover. Has a boxer "Lennox" named after British world heavyweight champion boxer Lennox Lewis.

2004 Season

- · Recorded a career-high 30 saves, the 2nd Ray to reach that plateau (Roberto Hernandez did it twice - 43 in 1999 and 32 in 2000)...Was 6th in the AL in saves and saved 43% of the Rays 70 wins...In the AL only NYY's Mariano Rivera (52.4%) and Minnesota's Joe Nathan (47.8%) saved a greater percentage of their team's wins.
- Converted 30 of 33 saves opportunities, a

2004 Major League Leaders in Save Percentage

8	
 Eric Gagne, LA(4 	5-47)
2. Shingo Takatsu, CWS950(1	9-20)
3. Joe Nathan, MIN	4-47)
4. Mariano Rivera, NYY930(5	3-57)
5. Armando Benitez, FLA922(4	7-51)
6. Trevor Hoffman, SD	
7. Danys Baez,TB909(3	0-3 3)

- .909 save percentage, 4th best in the AL and 7th best in the majors...He got the win in all 3 blown saves.
- Converted 18 straight save opportunities between June 16 and September 24...Streak ended on September 25 vs. Toronto on an unearned run with 2 out in the 9th inning... His streak was one shy of the club record 19 by Roberto Hernandez in 1999...That was his only blown save against an AL opponent.
- Had blown saves in consecutive appearances against San Francisco and Colorado on June 9 and 11.
- Was 25 of 26 in save chances against AL foes... Had only 8 save chances after August 4 (54 gms)...Was a perfect 12-for-12 in save chances on the road.
- Finished 59 games, 5th most in the AL...Opponents batted .198 (26-131) with men on base, 7th best among AL relievers...Opponents batted .091 (I-II) with the bases loaded.

- With a club-high 62 appearances, he led a Rays bullpen that had the 3rd best ERA in the AL at 3.90 (IP-549.1, ER-238) and posted a 23-20 record...They converted 35 of 45 save opportunities, a pct. of .777, 4th best in the majors behind Los Angeles (.850, 51 of 60), Texas (.787, 52 of 66) and St. Louis (.781, 57 of 73).
- Pitched a season-high 3 innings on Sep 28 against Boston and after 2 hitless innings he allowed a 2-run homer to Kevin Millar and lost 10-8 in 11 innings.
- Allowed a 9th-inning run May 26 vs. Twins ending the Rays record of scoreless innings by relievers at 27.2.

Career Highlights

- Spent the entire 2003 season in relief, including two-thirds of the season as Cleveland's closer before serving the last two months of the season as the set-up man for closer David Riske.
- On the year he was 25 of 35 in save situations (71.4%)...His 10 blown saves were tied with TEX RHP Francisco Cordero for the Major League lead among relievers (next closest was 8 in both leagues)...His 9 losses also led all American League relievers.
- Overall his 25 saves ranked 9th in the American League and his 73 appearances ranked tied for 6th among AL relievers...Set club record for most appearances by a RHP...Broke previous Indians mark of 72 done last by Steve Karsay in 2000.
- His .197 (26-132) average against with runners on base was the 9th lowest mark among AL relievers...Batters hit just .189 (18-95) off him with RISP and .170 (8-47) with RISP-2 outs.
- Opened the 2003 season earning saves in 8 of his first 10 chances thru May 17 and closed 15 of his first 18 save situations thru June 20...followed that with an inconsistent stretch that lasted from late June thru the end of the season...In August was removed from the role of closer in favor of David Riske, who earned saves in all 7 of his chances as closer to end the season.
- Was a member of the starting rotation in **2002** before being converted to closer over the final five weeks of the season.
- His 7.1 SO per 9.0IP ranked 7th in the AL...His 13.7 baserunners/9.0IP (251/165.1) was the 4th worst mark among AL pitchers & 0.76 HR allowed/9.0IP was 8th best
- Won his first career major league start on April 5 in Detroit against the Tigers, taking a no-hitter into the 5th inning...Walked a career-high 6 batters that game and finished 4th in the American League with 82 walks allowed despite pitching the last 5 weeks in relief.
- Went 9-10 with a 4.44 ERA in 26 starts.
- Was named the closer on August 27 and made 13 appearances in relief, going 1-1 with a 3.97 ERA (11.1IP, 9H, 5ER, 7BB, 9SO) and 6 saves in 8 chances (75.%).
- Recorded his first career save August 28 vs. Detroit (1.0IP, 1H, 0R, 0BB, 1SO).
- In 2001, split his second professional season between AAA Buffalo and Cleveland as the converted starter became one of the more dominant set-up men in the big leagues in the second half...Spent two stints with the Indians between May 13-23 and again from July 2 thru the remainder of the season after starting the season in Buffalo.
- Earned a spot on the Baseball Digest MLB All-Rookie Team as a relief pitcher...Made his major league debut on May 13 vs. Tampa Bay (1.0IP, 0H, 0R, 2BB, 1SO).
- In the second half with Cleveland he went 5-3 with a 2.91 ERA in 38 games (43.1IP, 28H, 14ER, 13BB, 43SO), limiting hitters to a .185 (28-151) average against as his 38 appearances led all American League pitchers in the second half and were 2nd to STL Steve Kline (39) for the ML lead.
- Did not allow an earned run over his first 8 appearances in the big leagues, a span of 10.1IP before allowing a run on July 16 @ HOU.
- · Recorded his first major league win on July 28 vs. Detroit.
- His .103 (4-39) first batter faced average was tops among all AL relievers...Major League hitters hit just .191 (34-178) off him with 5 homers allowed...Lefties hit .188 (13-69) w/a HR and righties hit .193 (21-109) w/4HR...Only 3 of his 24 inherited runners scored (12.5%).

BAEZ continued

- Appeared in 3 games in the Division Series vs. Seattle, posting an ERA of 2.45 (3.2IP, 4H, IR/ER, 0BB, 6SO).
- Was converted to relief at the conclusion of the spring and optioned to AAA Buffalo on March 20.
- In 2000, spent his first year in professional baseball between A Kinston and AA Akron, compiling a combined record of 6-11 with a 4.02 ERA in 27 starts (152.1IP, 143H, 68ER, 52BB, 133SO).
- His 133 strikeouts were the 3rd highest total among Indians minor league pitchers and his 4.02 ERA was 10th in the system...The 152.1IP were 4th among Indians farmhands.
- Was on the disabled list from June 21-July 4 with a left oblique strain...Pitched 1.0 scoreless inning for the World Team in the All-Star Future's Game on July 9 in Atlanta.
- Tabbed as the #2 prospect in the organization and the 11th best prospect in the Eastern League by Baseball America after the season.

Year	Team	W - L	ERA	G	GS	CG	SHO	sv	IP	Н	R	ER	HR	НВ	ВВ	IBB	so	WP	вк
2000	Kinston	2 - 2	4.71	9	9	0	0	0	49.2	45	29	26	5	6	20	0	56	4	1
	Akron	4 - 9	3.68	18	18	0	0	0	102.2	98	46	42	6	5	32	0	77	7	0
2001	Akron	0 - 0	0.00	1	0	0	0	0	2.0	1	0	0	0	0	0	0	2	0	0
	Buffalo	2 - 0	3.20	16	0	0	0	3	25.1	18	9	9	2	0	9	0	30	0	1
	CLEVELAND	5 - 3	2.50	43	0	0	0	0	50.1	34	22	14	5	3	20	4	52	3	0
2002	CLEVELAND	10 - 11	4.41	39	26	1	0	6	165.1	160	84	81	14	9	82	5	130	6	1
2003	CLEVELAND	2 - 9	3.81	73	0	0	0	25	75.2	65	36	32	9	4	23	0	66	5	0
2004	TAMPA BAY	4 - 4	3.57	62	0	0	0	30	68.0	60	31	27	6	7	29	4	52	3	1
Minor	League Totals	8 - 11	3.86	44	27	0	0	3	179.2	162	84	77	13	11	61	0	165	11	2
Rays	Totals	4 - 4	3.57	62	0	0	0	30	68.0	60	31	27	6	7	29	4	52	3	1
Major	League Totals	21 - 27	3.86	217	26	1	0	61	359.1	319	173	154	34	23	154	13	300	17	2

¹⁻Signed by the Cleveland Indians as a free agent on November 6, 1999.

DivisionSeries Record

Year	Team	W - L	ERA	G	GS	CG	SHO	SV	IP	Н	R	ER	HR	HBP	ВВ	IBB	SO	WP	BK	
2001	CLE vs. SEA	0 - 0	2.45	3	0	0	0	0	3.2	4	1	1	0	0	0	0	6	0	0	

Career Bests

Longest Outing: 8.0 IP, 2x-last 8/2/02 @ Seattle; Longest ReliefOuting: 3.1 IP, 8/25/01 @ Seattle; Strikeouts(starter): 8, 7/12/02 vs. New York (AL); Strikeouts(reliever): 6, 8/25/01 @ Seattle; Walks: 6, 4/5/02 @ Detroit; Win Streak: 3G, 8/8-9/8/01; Loss Streak: 2G, 4x-last 8/5-8/29/04; HR Allowed: 2, 2x-last 8/2/02 @ Seattle

2004											(CA	RE	ER		
	W	L	Sv	ERA	G	IP	Н	ER	W	L	Sv	ERA	G	IP	Н	ER
Total	4	4	30	3.57	62	68.0	60	27	21	27	61	3.86	217	359.1	319	154
Home	4	2	18	2.76	36	42.1	33	13	13	17	34	3.76	123	215.2	192	90
Away	0	2	12	4.91	26	25.2	27	14	8	10	27	4.01	94	143.2	127	64
Anaheim	0	0	0	0.00	2	2.0	2	0	0	0	1	2.00	8	9.0	7	2
Baltimore	1	0	3	1.59	5	5.2	4	1	2	1	5	2.49	12	25.1	19	7
Boston	0	1	3	2.45	5	7.1	5	2	2	1	5	2.03	19	26.2	23	6
Chicago (AL)	0	1	2	5.40	4	3.1	2	2	4	4	6	4.80	27	45.0	41	24
Cleveland	0	0	1	6.75	2	2.2	5	2	0	0	1	6.75	2	2.2	5	2
Detroit	0	0	1	0.00	2	2.0	2	0	2	1	5	3.58	19	32.2	28	13
Kansas City	0	0	3	1.80	5	5.0	3	1	1	0	6	1.71	16	21.0	12	4
Minnesota	0	0	3	1.93	4	4.2	2	1	3	4	5	3.82	20	30.2	31	13
New York (AL)	0	0	2	3.86	6	7.0	5	3	1	0	2	3.04	10	23.2	18	8
Oakland	0	1	0	6.23	4	4.1	1	3	1	4	3	8.27	13	16.1	19	15
Seattle	0	1	2	9.82	4	3.2	7	4	0	4	3	6.59	13	27.1	24	20
Tampa Bay	-	-	-	-	-	-	-	-	1	1	0	3.63	7	17.1	19	7
Texas	0	0	2	2.70	4	3.1	3	1	0	2	5	2.88	14	25.0	18	8
Toronto	1	0	3	3.18	6	5.2	5	2	2	1	3	4.50	10	10.0	11	5
Arizona	-	-	-	-	-	-	-	-	0	1	1	9.00	2	4.0	5	4
Cincinnati	-	-	-	-	-	-	-	-	0	1	2	3.18	5	5.2	4	2
Colorado	1	0	0	9.00	1	2.0	3	2	1	0	0	9.00	1	2.0	3	2

²⁻Signed by the Tampa Bay Devil Rays as a free agent on January 6, 2004.

	20	04					(CAI	RE	ER						
	W	L	Sv	ERA	G	IP	Н	ER	W	L	Sv	ERA	G	IP	Н	ER
Florida	0	0	3	0.00	4	4.0	4	0	0	0	3	0.90	5	10.0	7	1
Houston	-	-	-	-	-	-	-	-	0	0	0	6.75	2	1.1	2	1
Los Angeles	-	-	-	-	-	-	-	-	0	0	0	0.00	1	1.0	1	0
New York (NL)	-	-	-	-	-	-	-	-	0	1	0	3.68	1	7.1	6	3
Philadelphia	-	-	-	-	-	-	-	-	0	0	0	5.40	1	5.0	6	3
Pittsburgh	-	-	-	-	-	-	-	-	0	1	1	3.00	3	3.0	3	1
San Diego	0	0	2	2.70	3	3.1	4	1	0	0	4	1.69	5	5.1	4	1
San Francisco	1	0	0	9.00	1	2.0	3	2	1	0	0	9.00	1	2.0	3	2
Pre-All Star	3	1	17	3.26	35	38.2	34	14	10	13	38	3.66	101	186.2	163	76
Post-All Star	1	3	13	3.99	27	29.1	26	13	11	14	23	4.07	116	172.2	156	78
As Starter	-	-	-	-	-	-	-	-	9	10	0	4.44	26	154.0	151	76
As Reliever	4	4	30	3.57	62	68.0	60	27	12	17	61	3.42	191	205.1	168	78
Grass	0	2	10	5.73	23	22.0	26	14	15	25	40	4.10	168	298.2	269	136
Turf	4	2	20	2.54	39	46.0	34	13	6	2	21	2.67	49	60.2	50	18
March/April	1	1	2	2.00	9	9.0	4	2	4	6	5	4.22	26	49.0	42	23
May	0	0	6	3.65	11	12.1	13	5	1	3	13	3.60	32	60.0	50	24
June	2	0	7	3.29	11	13.2	12	5	4	4	16	3.63	32	62.0	53	25
July	0	0	6	2.70	10	10.0	8	3	3	2	10	3.36	37	64.1	63	24
August	0	2	4	6.75	11	10.2	14	8	6	6	7	4.31	47	77.1	70	37
Sept/Oct	1	1	5	2.92	10	12.1	9	4	3	6	10	4.05	43	46.2	41	21

MAJORLEAGUE FIELDINGTOTALS

YEAR	PCT	G	PO	Α	E	TC	DP
2001	.875	43	4	3	1	8	0
2002	.935	39	12	17	2	31	1
2003	.941	73	5	11	1	17	0
2004	1.000	62	1	10	0	11	0
Totals	.940	217	22	41	4	67	1

CAREERBY PARK

PARK	W	L	s	ERA	G	IP	Н	ER
Ameriquest Field	0	1	2	2.81	9	16.0	14	5
Angel Stadium of Anaheim	0	0	0	0.00	3	3.2	1	0
Bank One Ballpark	0	0	1	0.00	1	1.0	0	0
Cinergy Field	0	0	0	0.00	2	2.2	1	0
Comerica Park	2	0	2	2.38	7	11.1	5	3
Dolphins Stadium	0	0	1	1.17	3	7.2	5	1
Fenway Park	1	0	3	2.57	8	14.0	11	4
Metrodome	1	0	3	1.93	8	9.1	5	2
Jacobs Field	9	15	16	4.08	88	174.1	162	79
Kauffman Stadium	1	0	4	1.69	6	5.1	6	1
Minute Maid Park	0	0	0	6.75	2	1.1	2	1
Network Associates Col.	0	2	1	11.25	5	4.0	5	5
Camden Yards	1	0	4	1.29	7	14.0	10	2
PETCO Park	0	0	2	2.70	3	3.1	4	1
PNC Park	0	1	1	3.00	3	3.0	3	1
Safeco Field	0	2	1	8.10	5	13.1	13	12
Rogers Centre	0	0	0	4.50	2	2.0	2	1
Tropicana Field	5	2	18	2.79	38	48.1	43	15
U.S. Cellular Field	1	4	2	8.14	13	21.0	24	19
Yankee Stadium	0	0	0	6.75	3	2.2	3	2

CAREER BATTING RECORD

Year	Team	AVG	G	AB	R	Н	2B	3B	HR	RBI S	Н	SF	HBP	ВВ	IBB	SO	SB	CS	GDP	SLG	OBP
2002	CLEVELAND	.000	39	2	0	0	0	0	0	0	0	0	0	0	0	0	0	0	0	.000	.000
2003	CLEVELAND	.000	73	1	0	0	0	0	0	0	0	0	0	0	0	0	0	0	0	.000	.000
Batting	Totals	.000	155	3	0	0	0	0	0	0	0	0	0	0	0	0	0	0	0	.000	.000





Rocco

Outfielder

Baldelli

Rocco Daniel Baldelli Born: 9-25-81

Bats:R Throws: R HT: 6'4" WT: 200
Birthplace:Woonsocket, RI Residence:Cumberland, RI
Acquired: Selected in the first round (6th overall) in the 2000

June Free Agent Draft

Tenure: 2 years

ContractStatus:Signed through 2005

SigningScout: Matt Dodd



INJUR – Last November 5, Rocco underwent successful surgery on his left knee to repair a torn anterior cruciate ligament (ACL). The surgery was performed by Dr. Richard Steadman at the Steadman-Hawkins Clinic in Vail, Colorado. Rocco is expected to resume baseball activity in six to nine months from the date of the surgery... Rocco injured the knee on October 24 while playing baseball with his younger brother, Dante, in the backyard of his home in Cumberland, Rhode Island.

Rocco has broken his right hand three times, his left hand once, and his right leg once...Suffered an injury in which he shattered his tibia and severed tendons in his right leg and didn't play baseball his freshman and sophomore years of high school...The injury caused him to miss school enough so that he was given another year of eligibility... Suffered a pulled lateral oblique muscle seven games into his senior season.

X-Ray Report

- Rocco has a website roccobaldelli.com which sells autographed cards, bats, caps, etc. and the proceeds go toward providing deserving youngsters scholarships to Bishop Hendricken in Warwick, Rhode Island his former high school.
- He is also involved with the Food Allergy and Anaphlaxis Network. Rocco's youngest brother, Dante, has severe allergies including an allergy to peanuts. He was able to watch Rocco play a handful of times last season at Tropicana Field, Boston and Cleveland.
- ■Was an all-state player in baseball, volleyball and basketball at Bishop Hendricken... Informed college recruiters as a junior that he was going to play baseball...Had decided on Wake Forest over Princeton had he not signed with the Rays... Was also a president's list student at Bishop Hendricken and often tutored students in physics.
- Several years back, Rocco's father, Dan, constructed a batting cage for Rocco in the basement of his business building the Hava Java Coffee Shop, ABAL Check Cashing and Mr. Pawn- all under one roof.
- Is said to have a 40-inch vertical jump...Has high-jumped 6-2 and ran a 5.5 in the 55 yard run in high school.
 - Has a tattoo of the MLB logo on his left calf.
 - Brother Nick, plays college baseball at Trinity College in Hartford, CT.

2004 Season

Made 131 starts, 120 in CF and 11 as DH...Missed 15 games when he went on the disabled list
for the first time in his career...Was on the DL Aug 14-Sep 1 with a strained right quadriceps
muscle... Aggravated the injury running to first base in the first inning Aug. 13 at
Texas...Originally sustained the injury in mid-June and missed several games that month.

- . The injury hampered him in August and he batted only .200 (9-45) that month after hitting a combined .301 (87-289) in May-June-July...Rebounded to hit .287 in September with five home runs, his most ever in one month.
- · Tied with Oakland's Mark Kotsay, SD's Jay Payton and St. Louis' Jim Edmonds for the most assists among major league center fielders with 11... Was attempting to become the first player to lead the AL in outfield assists in each of his first two full seasons... Was tied for the AL lead in outfield assists as late as September 19...Finished tied for 4th.
- His 26 outfield assists the past two seasons are 3rd most in the majors behind Richard Hidalgo (36) and Jose Cruz (28).
- · Got off to a slow start... Was batting only .195 on April 18, then batted .302 (98-325) over his next 82 games before entering injury-plagued August.
- Batted .315 (47-149) during the Rays' 32-13 run, May 20-July 7...Rays had the best record in baseball during that span...Batted .313 (25-80) in June when the Rays went 20-6, best month in club history.

	OutfieldAssists MajorLeagues,2003-2004	
2 3 T4	Richard Hidalgo	28 26 24

- Set a club record with at least one RBI in 8 consecutive games, Sep 9-17 (13 RBI total).
- Homered twice off Curt Schilling and once off Pedro Martinez, making him one of six players to homer off both Boston aces in 2004...Also Gary Sheffield, Bret Boone, Tony Clark, Eric Hinske and Javy Lopez...Hinske and Rocco were the only two to homer off both at Fenway.
- Batted .347 (16-46) vs. the National League, 3rd best on the club, as the Rays went 15-3 in Interleague play.
- Batted .331 (41-124) vs. lefthanders, 7th best in the AL.
- Of his 75 RBI, 30 were game-tying or go-ahead, 40%.
- Connected for his first career grand slam July 22 at Minnesota off Juan Rincon (tied game 5-5 in the 8th).
- On Aug 12 at Boston, he threw out 2 runners at home in the 5th inning tying an AL record held by many players...He was the first Ray to get 2 outfield assists in the same inning and was the first player to throw out runners at home on consecutive plays since Gary Sheffield did it for the Dodgers vs. Pittsburgh on April 25, 2001.
- Had 34 infield hits, 7th in the AL...Had 29 as a rookie, 4th best in the league.
- Spent June 8 in a St. Petersburg hospital with a nasty bout of food poisoning.

CRAWDELLI — Twenty-three year-old teammates Carl Crawford and Rocco Baldelli finished the season with 429 and 329 career hits respectively. Starting with Boston's Ted Williams and Bobby Doerr in 1941, we have found only 9 teammates each with that many hits at 23 years of age or younger, none since Alan Trammel and Lou Whitaker in 1980.

- 1941 Boston's Ted Williams (22)-749 hits and Bobby Doerr (23)-661 hits
- Brooklyn's Pee Wee Reese (23)- 365 hits and Pete Reiser (23)- 399 hits 1942
- 1950 Philadelphia's Granny Hamner (23) – 491 hits and Richie Ashburn (23) – 522 hits
- 1958 Pitttsburgh's Roberto Clemente (23) and Bill Mazeroski (21)- 367 hits
- 1967 Houston's Joe Morgan (23) – 433 hits and Rusty Staub (23)- 620 hits
- 1977 Montreal's Larry Parrish (23)- 385 hits and Gary Carter (23)- 363 hits
- 1977 Milwaukee's Sixto Lezcano (23)- 374 hits and Robin Yount (21)- 570 hits
- 1979 Milwaukee's Robin Yount (23) – 871 hits and Paul Molitor (23)- 378 hits
- 1980 Detroit's Alan Trammell (22)- 524 hits and Lou Whitaker (23)- 378 hits

Career Highlights

 Reached his 23rd birthday on Sept 25 with 325 career hits...Only 11 active players have recorded more hits before the age of 23, including teammates Carl Crawford and Roberto Alomar...Those active players who have done it:

Ken Griffey Jr.	652	Edgar Renteria	432	Juan Gonzalez	331
Alex Rodriguez	564	Ruben Sierra	426	Rocco Baldelli	325
Roberto Alomar	497	Ivan Rodriguez	420		
Adrian Beltre	466	Carl Crawford	379		
Andruw Jones	455	Albert Pujols	379		

- Named to the **2003** Topps Major League All-Rookie Team.
- Led all major league rookies with 184 hits becoming just the 9th American League rookie since World War II to get that many hits in a season.
- Only the 24th AL rookie since 1900 to get 184+ hits in a season 37th major league rookie.
 Only 4 active players have had that many hits in their rookie season (Carlos Beltran, Nomar Garciaparra, Albert Pujols and Ichiro).
- Finished 3rd in the BBWAA Rookie of the Year voting.
- Only 15 players in modern major league history have had 184+ hits in a season at Rocco's age
 or younger...That list includes seven Hall of Famers: Jimmie Foxx, Joe DiMaggio, Ted Williams,
 Lloyd Waner, Ty Cobb, Hank Aaron and Al Kaline.
- Led AL rookies in batting (.289), stolen bases (27), hits (184), multi-hit games (53), and triples (8) and was 2nd in total bases (265) and runs (89).

2003AL R	OOKIE OF	THEYEA	RBALL	TING RESULTS	
	lst	2nd	3rd	Total	
Angel Berroa	12	7	7	88	
Hideki Matsui	10	9	7	84	
Rocco Baldelli	5	5	- 11	51	
lody Gerut	-	6	2	20	
Mark Teixeira	1	1		9	
Tark reixella	'	'	'	,	

Only two rookies since 1900 have been able to match Rocco's totals for hits (184), runs (89), extra base hits (51), RBI (78), and stolen bases (27): Shoeless Joe Jackson with Cleveland in 1911 and Carlos Beltran with KC in 1999...Only 2 players Rocco's age or younger since 1900 have matched those numbers: Alex Rodriguez (1997) and Ty Cobb (1908).

	AL ROOKIE HIT LEA	ADE	RS SINCEWORLD WAR II
242	Ichiro, Seattle, 200 I	194	Carlos Beltran, KC, 1999
217	Tony Oliva, Minn, 1964	186	Rich Rollins, Minn, 1962
209	Nomar Garciaparra, Bos, 1997	185	Frank Malzone, Bos, 1957
	Harvey Kuenn, Det, 1953	184	Rocco Baldelli, TB, 2003
207	Kevin Seitzer, KC, 1987		

- Only 4 players since 1900 have matched his total in hits and stolen bases at a younger age: Ty Cobb (1907-08), Roberto Alomar (1989), Claudell Washington (1975) and Garry Templeton (1977).
- Led the AL in outfield assists with 14 becoming only the 13th rookie to lead the AL in outfield assists and only the 9th in the last 73 years...That list includes Joe (1936) and Dom (1940) DiMaggio.

YOUNGEST TO LEAD THEIR	LEAGUE IN	OUTFIELD ASSISTS
1929 Mel Ott, Giants	27	20 yrs, 6 mos
1907 Ty Cobb, Tigers	30	20 yrs, 9 mos
1998 Andruw Jones, Braves	20	21 yrs, 5 mos
1909 Tris Speaker, Red Sox	35	21 yrs, 6 mos
1908 Ty Cobb, Tigers	23	21 yrs, 9 mos
1956 Al Kaline, Tigers	18	21 yrs, 9 mos
1936 Joe DiMaggio, Yankees	22	21 yrs,10mos
1987 Ruben Sierra, Rangers	17	21 yrs,11mos
2003 Rocco Baldelli, Devil Rays	14	22 yrs, 0 mos

- Received the Ted Williams Museum and Hitters Hall of Fame AL Rookie of the Year Award.
- Set club rookie marks for ABs, hits, runs, doubles, extra base hits, stolen bases, RBI and games
 played and was one HR shy of club rookie record of 12 by Bubba Trammell in 1998.
- Native of Woonsocket, RI homered over the Green Monster Sept. 17 on "Rhode Island Night" at Fenway Park...Only two Rhode Island natives have ever had more hits in a season than Rocco's 184 hits and both are in the Hall of Fame: Nap Lajoie and Hugh Duffy.
- Set a major league record for most hits by a rookie through April with 40, surpassing Ichiro, who had 39 in 2001. The National Baseball Hall of Fame immediately put the ball on display.
- Became only the 7th American Leaguer and 16th player overall to get 40 hits thru April...he's
 also the youngest.
- Hit #40 was delivered with his first major league home run, a 3-run shot off Minnesota's Brad Radke on April 30...also had a career-high 5 RBI, tying the club mark for most RBI by a rookie.
- His .364 April average was the highest by an AL rookie thru April since 1987 when Kevin Seitzer hit .382 for Kansas City.
- Was AL's Rookie of the Month for April & May...his .340 avg. thru the first 2 months has been bettered by only 2 rookies over the last 20 years: Ichiro (.358) and Albert Pujols (.353) – both in 2001.
- His 109 hits at the All-Star Break matched the 7th most ever by a rookie at the ASB and tied with Hank Aaron (1955) for the 3rd most ever by a 21-year-old at the Break.
- Began his career with a 13-game hit streak...went hitless April 17 at Boston in a game started by Pedro Martinez...then hit in 10 straight...The 13-game streak is a club record for a rookie (previous Randy Winn 12 in 1998) and the second-longest to begin a career by a major leaguer in the last 14 years behind Juan Pierre who hit in his first 16 in 2000 for Colorado.
- His first major league hit was a double off Pedro Martinez on Opening Day, March 31.
- In a poll conducted by Baseball America, AL managers selected Baldelli as the 3rd fastest base runner in the league behind Ichiro and Crawford.
- On June 28, Rocco hosted "This Week in Baseball" becoming only the second rookie to host the show joining Phillies' shortstop Jimmy Rollins in 2001.
- Named 2002 Minor League Player of the Year by Baseball America and Sportsticker...Named the Rays Minor League Player of the Year as well...Also named to Sportsticker's All-Prospect team, the Topps Class A All-Star team and was tabbed the best 20-year-old prospect by Baseball America.
- Rhode Island native was also named Minor League Player of the Year by the Boston Baseball Writers Association of America...Received the award at their January banquet.
- Played in four different leagues including the Arizona Fall League appearing in 157 games including postseason and batted .323 (206-637) with 20 home runs, 36 stolen bases and 93 RBI while playing center field and hitting primarily out of the leadoff spot.

BALDELLI continued

- Named MVP of All-Star Game between the California League and Carolina League on June 18 at Wilmington, DE. Game ended in a 3-3 tie. Baldelli had one of the two California League's hits, stole two bases and scored a run.
- ■When Rocco was selected by the Rays with the sixth pick in the first round of the 2000 draft, he became the first Rhode Island resident to be selected in the draft's initial round since Bill Almon was chosen first by the San Diego Padres in 1974.

Amateur

- Led Bishop Hendricken High School to four consecutive state baseball titles...in his last high school game he belted two home runs out of McCoy Stadium (home of the AAA Pawtucket Red Sox) to give Hendricken the 12-1 win and state title...was named MVP of the tournament.
- Also led the school to state titles in basketball and volleyball...in addition, won the Rhode Island Class A title in the 55-meter dash for indoor track.
- Rated as the best high school athlete in the 2000 amateur draft by Baseball America.

Year	Club	AVG	G	AB	R	Н	2B	3B	HR	RBI	SH	SF	ΗВ	ВВ	IBB	SO	SB	CS	GDP	SLG	OBP	E
2000	Princeton	.216	60	232	33	50	9	2	3	25	2	0	5	12	0	56	11	3	3	.310	.269	4
2001	Charleston	.249	113	406	58	101	23	6	8	55	5	6	11	23	0	89	25	9	7	.394	.303	9
2002	Bakersfield	.333	77	312	63	104	19	1	14	51	4	1	7	18	2	63	21	6	2	.535	.382	3
	Orlando	.371	17	70	10	26	3	1	2	13	0	3	2	5	0	11	3	2	1	.529	.413	1
	Durham	.292	23	96	13	28	6	1	3	7	2	0	0	0	0	23	2	5	1	.469	.292	0
2003	TAMPA BAY	.289	156	637	89	184	32	8	11	78	3	6	8	30	4	128	27	10	10	.416	.326	5
2004	TAMPA BAY	.280	136	518	79	145	27	3	16	74	3	6	8	30	2	88	17	4	12	.436	.326	8
Minor L	eague Totals	.277	290	1116	177	309	60	11	30	151	13	10	25	58	2	242	62	25	14	.431	.324	17
Major L	eague Totals	.285	292	1155	168	329	59	11	27	152	6	12	16	60	6	216	44	14	22	.425	.326	13

¹⁻Selected by the Tampa Bay Devil Rays in the first round (6th overall) in the 2000 June Free Agent Draft...Signed by Matt Dodd.

Career Bests

Hits:4, 2x-last 7/6/04 @ Baltimore; HittingStreak:13G, 3/31-4/12/03; RBI:5, 4/30/03 @ Minnesota; Runs:3, 2x-last 5/22/04 vs. Cleveland; HR:1, 27x-last 10/1/04 @ Detroit; GrandSlams:1, 7/22/04 @ Minnesota (Juan Rincon); Walks: 2, 5x-last 8/9/04 @ Boston; Strileouts:4, 4/6/03 vs. New York (AL); StolenBases:2, 5x-last 9/24/04 vs. Toronto

		20	04				CAI	REE	R	
	Avg	AB	Н	HR	RBI	Avg	AB	Н	HR	RBI
Total	.280	518	145	16	74	.285	1155	329	27	152
Home	.273	238	65	6	29	.287	543	156	8	65
Away	.286	280	80	10	45	.283	612	173	19	87
Anaheim	.188	16	3	0	2	.300	50	15	1	5
Baltimore	.307	75	23	3	8	.340	147	50	3	22
Boston	.191	68	13	3	13	.238	151	36	4	20
Chicago (AL)	.235	17	4	0	1	.308	39	12	2	7
Cleveland	.480	25	12	0	2	.362	58	21	0	5
Detroit	.200	15	3	1	3	.200	35	7	1	3
Kansas City	.368	38	14	2	11	.328	67	22	2	13
Minnesota	.265	34	9	2	9	.306	62	19	3	15
New York (AL)	.195	82	16	1	6	.248	153	38	3	13
Oakland	.538	13	7	2	3	.300	50	15	3	9
Seattle	.188	16	3	0	0	.241	54	13	0	3
Texas	.263	19	5	0	1	.232	56	13	1	5
Toronto	.315	54	17	1	4	.290	124	36	2	16
Arizona	.250	12	3	0	2	.250	12	3	0	2
Atlanta	-	-	-	-	-	.375	8	3	0	2
Chicago (NL)	-	-	-	-	-	.333	9	3	0	0
Cincinnati	-	-	-	-	-	.333	12	4	0	2
Colorado	.333	3	1	0	0	.333	3	1	0	0
Florida	.429	14	6	0	1	.320	25	8	0	1
Houston	-	-	-	-	-	.214	14	3	1	1
Pittsburgh	-	-	-	-	-	.111	9	1	0	0
San Diego	.385	13	5	0	5	.385	13	5	0	5
San Francisco	.250	4	1	1	3	.250	4	1	1	3

		20	04				CAI	REE	R	
	Avg	AB	Н	HR	RBI	Avg	AB	Н	HR	RBI
Pre-All Star	.289	308	89	7	36	.297	667	198	13	79
Post-All Star	.267	210	56	9	38	.268	488	131	14	73
vs. Left	.331	124	41	6	19	.311	312	97	10	40
vs. Right	.264	394	104	10	55	.275	843	232	17	112
Grass	.293	222	65	8	36	.286	496	142	15	63
Turf	.270	296	80	8	38	.284	659	187	12	89
As PH	.000	1	0	0	0	.000	2	0	0	0
As DH	.368	38	14	2	9	.348	46	16	2	9
March/April	.244	78	19	2	5	.314	188	59	3	25
May	.312	109	34	2	14	.313	214	67	4	25
June	.313	80	25	2	15	.282	174	49	4	23
July	.280	100	28	3	14	.282	206	58	7	31
August	.200	45	9	1	5	.244	164	40	1	15
Sept/Oct	.283	106	30	6	21	.268	209	56	8	33

MAJORLEAGUE FIELDINGTOTALS


Year	Position	PCT	G	PO	Α	E	TC	DP
2003	OF	.989	154	436	26	5	456	4
2004	OF	.978	124	342	11	8	361	2
Totals	OF	.984	278	778	26	13	817	6

CAREERBY PARK

PARK	AVG	AB	Н	HR	RBI
Ameriquest Field	.091	22	2	0	0
Angel Stadium of Anaheim	.345	29	10	1	4
Bank One Ballpark	.250	12	3	0	2
Comerica Park	.208	24	5	1	3
Fenway Park	.247	73	18	3	12
Metrodome	.211	38	8	2	10
Jacobs Field	.333	33	11	0	2
Kauffman Stadium	.333	27	9	1	7
Minute Maid Park	.214	14	3	1	1
Network Associates Col.	.240	25	6	1	3
Camden Yards	.329	79	26	3	10
PETCO Park	.385	13	5	0	5
Dolphins Stadium	.267	15	4	0	0
Safeco Field	.200	25	5	0	1
Rogers Centre	.295	78	23	2	14
Tropicana Field	.290	535	155	8	65
U.S. Cellular Field	.429	21	9	2	6
Wrigley Field	.333	9	3	0	0
Yankee Stadium	.307	75	23	2	7

NON-ROSTER INVITEESON OPENING DAY ROSTERS

Rolando Arrojo (1998); Herbert Perry and Dave Eiland (2000); Ken Hill (2001); Jim Parque, Steve Parris and Rocco Baldelli (2003)



Danny

Outfielder

Bautista

Daniel Bautista **Born:** 5-24-72

Bats: R **Throws:** R **HT:** 5'11" **WT:** 225

Birthplace:Santo Domingo, DR Residence:Santo Domingo, DR

Acquired: Signed as a free agent on January 13, 2005

Tenure: 10 years, 57 days

ContractStatus: Signed through 2005

29

X-Ray Report

Danny and wife Frandy are instrumental in distributing food to the needy in their native Dominican Republic annually at Christmas time.

2004 Season

- Danny had the busiest big league season of his 12-year career, appearing in 141 games as the Diamondbacks everyday rightfielder... appeared in 20 more games in 2004 than any previous big league season...he hovered near the .300 mark for the majority of the year before a season-ending 3-for-32 slide finished him off at .286.
- Hit safely in a career-best 21 consecutive games from April 7-30, batting .390 (32-for-82), the third best streak in Arizona franchise history and fourth best in the majors in 2004...his year began with an 0-for-3 season opener on April 6, then he doubled on April 7 against Colorado to jump-start the streak...the highlight of the streak was on April 22 in Milwaukee when Bautista carried the Diamondbacks to victory with a club-record tying 5 hits in Arizona's 11-9 win in 15 innings over the Brewers...he set a career-high in both hits and RBI (5), while matching a personal best with a pair of home runs, the fourth multi-homer game of his career...followed the next day with a single against San Diego which extended his hitting streak to 15 games to tie a personal best set in 2000...he eclipsed his career best the following night against the Padres, then ran the streak to 21 games, trailing only Tony Womack (24 games in 2000) and Luis Gonzalez (30 games in 1999) in the team record book.
- Danny earned National League Player-of-the-Week honors for April 19-25, the first time he's won the award...he kept his average above the .300 mark until an 0-for-3 on June 25 in Detroit dropped him to .299, but for just a day...he responded by going 16-for-35 (.457) over his next 8 games with 3 homers and 10 RBI to up his season mark back to .318...following a couple of hitless affairs, Danny put together 4 consecutive 2-hit games from July 7-20 to get his average to .322, which was the high-water mark for the remainder of the season.
- Had his numbers fall significantly during the second half of the campaign as the season opening lineup fell prey to a variety of injuries as evidenced by one home run and 17 RBI in his final 64 games
 of the year...he opened the year as a regular in either the #6 or #7 spot in the batting order, but the
 overwhelming number of injuries led to his ascension to the #3 or #4 slots over the second half.
- Overall, he was one of the more clutch hitting performers on the season, batting .311 (38-for-122) with runners in scoring position, including a .408 mark (20-for-49) when there were 2 out in those situations...his 20 grounded into double plays set a club record, eclipsing the previous mark of 19 (Matt Williams in 1998 and Luis Gonzalez in 2003).

Career Highlights

■ After having his 2002 season cut short due to a shoulder dislocation in May, Danny returned to serve as the Opening Day rightfielder in **2003** for a third consecutive year.

- He struggled out of the gate, hitting just .111 (3-for-27) through the first 9 games...he had 3 hits and
 a career-high tying 4 RBI on May 23 vs. San Diego, snapping a 2-2 tie with a go-ahead, 3-run homer
 in the eighth inning of a 5-3 win...the roundtripper was his first since May 3, 2002, spanning 152 at
 bats, while the 4 RBI game was the second of his career, first since Sept. 30, 1993, while with Detroit.
- Suffered a left hamstring strain while running out a grounder on the artificial turf of the Metrodome
 in Minneapolis on June 14, landing him on the disabled list on June 19...he was activated on July 23.
- Picked up his 500th career hit with a sixth inning double off of the Giants' Matt Herges on July 24 at Pacific Bell Park...doubled as a pinch hitter on August 5 vs. the Expos, his first pinch hit of the season, igniting a 19-game stretch during which he hit .373 (19-for-51) with 5 doubles and 13 RBI through Sept. 11...tied his career and season-high with 4 RBI on August 23, going 2-for-4 with a 3-run homer and 3 runs...was 3-for-4 with 3 RBI and 3 runs on Sept. 24 at Coors Field, lacing a triple, a solo homer and a 2-run blast, his third career 2-homer game and first since the opener of a twinbill on August 31, 2001, at San Diego.
- A vital ingredient of the 2001 World Series title club, Danny's post-season performance earned him the Opening Day rightfield job in 2002 and he was off to a terrific start until one play ended his 2002 season...he attempted to make a diving catch on a sinking liner hit by San Francisco's Benito Santiago on May 22 at Bank One Ballpark, suffering a dislocated left shoulder that required surgery to repair a torn labrum...at the time of his injury, Danny was hitting .325 (50-for-154) with 6 home runs and 23 RBI through 40 games...he hit safely in 16 of the first 17 games and 24 of the first 27...included was his second career 4-hit game on May 7 in a win at home over the Pirates.
- Dating back to August 26, he batted .391 (27-for-69) in his last 22 games to raise his season average 41 points and hit over .300 for the first time in his major league career (.302)...matched a career-best with 2 home runs in the first game of a doubleheader in San Diego on August 31 to stake the club to a 4-1 win.
- Was a .350 pinch hitter (14-40) in 2001 which included a club record tying 4 consecutive pinch hits from May 18-June 3, starting with a homer in Wrigley Field on May 18, his fifth career pinch blast.
- 2001 POST-SEASONHIGHLIGHTS- A key component in Arizona's success, Bautista hit .583 (7-for-12) against the Yankees, starting 3 of the 5 games he participated in while providing outstanding defense...he made the start in Game #2 against Andy Pettitte and went 2-for-3 with a double and an RBI in Arizona's 4-0 win...was I-for-2 in abbreviated work when the series shifted to Yankee Stadium, then provided a huge offensive spark as the D'Backs rebounded to win the final 2 games and claim the title...Bautista started against Pettitte again in Game #6, providing 3 hits and 5 RBI, the 19th player in World Series history to knock in 5 runs, first since Florida's Gary Sheffield in Game #3 of the '97 series against Cleveland, and an RBI shy of the Fall Classic record of 6 set in 1960 by the Yankees' Bobby Richardson...he started the following night in Game #7 against Roger Clemens and delivered again, staking Arizona to a I-0 lead with a run scoring double in the sixth inning...Danny was 0-for-6 vs. the Cardinals in the Division Series, but was in the center of the clinching celebration when he scored the game-winning run in Game #5 on Tony Womack's single that sent Arizona into the NLCS...Bautista's lone start in the NLCS against the Braves was in Game #5, going 1-for-4 with an RBI and a diving catch that kept Atlanta off the board in what turned out to be a 3-2 victory propelling the D'Backs into the World Series...all told, Danny went 8-for-16 in the post-season, including his 7-for-12 World Series work.
- Danny was acquired on June 9, **2000** in exchange for Andy Fox and batted .317 over the remainder of the year...his first hit as a Diamondback was a solo homer vs. Anaheim on June 11 to give Arizona a 3-2 win...recorded his first career 2-homer game on July 27 in St. Louis.
- Was released by the Braves at the end of spring training, 1999 and signed a minor league contract with Florida on April 8...opened the year with Calgary (AAA), but hit .319 in 38 games and had his contract purchased on June 11...hit safely in 36 of his 47 starts for the Marlins...made his return to Atlanta on July 6 and homered against his former mates...hit his fourth career pinch home run on Sept. I at St. Louis.
- Mainly used as a defensive specialist for the Braves in **1998**, appearing in 82 games but starting just 27...was on the disabled list from April 17-May 7 with a partial tear of the labrum in his left shoulder, then returned to the shelf from Aug. 27-Sept. 17 with a partial tear of the right

medial collateral ligament.

- 1998 POST-SEASON HIGHLIGHTS Saw action in a pair of Division Series games as a
 defensive replacement, working in 5 of 6 games of the NLCS, including starts in Games #3 and #6.
- Began the **1997** season with Richmond (AAA), remaining there until June 23 recall to Atlanta...visit to the Braves was short-lived as his contract was designated for assignment on July 5...he was purchased from AAA on July 10 and returned to the Braves...hit pinch-hit homer in the bottom of the 9th on Aug. 6 to defeat the Cards, 4-3...Opened the 1996 season with the Tigers making 18 outfield starts before being dealt to Atlanta on May 31 for outfielder Anton French...season came to an abrupt end when he was hit by a pitch from Cardinals' leff Parrett on June 27, incurring a broken nose, a fractured orbital floor under the left eye and blurred vision...underwent successful surgery performed by Dr. Robert Crow on June 29...Spent the first 4 months of the 1995 season with Detroit before being optioned to Toledo (AAA) on Aug. 8...was recalled on Sept. I...homered in 3 consecutive games from Sept. 16-24...Danny was Detroit's opening day rightfielder in 1994 but was optioned to Toledo on April 19...recalled on May 26 and started 13 straight games before breaking the middle finger on his left hand while attempting to make a diving catch on June 7 vs. Boston...Spent 1993 with London (AA), hitting .285 in 117 games and earned a September recall to the big league club...debuted as a pinch-runner on Sept. 15 vs. the Blue Jays...made his first major league start on Sept. 17 against Cleveland, collecting an infield hit off of Jason Grimsley in first big league at bat...hit his first major league homer on Oct. I in Yankee Stadium off of Frank Tanana....in 1992, displayed outstanding outfield arm with Fayetteville, logging 17 assists from rightfield.

Personal/Misc

- Danny and his wife, Frandy, have a daughter, Daniela (3/20/98), and sons, Gerald (4/20/94), Daniel (9/20/00) and David, and make their winter home in the Dominican Republic.
- Danny signed his first professional contract with the Detroit organization as a 16-year old...his stepfather, Jesus de la Rosa, appeared in 3 games for Houston in 1975.

Year	Club	AVG	G	AB	R	Н	2B	3B	HR	RBI	SH	SF	НВ	ВВ	IBB	SO	SB	CS	GDP	SLG	OBP	Ε
1989	Tigers-DSL							N	lo Sta	atistics	Avail	able										
1990	Bristol	.274	27	95	9	26	3	0	2	12	1	0	0	8	1	21	2	3	1	.368	.330	0
1991	Fayetteville	.192	69	234	21	45	6	4	1	30	4	3	1	21	1	65	7	7	8	.265	.259	4
1992	Fayetteville	.269	121	453	59	122	22	0	5	52	4	2	5	29	0	76	18	20	9	.351	.319	6
1993	London	.285	117	424	55	121	21	1	6	48	4	6	2	32	1	69	28	12	8	.382	.334	3
	DETROIT	.311	17	61	6	19	3	0	1	9	0	1	0	1	0	10	3	1	1	.410	.317	0
1994	DETROIT	.232	31	99	12	23	4	1	4	15	0	0	0	3	0	18	1	2	3	.414	.255	0
	Toledo	.255	27	98	7	25	7	0	2	14	0	2	0	6	0	23	2	3	2	.388	.292	1
1995	DETROIT	.203	89	271	28	55	9	0	7	27	6	0	0	12	0	68	4	1	6	.314	.237	2
	Toledo	.241	18	58	6	14	3	0	0	4	1	0	3	1	0	10	1	2	1	.293	.290	2
1996	DETROIT	.250	25	64	12	16	2	0	2	8	0	0	0	9	0	15	1	2	1	.375	.342	1
	ATLANTA	.150	17	20	1	3	0	0	0	1	0	0	1	2	0	5	0	0	3	.150	.261	0
1997	Richmond	.282	46	170	28	48	10	3	2	28	2	1	1	19	0	30	1	0	9	.412	.356	0
	ATLANTA	.243	64	103	14	25	3	2	3	9	2	1	1	5	1	24	2	0	3	.398	.282	1
1998	ATLANTA	.250	82	144	17	36	11	0	3	17	3	2	0	7	0	21	1	0	4	.389	.281	2
	Greenville	.333	2	6	1	2	0	0	1	2	0	0	0	1	1	1	0	0	0	.833	.429	0
1999	Calgary	.319	38	135	25	43	8	1	8	28	0	0	1	11	2	18	3	3	1	.570	.374	3
	FLORIDA	.288	70	205	32	59	10	1	5	24	0	1	1	4	0	30	3	0	5	.420	.303	3
2000	FLORIDA	.191	44	89	9	17	4	0	4	12	0	0	0	5	0	20	1	0	1	.371	.234	1
	ARIZONA	.317	87	262	45	83	16	7	7	47	4	5	3	20	4	30	5	2	10	.511	.366	2
2001	ARIZONA	.302	100	222	26	67	11	2	5	26	2	0	1	14	1	31	3	2	7	.437	.346	0
2002	ARIZONA	.325	40	154	22	50	5	2	6	23	0	1	0	11	2	21	4	2	4	.500	.367	1
2003	ARIZONA	.275	88	284	29	78	16	3	4	36	2	3	4	21	2	50	3	2	7	.394	.330	5
	Tucson	.375	8	24	4	9	1	1	1	4	0	0	0	2	0	2	1	1	2	.625	.423	0
	El Paso	.143	2	7	1	1	0	0	0	1	0	0	0	1	0	2	0	0	0	.143	.250	0
2004	ARIZONA	.286	141	539	64	154	27	1	11	65	1	3	4	35	2	66	6	2	20	.401	.332	4
Minor L	eague Totals	.268	475	1704	216	456	81	10	28	223	16	14	13	131	6	317	63	51	41	.376	.322	19
Americ	an League Totals	s .228	162	495	58	113	28	1	14	59	6	1	0	25	1	111	9	6	11	.394	.265	3
Nationa	al League Totals	.283	733	2022	259	685	103	18	48	260	14	16	15	124	11	298	28	10	64	.423	.379	19
Major L	eague Totals	.272	895	2517	317	685	121	19	62	319	20	17	15	149	12	409	37	16	75	.409	.315	22

¹⁻Signed by the Detroit Tigers as a non-drafted free agent, June 24, 1989.

⁵⁻Signed by the Tampa Bay Devil Rays as a free agent, Jan 13, 2005.



²⁻Traded to the Atlanta Braves for outfielder Anton French, May 31, 1996.

³⁻Signed by the Florida Marlins as a free agent, April 8, 1999.

⁴⁻Traded to the Arizona Diamondbacks in exchange for infielder Andy Fox, June 9, 2000.

DivisionSeries Record

Year	Team	AVG	G	AB	R	Н	2B	3B	HR	RBI	SH	SF	ΗВ	ВВ	IBB	SO	SB	CS	GDF	SLG	OBP
1997	ATL vs. HOU	.333	3	3	0	1	0	0	0	2	0	0	0	0	0	1	0	0	0	.333	.333
1998	ATL vs. CHI	.500	2	2	0	1	1	0	0	0	0	0	0	0	0	0	0	0	0	1.000	.500
2001	ARZ vs. STL	.000	3	6	1	0	0	0	0	1	0	0	0	0	0	1	0	0	0	.000	.000
DS Tot	als	.182	8	11	1	2	1	0	0	3	0	0	0	0	0	2	0	0	0	.273	.182

League ChampionshipSeries Record

Year	Team	AVG	G	AB	R	Н	2B	3B	HR	RBI	SH	SF	ΗВ	ВВ	IBB	SO	SB	CS	GDP	SLG	OBP
1997	ATL vs. FLA	.250	2	4	0	1	0	0	0	0	0	0	0	0	0	0	0	0	0	.250	.250
1998	ATL vs. SD	.000	5	5	0	0	0	0	0	0	0	0	0	0	0	1	0	0	0	.000	.000
2001	ARZ vs. ATL	.250	2	4	1	1	0	0	0	1	0	0	0	1	0	1	0	0	0	.250	.400
LCS To	itals	.154	9	13	1	2	0	0	0	1	0	0	0	1	0	2	0	0	0	.154	.214

World Series Record

Year	Team	AVG	G	AB	R	Н	2B	3B	HR	RBI	SH	SF	HB	BB	IBB	SO	SB	CS	GDP	SLG	OBP	
2001	ARZ vs. NYY	.583	5	12	1	7	2	0	0	7	0	0	0	1	0	1	0	0	0	.750	.615	

Career Bests

 $\label{eq:hittingStreak:21G,4/7-4/30/04; RBI:4, 3x-last 8/23/04 vs. Chicago (NL); Runs:4,6/1/94 @ Baltimore; HR: 2, 3x-last 9/24/03 @ Colorado; Grand Slams: None; Walks:2, 13x-last 6/1/04 vs. San Francisco; Strikeouts:5, 5/28/95 vs. Chicago (AL); StolenBases:2, 2x-last 5/1/02 vs. New York (NL)$

		20	04			CA	REE	R			
	Avg	AB	Н	HR	RBI		Avg	AB	Н	HR	RBI
Total	.286	539	154	11	65		.272	2517	685	62	319
Home	.295	268	79	4	29		.275	1206	332	25	144
Away	.277	271	75	7	36		.269	1311	353	37	175
Anaheim	-	-	-	-	-		.185	54	10	3	6
Baltimore	.308	13	4	0	1		.284	74	21	2	8
Boston	-	-	-	-	-		.259	85	22	2	16
Chicago (AL)	-	-	-	-	-		.121	33	4	0	4
Cleveland	-	-	-	-	-		.256	43	11	0	0
Detroit	.333	12	4	1	4		.278	18	5	1	4
Kansas City	-	-	-	-	-		.184	38	7	0	2
Minnesota	.375	8	3	0	0		.214	56	12	2	6
New York (AL)	.250	4	1	0	2		.195	82	16	2	6
Oakland	-	-	-	-	-		.341	41	14	1	7
Seattle	-	-	-	-	-		.444	36	16	2	9
Tampa Bay	.167	12	2	0	0		.182	22	4	0	2
Texas	-	-	-	-	-		.156	32	5	1	2
Toronto	.231	13	3	0	1		.256	43	11	0	3
Arizona	-	-	-	-	-		.240	25	6	0	2
Atlanta	.143	21	3	0	0		.242	95	23	1	7
Chicago (NL)	.227	22	5	0	2		.333	78	26	5	22
Cincinnati	.217	23	5	0	1		.202	89	18	1	6
Colorado	.303	66	20	1	6		.285	200	57	7	28
Florida	.259	27	7	2	5		.225	120	27	2	13
Houston	.150	20	3	0	2		.258	62	16	1	7
Los Angeles	.254	59	15	0	3		.241	170	41	2	11
Milwaukee	.458	24	11	3	9		.326	138	45	9	29
Montreal	.289	18	7	0	2		.245	94	23	2	15
New York(NL)	.474	19	9	1	6		.331	127	42	4	17
Philadelphia	.292	24	7	0	6		.224	116	26	0	14
Pittsburgh	.240	25	6	0	2		.288	118	34	0	8
St. Louis	.208	24	5	0	1		.314	86	27	4	13
San Diego	.317	60	19	2	10		.339	177	60	6	30
San Francisco	.333	45	15	1	2		.339	165	56	2	22

		20	04		CAREER	
	Avg	AB	Н	HR	RBI	Avg AB H HR RBI
Pre All-Star	.316	301	95	10	48	.265 1348 357 34 168
Post All-Star	.248	238	59	1	17	.281 1169 328 28 151
vs. Left	.279	154	43	1	14	.261 924 241 22 103
vs. Right	.288	385	111	10	51	.279 1593 444 40 216
Grass	.282	514	145	11	63	.272 2233 608 57 282
Turf	.360	25	9	0	2	.271 284 77 5 37
As PH	.000	3	0	0	0	.313 131 41 5 21
As DH	.000	5	0	0	0	.182 11 2 0 1
March/April	.376	85	32	4	15	.298 386 115 13 60
May	.282	103	29	3	16	.258 431 111 11 53
June	.303	99	30	2	16	.250 420 105 8 42
July	.279	68	19	1	5	.258 426 110 10 43
August	.258	97	25	1	10	.278 407 113 10 62
Sept/Oct	.218	87	19	0	3	.293 447 131 10 59

MAJORLEAGUE FIELDINGTOTALS

Year	Position	PCT	G	PO	Α	E	TC	DP
1993	CF	1.000	9	24	0	0	24	0
	RF	1.000	8	14	2	0	16	0
1994	CF	1.000	14	41	0	0	41	0
	RF	1.000	16	25	0	0	25	0
1995	LF	1.000	2	5	0	0	5	0
	RF	.988	84	159	3	2	164	0
1996	LF	1.000	14	20	0	0	20	0
	CF	1.000	2	1	0	0	1	0
	RF	.964	22	27	0	1	28	0
1997	LF	.979	48	46	1	1	48	1
	CF	.000	1	0	0	0	0	0
	RF	1.000	10	13	0	0	13	0
1998	LF	.957	53	45	0	2	47	0
	CF	1.000	1	2	0	0	2	0
	RF	.000	4	0	0	0	0	0
1999	LF	.936	22	44	0	3	47	0
	CF	1.000	18	45	0	0	45	0
	RF	1.000	31	51	3	0	54	0
2000	LF	.952	27	20	0	1	21	0
	CF	1.000	26	33	2	0	35	0
	RF	.986	84	136	6	2	144	1
2001	LF	.000	3	0	0	0	0	0
	CF	1.000	28	61	2	0	63	1
	RF	1.000	33	41	2	0	41	1
2002	CF	1.000	5	9	0	0	9	0
	RF	.982	37	56	0	1	57	0
2003	LF	1.000	3	2	0	0	2	0
	CF	.969	18	31	0	1	32	0
	RF	.958	59	90	1	4	5	0
2004	CF	1.000	2	6	0	0	6	0
	RF	.986	135	265	8	4	277	1
Totals	LF	.963	172	182	1	7	190	3
	CF	.996	124	253	4	1	258	1
	RF	.985	523	877	25	14	916	1

INTERLEAGUE PLAY

Baseball begins its 9th season of interleague play in 2005. The National League currently leads the series, 988-959. The AL won last year's series 126-125. The Rays are 53-71 (.427) all-time vs. the N.L. The Rays were a league-best 15-3 in interleague play in 2004, equalling the second most interleague wins ever (2002 Braves-15, 2002 Athletics-16). Tampa Bay's 13 straight interleague victories matched the Yankees (2003-04) for the longest in interleague history.

CAREERBY PARK

PARK	AVG	AB	Н	HR	RBI
Ameriquest Field	.111	9	1	0	1
Angel Stadium of Anaheim	.185	27	5	2	4
Atlanta-Fulton County	.133	15	2	0	1
Bank One Ballpark	.312	733	229	14	99
Busch Stadium	.277	47	13	3	8
Cashman Field, L.V.	.000	3	0	0	0
Cinergy Field	.267	45	12	1	5
Citizens Bank Park	.308	13	4	0	4
Comerica Park	.333	12	4	1	4
Coors Field	.267	105	28	4	17
Dodger Stadium	.197	66	13	1	4
Dolphins Stadium	.249	225	56	4	21
Fenway Park	.333	54	18	1	12
Great American Ball Park	.273	11	3	0	1
Metrodome	.200	20	4	1	3
Jacobs Field	.238	21	5	0	0
Kauffman Stadium	.259	27	7	0	2
Miller Park	.447	38	17	5	10
County Stadium	.222	9	2	1	3
Minute Maid Park	.136	22	3	0	3
Monster Park	.167	6	1	1	1
Network Associates Col.	.375	8	3	0	2
Olympic Stadium	.255	47	12	1	9
Camden Yards	.279	61	17	1	5
PETCO Park	.200	30	6	0	2
PNC Park	.343	35	12	0	1
Qualcomm Stadium	.333	54	18	3	5
SBC Park	.369	65	24	1	13
Safeco Field	1.000	1	1	0	0
Shea Stadium	.258	62	16	0	5
Rogers Centre	.268	41	11	0	3
Astrodome	.235	17	4	0	2
Kingdome	.450	20	9	2	6
Three Rivers Stadium	.314	35	11	0	2
Tiger Stadium	.185	232	43	5	21
Tropicana Field	.250	4	1	0	1
Turner Field	.240	150	36	4	14
U.S. Cellular Field	.214	14	3	0	4
Veterans Stadium	.228	57	13	0	6
Wrigley Field	.250	36	9	4	11
Yankee Stadium	.225	40	9	2	4

WHAT IS A DEVIL RAY?

Tampa Bay was granted a major league franchise on March 9, 1995. During the weeks surrounding that date, more than 7,000 suggested names were submitted by the people of Tampa Bay. Suggestions included such creative choices as Fruit Blossoms, Pteradactyls, Bigfeet, Backcrackers, Snowbirds and Toads.

The largest percentage of those suggestions included the name "Rays," an order of large, graceful fish that live primarily in the tropical waters off Florida's coast.

In a subsequent telephone contest in which more than 70,000 calls were received from Tampa Bay area residents, "Devil Rays" won out over "Manta Rays." Both names are actually used to describe the same fish. Devil Rays are the largest member of the Ray family measuring up to 23 feet long and weighing as much as 2,400 pounds. They are found in Florida waters: the Gulf of Mexico and along the Atlantic Coasts of the southern United States. They are massive, but gentle creatures, harmless to humans. The Devil Ray gets its name from the cephalic fins on the head that look like devil's horns. Although they are quite large, Devil Rays are known to leap from the water and can sail up to 20 feet in the air. Females of the species actually lay their eggs in flight and their offspring are known as "Pup Rays." Devil Rays are virtually impossible to keep in captivity.



Rob Right-Hande@itcher

Robert Allen Bell Born: |-|7-77

Bats:R Throws: R

HT: 6'5"

WT: 225

Birthplace: Newburgh, NY

Residence:Tampa, FL

Acquired: Signed to a minor league contract March 17, 2003

Tenure: 3 years, 115 days SigningScout: John Stewart

2004 Season

- 27-year old set career bests in wins (8) and ERA (4.46).
- Is 13-12 in his Devil Rays career, just the 4th pitcher to own a .500 career record as a Devil Ray (min. 15 decisions)...joins Jim Mecir (14-5, .737), Lance Carter (12-8, .600) and Victor Zambrano (35-27, .565).
- Re-signed with the Rays to a minor league deal and opened the season at AAA Durham.
- Went 5-0, 1.69 ERA in 7 starts for the Bulls earning a promotion May 19...all wins were consecutive.
- In 2003, he also opened the year at Durham and was recalled for the season on June 14.
- Pitched mostly in the Rays rotation over the remainder of the season, but did have a couple of stints in the bullpen.
- Went 7-2, 3.13 (77.2-IP, 27-ER) against teams below .500 and 1-6, 6.55 versus clubs above .500 (45.1-IP, 33-ER).
- Made 5 starts for the Rays upon joining the club (1-3, 6.23 ERA, 26-IP, 29-H, 18-ER) before being moved to the bullpen.
- Made 3 relief apps (1-0, 3.86 ERA, 11.2-IP, 11-H, 5-ER) before moving back into the rotation June 28 when the club optioned RH Chad Gaudin to AAA Durham.
- First win was May 31, 7-3 at Minnesota (IP-7, H-3, R-2, ER-2, BB-2, SO-4, HR-1)...lt was Lou Piniella's career win number 1400.
- Was also Rob's first victory since Sept. 22, 2003 at Toronto, 5-4, over 22-game winner Roy Halladay.
- On lune 19 at ARZ he pitched the final 7.0 innings (H-4, R-0), relieving Brazelton in the 3rd to record the 11-4 win...tied a club record for longest relief outing – also Carlos Reyes last July 6 vs. CWS.
- Followed that June 24 at Toronto...started the 6th with a 14-5 lead and pitched 3.2, allowing 8 runs (3 earned) all on 4 home runs...could not get the last out in the 9th as Trever Miller finished up...Rays won 19-13 as they set club records for runs and hits.
- Had his best outing as a Devil Ray in his last season appearance, October I at Detroit...recorded the 4-1 complete-game victory, just the second complete game of his career (first since Sep 13, 2000 vs. CHC) and the Rays' 3rd of the season (9.0-IP, 4-H, I-R, 0-ER, 0-BB, I-SO, 121 pitches)...was actually one out from his first-ever complete-game shutout but a B.J. Upton error at 3rd base led to a two-out RBI double by Pudge Rodriguez...the win clinched fourth place for the Rays and was win #69 matching the franchise record.
- Righties hit only .226 (57-252, HR-9), second best on staff behind Victor Zambrano (.219).
- Led staff with 10 wild pitches (T-8th in AL).
- With Durham he exited tied for the league lead in wins and 4th in ERA...had a 15.1 scoreless inning streak from April 28-May 13...in fact, allowed just 1 earned run over his last 3 starts (16.1-IP, 0.55 ERA).
- Bulls lost his first start then went 6-0 over his last 6 starts...Held opponents to a .209 avg, including .118 (2-17) with runners in scoring position.

Career Highlights

- Signed with Tampa Bay to a minor league contract on March 17, 2003 after he was released by the Texas Rangers on March 12.
- Opened the year at AAA Durham; joined the Rays on June 14...placed in the rotation and made 18 starts (19 overall apps.) over remainder of the season.
- Made his Rays debut June 14 against the Pirates at Tropicana Field...Lost 12-9 (IP-3.1, H-4, R-6, ER-6, BB-4, SO-2).
- Was his first ML appearance since Aug. 22, 2002, for Texas at Fenway in relief and his first start since Aug. 17, 2002 vs. Toronto.
- First win as a Ray came in his 5th start, on July 8 at Oakland, 9-3, over defending Cy Young Award winner Barry Zito (6.0-IP, 4-H, 3-R/ER, 3-BB, 3-SO).
- Had 2 of the Rays' 3 wins over Oakland.
- From July 2 he went 5-2 with 9 no decisions over final 15 starts, 16 apps. (ERA-4.91, IP-88.0, H-93, ER-48) lowering his ERA from 8.05 to a season-ending 5.52...season low was 5.29.
- Beat 22-game winner Roy Halladay in his next-to-last start of the season, Sept. 22 at SkyDome (6.2-IP, 2-H, I-R/ER, I-BB, 4-SO)...no-hit the Blue Jays thru 6 before Vernon Wells doubled to lead off the 7th...Wells later scored on a double by Bobby Kielty and Bell was done after 107 pitches...Halladay was ejected after hitting Baldelli in the 6th...score was I-0 Rays when he left.
- Had his briefest outing of the season in his last start, Sept. 27 vs. the Red Sox, lasting just 2.1
 (6-H, 4-R/ER, I-BB, 0-K)...allowed a season-high 3 home runs after surrendering just a dozen
 through his first 18 outings.
- Had 6 consecutive "quality starts" (6-IP, 3-ER) from Aug. 7 to Sept. 6 (IP-39.0, H-31, ER-16, 3.69)...the first Ray to put together 6 straight quality starts since Paul Wilson in his last 6 starts of 2001 (Aug. 28-Oct 7)...only 2 Rays have ever had longer streaks of consecutive "quality starts" Julio Santana (10 in 1998) and Rolando Arrojo (7 in 1998).
- Made 12 starts for AAA Durham, going 6-4 with a 4.02 ERA...was leading team in wins, innings and starts at the time of his promotion.
- First start of season, April 6 vs. Norfolk, lost 9-0 as he allowed 7 runs in 4 innings... After that
 opening assignment pitched to a 3.32 ERA (67.2 IP, 25 ER), allowing 3 earned runs or less in 9
 of last 11 starts... won his last 4 decisions.
- ■In 2002 was 4-3, 6.54 (63 er/86.2 ip) in 15 starts and had a 2.45 era (2 er/7.1 ip) in 2 relief appearances over 4 stints with the Rangers.
- Was recalled from Oklahoma on April 27 and won his 1st 2 starts, posting a 3.08 era (4 er/11.2 ip)...Allowed 6 runs (5 er) in 5.1 innings on May 7 vs. Chicago and was optioned to the RedHawks on May 8...Was recalled again on May 27 and was 0-1,7.79 (15 er/17.1 ip) in 3 starts before returning to Oklahoma on June 9...Was promoted for a 3rd time on June 22, going 1-1,5.40 (12 er/20 ip) in 3 starts before being sent to Tulsa to make one start during the major league all-star break...Was recalled by Texas on July 15 and was 1-0, 6.58 (29 er/39.2 ip) in 8 games/6 starts before being optioned to Oklahoma for rest of year on Aug. 23.
- Made his 1st major league appearance in relief after 66 starts on Aug. 4 against Boston.
- Was acquired by Texas from Cincinnati on June 15, 2001 and went 5-5, 7.18 in 18 starts the rest of the season...Overall, was 5-10, 6.67 (111 er/149.2 ip) in 27 starts with the Reds and Rangers, the 3rd highest era in the majors (100 or more ip).
- Recorded 1st victory on June 24 at Oakland...That snapped 6-game losing streak over 2 seasons since win on Sept. 13, 2000 vs. the Cubs...That began 3-0, 4.38 (12 er/24.2 ip) effort over 4 starts, culminating with 8.2 shutout innings to defeat San Francisco, 2-0 on July 16.
- Was 4-0, 5.86 in 7 starts through July 27, the most victories without a loss for a Rangers' starter at beginning of Texas career since Aaron Sele began 5-0 in 1998...Was longest win streak of his career...Went 0-4, 10.45 (36 er/31 ip) in next 6 starts through Aug. 29 before going 1-1, 5.75 (20 er/31.1 ip) in last 5 games...Snapped an 8-start winless span (0-4) on Sept. 21 versus Anaheim.

BELL continued

- Wore #6 with Texas, the 1st pitcher in team history with a single digit uniform number and one
 of 11 major league pitchers since 1960 to wear a number under 10...Changed to #30 in 2002.
- Was 0-5, 5.48 in 9 starts with the Reds, the 1st Cincinnati pitcher to begin a season 0-5 since Dave Burba was 0-8 to begin 1996...Was optioned to Louisville on April 7 and was 2-2, 3.33 in 5 games/4 starts before recall on May 5...Reds were 1-8 in his 9 starts, scoring just 29 total runs (3.2/game), 11 in 1st 6 starts (1.8/game)...Cincinnati scored just 14 runs while he was on the mound (1.6/game)...Of 5 defeats, had 2 each by one and 2 runs.
- In **2000**, his 1st major league season, he ranked among N.L. rookie leaders in starts (T2nd, 26), strikeouts (3rd, 112), winning percentage (3rd, 467), innings (4th, 140.1), and wins (T4th, 7).
- Started season in Reds' rotation and had no decision in major league debut on April 8 vs. the Cubs, retiring final 16 batters faced...Fanned 9 batters in that game, the most by a Red in his major league debut since records were 1st kept in 1968.
- Earned 1st major league win on April 19 vs. San Francisco... Was 4-6, 5.28 in 15 starts, 0-3, 9.60 in final 4 games, when optioned to Louisville on June 25... Was 4-0 in 6 starts for the Riverbats before recall on July 26... Went 3-2, 4.68 in last 11 outings.
- First ML complete game was 6-hit, 13-3 win on Sept. 3 vs. the Cubs...Tied for 6th in N.L. in wild pitches (11) and homers allowed (32).
- Made just 2 starts at Chattanooga in **1999** before being disabled on April 20 with strained right elbow...Activated on July 20...Went 0-6, 3.73 in 1st 8 starts off d.l. before complete game shutout on Aug. 29 at Huntsville...Was 4-1, 4.76 in 8 starts at Phoenix in Arizona Fall League and ranked among league leaders in strikeouts (T3rd, 34) and wins (T5th)...In final season in Atlanta organization in **1998**, led Carolina League in innings (178.1) and strikeouts (197) at Danville...Tied for top spot in starts (28)...Topped Braves minor leaguers in innings and strikeouts and was rated as the league's best righthander... Tied for the South Atlantic League lead in wins (14) in **1997** at Macon and was selected as Braves minor league pitcher of the year by USA Today...in **1996** he led Northwest League in starts (16) and ranked 4th in innings (81) at Eugene...Pitched in 10 games with Gulf Coast Braves in **1995**, his 1st pro season.

Personal/Misc

 Played baseball and basketball and ran cross country at Marlboro (NY) Central High School (graduated '95)

Year	Club	W - L	ERA	G	GS	CG	SHO	sv	IP	Н	R	ER	HR	НВ	ВВ	IBB	so	WP	ВК
1995	G.C. Braves	1 - 6	6.88	10	8	0	0	0	34.0	38	29	26	2	2	14	0	33	7	0
1996	Eugene	5 - 6	5.11	16	16	0	0	0	81.0	89	49	46	5	3	29	1	74	2	0
1997	Macon	14 - 7	3.68	27	27	1	0	0	146.2	144	72	60	15	3	41	1	140	7	0
1998	Danville	7 - 9	3.28	28	28	2	0	0	178.1	169	79	65	8	7	46	0	197	8	0
1999	Chattanooga	3 - 6	3.13	12	12	2	1	0	72.0	75	30	25	7	0	17	0	68	1	0
	G.C. Reds	0 - 0	1.13	2	2	0	0	0	8.0	3	1	1	0	0	0	0	11	1	0
2000	CINCINNATI	7 - 8	5.00	26	26	1	0	0	140.1	130	84	78	32	1	73	6	112	11	0
	Louisville	4 - 0	3.73	6	6	0	0	0	41.0	35	18	17	6	1	13	0	47	1	0
2001	CINCINNATI	0 - 5	5.48	9	9	0	0	0	44.1	46	28	27	9	3	17	1	33	1	0
	Louisville	2 - 2	3.33	5	4	0	0	0	27.0	32	10	10	4	1	4	0	26	1	0
	TEXAS	5 - 5	7.18	18	18	0	0	0	105.1	130	87	84	23	4	47	0	64	8	0
2002	Oklahoma	5 - 0	4.06	12	11	2	2	0	75.1	70	36	34	10	2	25	0	55	3	0
	TEXAS	4 - 3	6.22	17	15	0	0	0	94.0	113	69	65	16	1	35	0	70	7	0
	Tulsa	1 - 0	0.00	1	1	0	0	0	8.0	4	0	0	0	0	0	0	5	0	0
2003	Durham	6 - 4	4.02	12	12	0	0	0	71.2	72	33	32	10	0	15	1	48	5	0
	TAMPA BAY	5 - 4	5.52	19	18	0	0	0	101.0	103	64	62	15	5	39	1	44	0	0
2004	Durham	5 - 0	1.69	7	7	0	0	0	37.1	28	7	7	3	0	8	0	35	1	0
	TAMPA BAY	8 - 8	4.46	24	19	1	0	0	123.0	121	71	61	16	5	41	0	57	10	0
Minor	League Totals	53 - 40	3.72	138	134	7	3	0	780.1	759	364	323	70	19	212	3	739	37	0
Rays '	Totals	13 - 12	4.94	43	37	1	0	0	224.0	224	135	123	31	10	80	1	101	10	0
Ameri	can League Totals	22 - 20	5.78	78	70	1	0	0	423.1	467	291	272	70	15	162	1	235	25	0
Nation	nal League Totals	7 - 13	5.13	35	35	1	0	0	184.2	176	112	105	41	4	90	7	145	12	0
Major	League Totals	29 - 43	5.58	113	105	2	0	0	608.0	643	403	377	111	19	252	8	380	37	0

¹⁻Selected by the Atlanta Braves in the 3rd round of the 1995 June Draft...signed by John Stewart.

³⁻Acquired by the Texas Rangers from Cincinnati in exchange for outfielder Ruben Mateo and INF Edwin Encarnacion on June 15, 2001. 4-Signed by the Tampa Bay Devil Rays as a free agent on March 17, 2003.



²⁻Acquired by the Cincinnati Reds from Atlanta with LHP Denny Neagle and OF Michael Tucker in exchange for INF Bret Boone and LHP Mike Remlinger on Nov. 10, 1998.

Career Bests

Low-HitCG: 4, 10/1/04 @ Detroit; **Longest Outing:** 9.0 IP, 2x-last 10/1/04 @ Detroit; ***Longest ReliefOuting:** 7.0 IP, 6/9/04 @ Arizona; **Strikeouts:** 9, 2x-last 7/30/00 @ Montreal; **Walks:** 6, 6/12/00 @ SF; **Win Streak:** 4, 6/24-7/27/01; **Loss Streak:** 6, 9/19/00-6/13/01; **HRAllowed:** 5, 8/1/01 @ New York (AL)

Total 8 8 0 4.46 24 123.0 121 61 29 33 0 5.58 113 608.0 643 377 Home 2 4 0 4.489 12 57.0 61 31 16 15 0 5.56 60 60 3322 359 2075 Away 6 4 0 4.09 12 66.0 60 30 13 18 0 5.58 53 275.1 284 170 Anaheim 0 1 0 4.50 1 6.0 8 3 2 3 0 5.40 6 38.1 43 23 Baltimore 1 1 0 4.86 3 16.2 19 9 2 1 0 4.18 4 22 21 11 Boston 0 2 0 6.75 3 12.0 13 9 0 3 0 6.81 9 35.2 54 27 Chicago (AL) 1 1 0 0 5.18 6 33.0 30 19 Cherotic 1 0 0 0.00 1 9.0 4 0 1 0 0.00 1 9.0 4 0 1 0 0.00 1 9.0 4 0 1 0 0.00 1 9.0 4 0 1 0 0.00 1 9.0 4 0 0 1 0 0.00 1 9.0 4 0 0 1 0 0.00 1 9.0 4 1 0 0 0.00 1 1 9.0 4 1 0 0 0.00 1 1 9.0 4 1 0 0 0.00 1 1 9.0 4 1 0 0 0.00 1 1 9.0 4 1 0 0 0.00 1 1 9.0 4 1 0 0 0.00 1 1 9.0 4 1 0 0 0.00 1 1 9.0 4 1 1 1 1 0 0 1 1 1 0 0 1 1 0 0 1 1 0 0 1 1 0 1 1 0 1 1 0 1 1 1 0 1 1 0 1 1 0 1 1 0 1 1 0 1 1 1 0 1 1 1 0 1					20	04							CAF	RE	ER		
Home		W	L	Sv	ERA	G	IP	Н	ER	W	L	Sv	ERA	G	IP	Н	ER
Avalyary 6	Total	8	8	0	4.46	24	123.0	121	61	29	33	0	5.58	113	608.0	643	377
Anaheim 0 1 1 0 4.50 1 6.0 8 3 3 2 3 0 5.40 6 38.1 43 23 Baltimore 1 1 0 4.86 3 16.2 19 9 9 2 1 1 0 4.18 4 23.2 21 11 Baltimore 1 1 0 4.86 3 16.2 19 9 9 2 1 1 0 4.18 4 23.2 21 11 Cleveland	Home	2	4	0	4.89	12	57.0	61	31	16	15	0	5.60	60	332.2	359	207
Baltimore	Away	6	4	0	4.09	12	66.0	60	30	13	18	0	5.56	53	275.1	284	170
Boston	Anaheim	0	1	0	4.50	1	6.0	8	3	2	3	0	5.40	6	38.1	43	23
Chicago (AL) Civeland	Baltimore			-				19			-	-				21	
Cleveland	Boston	0	2	0	6.75	3	12.0	13	9	-		-	6.81	9		54	
Detroit	Chicago (AL)	-	-	-	-	-	-	-	-	0							
Kansas City 2 0 0 2.93 3 15.1 14 5 2 0 0 3.86 7 39.2 41 17 Minnesota 1 1 0 3.97 2 11.1 7 5 2 2 0 6.35 6 34.0 34 24 New York (AL) 0 1 0 13.50 2 6.0 13 9 1 4 0 11.93 7 28.2 5 38 Oakland - - - - - - - 3 1 0 6.04 8 44.2 51 30 Seattle 2 0 0 0.64 1 4.2 6 5 0 1 0 0.00 1 4 1 4.2 6 5 0 1 0 9.64 1 4.2 6 5 0 1 0	Cleveland	-			-	-			-	1 .	-	-	5.18	6		30	
Minnesota 1 1 1 0 3.97 2 11.1 7 5 2 2 2 0 6.35 6 34.0 34 24 New York (AL) 0 1 0 13.50 2 6.0 13 9 1 4 0 11.93 7 28.2 52 38 New York (AL) 0 1 0 13.50 2 6.0 13 9 1 4 0 11.93 7 28.2 52 38 New York (AL) 0 1 0 13.50 2 6.0 13 9 1 4 0 11.93 7 28.2 52 38 Nonlinesota 2 0 0 0.64 2 14.0 9 1 3 1 0 6.04 8 44.2 51 30 Seattle 2 0 0 0.64 2 14.0 9 1 3 1 0 4.30 5 29.1 30 14 Tampa Bay 1 0 0 0 7.52 3 20.1 24 17 Texas 0 1 0 9.64 1 4.2 6 5 0 1 0 9.64 1 4.2 6 5 Toronto 0 1 0 7.59 3 10.2 13 9 2 1 0 6.15 7 33.2 34 23 Arizona 1 0 0 0.00 1 7.0 4 0 1 0 9.64 1 4.2 6 5 Allanta 1 2 0 3.86 1 7.0 7 3 Allanta 1 2 0 3.86 1 7.0 7 3 Chicago 1 2 0 3.86 1 7.0 7 3 Chicago 0 0 0 7.20 1 5.0 7 4 0 0 0 7.20 1 5.0 7 4 Florida 0 0 0 7.20 1 5.0 7 4 0 0 0 7.20 1 5.0 7 4 Florida 0 0 0 3.38 1 5.1 4 2 0 0 0 0 7.20 1 5.0 7 4 Florida 0 0 0 3.38 1 5.1 4 2 0 0 0 0 4.28 5 27.1 23 13 Houston Los Angeles 0 1 0 1.0 1.9 1 5.1 4 1 Milwaukee 0 1 0 1.0 1.5 1 1 1 2 8 Montreal 0 1 0 1.0 1.5 1 1 1 1 2 8 Montreal 0 1 0 1.0 1.3 1 1 1 1 5 San Francisco 0 1 0 1.0 3.3 4 13.0 18 15 San Diego 0 1 0 1.0 3.3 4 13.0 18 15 San Diego 0 1.0 5.4 4 23.1 23 13 Pre-All Star 3 3 0 4.50 10 50.0 46 25 13 19 0 5.69 53 27.3 275 173 Grass 5 3 0 3.47 9 49.1 44 19 14 23 0 5.66 68 361.0 403 235 Turf 1 3 5 0 5.13 15 73.2 77 42 15 10 0 5.67 23 112.0 122 83 June 1 1 0 5.91 5 21.1 28 14 4 10 0 6.67 23 112.0 122 83 June 1 1 0 5.91 5 21.1 28 14 4 10 0 6.67 23 112.0 122 83 June 1 1 0 5.91 5 21.1 28 14 4 10 0 6.67 23 112.0 122 83 June 1 1 0 5.94 6 35.2 37 18 3 9 0 5.70 27 148.1 164 94		-		-							-	-					
New York (AL)	,		-	-							-						
Oakland				-													
Seattle	,	0	1	0	13.50	2	6.0	13	9	1 .	-	-					
Tampa Bay		-	-		-						-	-					
Texas 0 1 1 0 9,64 1 4.2 6 5 0 1 0 9,64 1 4.2 6 5 5 Toronto 0 1 1 0 7.59 3 10.2 13 9 2 1 0 6.15 7 33.2 34 23 Arizona 1 0 0 0.00 1 7.0 4 0 1 0 1.80 2 10.0 5 2 Affanta 1 0 0 0.00 1 7.0 4 0 0 1 0 0 0.86 1 7.0 7 3 3 2 1 5 Chicago		2	0	0	0.64	2	14.0	9	1		-	-					
Toronto O																	
Arizona 1 0 0 0.00 1 7.0 4 0 1 0 0 1.80 2 10.0 5 2 Allanta 0 0 0 0 3.86 1 7.0 7 3 Chicago 1 2 0 3.89 6 34.2 28 15 Colorado 0 0 0 7.20 1 5.0 7 4 0 0 0 7.20 1 5.0 7 4 Florida 0 0 0 3.38 1 5.1 4 2 0 0 0 4.28 5 27.1 23 13 Houston 0 1 0 2.25 1 8.0 6 2 Los Angeles 0 1 0 2.25 1 8.0 6 2 Los Angeles 0 1 0 1.69 1 5.1 4 1 Minwaukee 0 1 0 1.69 1 5.1 4 1 Minwaukee 0 1 0 1.69 1 5.1 12 8 Montreal 2 0 0 0 3.45 2 15.2 14 6 New York (NL) 2 0 0 0 0 1.519 2 5.1 7 9 Philadelphia 0 0 0 0 1.519 2 5.1 7 9 Philadelphia 0 0 0 0 1.519 2 5.1 7 9 Philadelphia 0 0 0 0 0 1.519 2 5.1 18 11 St. Louis 0 0 0 0 5.14 1 7.0 6 4 Pittsburgh 0 0 0 0 5.14 1 7.0 6 4 Pittsburgh 0 0 0 0 5.14 1 7.0 6 4 San Diego 0 0 0 0 5.14 1 7.0 6 4 As Sariere 6 8 0 4.53 19 107.1 105 54 27 33 0 5.69 53 2732 275 173 Post-All Star 5 5 0 4.44 14 73.0 75 36 16 16 14 0 5.49 60 334.1 368 204 As Starter 6 8 0 4.53 19 107.1 105 54 27 33 0 5.64 105 580.2 608 364 As Reliever 2 0 0 4.96 3 16.1 12 9 3 8 0 5.89 16 81.0 403 235 Turf 3 5 0 5.13 15 73.2 77 42 15 10 0 5.17 45 2470 240 142 March/April											-						
Atlanta																	
Chicago		1	0	0	0.00	1	7.0	4	0	1 .	-	-		_		-	_
Colorado 0 0 0 7 20 1 5.0 7 4 0 0 0 7 4 Florida 0 0 7.20 1 5.0 7 4 Houston - - - - - - - - - 1 8.0 6 2 Los Angeles - - - - - - 0 1 0 1.69 1 5.1 4 1 Milwaukee - - - - - - 0 1 0 1.69 1 5.1 4 1 Milwaukee - - - - - - - 0 0 0 3.15.1 12 8 Montreal - - - - - 0 0 0 3.15.1 12 8 Philadelphia - -		-	-	-	-	-	-	-	-		-	-					
Florida 0 0 0 0 3.38 1 5.1 4 2 0 0 0 0 4.28 5 27.1 23 13 Houston 0 1 0 2.25 1 8.0 6 2 Los Angeles 0 1 0 1.69 1 5.1 4 1 Minvaukee		-	-	-	-	-			-			-		-			
Houston 0 1 0 225 1 8.0 6 2 Los Angeles 0 1 0 1.69 1 5.1 4 1 Milwaukee 0 1 0 1.69 1 5.1 4 1 Milwaukee 0 1 0 4.70 3 15.1 12 8 Montreal 2 0 0 0 1.519 2 5.1 7 9 Philadelphia 0 0 0 0 15.19 2 5.1 7 9 Philadelphia 0 0 0 0 5.14 1 7.0 6 4 Philadelphia 0 0 0 0 5.14 1 7.0 6 4 Pittsburgh 0 0 0 0 5.14 1 7.0 6 4 San Diego 0 0 2 0 3.38 2 13.1 11 5 San Diego 0 0 2 0 10.38 4 13.0 18 15 San Francisco 0 2 0 0 3.38 2 13.1 11 5 San Francisco 2 2 0 0 3.38 2 13.1 11 5 San Francisco 2 2 0 0 0 3.34 2 0 3.3 13 Prost-All Star 5 5 0 4.44 14 73.0 75 36 116 14 0 5.49 60 334.1 368 204 As Starter 6 8 0 4.53 19 107.1 105 54 27 33 0 5.64 105 580.2 608 364 As Reliever 2 0 0 4.02 5 15.2 16 7 2 0 0 4.28 8 27.1 35 13 Grass 5 3 0 3.47 9 49.1 44 19 14 23 0 5.66 63 361.0 403 235 Turf 3 5 0 5.13 15 73.2 77 42 15 10 0 5.17 45 2470 240 142 March/April 3 1 0 3.69 7 39.0 29 16 May 1 2 0 4.96 3 16.1 12 9 3 8 0 5.89 16 81.0 84 53 June 1 1 0 5.91 5 21.1 28 14 4 10 0 6.67 23 112.0 122 83 Juny 2 1 0 3.45 6 35.2 37 18 3 9 0 5.70 27 148.1 164 94				-							-	-					
Los Angeles		0	0	0	3.38	1	5.1	4	2		-	-					
Milwaukee - - - - - - - - 15.1 12 8 Montreal - - - - - - - - 15.2 14 6 New York (NL) - - - - - - - 0 0 3.45 2 15.2 14 6 New York (NL) - - - - 0 0 0 15.19 2 5.1 7 9 Piltsburgh - - - - 0 0 0 5.14 1 7.0 6 4 Pittsburgh - - - - - - 0 2 0 3.38 2 13.1 11 5 Stan Diego - - - - - - 0 2 0 13.38 2 13.1 11 5		-	-	-	-	-	-	-	-	1 -	-	-				-	
Montreal - - - - - - - 15.2 14 6 New York (NL) - - - - - - - - 15.1 2 15.2 14 6 New York (NL) - - - - - - - 0 0 0 15.19 2 5.1 7 9 Philadelphia - - - - - - - 0 0 5.14 1 7.0 6 4 Hitsburgh - - - - - - - - - - - 0 2 0 3.38 2 13.11 15 San Diego - - - - - - - - - 2 2 0 0.10.38 4 13.0 18 15 San Diego - <		-	-	-	-	-	-	-	-	1 -		-					
New York (NL) - - - - - - - - 9 Philadelphia - <td></td> <td>-</td> <td>-</td> <td>-</td> <td>-</td> <td>-</td> <td>-</td> <td>-</td> <td>-</td> <td></td> <td>-</td> <td>-</td> <td></td> <td></td> <td></td> <td></td> <td></td>		-	-	-	-	-	-	-	-		-	-					
Philadelphia - - - - - - - - - - 6 4 Pittsburgh -		-	-	-	-	-	-	-	-		-	-					
Pittsburgh - - - - - - - - 1 18 11 St. Louis -	,	-	-	-	-	-	-	-	-								
St. Louis		-	-	-	-	-	-	-	-		-	-					
San Diego -		-	-	-	-	-	-	-			-	-					
San Francisco - <		-	-	-	-	-	-	-									
Pre-All Star 3 3 0 4.50 10 50.0 46 25 13 19 0 5.69 53 273.2 275 173 Post-All Star 5 5 0 4.44 14 73.0 75 36 16 14 0 5.49 60 334.1 368 204 As Starter 6 8 0 4.53 19 107.1 105 54 27 33 0 5.64 105 580.2 608 364 As Reliever 2 0 0 4.02 5 15.2 16 7 2 0 0 4.28 8 27.1 35 13 Grass 5 3 0 3.47 9 49.1 44 19 14 23 0 5.86 68 361.0 403 235 Turf 3 5 0 5.13 15 73.2 77 42 15 10 0 5.17 45 247.0 240 142 March/April 3 1 0 3.69 7 39.0 29 16 May 1 2 0 4.96 3 16.1 12 9 3 8 0 5.89 16 81.0 84 53 June 1 1 0 5.91 5 21.1 28 14 4 10 0 6.67 23 112.0 122 83 July 2 1 0 3.41 5 29.0 22 11 9 1 0 5.12 20 123.0 133 70 August 2 3 0 4.54 6 35.2 37 18 3 9 0 5.70 27 148.1 164 94			-		_	-	-	-	-								
Post-All Start 5 5 0 4.44 14 73.0 75 36 16 14 0 5.49 60 334.1 368 204 As Starter 6 8 0 4.53 19 107.1 105 54 27 33 0 5.64 105 580.2 608 364 As Reliever 2 0 0 4.02 5 15.2 16 7 2 0 0 4.28 8 27.1 35 13 Grass 5 3 0 3.47 9 49.1 44 19 14 23 0 5.86 68 361.0 403 235 Turf 3 5 0 5.13 15 73.2 77 42 15 10 0 5.17 45 247.0 240 142 March/April - - - - - - - - </td <td></td> <td></td> <td></td> <td></td> <td></td> <td></td> <td></td> <td></td> <td></td> <td>_</td> <td></td> <td></td> <td></td> <td></td> <td></td> <td></td> <td></td>										_							
As Starter As Starter As Starter As Starter As Reliever As Relieve		-	-	-								-					
As Reliever 2 0 0 0 4.02 5 15.2 16 7 2 0 0 4.28 8 27.1 35 13 Grass 5 3 0 3.47 9 49.1 44 19 14 23 0 5.86 68 361.0 403 235 Turf 3 5 0 5.13 15 73.2 77 42 15 10 0 5.17 45 247.0 240 142 March/April 3 1 0 3.69 7 39.0 29 16 May 1 2 0 4.96 3 16.1 12 9 3 8 0 5.89 16 81.0 84 53 June 1 1 0 5.91 5 21.1 28 14 4 10 0 6.67 23 112.0 122 83 July 2 1 0 3.41 5 29.0 22 11 9 1 0 5.12 20 123.0 133 70 August 2 3 0 4.54 6 35.2 37 18 3 9 0 5.70 27 148.1 164 94				_								_					
Grass 5 3 0 3.47 9 49.1 44 19 14 23 0 5.86 68 361.0 403 235 Turf 3 5 0 5.13 15 73.2 77 42 15 10 0 5.17 45 247.0 240 142 March/April 3 1 0 3.69 7 39.0 29 16 May 1 2 0 4.96 3 16.1 12 9 3 8 0 5.89 16 81.0 84 53 June 1 1 0 5.91 5 21.1 28 14 4 10 0 6.67 23 112.0 122 83 July 2 1 0 3.41 5 29.0 22 11 9 1 0 5.12 20 123.0 133 70 August 2 3 0 4.54 6 35.2 37 18 3 9 0 5.70 27 148.1 164 94				-								-					
Turf 3 5 0 5.13 15 73.2 77 42 15 10 0 5.17 45 247.0 240 142 March/April - - - - - - - - - - - 3 1 0 3.69 7 39.0 29 16 May 1 2 0 4.96 3 16.1 12 9 3 8 0 5.89 16 81.0 84 53 June 1 1 0 5.91 5 21.1 28 14 4 10 0 6.67 23 112.0 122 83 July 2 1 0 3.41 5 29.0 22 11 9 1 0 5.72 20 123.0 133 70 August 2 3 0 4.54 6 35.2 37 <td>As Reliever</td> <td>2</td> <td>0</td> <td>0</td> <td>4.02</td> <td>5</td> <td>15.2</td> <td>16</td> <td>7</td> <td>2</td> <td>0</td> <td>0</td> <td>4.28</td> <td>8</td> <td>27.1</td> <td>35</td> <td>13</td>	As Reliever	2	0	0	4.02	5	15.2	16	7	2	0	0	4.28	8	27.1	35	13
March/April 3 1 0 3.69 7 39.0 29 16 May 1 2 0 4.96 3 16.1 12 9 3 8 0 5.89 16 81.0 84 53 June 1 1 0 5.91 5 21.1 28 14 4 10 0 6.67 23 112.0 122 83 July 2 1 0 3.41 5 29.0 22 11 9 1 0 5.12 20 123.0 133 70 August 2 3 0 4.54 6 35.2 37 18 3 9 0 5.70 27 148.1 164 94	Grass	5	3	0	3.47	9	49.1	44	19	14	23	0	5.86	68	361.0	403	235
May 1 2 0 4.96 3 16.1 12 9 3 8 0 5.89 16 81.0 84 53 June 1 1 0 5.91 5 21.1 28 14 4 10 0 6.67 23 112.0 122 83 July 2 1 0 3.41 5 29.0 22 11 9 1 0 5.12 20 123.0 133 70 August 2 3 0 4.54 6 35.2 37 18 3 9 0 5.70 27 148.1 164 94	Turf	3	5	0	5.13	15	73.2	77	42	15	10	0	5.17	45	247.0	240	142
May 1 2 0 4.96 3 16.1 12 9 3 8 0 5.89 16 81.0 84 53 June 1 1 0 5.91 5 21.1 28 14 4 10 0 6.67 23 112.0 122 83 July 2 1 0 3.41 5 29.0 22 11 9 1 0 5.12 20 123.0 133 70 August 2 3 0 4.54 6 35.2 37 18 3 9 0 5.70 27 148.1 164 94	March/April	-	-	-	-	-	-	-	-	3	1	0	3.69	7	39.0	29	16
June 1 1 0 5.91 5 21.1 28 14 4 10 0 6.67 23 112.0 122 83 July 2 1 0 3.41 5 29.0 22 11 9 1 0 5.12 20 123.0 133 70 August 2 3 0 4.54 6 35.2 37 18 3 9 0 5.70 27 148.1 164 94		1	2	0	4.96	3	16.1		9		-						
July 2 1 0 3.41 5 29.0 22 11 9 1 0 5.12 20 123.0 133 70 August 2 3 0 4.54 6 35.2 37 18 3 9 0 5.70 27 148.1 164 94	,	-		-					-		-	-					
August 2 3 0 4.54 6 35.2 37 18 3 9 0 5.70 27 148.1 164 94		2	1	0	3.41		29.0	22	11	9	1	0	5.12	20		133	
	,		3	0	4.54			37	18		9	0		27		164	94
	Sept/October			0							4	0					61

MAJORLEAGUE FIELDINGTOTALS

YEAR	PCT	G	PO	Α	E	TC	DP
2000	.917	26	8	14	2	24	0
2001	1.000	27	8	15	0	23	3
2002	.969	17	18	13	1	32	0
2003	.950	19	9	10	1	20	0
2004	.966	24	17	11	1	29	0
Totals	.961	113	60	63	5	128	3

CAREERBY PARK

PARK	W	L	s	ERA	G	IP	Н	ER
Ameriquest Field	6	6	0	6.68	22	129.1	160	96
Angel Stadium of Anaheim	0	1	0	7.11	1	6.1	6	5
Bank One Ballpark	1	0	0	0.00	1	7.0	4	0
Busch Stadium	0	1	0	4.26	1	6.1	6	3
Cinergy Field	5	4	0	4.75	18	102.1	95	54
Comerica Park	1	0	0	0.00	1	9.0	4	0
Dodger Stadium	0	1	0	1.69	1	5.1	4	1
Dolphins Stadium	0	0	0	3.12	3	17.1	10	6
Fenway Park	0	1	0	7.50	3	12.0	22	10
Metrodome	1	1	0	6.94	2	11.2	10	9
Jacobs Field	0	0	0	5.40	3	15.0	14	9
Kauffman Stadium	1	0	0	7.30	3	12.1	18	10
Miller Park	0	0	0	5.40	1	5.0	3	3
County Stadium	0	1	0	4.35	2	10.1	9	5
Network Associates Col.	2	1	0	5.46	5	28.0	29	17
Olympic Stadium	1	0	0	4.70	1	7.2	8	4
Camden Yards	1	1	0	3.86	2	11.2	12	5
PNC Park	1	0	0	3.00	1	6.0	4	2
Qualcomm Stadium	0	1	0	40.50	1	0.2	1	3
SBC Park	0	2	0	9.00	2	9.0	11	9
Safeco Field	1	0	0	3.97	2	11.1	11	5
Shea Stadium	0	0	0	9.00	1	4.0	5	4
Rogers Centre	2	1	0	5.59	5	29.0	26	18
Three Rivers Stadium	1	0	0	3.00	1	6.0	4	2
Tropicana Field	5	6	0	5.29	22	112.1	117	66
U.S. Cellular Field	0	1	0	7.84	2	10.1	14	9
Wrigley Field	0	2	0	4.61	3	13.2	13	7
Yankee Stadium	0	2	0	15.00	3	9.0	23	15

CAREER BATTING RECORD

Year	Team	AVG	G	AB	R	Н	2B	3B	HR	RBI	SH	SF	HBP	ВВ	IBB	SO	SB	CS	GDP	SLG	OBP
2000	CININNATI	.067	26	45	1	3	1	0	0	0	3	0	0	1	0	27	0	0	1	.089	.087
2001	CINCINNATI	.143	9	7	0	1	0	0	0	0	2	0	0	1	0	4	0	0	0	.143	.250
2002	TEXAS	.000	17	1	0	0	0	0	0	0	0	0	0	1	0	0	0	0	0	.000	.500
2003	TAMPA BAY	.000	19	2	0	0	0	0	0	0	0	0	0	0	0	1	0	0	0	.000	.000
2004	TAMPA BAY	.200	24	5	1	1	1	0	0	0	0	0	0	0	0	2	0	0	0	.400	.200
BATTIN	IG TOTALS	.083	95	60	2	5	2	0	0	0	5	0	0	3	0	34	0	0	1	.117	.127

TRIPLEPLAY

On Sept. 13, 2002 at Toronto, the Rays pulled off the first triple play in club history (L-4-6-3) with Dewon Brazelton on the mound in his major league debut. It was only the 3rd time in major league history that a pitcher was backed by a triple play in his major league debut and the first time since August 31, 1919 (St. Louis Browns' pitcher Rolla "Lefty" Mapel in the 2nd inning vs. Detroit). The others: September 18, 1917 (2nd game of a doubleheader) Pittsburgh's Elmer Ponder vs. the Boston Braves and April 23, 1895 Boston Braves' pitcher Zeke Wilson started a triple play against the Washington Nationals.



Dewon Right-Hande Pitcher

Brazelton

Dewon Cortez Brazelton **Born:** 6-16-80

Bats: R **Throws:** R **HT:** 6'4" **WT:** 214

Birthplace:Tullahoma, TN Residence:Tullahoma, TN

Acquired: Was the Rays' first round selection in the 2001 June free

agent draft (3rd overall selection)

Tenure: 1 year, 52 days ContractStatus:Signed through 2005

SigningScout: Skip Bundy

45

X-Ray Report

- Serves as a "Big Brother" to a young man in St. Petersburg. When he was optioned to Bakersfield in 2003, Dewon gave the youngster a cell phone in order to stay in touch.
- Dewon is very involved in Rays charitable functions, including Boys and Girls Clubs and Big Brothers, Big Sisters.
- Dewon had knee surgery in September, 1995 and "Tommy John surgery" on his right elbow in April, 1996, both when he was 15 years old.
- Dewon lived with his mother and grandmother until his teenage years. He was then raised primarily by friends and fellow church members in Tullahoma, Tennessee (population: 18,835).

TONY CONIGLIARO AWARD – Dewon was the recipient of the 2004 Tony Conigliaro Award. The national award was instituted by the Boston Red Sox to honor the memory of their former star outfielder and is presented to a major league player who has overcome adversity through the attributes of spirit, determination and courage that were trademarks of Tony C. The award is presented annually at the Boston Baseball Writers dinner in January.

2004 Season

- Posted the AL's 3rd best home ERA at 2.90 (IP-87, H-71, ER-28) and was 6-3 at Tropicana Field...Opponents batted .220 (71-322) off him at home.
- On the road he was 0-5 in 8 games (all starts) with a 9.62 ERA and opponents batted .350 (50-143) off him.
- Has an 0-11 career road record in 15 games, all starts...Of the 240 active pitchers with at least 15 career road starts, he is the only one without a win...The last player to start his career 0-11 on the road was Minnesota's Terry Felton (0-12, 1980-82)...The majors' longest current road losing streaks: Scott Elarton, Cleveland (12), Brazelton (11), Seattle's Ryan Franklin (10).
- Joined the club from AAA Durham on June 2 and had an immediate impact...Rays were 9-5 in
 his first 14 starts...He went 2-0 in 5 games, 4 starts in June and the Rays won all four of his
 starts...His 2.05 ERA that month was the 3rd best month in club history...He allowed 2 ER
 or less in 8 of his first 11 starts.
- Thru August 22, he was 6-4 with a 3.31 ERA (IP-84.1, ER-31) in his first 15 games, 14 starts...From that point forward he was 0-4 with an 8.17 ERA (IP-36.1, ER-33) in 7 games, all starts...The Rays were 1-6 in his last 7 starts... His last win came August 22 vs. Oakland in a 2-1 win over Mark Redman...Dewon's line: IP-7, H-5, R-1, ER-1, BB-1, SO-1.
- On June 25 at home vs. the Marlins he was four outs from a no-hitter when Mike Lowell doubled...Was then lifted as he pitched a professional-high 125 pitches (7.2-IP, I-H, 6-BB, 5-SO)...
 Danys Baez finished up to preserve the 2-0 shutout, Brazelton's second ML win, first since May 30, 2003 vs. Anaheim...Matched Tony Saunders (April 22, 1999 vs. Baltimore) for longest into a game any Ray has carried a no-hitter.

- Also carried a no-hitter thru 5.0 July 22 at Minnesota...got a no dec. in a 7-5 Rays loss.
- On Aug. 6 vs. Seattle he worked a career-high 8 innings allowing only 2 hits both in the 3rd inning but didn't get the decision in the Rays' 2-1 "walk-off" win in 10 innings....Rays won the game on a controversial obstruction call which allowed Carl Crawford to score from third base on Tino Martinez's short fly to leftfielder Raul Ibanez...3B umpire Paul Emmel ruled that shortstop Jose Lopez, in covering third base, attempted to block Crawford's view of Ibanez making the catch. Crawford was awarded home on the obstruction call and Lopez was charged with an error.
- Went 4-4, 4.71 in 10 starts at Durham...in his last 3 starts at Durham he pitched to a 2.75 ERA (IP-19.2, H-19, R-6,BB-6, SO-19).
- Didn't allow a home run in 49.2 innings at Durham and allowed only one round tripper in his first 50.2 innings with the Devil Rays.

- ■In 2003, rookie was up with the Rays from May 3 to June 24 and made 10 starts, posting a 1-6 record and a 6.89 ERA…pitched at Class A, AA, AAA and the big leagues on the year.
- In just his 2nd professional season was expected to make the rotation out of spring training, but was slowed with right knee and left groin injuries and made just 3 appearances...optioned to Durham on March 24.
- After 5 starts was promoted on May 3 and started that night at Detroit, his 3rd ML start...worked 5.2 innings and left with a 6-3 lead (6-H, 3-R/ER, 1-BB, 4-SO, 2-HR-Higginson, Pena)...Tigers came back to tie but Rays won 8-6 in 10 innings.
- Best outing came in his next start, May 8 vs. Minnesota, but lost 5-0 as Kyle Lohse pitched the first complete-game shutout by any pitcher at Tropicana Field since Pedro Martinez, Aug. 29, 2000... Brazelton's line: 7.0-IP, 7-H, 4-R, 3-ER, 2-BB, 3-SO.
- Earned his first major league win in his 8th big league start (6th in 2003), May 30 vs. Anaheim...beat John Lackey 8-6 (6.0-IP, 3-H, 4-R/ER, 3-BB, 2-SO).
- Followed that with a 9.69 ERA over his next four starts (13-IP, 24-H, 14-ER) and was optioned to Bakersfield (A) of the California League.
- Last outing with the Rays was the briefest of his ML career, June 24 vs. New York (1.0-IP, 2-H, 3-R/ER, 4-BB, I-SO).
- · Rays scored 12 total runs in his 6 losses.
- Made 9 starts for Bakersfield, going 1-5 with a 5.26 ERA.
- Transferred to Orlando on Aug. 21 and made two starts for the O-Rays to close out the season, winning both, while pitching to a 2.53 ERA.
- Combined at all four stops: 6-13, 5.43 ERA (134.1-IP, 150-H, 102-R, 81-ER, 61-BB, 89-SO, 14-HR).
- Was named top right-handed starter in the 2003 Arizona Fall League as he led the Mesa Solar Sox to the AFL title ... including a playoff start he went 5-0 with a 2.77 ERA and a league-best 40 strikeouts in 39 innings, giving up just 28 hits.
- ■Made two starts for the Devil Rays in September, **2002**, his first at the major league level...went 0-1, 4.85 (13.0-IP, 12-H, 7-ER, 6-BB, 5-SO, 3-HR).
- Was recalled Sept. 13 following AAA Durham's Governor's Cup Championship and made his major league debut that night @ Toronto against Roy Halladay...allowed 5 runs in 6.0 innings on a pair of home runs: 2-run shot by Carlos Delgado in first and 3-run by Eric Hinske in the 6th...recorded the 5-2 loss (5-H, 3-BB, 3-SO, 2-HB, 71 pitches).
- In that game the Rays turned their first-ever triple play (5th inning, 4-6-3, line drive at Sheets to Gomez to Huff) while Brazelton was on the mound, only the 3rd time in major league history that a pitcher was backed by a triple play in his major league debut and the first time since Aug. 31, 1919 (St. Louis Browns pitcher Rolla "Lefty" Mapel in the 2nd inning in Detroit).
- Made his next turn and his Tropicana Field debut Sept. 19 vs. the Yankees and Mike Mussina...worked 7.0 innings (7-H, 2-R/ER, 3-BB, 2-K, 1-HR-Rivera, 116 pitches) but did not get a decision as the Rays won 3-2 in 10 innings on an Andy Sheets walk-off RBI single.

- Rays turned 6 double plays and a triple play in 13.0 innings of work behind the rookie in 2 starts.
- 2002 was his first professional season, although it actually marked his 2nd tour with the Rays he was added to the major league roster on Sept. I of 2001 after signing on Aug. 25 but did not pitch.
- Spent most of his first season at AA Orlando, making 26 starts, going 5-9 with a 3.33 ERA (9th in the Southern League) and earned team pitcher-of-the-year honors.
- Rode a 6-game win streak prior to joining Rays as he was promoted to AAA for the Bulls' final 10 days of the regular season and won his only regular season start with them, a 2-0 combined SHO Sept. 1 vs. Charlotte (5.0-IP, 5-H, 0-R, 1-BB, 6-K).
- Made one start for Durham in the postseason, Game 3 vs. Toledo and got the 4-2 win that gave
 the Bulls the semi-final series sweep (7.0-IP, 7-H, 2-R/I-ER, I-BB, 4-K) ...was scheduled to start
 Game 4 of the championship series vs. Buffalo had the Bulls not swept the finals.
- His last 8 minor league starts (including the playoff win), he went 6-0 and surrendered just 6 earned runs in 51 IP a 1.06 ERA.
- Entered the season rated as the No. I pitching prospect in the organization by Baseball America...also named as having the organization's Best Fastball and Best Change-up.
- Was the 3rd player selected in the 2001 June draft, but did not sign until August 25...Did not
 pitch competitively during the days in between.
- Was placed on the Rays major league roster on September I, and although he didn't pitch with
 the big league club, he dressed for games and worked out with them...He did pitch in 3 instructional league games during the fall including his pro debut on October I vs. the Phillies instructional league team (IP-2, SO-3).
- Rated as the #3 prospect in the organization by Baseball America behind outfielders Josh Hamilton and Carl Crawford.

AmateurCareer

- In 2001, went 13-2 with a 1.42 ERA and 11 complete games in 15 starts as a junior for Middle Tennessee State University in Murfreesboro...Struck out a school record 154 batters and allowed only 24 walks over his 127 innings.
- He was 3rd in the nation in ERA...Worked 8 or more innings in all but 2 starts including a 10-inning, 14-strikeout, 2-hit shutout over Univ. of Louisiana-Lafayette...Fanned 13 or more batters 5 times; 10 or more 9 times including a career-high 16 batters in a 5-1 win over Western Kentucky on May 4, 2001.
- MTSU was 41-17 and tied for the Sun Belt Conference championship in its first season in the conference.
- Named first team All-America by Baseball America.
- He is Middle Tennessee's all-time strikeout leader with 335 in 310 innings and is 2nd on the school's all-time win list with a 28-10 career mark in his 3 seasons.
- Was a finalist for the 2001 Gold Spikes Award given annually to the top amateur player in the nation.
- With Team USA in the summer of 2000 he was 6-0 with a team record 0.65 ERA...Also struck out 49 batters and walked only 11 in a team-high 41.1 innings. Had wins over Italy and Cuba in the Honkbal Tournament in Haarlem, Netherlands.
- Played football, basketball and baseball at Tullahoma High School.

Year	Club	W - L	ERA	G	GS	CG	SHO	SV	IP	Н	R	ER	HR	НВ	BB	IBB	SO	WP	BK
2002	Orlando	5 - 9	3.33	26	26	1	0	0	146.0	129	69	54	7	10	67	1	109	10	2
	Durham	1 - 0	0.00	1	1	0	0	0	5.0	5	0	0	0	0	1	0	6	0	0
	TAMPA BAY	0 - 1	4.85	2	2	0	0	0	13.0	12	7	7	3	2	6	0	5	0	0
2003	Durham	2 - 2	4.21	5	5	0	0	0	25.2	23	14	12	1	0	11	0	18	0	0
	TAMPA BAY	1 - 6	6.89	10	10	0	0	0	48.1	57	49	37	9	3	23	1	24	1	0
	Bakersfield	1 - 5	5.26	9	9	0	0	0	49.2	62	33	29	4	3	19	0	42	4	1
	Orlando	2 - 0	2.53	2	2	0	0	0	10.2	8	6	3	0	2	8	0	5	0	0
2004	Durham	4 - 4	4.71	10	10	0	0	0	49.2	61	35	26	0	1	15	0	38	2	0
	TAMPA BAY	6 - 8	4.77	22	21	0	0	0	120.2	121	71	64	12	11	53	2	64	2	1
Minor	League Totals	15 - 20	3.89	53	53	1	0	0	286.2	288	157	124	12	16	121	1	218	16	3
Major	League Totals	7 - 15	5.34	34	33	0	0	0	182.0	190	127	108	24	16	82	3	93	3	1

1-Selected by the Tampa Bay Devil Rays in the first round (#3 overall) of the 2001 June Free Agent Draft...signed by Skip Bundy.



Career Bests

Longest Outing: 8.0 IP, 8/6/04 vs. Seattle; Strileout High: 7, 5/25/03 @ Anaheim; Walk High: 5, 5x-last 9/2/04 vs. Baltimore; Win Streak: 2, 3x-last 8/17-8/22/04; Loss Streak: 5, 9/13/02 – 5/25/03; HR Allowed: 2, 6x-last 9/15/04 @ Boston

				20	04						(CAF	RE	ER		
	W	L	Sv	ERA	G	IP	Н	ER	W	L	Sv	ERA	G	IP	Н	ER
Total	6	8	0	4.77	22	120.2	121	64	7	15	0	5.34	34	182.0	190	108
Home	6	3	0	2.90	14	87.0	71	28	7	4	0	3.66	19	113.0	96	46
Away	0	5	0	9.62	8	33.2	50	36	0	11	0	8.09	15	69.0	94	62
Anaheim	1	0	0	5.06	1	5.1	8	3	2	1	0	5.51	3	16.1	16	10
Baltimore	0	3	0	5.60	3	17.2	20	11	0	3	0	5.60	3	17.2	20	11
Boston	0	1	0	18.00	2	6.0	14	12	0	1	0	18.00	2	6.0	14	12
Detroit	0	1	0	9.53	1	5.2	11	6	0	1	0	7.15	2	11.1	17	9
Kansas City	1	0	0	3.75	2	12.0	12	5	1	0	0	3.75	2	12.0	12	5
Minnesota	0	0	0	1.59	1	5.2	2	1	0	1	0	2.84	2	12.2	9	4
New York (AL)	0	2	0	9.64	2	9.1	13	10	0	3	0	6.95	5	22.0	29	17
Oakland	1	1	0	4.91	2	11.0	11	6	1	1	0	4.91	2	11.0	11	6
Seattle	0	0	0	0.00	1	8.0	2	0	0	0	0	0.00	1	8.0	2	0
Texas	-	-	-	-	-	-	-	-	0	1	0	6.75	1	6.2	6	5
Toronto	2	0	0	1.93	3	18.2	11	4	2	2	0	4.25	5	29.2	23	14
Arizona	0	0	0	18.00	1	2.0	7	4	0	0	0	18.00	1	2.0	7	4
Chicago (NL)	-	-	-	-	-	-	-	-	0	1	0	11.57	1	2.1	8	3
Cincinnati	-	-	-	-	-	-	-	-	0	0	0	10.80	1	5.0	6	6
Colorado	0	0	0	2.57	1	7.0	7	2	0	0	0	2.57	1	7.0	7	2
Florida	1	0	0	0.00	1	7.2	1	0	1	0	0	0.00	1	7.2	1	0
San Francisco	0	0	0	0.00	1	4.2	2	0	0	0	0	0.00	1	4.2	2	0
Pre All-Star	2	2	0	3.20	7	39.1	34	14	3	8	0	5.24	17	87.2	91	51
Post All-Star	4	6	0	5.53	15	81.1	87	50	4	7	0	5.44	17	94.1	99	57
As Starter	6	8	0	4.97	21	116.0	119	64	7	15	0	5.48	33	177.1	188	108
As Relief	0	0	0	0.00	1	4.2	2	0	0	0	0	0.00	1	4.2	2	0
Grass	0	5	0	11.25	7	28.0	48	35	0	9	0	8.77	12	52.1	80	51
Turf	6	3	0	2.82	15	92.2	73	29	7	6	0	3.96	22	129.2	110	57
May	-	-	-	-	-	-	-	-	1	4	0	5.86	6	35.1	34	23
June	2	0	0	2.05	5	26.1	22	6	2	2	0	4.58	9	39.1	45	20
July	1	3	0	3.99	5	29.1	25	13	1	3	0	3.99	5	29.1	25	13
August	3	2	0	4.68	6	32.2	29	17	3	2	0	4.68	6	32.2	29	17
Sept/Oct	0	3	0	7.79	6	32.1	45	28	0	4	0	6.95	8	45.1	57	35

MAJORLEAGUE FIELDINGTOTALS


YEAR	PCT	G	PO	Α	E	TC	DP
2002	1.000	2	1	1	0	2	0
2003	.909	10	3	7	1	11	1
2004	1.000	22	5	8	0	13	1
Totals	.962	34	9	16	1	26	2

CAREER BY PARK

PARK	W	L	S	ERA	G	IP	Н	ER	
Ameriquest Field	0	1	0	6.75	1	6.2	6	5	
Angel Stadium of Anaheim	0	1	0	5.40	1	5.0	5	3	
Bank One Ballpark	0	0	0	18.00	1	2.0	7	4	
Comerica Park	0	0	0	4.76	1	5.2	6	3	
Fenway Park	0	1	0	18.00	2	6.0	14	12	
Metrodome	0	0	0	1.59	1	5.2	2	1	
Network Associates Col.	0	1	0	11.25	1	4.0	6	5	
Camden Yards	0	1	0	5.40	1	6.2	8	4	
Rogers Centre	0	2	0	8.18	2	11.0	12	10	
Tropicana Field	7	4	0	3.66	19	113.0	96	46	
Wrigley Field	0	1	0	11.57	1	2.1	8	3	
Yankee Stadium	0	3	0	7.71	3	14.0	20	12	

CAREER BATTING RECORD

Year	Team	AVG	G	AB	R	Н	2B	3B	HR	RBIS	SH	SF	HBP	ВВ	IBB	SO	SB	CS	GDP	SLG	OBP
2003	TAMPA BAY	.000	10	1	0	0	0	0	0	0	0	0	0	0	0	0	0	0	0	.000	.000
2004	TAMPA BAY	.000	22	1	0	0	0	0	0	0	0	0	0	0	0	0	0	0	0	.000	.000
BATTII	NG TOTALS	.000	32	2	0	0	0	0	0	0	0	0	0	0	0	0	0	0	0	.000	.000



lorge

Infielder

lorge Luis Cantu (Guzman) Born: 1-30-82

Throws: R HT: 6'1" Bats:R Birthplace: Reynosa, Tamulipas, Mexico

AL RookieBattingLeaders

(Min. 150 PlateAppearances)

Robb Quinlan, Anaheim344(55-160)

Russ Gload, Chicago.......321(75-234)

Jorge Cantu, TB......30 L......(52-173)David Dejesus, KC(104-363)

Residence McAllen, TX

Acquired: Signed as a free agent July 2, 1998

Tenure: 68 days

ContractStatus: Signed through 2005

SigningScout: Rudy Santin

WT: 185

X-Ray Report

- lorge wants to be a full-time cowboy when his playing days are over. He spends his off-season working on his family's 8,645-acre cattle ranch in Reynosa, Mexico. He resides in McAllen, Texas, just across the border from Reynosa.
- Although soccer is the dominant sport in Mexico, Jorge never played. He was the first of any of his family or friends to play baseball and idolized Cal Ripken, Jr. growing up.
- Jorge was spotted playing in a junior Olympic tournament in Mexico City while in High School and offered a contract with the Devil Rays at age 16.
- In 2003, lorge played for the Mexican national team in the regional qualifiers for the Olympics. His team defeated the U.S. team, eliminating them from last summer's games in Athens. Mexico then lost to Canada, which featured then Durham teammate Pete Laforest, and were also eliminated.

2004 Season

- Finished 3rd in batting among AL rookies with 150 or more plate appearances with a .301 average...His 20 doubles were also 3rd among AL rookies.
- · Only one player in major league history finished a season with 20 or more doubles in so few at-bats:

Earle Brucker with the 1938 Philadelphia A's had 21 doubles in 171 at-bats.

- Named Rays Most Outstanding Rookie by the Tampa Bay chapter of the BBWAA.
- Split the season at AAA Durham and with the Rays and had a combined 53 doubles, tied for the 2nd most in all of pro ball... Trailed only Josh Kroeger who had 54 with the Diamondbacks, AAA Tucson and AA El Paso...Tied with Lyle Overbay who had 53, all with the Brewers... Cantu had a combined 79 extra base hits with both clubs.
- Made two tours with the Rays and started 46 games: 2B-32, DH-3, 3B-10, SS-1.
- Was up with the Rays, July 17-31 and batted .300 (9-30, 2B-4, RBI-3) in 9 games, 8 starts...Returned August 13 and started 38 of the Rays final 46 games and batted .301 (43-143, 2B-16, HR-2, RBI-14).
- Had a 4-hit game in the season finale at Tropicana Field on Sep 30 in a 6-4 win over Detroit, tying the club record for most hits in a game by a rookie.
- Batted .370 (17-46, 6-2B, 3B, HR, 8-RBI) in his last 13 games.
- Hit his first major league home run at Yankee Stadium (Sep 6 off El Duque)...First big league hit came July 18 off Dave Borkowski, a 2nd-inning single at Baltimore.
- · On Sept. 2, when Cantu (22 years old) started at second base and BJ Upton (20) started at



CANTU continued

- shortstop it was the youngest keystone combination we could find since Brian Giles (23) and Jose Oquendo (19) were in the lineup together for the Mets in 1983.
- He batted .302 with 22 HRs, 56 XBHs, and 80 RBI in 95 games for the Bulls...Named to the International League year-end All-Star team.
- Finished as the International League's leader in slugging percentage (.576) edging out teammate Matt Diaz (.571)...Despite missing more than 4 weeks of Durham's season he finished tied for 8th in the IL with 56 extra base hits.
- Had just 18 career home runs in 5 professional seasons entering this year (1,983 AB).

Career Highlights

■Split the 2003 season between AA Orlando and Durham and set then career highs with seven home runs and 47 RBI...ln 2002 ranked 3rd in the Southern League with 31 doubles and 512 at-bats...tied for 3rd in all of minor league baseball with 41 errors...in 2001, was the youngest player at the AA level at the age of 19 and named to the Southern League All-Star team...his first full professional season in 2000 he split the year between Class A Charleston and St. Petersburg (A)...began his professional career in 1999 at short-season A Hudson Valley...played all 72 games at shortstop...was originally signed as a free agent on July 2, 1998, at 16 years old.

Year	Club	AVG	G	AB	R	Н	2B	3B	HR	RBI	SH	SF	НВ	ВВ	IBB	SO	SB	cs	GDP	SLG	OBP	Е
1999	Hudson Valley	.260	72	281	33	73	17	2	1	33	4	1	2	20	0	59	3	4	8	.345	.313	25
2000	Charleston	.301	46	186	25	56	13	2	2	24	2	1	3	10	1	39	3	3	3	.425	.345	17
	St. Petersburg	.292	36	130	18	38	5	2	1	14	3	0	1	3	0	13	4	2	3	.385	.313	8
2001	Orlando	.256	130	512	58	131	26	3	4	45	5	7	8	17	0	93	4	9	13	.342	.287	26
2002	Orlando	.242	131	512	50	124	31	1	3	43	1	5	4	23	2	74	2	6	13	.324	.278	41
2003	Orlando	.215	43	158	15	34	10	0	3	17	3	2	1	9	0	27	0	3	3	.335	.259	6
	Durham	.295	60	200	26	59	16	1	4	30	1	6	2	8	1	21	2	1	5	.445	.319	12
2004	Durham	.302	95	368	57	111	33	1	22	80	1	3	4	16	2	64	3	0	11	.576	.335	15
	TAMPA BAY	.301	50	173	25	52	20	1	2	17	0	1	2	9	0	44	0	0	5	.462	.341	8
Minor I	_eague Totals	.267	613	2347	282	626	151	12	40	286	20	25	25	106	6	390	21	28	59	.392	.302	150
Major I	_eague Totals	.301	50	173	25	52	20	1	2	17	0	1	2	9	0	44	0	0	5	.462	.341	8

¹⁻Signed by the Tampa Bay Devil Rays as a free agent on July 2, 1998...signed by Rudy Santin.

Career Bests

Hits:4, 9/30/04 vs. Detroit-G2; **HittingStreak**:6G, 8/14-8/20/04; **RBI**:3, 9/30/04 vs. Detroit-G2; **Runs:**2, 4x-last 9/12/04 @ Kansas City; **HR**: 1, 2x-last 9/15/04 @ Boston; **GrandSlams:**None; **Walks:**2, 8/31/04 vs. Baltimore; **Strikeouts:**3, 2x-last 9/14/04 @ Boston; **StolenBases:**None

		20	04				CAF	REE	R	
	Avg	AB	Н	HR	RBI	Avg	AB	Н	HR	RBI
Total	.301	173	52	2	17	.301	173	52	2	17
Home	.324	74	24	0	9	.324	74	24	0	9
Away	.283	99	28	2	8	.283	99	28	2	8
Anaheim	.250	12	3	0	2	.250	12	3	0	2
Baltimore	.267	15	4	0	1	.267	15	4	0	1
Boston	.313	16	5	1	3	.313	16	5	1	3
Detroit	.381	21	8	0	4	.381	21	8	0	4
Kansas City	.333	24	8	0	2	.333	24	8	0	2
Minnesota	.286	7	2	0	0	.286	7	2	0	0
New York (AL)	.231	26	6	1	2	.231	26	6	1	2
Oakland	.304	23	7	0	0	.304	23	7	0	0
Seattle	.455	11	5	0	0	.455	11	5	0	0
Texas	.250	12	3	0	1	.250	12	3	0	1
Toronto	.167	6	1	0	2	.167	6	1	0	2
Post-All Star	.301	173	52	2	17	.301	173	52	2	17
vs. Left	.373	51	19	0	2	.373	51	19	0	2
vs. Right	.270	122	33	2	15	.270	122	33	2	15
Grass	.291	86	25	2	6	.291	86	25	2	6
Turf	.310	87	27	0	11	.310	87	27	0	11

		20	04			CAREER
	Avg	AB	Н	HR	RBI	Avg AB H HR RBI
As PH	.000	1	0	0	0	.000 1 0 0 0
As DH	.364	11	4	0	0	.364 11 4 0 0
July	.300	30	9	0	3	.300 30 9 0 3
August	.328	61	20	0	3	.328 61 20 0 3
Sept/Oct	.280	82	23	2	11	.280 82 23 2 11

Year	Position	PCT	G	PO	Α	E	TC	DP
2004	2B	.964	33	48	85	5	138	19
	3B	.921	11	9	26	3	38	1
	SS	1.000	1	2	2	0	4	0

CAREERBY PARK

PARK	AVG	AB	н	HR	RBI
Ameriquest Field	.250	12	3	0	1
Comerica Park	.273	11	3	0	1
Fenway Park	.364	11	4	1	2
Metrodome	.286	7	2	0	0
Kauffman Stadium	.125	8	1	0	0
Network Associates Col.	.286	14	4	0	0
Safeco Field	.455	11	5	0	0
Rogers Centre	.167	6	1	0	2
Tropicana Field	.324	74	24	0	9
Yankee Stadium	.263	19	5	1	2

Full Names and Pronunciations Rays 40-ManRoster

Roberto Velazquez ALOMAR Danys (DAN-ees) BAEZ (BUY-ez) Rocco Daniel BALDELLI (BALL-deli)

Danny BAUTISTA Rob Allen BELL

Jorge (Hor-hay) Luis CANTU (CAN-too)

Lance David CARTER Kevin Forrest CASH

Jesus (Hay-soos) COLOME (CALL-um-ay)

Carl Demonte CRAWFORD Joselo (Jose) Soriano DIAZ Casey Paul FOSSUM (FAUSS-um)

Angel M. GARCIA Joey Renard GATHRIGHT Jonny Johnson GOMES Alex Scott GONZALEZ Toby Jason HALL

Jason A. HAMMEL

Travis Boyd HARPER

Mark Allan HENDRICKSON Carlos Lamont HINES Aubrey Lewis HUFF

Scott Edward KAZMIR (Kas-mer)

Travis Reynolds LEE Dewon (De-Wan) Cortez BRAZELTON (BRAZ-el-ton) Julio Cesar LUGO (LOU-Go) Michael (Seth) Seth McCLUNG Trever Douglas MILLER

Jeff Warren NIEMANN (KNEE-men)

Franklin NUNEZ Eduardo Antanacio PEREZ Joshua (Josh) Lee PHELPS Robert (Bobby) Michael SEAY (See)

Chris SEDDON

Jorge (Hor-Hay) Bolivar SOSA **Brian Alexander STOKES** Ion Michael SWITZER Melvin (B.I.) Emanuel UPTON

Douglas (Doug) Michael WAECHTER (Wek-ter)

Delmon Damarcus YOUNG



Right-Hande@itcher Lance

Lance David Carter Born: 12-18-74 Bats:R Throws: R

HT: 6'1" WT: 190

Birthplace:Bradenton, FL Residence Bradenton, FL

Acquired: Signed as a free agent January 1, 2002

Tenure: 2 years, 50 days ContractStatus:Signed through 2005 SigningScout: Herb Raybourn

X-Ray Report

- Lance has undergone two "Tommy John" surgeries on his right elbow 1996 and 2000.
- Bradenton native donates \$50 to Boys and Girls Clubs of Manatee County for each appearance he makes.
- Was the Rays' lone rep at the 74th All-Star Game in Chicago in 2003...Did not pitch...At 28 years, 6 months and 29 days, he was the 6th oldest rookie to be an All-Star, the 3rd oldest rookie pitcher...He and KC's Mike MacDougal became the 13th and 14th rookie pitchers to make the AL All-Star squad, and the 3rd and 4th rookie relievers.

2004 Season

- Appeared in 56 games, compiling a record of 3-3 with a 3.47 ERA, lowest among qualifying Rays relievers (80.1-IP, 77-H, 32-R, 31-ER, 12-HR, 23-BB, 36-SO).
- Entered the game with the Rays trailing or tied 34 times tossing an inning or more in all but 10 outings...stranded 20 of the 31 runners he inherited.
- Tossed 2.0 scoreless innings in relief of Victor Zambrano on Opening Day as the Rays defeated the Yankees 8-3 in Tokyo.
- Followed that with 1.1 shutout innings against New York in the Rays' home opener, a 9-4 win April 6.
- Threw a career-high 4.1 innings on Sept. 19 in a 9-7 loss at Toronto in which he allowed just an unearned run (2-H, 2-BB, 4-SO).
- Pitched to a 2.82 ERA (44.2-IP, 14-ER) against the AL East compared to a 4.29 mark (35.2-IP, 17-ER) against everyone else...was especially stingy against division foe Toronto, allowing just 2 ER in 11.0 IP (1.54 ERA) over 5 games.
- Allowed a career-high tying 4 runs in a 10-6 loss (in 10 innings) Aug. 31 to Baltimore when Melvin Mora (solo) and Jay Gibbons (2-R) both went deep...one of three games the reliever was touched for multiple home runs (also July I & Sept. 27).
- From July 15-Aug. 27: 1.57 ERA (15-G, IP-23, H-18, R-4, ER-4, BB-5, SO-13)...ERA dropped to 2.80, his lowest of the season since April.
- Blew his lone save opportunity May I vs. Oakland allowing a game-tying solo home run to Eric Chavez...faced four batters without recording an out...snapped a 5.0 inning (4 G) scoreless
- Lefties hit .270 (43-159) with 7 HR off him in 2004...had held left-handed batters to a .220 (44-200) average and 7 HR for his career entering this season.
- Two of his three losses came in walk-off fashion: Cleveland's Casey Blake with a solo home run at Jacobs Field on May 14 and a bases loaded walk to Chicago's Juan Uribe at U.S. Cellular Field on April 25.
- Allowed just 11.3 runners per 9 innings, 10th best among AL relievers.



- ■In 2003 his 26 saves ranked 8th best all-time by a major league rookie, 5th among AL rookies (since saves became an official statistic in 1969)...was 2nd among major league rookies in 2003, one behind KC's Mike MacDougal...Was 7th overall in the AL in saves...He shattered the previous Rays' rookie saves mark by 20 (broke mark of 5 set by Travis Phelps in 2001)...His 7 wins were 2nd on the club and tied the Rays' record for most relief victories in a season...Only ANA's Francisco Rodriguez (8) had more wins as a rookie reliever in the AL.
- Had a save or win in 52.3% of the Rays' 63 wins (26 saves, 7 wins)...Only one rookie has been involved in a greater pct. of his team's wins St. Louis' Todd Worrell in 1986 (saved or won 45 of the Cards' 79 wins-56.9%)...Closed out 39 of the Rays 63 wins 61.9%...His combination of wins and saves (33) are tied for 3rd most all-time by a rookie.
- Converted 26 of 33 save chances including 13 of his last 14 beginning July 5.
- His 62 appearances led the club and were 4th among AL rookies...He was 2 apps shy of the club rookie record of 64 by Esteban Yan (1998).
- Lefties batted only .222 (36-162) off him...Righties hit .265 (36-136).
- Finished 6th in the American League Rolaids Relief Man Standings with 70 points (saves +3, tough saves +4, relief wins +2, relief losses -2, and blown saves -2)...Ties as the 5th best finish ever by a rookie from either league in the Rolaids Relief Man Standings...Todd Worrell of St. Louis won the NL title in 1986. Butch Metzger of San Diego finished 4th in 1976 as did Seattle's Kazuhiro Sasaki in 2000...Baltimore's Gregg Olson finished 5th in 1989 and Atlanta's Kerry Ligtenberg tied for 6th in 1998.
- Had 15 saves at the break...Only 3 rookies have had more saves at the All-Star break (including KC's MacDougal).
- Was selected Aug. 31, 2002 from AAA Durham and pitched 8 times, posting a 2-0 record with 2 saves and a 1.33 ERA…held opposing hitters to a stingy .203 mark.
- Allowed only 3 runs: a solo home run to Texas' Mike Lamb on Sept. I and a 2-run homer to Nomar Garciaparra on Sept. 28 at Boston.
- Made his season debut Sept. I at Texas and pitched the final 3.0 innings (3-H, I-ER, I-BB, 2-K) of an 8-3 TB victory for his first career save.
- Was one of three AL rookies to post a sub-1.00 ERA in September with a 0.52 (IP-17.1, ER-1).
 The others were Anaheim's Scot Shields (0.00, IP-13.2, ER-0) and Toronto's Mark Hendrickson (0.91, IP-29.2, ER-3).
- Followed his first season outing with 16.1 scoreless innings until his final season appearance Sept. 28 at Boston when he pitched the final 3 innings of a 9-6 win for his 2nd save, but allowed a 9th-inning, 2-run home run to Garciaparra to end the streak.
- Was the longest such streak by a Rays pitcher on the year and just 0.1 shy of club record by a reliever – Victor Zambrano 16.2 in 2001.
- Worked the final 2.2 Sept. 15 vs. NYY (all scoreless, striking out a career-high 5) to earn his first major league win, 9-7 (in his 11th ML appearance).
- Named Devil Rays Minor League Pitcher of the Year at AAA Durham, leading the organization in wins and finishing 3rd in ERA.
- Went 12-2 with a 2.80 ERA in 33G/18GS for Bulls (career-high in wins)...won his last 7 starts, including 6-0, 1.91 ERA in Aug.
- Was tied for 4th in the International League in wins and 4th in the IL in ERA...had as many walks (12) as he had wins in 132.0 IP.
- Named by Baseball America as having the organization's best control.
- Missed the entire **2001** season following "Tommy John" surgery on his right elbow after the 2000 season...was his 2nd of two such surgeries also 1996.
- Pitched the entire **2000** season for AAA Omaha of the Kansas City organization, going 2-8 with 5 saves and a 4.95 ERA in 34 games (5 starts).
- In **1999** posted an impressive 0.78 ERA in 44 games with a 5-2 record and a team-leading



CARTER continued

- 13 saves for AA Wichita, helping the Wranglers to the Texas League championship... Represented Wichita at the Double-A All-Star Game.
- Had his contract purchased by Kansas City on Sept. 14...suffered the loss in his first major league appearance, Sept. 15, when he surrendered a 9th-inning, game-winning home run to Anaheim's Darin Erstad for the 1-0 defeat.
- Concluded his first big league stint with a 5.06 ERA in 6 outings...four of his six outings were scoreless.
- Pitched for San Juan in the Puerto Rican Winter League following the season, going 0-4 with 4 saves and a 3.00 ERA in 21 games.
- Selected to play in the **1998** Midwest League All-Star Game after going 3-1 with a 0.67 ERA in 15 games for Class A Lansing...promoted to Wilmington (A) for the remainder of the season.
- Named to the Maryland Fall League All-Star team.
- Missed the entire **1997** season due to his first "Tommy John" surgery following the 1996 season.
- Made 16 appearances (12 starts) for Wilmington in **1996**, going 3-6 with a 6.34 ERA...Won 9 games for Springfield in **1995** as he was used primarily as a starter...Pitched for both Eugene and the Gulf Coast Royals his first professional season in **1994**...got the win in Game 2 of the Gulf Coast League playoffs vs. the Astros.

Personal/Misc

- He and wife, Amanda, welcomed their first child, daughter Langley Ruth on Feb. 7, 2005.
- Amanda is a former country-western singer and sang the national anthem prior to a Rays home game in 2003.
- Graduated from Manatee High in Bradenton, FL in 1993 and attended Manatee Junior College.
- His father, Zeb, stars for the Florida Legends 60-plus slow-pitch softball team.

Year	Club	W - L	ERA	G	GS	CG	SHO	SV	IP	Н	R	ER	HR	НВ	ВВ	IBB	so	WP	ВК
1994	Eugene	1 - 0	5.47	8	7	0	0	0	26.1	28	17	16	2	1	15	0	23	4	3
	Royals	3 - 0	0.29	5	5	0	0	0	31.0	19	1	1	1	0	3	0	36	1	0
1995	Springfield	9 - 5	3.99	27	24	1	1	0	137.2	151	77	61	14	8	22	0	118	11	1
1996	Wilmington	3 - 6	6.34	16	12	0	0	0	55.1	81	50	46	8	2	17	2	49	3	0
1997	•						Di	id Not	Pitch-Inju	ured									
1998	Lansing	3 - 1	0.67	15	2	0	0	2	40.1	34	6	3	0	0	9	1	37	0	0
	Wilmington	1 - 4	3.29	28	1	0	0	5	52.0	50	21	19	5	4	14	1	61	4	0
1999	Wichita	5 - 2	0.78	44	0	0	0	13	69.2	49	10	6	1	2	27	5	77	3	0
	KANSAS CITY	0 - 1	5.06	6	0	0	0	0	5.1	3	3	3	2	0	3	-0	3	0	0
2000	Omaha	2 - 8	4.95	34	5	0	0	5	75.1	88	46	42	13	1	18	1	51	0	1
2001							Di	id Not	Pitch-Inju	ured									
2002	Durham	12 - 2	2.80	33	18	2	1	1	132.0	111	43	41	15	1	12	0	90	0	0
	TAMPA BAY	2 - 0	1.33	8	0	0	0	2	20.1	15	3	3	2	0	5	1	14	0	0
2003	TAMPA BAY	7 - 5	4.33	62	0	0	0	26	79.0	72	39	38	12	4	19	6	47	0	0
2004	TAMPA BAY	3 - 3	3.47	56	0	0	0	0	80.1	77	32	31	12	1	23	2	36	1	0
Minor	League Totals	39 - 28	3.35	210	75	3	2	26	630.2	611	271	235	59	19	137	10	515	26	5
Major	League Totals	12 - 9	3.65	132	0	0	0	28	185.0	167	77	75	28	5	50	9	100	1	0

¹⁻Selected by the Kansas City Royals in the 21st round of the 1994 June Free Agent Draft...signed by Herb Rayburn.

Career Bests

Longest Outing: 4.1 IP, 9/19/04 @ Toronto; Strikeouts: 5, 9/17/02 vs. New York (AL); Walks: 3, 2x-last 5/1/03 @ Minnesota; Win Streak: 5G, 9/17/02-4/13/03; Loss Streak: 3G, 9/2/03-5/1/04; HR Allowed: 2, 4x-last 9/27/04 vs. Boston

				20	04							CA	RE	ER		
	W	L	Sv	ERA	G	IP	Н	ER	W	L	Sv	ERA	G	IP	Н	ER
Total	3	3	0	3.47	56	80.1	77	31	12	9	28	3.65	132	185.0	167	75
Home	1	2	0	4.42	27	36.2	39	18	7	5	17	3.67	67	90.2	83	37
Away	2	1	0	2.68	29	43.2	38	13	5	4	11	3.63	65	94.1	84	38

²⁻Signed by the Tampa Bay Devil Rays as a free agent, January 1, 2002.

				20	04						(CAF	RE	ER		
	W	L	Sv	ERA	G	IP	Н	ER	W	L	Sv	ERA	G	IP	Н	ER
Anaheim	0	0	0	6.00	2	3.0	3	2	0	1	2	4.50	7	8.0	8	4
Baltimore	1	1	0	3.48	7	10.1	6	4	4	1	4	3.60	15	20.0	13	8
Boston	0	0	0	3.18	7	11.1	13	4	1	1	3	3.77	16	28.2	28	12
Chicago (AL)	0	0	0	3.00	3	3.0	5	1	0	0	1	9.00	5	5.0	9	5
Cleveland	0	1	0	3.60	3	5.0	3	2	1	1	1	2.31	7	11.2	7	3
Detroit	0	0	0	18.00	1	1.0	3	2	0	0	2	5.40	6	5.0	6	3
Kansas City	0	0	0	6.00	2	3.0	5	2	0	0	1	3.86	5	7.0	7	3
Minnesota	0	0	0	4.50	3	4.0	3	2	0	0	0	3.38	5	8.0	6	3
New York (AL)	1	0	0	3.00	9	12.0	9	4	4	2	2	3.00	17	27.0	22	9
Oakland	0	1	0	4.76	4	5.2	8	3	0	1	1	5.06	9	10.2	12	6
Seattle	0	0	0	0.00	1	2.0	1	0	0	1	2	3.52	6	7.2	6	3
Texas	1	0	0	0.00	4	3.2	1	0	1	0	3	0.71	8	12.2	10	1
Toronto	0	0	0	1.64	5	11.0	7	2	1	1	5	4.03	16	22.1	15	10
Atlanta	-	-	-	-	-	-	-	-	0	0	1	9.00	1	1.0	2	1
Chicago (NL)	-	-	-	-	-	-	-	-	0	0	0	9.00	1	1.0	2	1
Cincinnati	-	-	-	-	-	-	-	-	0	0	0	0.00	1	2.0	1	0
Colorado	0	0	0	0.00	1	0.2	1	0	0	0	0	0.00	1	0.2	1	0
Florida	0	0	0	3.00	2	3.0	4	1	0	0	0	3.00	2	3.0	4	1
Houston	-	-	-	-	-	-	-	-	0	0	0	0.00	1	1.0	2	0
Pittsburgh	-	-	-	-	-	-	-	-	0	0	0	0.00	1	1.0	1	0
San Diego	0	0	0	0.00	1	0.2	1	0	0	0	0	0.00	1	0.2	1	0
San Francisco	0	0	0	18.00	1	1.0	4	2	0	0	0	18.00	1	1.0	4	2
Pre-All Star	2	2	0	3.48	32	41.1	36	16	7	5	15	3.78	67	88.0	80	37
Post-All Star	1	1	0	3.46	24	39.0	41	15	5	4	13	3.53	65	97.0	87	38
As Reliever	3	3	0	3.47	56	80.1	77	31	12	9	28	3.65	132	185.0	167	75
Grass	2	1	0	2.97	24	33.1	31	11	5	4	8	3.70	54	75.1	69	31
Turf	1	2	0	3.83	32	47.0	46	20	7	5	20	3.61	78	109.2	98	44
March/April	0	0	0	1.54	9	11.2	9	2	3	1	5	2.63	20	27.1	21	8
May	1	2	0	4.61	12	13.2	10	7	2	2	6	3.49	24	28.1	21	11
June	1	0	0	3.97	7	11.1	12	5	1	2	2	4.84	15	22.1	27	12
July	1	0	0	3.09	10	11.2	11	4	2	0	5	5.24	20	22.1	24	13
August	0	1	0	3.00	10	18.0	17	6	2	1	4	3.18	23	34.0	25	12
Sept/Oct	0	0	0	4.50	8	14.0	18	7	2	3	6	3.37	30	50.2	49	19

YEAR	PCT	G	PO	Α	Е	TC	DP
1999	1.000	6	0	1	0	1	0
2002	1.000	8	1	3	0	4	1
2003	1.000	62	4	5	0	9	0
2004	1.000	56	4	8	0	12	0
Totals	1.000	132	9	17	0	26	1

CAREERBY PARK

PARK	W	L	S	ERA	G	IP	Н	ER
Ameriquest Field	1	0	1	1.42	4	6.1	4	1
Angel Stadium of Anaheim	0	0	1	7.71	2	2.1	3	2
Comerica Park	0	0	0	20.25	2	1.1	5	3
Dolphins Stadium	0	0	0	0.00	1	0.2	1	0
Fenway Park	0	1	1	5.11	7	12.1	17	7
Metrodome	0	0	0	5.40	3	5.0	6	3
Jacobs Field	1	1	1	3.24	4	8.1	5	3
Kauffman Stadium	0	1	1	4.76	5	5.2	6	3
Minute Maid Park	0	0	0	0.00	1	1.0	2	0
Network Associates Col.	0	0	0	5.06	5	5.1	3	3
Camden Yards	2	0	0	3.12	5	8.2	5	3
PETCO Park	0	0	0	0.00	1	0.2	1	0
Safeco Field	0	0	2	0.00	5	5.1	1	0
Rogers Centre	0	1	3	2.87	10	15.2	10	5
Tiger Stadium	0	0	0	0.00	1	0.2	0	0
Tropicana Field	7	4	17	3.72	64	87.0	81	36
U.S. Cellular Field	0	0	0	6.75	3	2.2	3	2
Wrigley Field	0	0	0	9.00	1	1.0	2	1
Yankee Stadium	1	1	1	2.08	7	13.0	11	3



Kevin

Catcher

Cash

Kevin Forrest Cash Born: 12-6-77

Bats:R Throws: R HT: 6'0" WT: 190
Birthplace:Tampa, FL ResidenceLutz, FL
Acquired: From the Toronto Blue lays in exchange for

RHP Chad Gaudin on Dec. 12, 2004

Tenure: I year, 76 days

ContractStatus:signed through 2005

SigningScout:Tim Wilken



X-Ray Report

■ Kevin was an infielder in high school and college. One day while playing in the Cape Cod League in 1999, both catchers on his team got hurt and he volunteered to catch. He ended up throwing out two base runners in the first inning. That caught the eye of Rays special assistant to the GM Tim Wilken, then scouting for the Blue Jays. He signed with the Jays shortly thereafter.

■ A native of North Tampa, Kevin signed his professional contract on Aug. 7, 1999, the same day Wade Boggs collected his 3,000th hit across the bay at Tropicana Field.

2004 Season

- His first full season in the major leagues...was Toronto's Opening Day receiver and regular catcher until being sidelined from May 24-June 9 with a rib cage injury...missed 15 games... returned and spent the remainder of the season as Gregg Zaun's backup.
- Appeared in 60 games overall, 50 starts...while catching, Blue Jays pitchers posted a 5.08 ERA (460.1-IP).
- Drove in 13 runs in 19 April games, tying Carlos Delgado for most on the club... had 8 RBI his final 41 games.
- Hit .266 that first month (17-64); batted .154 (18-117) the rest of the way.
- Through the season's first 9 games was batting .367 with a home run and 8 RBI.
- Went 4-for-4 with 3 doubles and a pair of RBI in a 7-5 Jays win April 13 at Detroit.
- Was batting .223 with 2 HR and 15 RBI in 33 games when he was shelved.
- After returning appeared in 27 games, .145 (10-69) with 2 HR and 6 RBI.
- Had an 0-for-19 skid from June 29 to July 25 matching the longest of his career.
- · Eight of his 21 RBI came with 2 outs.
- **THROWING OUT RUNNERS**—Threw out 42.4% of attempted base stealers (14-30)...by comparison, the major league average for 2004 was 25.5%...Rays catchers were 22-for-89 throwing out runners (24.7%).
- Has gunned down 20 of 56 attempted base stealers in his major league career (35.7%)...in the minors has thrown out 50.7% (159 of 313).

- Spent the majority of the 2003 season with AAA Syracuse but was recalled by the Blue Jays on Aug. 11 for the remainder of the season...Started 32 of the Jays' final 44 games...Threw out 5 of 19 attempted base stealers (26.3%)...Jays pitchers posted a 4.18 ERA with him behind the plate.
- Recorded his first career RBI on a single Aug. 13 at Seattle...Sep 27 vs. Cleveland he belted his
 first major league home run (off lefty Terry Mulholland)...came in his 117th AB.
- Had an 0-for-19 spell from Sep 9-17.



- Represented Syracuse at the AAA All-Star Game in Memphis.
- ■Made three stops in 2002, finishing the year with Toronto...was promoted from Syracuse on Sep 3 following the International League season...made his big league debut Sep 6 at Boston, entering the game as a defensive replacement, going 0-for-1...Sep 11 at Cleveland made his first major league start and collected his first hit (1-3, 1R, 1BB, 2K)...threw out the first runner attempting to steal, Sep 27 vs. Detroit...finished month 1-for-4 throwing out runners.
- Opened the season with AA Huntsville of the Southern League...belted a grand slam April 17 vs. Huntsville...promoted to Syracuse June 4.
- Selected to replace Josh Phelps at the Futures Game in Milwaukee.
- Batted .283 for Dunedin (A) in **2001** with team highs of 27 doubles, 12 home runs and a .453 slugging percentage...named to the Florida State League All-Star team and also selected to play in the FSL All-Star Game...threw out 55.7 % (49-88) of would-be base stealers.
- Made his professional debut at Class A Hagerstown in 2000…led all South Atlantic League catchers, throwing out 55.2% (37 of 67) of base stealers…led team with 10 home runs…hit a grand slam July 12 vs. Delmarva…homered in three consecutive games Aug. 26-29.

Personal/Misc

- Was a member of the Tampa Northside Little League team that advanced to the 1989 Little League World Series in Williamsport, PA.
- Graduated from Gaither High School in North Tampa where he was All-State and All-Western Conference selection.
- Attended Florida State and participated in the 1999 College World Series...was a second-team All-ACC selection, a regional MVP.
- Was a member of the '99 Cape Cod League All-Star team and his club MVP.

Year	Club	AVG	G	AB	R	Н	2B	3B	HR	RBI	SH	SF	НВ	ВВ	IBB	SO	SB	CS	GDP	SLG	OBP	Ε
2000	Hagerstown	.245	59	196	28	48	10	1	10	27	1	1	1	22	1	54	5	3	7	.459	.323	10
2001	Dunedin	.283	105	371	55	105	27	0	12	66	4	1	8	43	2	80	4	3	11	.453	.369	12
2002	Tennessee	.277	55	213	38	59	15	1	8	44	0	2	1	36	2	44	5	2	4	.469	.381	4
	Syracuse	.220	67	236	27	52	18	0	10	26	2	1	2	25	0	72	0	1	3	.424	.299	4
	TORONTO	.143	7	14	1	2	0	0	0	0	0	0	0	1	0	4	0	0	1	.143	.200	1
2003	Syracuse	.270	93	326	37	88	28	2	8	37	0	3	2	29	1	81	1	0	14	.442	.331	1
	TORONTO	.142	34	106	10	15	3	0	1	8	5	1	1	4	0	22	0	0	6	.198	.179	1
2004	TORONTO	.193	60	181	18	35	9	0	4	21	0	2	4	10	0	59	0	0	3	.309	.249	2
Minor	_eague Totals	.262	379	1342	185	352	98	4	48	200	7	8	14	155	6	331	15	9	39	.449	.343	31
Major I	_eague Totals	.173	101	301	29	52	12	0	5	29	5	3	5	15	0	85	0	0	10	.262	.222	4

¹⁻Signed by the Toronto Blue Jays as a non-drafted free agent on Aug. 7, 1999...Signed by Tim Wilken.

Career Bests

Hits:4, 4/13/04 @ Detroit; HittingStreak:4G, 4/27-5/3/04; RBt 3, 3x-last 4/28/04 @ Minnesota; Runs:2, 4x-last 6/24/04 vs. Tampa Bay; HR: 1, 5x-last 9/04/04 vs. Oakland; GrandSlams:None; Walks:2, 5/11/04 @ Kansas City; Strikeouts:3, 2x-last 4/14/04 @ Detroit; StolenBases:None

RAYS ON THE INTERNET

Looking for the latest scoop on the Devil Rays? Want to check out the most current stats? Interested in an easy way to buy athletic merchandise or the best available tickets? Then visit the official site of the Devil Rays—www.devilrays.com

²⁻Acquired by the Tampa Bay Devil Rays in exchange for RHP Chad Gaudin Dec. 12, 2004.

		20	04				CAF	REE	R	
	Avg	AB	Н	HR	RBI	Avg	AB	Н	HR	RBI
Total	.193	181	35	4	21	.173	301	52	5	29
Home	.195	82	16	2	7	.176	142	25	3	12
Away	.192	99	19	2	14	.170	159	27	2	17
Anaheim	.000	4	0	0	0	.000	4	0	0	0
Baltimore	.208	24	5	1	1	.179	39	7	1	1
Boston	.154	39	6	0	5	.143	42	6	0	5
Chicago (AL)	.143	7	1	0	0	.143	7	1	0	0
Cleveland	.222	9	2	0	1	.259	27	7	1	3
Detroit	.364	22	8	1	5	.217	46	10	1	6
Kansas City	.176	17	3	0	1	.176	17	3	0	1
Minnesota	.286	14	4	0	4	.286	14	4	0	4
New York (AL)	.000	6	0	0	1	.100	10	1	0	1
Oakland	.143	7	1	1	2	.143	21	3	1	4
Seattle	.167	6	1	0	0	.150	20	3	0	2
Tampa Bay	.250	16	4	1	1	.159	44	7	1	2
Arizona	.000	3	0	0	0	.000	3	0	0	0
Montreal	.000	3	0	0	0	.000	3	0	0	0
San Francisco	.000	4	0	0	0	.000	4	0	0	0
Pre-All Star	.206	136	28	3	16	.206	136	28	3	16
Post-All Star	.156	45	7	1	5	.145	165	24	2	13
vs. Left	.213	75	16	2	11	.171	111	19	3	14
vs. Right	.179	106	19	2	10	.174	190	33	2	15
Grass	.213	80	17	2	11	.192	125	24	2	14
Turf	.178	101	18	2	10	.159	176	28	3	15
As PH	.000	1	0	0	0	.000	1	0	0	0
March/April	.266	64	17	2	13	.266	64	17	2	13
May	.167	48	8	0	2	.167	48	8	0	2
June	.176	17	3	1	1	.176	17	3	1	1
July	.056	18	1	0	0	.056	18	1	0	0
August	.154	26	4	0	2	.154	65	10	0	7
Sept/Oct	.250	8	2	1	3	.146	89	13	2	6

Year	Position	PCT	G	PO	Α	Е	TC	DP
2002	С	.968	7	26	4	1	31	1
2003	С	.995	34	179	13	1	193	0
2004	С	.994	60	316	36	2	354	5
Totals	С	.993	101	521	53	4	578	6

CAREERBY PARK

PARK	AVG	AB	Н	HR	RBI
Comerica Park	.364	22	8	1	6
Fenway Park	.167	24	4	0	4
H.Bithorn Stadium, P.R.	.000	3	0	0	0
Metrodome	.286	7	2	0	3
Jacobs Field	.176	17	3	0	1
Kauffman Stadium	.143	7	1	0	0
Network Associates Col.	.000	6	0	0	0
Camden Yards	.222	27	6	1	1
SBC Park	.000	4	0	0	0
Safeco Field	.125	8	1	0	1
Rogers Centre	.176	142	25	3	12
Tropicana Field	.042	24	1	0	0
U.S. Cellular Field	.250	4	1	0	0
Yankee Stadium	.000	6	0	0	1



esus Right-HandedPitcher

Colome

Jesus Colome (De La Cruz)

Born: 12-23-77

Bats:R **Throws:**R **HT:** 6'2" **WT:** 205

Birthplace:San Pedro de Macoris, DR Residence:San Pedro de Macoris, DR

Acquired: From the Oakland Athletics along with cash considerations in exchange for RHP lim Mecir and LHPTodd Belitz on July 28, 2000.

Tenure: 2 years, 156 days

ContractStatus: Signed through 2005

SigningScout: Santiago Villalona

49

X-Ray Report

On September 25, 2000, Jesus and two teammates, Delvin James and Marquis Roberts, foiled a bank robbery in St. Petersburg while the trio was participating in the Rays' instructional league.

100 MPH – Jesus had 8 pitches register 100+ mph in 2004, double the next closest in the AL and second most in the majors behind the Cubs' Kyle Farnsworth who registered 30. (source: Baseball Info Solutions).

2004 Season

- Made 33 relief appearances before he was sidelined on Sept. 14 for the remainder of the season with an inflamed shoulder...left with tightness in his right shoulder after facing one batter, throwing 4 pitches (Derek Jeter HR) on Sept 9 at New York (Game 2).
- Joined the Rays June 2 from AAA Durham...Fanned 40 batters in 41.1 innings of work with Tampa Bay, an 8.71 SO/IP ratio.
- Opponents batted just .193 (28-145)...righties managed just a .163 (15-92) average against.
- Allowed only 5 of the 24 runners he inherited to score...held first batters faced to 3 hits in 28 AB (.107).
- Surrendered 2 runs in his first 13 apps, a 0.95 ERA (IP-19.0, H-10, R-2, ER-2, SO-20)...Then had a 5-outing stretch (July 9-22) in which he allowed 8 earned runs in 4.2 IP hiking his ERA to 3.80.
- Was touched for 2 runs on 3 hits Aug. I against Toronto in just a third of an inning spiking his ERA to a season-high 4.00.
- Followed that with 8 straight scoreless outings (13.0-IP, 5-H, 5-BB, 12-SO).
- Allowed an 11th-inning run Aug 31 vs. Baltimore in his 2nd inning of work, snapping his
 personal scoreless streak at 14 innings, 3rd longest by a Rays pitcher this season.
- Was recalled from Durham on June 3...Made his Rays season debut June 6 at Baltimore and worked the final 3.0 innings (season high), all scoreless (I-H, 3-BB, 3-K) in a 5-4 Rays defeat.
- Earned his first of three saves of the season in his next outing June 10 vs. SF despite allowing 3 hits and a solo home run to Michael Tucker in 2.1 innings of work (3-K).
- Suffered the 2-1 walk-off loss June 23 at Toronto, allowing a broken bat RBI single to Reed Johnson in the 9th ended Rays club-record win streak at 12 games.
- Surrendered his first career grand slam July 22 to MIN's Nick Punto.

COLOME continued

- Was I of just 4 HR allowed on the year...opponents mustered a mere I0 extra-base hits off him in I45 AB.
- Began the year with Durham where he made 18 appearances, going 2-1 with a pair of saves and a 3.52 ERA...held opponents to a .235 avg...did not allow a home run.
- Pitched to a 7.94 ERA in 5 spring training games (5.1-IP, 6-H, 5-ER, 3-BB, 9-SO) and was
 optioned to Durham on March 24.

- ■In <u>2003</u>, his first full season at the major league level, was tied for the club lead in appearances at 54 when he strained his left oblique warming in the bullpen on Sept. 4 ...did not pitch again the remainder of the season.
- Had 62 career big league outings entering the season.
- His 74 innings pitched ranked 3rd among AL relievers at the time of his injury.
- Struck out 69 in his 74 innings, the 9th-best strikeouts per 9 innings ratio (8.39) among AL relievers (min. 70-IP).
- Held opponents to just a .247 batting avg. after allowing a .341 mark in 2002...lefthanders hit just .218 after batting .414 in 2002.
- Had 7 defeats...only CLE Danys Baez (9),TEX Francisco Cordero (8) and teammate Travis Harper (8) had more among AL relievers.
- In his 2nd appearance, April 4 vs. NY, he pitched the 9th and allowed 5 runs on 3 HR (Posada, Soriano, Giambi)...tied a club record for most HR allowed by a pitcher in one inning (8th time, first since Tanyon Sturtze July 23, 2002 G1 @ BOS).
- May 15 at Toronto he worked a career-high 3.2 innings and earned his first win since July 24, 2002 at Boston (2-H, I-BB, 3-SO).
- Had a 25-game stretch from April 15-July 1 in which he pitched to a 2.18 ERA (41.1-IP, 26-H, 10-R/ER, 0-HR) lowering his ERA from 17.18 to a season-low 3.40.
- Pitched to a 6.21 ERA the rest of the season (29-IP, 20-ER) to finish at 4.50...still down from 8.27 in 2002 which was the highest among all major league relievers (min 40 innings).
- Earned his first major league save July 26 at Chicago WS (IP-2, SO-3) ...Became the 3rd different Ray to save a game after the All-Star Break.
- His 2nd save came three games later, July 30 at Toronto, preserving the Rays' 5-3 victory with a scoreless 9th (I-K).
- Was ejected Aug. 10 vs. Kansas City following an altercation with Aaron Guiel...threw one
 pitch that sailed behind Guiel.
- ■Righty had three tours with the Rays in **2002**: Opening Day to May 14, June 25 to Aug. 17 and Sept. 13 through season's end.
- His 8.27 ERA was the highest among all major league relievers who pitched at least 40 innings...in fact, only two ML pitchers had a higher ERA that worked as many innings:TEX Aaron Myette-10.06 (48.1-IP/54-ER) and CLE Charles Nagy-8.88 (48.2-IP, 48-ER).
- His 7 losses tied TOR Kelvim Escobar and KC Jason Grimsley for 2nd most relief losses in the AL behind teammate Esteban Yan's 8.
- Allowed a .341 batting average against (56/164) including a .414 (29/70) mark to lefties...both would have led all major league relievers, but was just shy of qualifying.
- Also allowed 9 of 15 (60%) inherited runners to score and 18 of 32 (56%) first batters to reach.
- Pitched 13 times his first stint and went 1-3 with 4 blown saves and an 11.57 ERA (14.0-IP, 25-H, 18-ER) before being optioned May 15.

- Suffered his first loss April 11 at Baltimore, 15-6...entered in the 6th up 6-5 and faced 9 batters, allowing 6 hits and 2 walks, contributing to a Baltimore 12-run, 11-hit inning, both records against TB...his line: 0.1-IP, 6-H, 8-R/7-ER, 2-BB, 1-SO...were career highs allowed in hits runs and earned runs.
- ■Made a pair of tours with the Rays in **2001**...was up June 21 to July 11 and July 20 thru season's end...was one of nine Rays rookies to make his major league debut on the season.
- Opponents hit just .208 against him (37/178), 4th lowest among AL rookies...right-handed hitters were 24-for-109 (.220) 6HR; lefties were 13-for-69 (.188) 2HR.
- Made his major league debut June 21 vs. BOS at Tropicana Field...inherited a 2-0 count in relief of Yan who came out the game in the 9th with right shoulder tightness...retired the only man he faced (Bichette)...speeds reached 98 mph on the radar gun.
- Tossed the final 3.0 innings June 28 at BOS allowing just a hit while fanning 4 in earning his first major league win, 4-3.
- Worked 2.0 or more innings 14 times, including each of his final 7 outings... logged 3.0+ five times.
- Recorded the loss in the season's final game Oct. 7 vs. NYY as he entered a 0-0 game in the 8th and allowed the game's lone run, a Clay Bellinger solo HR.
- Started the season on Durham's disabled list (strained right hamstring) and returned to action May 20.
- Ranked as the #69 best prospect in all of baseball by Baseball America in their annual Top 100 Prospect list.
- · Named by International League managers as having the Best Fastball in the circuit.
- ■Was acquired by the Rays on July 28, 2000 from Oakland along with cash for RHP Jim Mecir and LHP Todd Belitz...was ranked as the 3rd-best prospect in the A's organization by Baseball America.
- Went 9-4 in 20 starts with a 3.59 ERA for Midland, the A's affiliate in the AA Texas League...held opponents to just a .239 average.
- Ranked fifth in the TL with 95 strikeouts at the time of the trade.
- With TB he was assigned to AA Orlando and made 3 starts (1-2, 6.75).
- Won his Rays debut July 31 at Tennessee, 6-3 (5.0-IP, 8-H, 2-R/ER, 3-SO).
- Made just one more appearance the rest of the season after experiencing tightness in his right forearm..
- Allowed just three earned runs in his final four starts before the trade (24.2-IP), a 1.09 ERA.
- Following the season was named by Baseball America as the Rays' 5th-best prospect and rated by the publication as having the Best Fastball in organization.
- ■In 1999, his first full season of professional ball he pitched for Class A Modesto.
- Finished 3rd in the California League in ERA.
- · Led the Athletics' organization in strikeouts.
- Named to the Howe Sportsdata All-Teenager Team.
- Was a California League postseason All-Star honorable mention.
- Spent the summer of <u>1998</u> with Oakland's rookie affiliate in Arizona...Began his career in <u>1997</u> in the Dominican Summer League...appeared in 18 games...recorded complete games in three of his seven starts.

Personal/Misc

- Is the youngest of eight children.
- Sold fruit as a youth in his native San Pedro de Macoris.

Year	Club	W - L	ERA	G	GS	CG	SHO	sv	IP	Н	R	ER	HR	НВР	ВВ	IBB	so	WP	вк
1997	DSL Athletics	9 - 3	2.71	18	7	3	1	0	89.2	73	33	27	4	5	22	0	55	7	2
1998	Athletics (Rookie)	2 - 5	3.18	12	11	0	0	0	56.2	47	27	20	1	6	16	0	62	5	3
1999	Modesto	8 - 4	3.36	31	22	0	0	1	128.2	125	63	48	6	9	60	2	127	13	2
2000	Midland	9 - 4	3.59	20	20	0	0	0	110.1	99	62	44	10	5	50	0	95	6	1
	Orlando	1 - 2	6.75	3	3	0	0	0	14.2	18	12	11	2	2	7	0	9	0	0
2001	Durham	0 - 3	6.23	13	0	0	0	0	17.1	22	13	12	1	2	6	0	18	3	0
	TAMPA BAY	2 - 3	3.33	30	0	0	0	0	48.2	37	22	18	8	2	25	4	31	2	0
2002	TAMPA BAY	2 - 7	8.27	32	0	0	0	0	41.1	56	41	38	6	2	33	5	33	5	0
	Durham	2 - 2	2.17	18	0	0	0	1	29.0	18	8	7	1	0	13	0	30	4	0
2003	TAMPA BAY	3 - 7	4.50	54	0	0	0	2	74.0	69	37	37	9	3	46	5	69	7	0
2004	Durham	2 - 1	3.52	18	0	0	0	2	30.2	27	12	12	0	1	16	0	17	3	0
	TAMPA BAY	2 - 2	3.27	33	0	0	0	3	41.1	28	16	15	4	1	18	1	40	1	1
Minor	League Totals	33 - 24	3.42	133	63	3	1	4	477.0	429	230	181	25	30	190	2	413	41	0
Major	League Totals	9 - 19	4.73	149	0	0	0	5	205.1	190	116	108	27	8	122	15	173	15	1

Career Bests

Longest Outing: 3.2 IP, 5/15/03 @ Toronto; **Strileouts:** 4, 6x-last 8/5/04 vs. Seattle; **Walks:** 5, 6/25/03 vs. New York (AL); **Win Streak:** 1G, 9x-last 7/2/04; **Loss Streak:** 5G, 4/11-7/6/02; **HR Allowed:** 3, 4/4/03 vs. New York (AL)

				20	04						(A	RE	ER		
	W	L	Sv	ERA	G	IP	Н	ER	W	L	Sv	ERA	G	IP	Н	ER
Total	2	2	3	3.27	33	41.1	28	15	9	19	5	4.73	149	205.1	190	108
Home	1	0	2	2.70	17	23.1	17	7	5	8	2	4.49	80	110.1	104	55
Away	1	2	1	4.00	16	18.0	11	8	4	11	3	5.02	69	95.0	86	53
Anaheim	0	0	0	0.00	1	2.2	0	0	0	1	0	5.59	5	9.2	8	6
Baltimore	0	0	0	2.84	5	6.1	7	2	0	4	0	6.75	18	21.1	31	16
Boston	0	0	0	0.00	1	0.2	0	0	2	2	0	1.66	15	21.2	14	4
Chicago (AL)	-	-	-	-	-	-	-	-	1	1	1	7.59	8	10.2	9	9
Cleveland	-	-	-	-	-	-	-	-	0	1	0	4.91	3	3.2	5	2
Detroit	-	-	-	-	-	-	-	-	1	0	0	2.84	4	6.1	6	2
Kansas City	0	0	0	0.00	1	1.1	0	0	0	1	0	8.53	6	6.1	9	6
Minnesota	0	0	0	54.00	1	0.2	2	4	0	0	0	5.40	8	8.1	6	5
New York (AL)	0	1	0	15.00	4	3.0	3	5	0	2	0	9.00	15	19.0	22	19
Oakland	0	0	1	0.00	2	3.0	0	0	0	2	1	3.75	7	12.0	8	5
Seattle	0	0	0	0.00	3	5.0	4	0	0	0	0	6.17	8	11.2	16	8
Texas	0	0	0	0.00	1	1.2	1	0	0	2	0	3.46	10	13.0	11	5
Toronto	0	1	0	4.26	6	6.1	6	3	3	2	1	4.15	23	34.2	30	16
Arizona	0	0	1	0.00	2	2.2	0	0	0	0	1	0.00	2	2.2	0	0
Atlanta	-	-	-	-	-	-	-	-	0	0	0	0.00	1	2.0	0	0
Chicago (NL)	-	-	-	-	-	-	-	-	0	0	0	6.75	1	1.1	2	1
Cincinnati	-	-	-	-	-	-	-	-	0	1	0	3.38	2	2.2	2	1
Colorado	1	0	0	0.00	1	1.1	1	0	1	0	0	0.00	1	1.1	1	0
Florida	1	0	0	0.00	2	2.2	1	0	1	0	0	0.00	6	8.2	5	0
Houston	-	-	-	-	-	-	-	-	0	0	0	0.00	1	2.0	1	0
Pittsburgh	-	-	-					- 5	0	0	0	7.71	2	2.1	1	2
San Diego	0	0	0	0.00	2	1.2	0	0	0	0	0	0.00	2	1.2	0	0
San Francisco	0	0	1	3.86	1	2.1	3	1	0	0	1	3.86	1	2.1	3	1
Pre-All Star	2	2	2	1.77	15	20.1	11	4	6	12	2	4.98	72	99.1	98	55
Post-All Star	0	0	1	4.71	18	21.0	17	11	3	7	3	4.50	77	106.0	92	53
As Reliever	2	2	3	3.27	33	41.1	28	15	9	19	5	4.73	149	205.1	190	108
Grass	1	1	1	1.80	13	15.0	6	3	3	9	2	5.23	55	75.2	72	44
Turf	1	1	2	4.10	20	26.1	22	12	6	10	3	4.44	94	129.2	118	64
March/April	-	-	-	-	-	-	-	-	1	3	0	7.40	17	24.1	34	20
May	-	-	-	-	-	-	-	-	1	2	0	4.74	13	19.0	17	10
June	1	1	2	1.17	10	15.1	8	2	2	2	2	1.58	26	40.0	23	7
July	1	1	0	6.35	11	11.1	8	8	3	5	2	5.94	40	47.0	44	31
August	0	0	1	1.88	10	41.1	10	3	1	4	1	4.67	39	52.0	51	27
Sept/Oct	0	0	0	54.00	2	0.1	2	2	1	3	0	5.09	14	23.0	21	13

Signed by the Oakland Athletics as a non-drafted free agent September 29, 1996...Signed by Santiago Villalona.
 Acquired by the Tampa Bay Devil Rays along with cash considerations in exchange for RHP Jim Mecir and LHP Todd Belitz on July 28, 2000.

Year	PCT	G	PO	Α	E	TC	DP
2001	.833	30	4	1	1	6	0
2002	1.000	32	4	8	0	12	0
2003	.941	54	6	10	1	17	0
2004	1.000	33	2	7	0	9	0
Totals	.955	149	30	26	2	44	0

CAREERBY PARK

PARK	W	L	S	ERA	G	IP	В	ER
Ameriquest Field	0	2	0	4.50	5	6.0	6	3
Angel Stadium of Anaheim	0	1	0	9.00	3	5.0	7	5
Bank One Ballpark	0	0	1	0.00	2	2.2	0	0
Comerica Park	0	0	0	9.00	1	1.0	2	1
Dolphins Stadium	1	0	0	0.00	3	3.2	2	0
Fenway Park	2	0	0	0.00	8	15.2	8	0
Metrodome	0	0	0	9.00	5	5.0	5	5
Jacobs Field	0	1	0	3.86	2	2.1	2	1
Kauffman Stadium	0	0	0	9.00	1	1.0	1	1
Minute Maid Park	0	0	0	0.00	1	2.0	1	0
Network Associates Col.	0	2	0	7.20	4	5.0	5	4
Camden Yards	0	2	0	7.36	8	11.0	14	9
PETCO Park	0	0	0	0.00	2	1.2	0	0
Safeco Field	0	0	0	10.80	5	6.2	11	8
Rogers Centre	1	2	1	2.51	9	14.1	9	4
Tropicana Field	5	8	2	4.49	80	110.1	104	55
U.S. Cellular Field	0	0	1	1.93	3	4.2	2	1
Wrigley Field	0	0	0	6.75	1	1.1	2	1
Yankee Stadium	0	1	0	15.00	6	6.0	9	10

"SAVE" RULE

(Adopted on recommendation of the BBWAA)

Rule 10.20 SAVES FOR RELIEF PITCHERS

Credit a Pitcher with a save when he meets all three of the following conditions:

- (I) He is the finishing pitcher in a game won by his club; and
- (2) He is not the winning pitcher; and
- (3) He qualified under one of the following conditions:
 - (a) He enters the game with a lead of no more than three runs and pitches for at least one inning.
 - (b) He enters the game, regardless of the count, with the potential tying run either on base, or at bat, or on deck (that is, the potential tying run is either already on base or is one of the first two batsmen he faces); or
 - (c) He pitches effectively for at least three innings.



Carl

Outfielder

rawford

Carl Demonte Crawford Born:8-5-81

Bats:L Throws:L **Birthplace:**Houston.TX

Ht 6'2" Residence Phoenix. AZ **Acquired:** Selected in the second round (52nd overall) of the

1999 June Free Agent Draft. **Tenure:** 2 years, 72 days

ContractStatusSigned through 2005 SigningScout:Doug Gassaway

X-Ray Report

- Carl was offered a football scholarship to the University of Nebraska to be an option quarterback and a basketball scholarship to UCLA to be a point guard.
- Carl played defense his first two years at Houston's Jefferson Davis High School, but when the starting quarterback was injured at the start of his junior season, Carl moved to QB and the Panthers scored 50 points in his first game. He also averaged 25.0 points per game in basketball at Davis and batted .563 with 29 stolen bases as a senior.
- His brother, Cory, was a senior wide receiver at Sam Houston State this past fall. Sam Houston was the 2004 Southland Conference Champions and advanced to the Division I-AA playoffs finishing with an 11-3 record. Cory hauled in touchdown passes of 68 and 57 yards during this past season.
- Carl grew up just a few minutes from the future site of Houston's Minute Maid Park in what is known as the "Fifth Ward" neighborhood.

CARL, RICKEY RAINES...In 2004, Crawford became the 4th youngest ever to win back-to-back league stolen base titles (AL or NL) behind Tim Raines (1981-82, Expos), Rickey Henderson (1980-81, A's) and Ben Chapman (1931-32, Yankees)...With a club record 59 steals, he had 23 more than anyone else in the AL, the biggest margin in the AL since 1989 when Rickey Henderson had 32 more than Cecil Espy...Was 2nd in the majors behind Milwaukee's Scott Podsednik (70).

Only five players since 1900 have stolen more bases than Carl before the age of 23... And, only 12 players in major league history have stolen more bases than Carl's 123 before their 24th birthday...The Rays are scheduled to play 108 games next season before Carl turns 24.

SEEINGTRIPLE-When he turned 23 on August 5, he already had 32 career triples...In the last 75 years (since 1930), only 3 players had more triples before reaching 23: Arky Vaughan, Pitt, 1932-34 (40), Buddy Lewis, Washington, 1935-39 (38) and Garry Templeton, St. Louis, 1976-78 (33).

2004 Season

- · Named Devil Rays MVP by the Tampa Bay chapter of
- Improved in every offensive category over 2003 and lowered his strikeouts.

MostStolenBases

Before Age 23 since 1900 (Crawford turned 23 on August 5, 2004) Rickey Henderson.....189 Ty Cobb189 Ćesar Cedeno148 Tim Raines147 Sherry Magee134 Carl Crawford......108

Before Age 24 since 1900 (Crawford turns 24 on August 5, 2005) Rickey Henderson.....319 Ty Cobb254 Tim Raines228 Cesar Cedeno205 Sherry Magee184 Eddie Collins166 Delino DeShields144

Jonie Busi	۱	144
Roberto A	Alomar	143
Max Carey		133
Frankie Fri	sch	125
	vford	

Reached 175 hits and 50 steals in his first two seasons...Only six others in major league history have reached those figures in their first two full seasons: Eddie Collins (1909-10), Willie Wilson (1979-80), Tim Raines (1982-83), Mookie Wilson (1982-83), Juan Samuel (1984-85) and Tony Womack (1997-98).

- Led the majors with 19 triples...Youngest player to lead the AL in triples since Cristian Guzman in 2000...Only 5 players have had more triples than Crawford's 19 in the last 55 years...Only 10 players in major league history have had as many triples in a season at a younger age...Included on that list are Stan Musial (1943), Ty Cobb (1908), Shoeless Joe lackson (1912) & Arky Vaughan (1933).
- Only 2 players since 1900 reached his totals for steals (59) and triples (19) in the
- same season:Ty Cobb (1911-12) and Juan Samuel (1984).

 Became the 11th player in American League history to reach 50 steals, 100 runs and 50 extra base hits in the same season...Only 5 players have done it in the last 50 years: Ichiro (2001), Rickey Henderson (1985-86-90), Brady Anderson (1992), Roberto Alomar (1993) and Kenny Lofton (1994-96)...Only 4 players in major league history have reached the same plateaus Crawford reached in hits (185), runs (104), extra base hits (56) and stolen bases (59) in the same season...Those players are Ty Cobb (1901-11-12), Juan Samuel (1984), Benny Kauff (1914) and Ben Chapman (1931).
- Was only the 7th active player to get 50 steals in each of his first two full seasons in the majors.
 The others:Tom Goodwin (1995-96), Roger Cedeno (1999, 01), Luis Castillo (1999-00), Kenny Lofton (1992-93), Marquis Grissom (1991-92) and Tony Womack (1997-98).
- Became the first player since Ichiro in 2001 to get 50+ steals and 50+ extra base hits in the same season...He is the 5th youngest to do it since 1900 behind Ty Cobb (1909), Sherry Magee (1906), Ben Chapman (1931) and Cesar Cedeno (1972).
- Is only the 3rd player in the last 35 years to win back-to-back AL stolen base crowns joining Rickey Henderson and Kenny Lofton.
- Missed a chance for 60 steals- only 6 AL players in the last 20 years have done it- when his season ended on the 2nd to the last day of the season after he jammed his left knee sliding into first base on October 2 at Detroit... MRI revealed only a bruise.
- Has stolen 44 more bases than anyone else in the AL over the past 2 seasons (Crawford -114, Ichiro is next with 70).
- Also has 362 hits the past two seasons, tied with Edgar Renteria for 11th most in the majors over that span.
- Was the toughest to double up in the majors grounding into only 2 in 626 at-bats...Since World War II only 3 players have had as many at-bats and grounded into 2 or fewer double plays: Rafael Furcal with Atlanta in 2003 (664-1), Lou Brock with St. Louis in 1969 (665-2) and 1965 (631-2) and Milwaukee's Bill Bruton in 1955 (636-2)...The last time an American Leaguer had that many at-bats and that few GIDPs was 1938 when six players did it.
- Had 5 triples in a 5-game span, July 15-19.
- His 185 hits are the 2nd highest in one season in club history behind Aubrey Huff's 198 in 2003.
- Had 33 infield hits, tied for 8th in the majors with Colorado's Royce Clayton and Cincinnati's Ryan Freel...His 129 singles were tied with Anaheim's David Eckstein for 4th most in the AL...Had 145 in 2003, 3rd in the AL.
- Had five 4-hit games on the season, most in one season in club history...Had a 13-game hitting streak, July 7-22, matching the longest of his career.

MostTriples,One Sea	ason
T1 Lance Johnson, 1996T1 Willie Wilson, 1985	21
T3 Cristian Guzman, 2000	
T3 George Brett, 1979 T3 Willie Mays, 1957	20
T3 Willie Mays, 1957	20
T6 Garry Templeton, 1979	19
T6 luan Samuel, 1984	19
T6 Ryne Sandberg, 1984	19
T6 Carl Crawford, 2004	19

CRAWFORD continued

- Also set a club-record with 104 runs...Rays were 48-33 when C.C. scored a run, 14-5 when he scored at least 2.
- Scored 47.1% of the time he reached base (104 of 221), 4th best in the AL.
- Swiped 3 bases April 24 @ CHI tying a club record, 3rd time, 2nd for him also Aug. 13, 2003 vs. BAL...18 times in his career he's stolen 2 or more bases in a game, 11 in 2004....Stole 3rd base 9 times, 3rd in the AL behind NY's Derek leter (12) and Anaheim's Chone Figgins (10).
- His 5th inning HR Sep 24 vs.TOR off Josh Towers traveled 451 ft., 2nd-longest HR at the Trop in 2004 (Manny Ramirez-458 feet)...Finished with 11 home runs, more than doubling his total from a year ago...in fact, had just 7 HR in 889 career AB entering season...His HR Aug. 20 vs. KC (off lefty Brian Anderson) was the first of his career off a southpaw (came in his 377th career AB vs. a LH)...Has 4 career leadoff HR, all this season...ties a club record for one season (Gerald Williams in 2000) and one shy of career mark (Randy Winn 5).
- Started 145 games: 116-LF, 25-CF, 4-DH...Didn't make his first error of the season until August 24, game no. 126...Had a string of 133 games without one...In his career he has made only 6 errors in 354 games.
- Led the Rays to their best month ever in June (20-6)...He was 6th in the AL in hitting for the month (.345) and tied for first in the majors in runs scored (club record 25) and tied for 2nd in the majors in hits (40).
- Was also the Rays hottest hitter during their 26-7 run, May 20-June 26 batting .324 (47-145, R-27)...Batted a club-high .388 (21-54, R-14) during the Rays club record 12-game win streak.
- Established a new club record with 7 straight multi-hit games, June 19-26.
- The Houston native was voted by the ML players to his first All-Star Game at Houston's Minute Maid Park...The day of the ASG was honored by Houston Mayor Bill White at City Hall...Went 0-for-2, playing LF...22 year old was the youngest position player on the AL squad...Was the youngest Ray to be selected to an All-Star Game and was the 2nd youngest on the AL All-Star squad behind Anaheim's Frankie Rodriguez.
- Scored the game-winning run in the bottom of the 10th inning vs. Seattle on August 6 in one of the strangest endings in major league history...CC was on third base with one out when Tino Martinez flied out to Raul Ibanez in shallow LF. Crawford bluffed a start at home but returned to third. After Ibanez threw the ball back into the infield, 3B umpire Paul Emmel ruled that shortstop Jose Lopez, in covering third base, attempted to block Crawford's view of Ibanez making the catch. Crawford was awarded home on the obstruction call and Lopez was charged with an error.
- Baseball America named him the best 22-year-old in the majors in their November 7, 2004 edition.
- Was chosen for the Major League All-Star Tour of Japan last fall and batted .346 (9-26), 2nd best
 on the team behind Toronto's Vernon Wells (.407)...Also added one homer and had five stolen
 bases as the All-Stars went 5-3 on the tour.
- For the 2nd consecutive year was the co-winner of the Negro Leagues Baseball Museum James "Cool Papa" Bell Legacy Award... Was co-winner with the Brewers' Scott Podsednik.
- Was named Houston's top active major league player by the Houston BBWAA for 2004.

- In 2003, at 22 years, one month, 23 days, he became the 4th youngest player ever to win a league stolen base crown behind Ty Cobb (20 yrs, 9 mos, 15 days in 1907), Rickey Henderson (21 yrs, 9 months, 10 days in 1980) and Tim Raines (22 yrs, 0 mos, 17 days in 1981).
- Was the 6th youngest to steal 50 bases in a season and the youngest since Montreal's Tim Raines in 1981.

Youngest Players to Steal 50 Basesin a season,All-Time (age at end of season) Cesar Cedeno, Houston, 1972 21 years, 7 months (55 steals) Rickey Henderson, Oakland, 1980 21 years, 9 months (100 steals) Donie Bush, Detroit, 1909 21 years, 11 months (53 steals) Tim Raines, Montreal, 1981 22 years, 0 months (71 steals)

Sherry Magee, Phila, NL, 1906 22 years, 2 months (55 steals)
Carl Crawford, TB, 2003 22 years, 2 months (55 steals)

- Broke the Rays stolen bases record on August 3, the Rays' 109th game...Broke the mark of 31 set by Jason Tyner in 2001...Stole club record 19 straight bases, July 12- August 19.
- Stole 3rd base a club record 9 times, 2nd in the AL behind Ichiro (12)...Stole 2 or more bases 8 times.
- Started 143 games: 131 in LF and 12 in CF...His 331 total chances in LF and his .991 fielding percentage were 2nd best among AL leftfielders behind Anaheim's Garret Anderson (341 and .997).
- Finished with a club record 58 multi-hit games, 7th in the AL...His 145 singles were 3rd in the AL as were his 39 infield hits, both club records.
- Hit the 17th Opening Day "walk-off" home run in major league history on March 31 when he
 hit a 2-out, 3-run, 9th inning homer off Boston's Chad Fox giving the Rays a 6-4 win...He was
 the 8th American Leaguer to do it...Also hit a 3-run "walk-off" HR off Chicago closer Billy
 Koch that gave the Rays a 4-3 come-from-behind win July 4...It was the first "walk-off" HR ever
 hit on July 4th according to SABR's David Vincent.
- CC and Rocco Baldelli were the first 21-year-olds to start in the same outfield on Opening Day since the 1972 Phillies started Greg Luzinski (21) and Mike Anderson (20)...He and Rocco combined for 361 hits...The last time teammates that young combined for as many hits was in 1940 when Boston's Ted Williams (21) and Bobby Doerr (22) combined for 366...The two finished 1st (Crawford-55) and 7th (Baldelli-27) in the AL in stolen bases...It is the first time teammates that young have finished in the top 10 in stolen bases and the first time teammates that young have each stolen 25 bases.
- In a poll conducted by Baseball America, AL managers selected Crawford and Baldelli as the 2nd and 3rd fastest base runners in the league, respectively, behind Ichiro.
- Named Rays **2002** Most Outstanding Rookie by the Tampa Bay chapter of BBWAA as well as International League Rookie of the Year at AAA Durham.
- Was promoted from Durham on July 20 and started 63 of the Rays' final 67 games, all from leftfield.
- Made his major league debut July 20 @ Toronto and singled home a pair of runs off Brian Bowles in his 3rd AB.
- Had 5 triples in his first 83 big league at-bats...is the first player to record 5 triples in his first 21 games since Jeff Stone did it in 16 games in 1984-85 for Philly.
- Was leading all of minor league baseball with 9 triples before his recall.
- Hit his first 2 major league home runs, both off Kansas City's Shawn Sedlacek Aug. 10 at Kauffman Stadium and Aug. 16 at Tropicana Field.
- Named Most Exciting Player in the International League by Baseball America.
- Named to the MLB Futures' All-Star Game July 7, went 0-for-3...also named to the AAA All-Star Game in Oklahoma City...Named to Sports Ticker All-Prospect Team along with Rocco Baldelli.
- In **2001** was leading the Arizona Fall League with a .387 avg. (27/70) before leaving to join Team USA in the 2001 World Cup in Chinese Taipei.
- Was the youngest member (20 years, 2 mos.) of the silver-medal winning USA Baseball World Cup team...started 8 of 10 games, batting .219 (7/32) with a triple and 4 RBI.

CRAWFORD continued

- In 2000 led the South Atlantic League in hits (170) and stolen bases (55) and was named to the postseason SAL All-Star team in his first full professional season.
- Belted his first career home run, a grand slam, May 28 in an 11-5 win at Columbus...Went homerless his first 108 pro games (462 AB).
- Was selected to the Howe Sportsdata All-Teen Team along with teammate Josh Hamilton.

Year	Club	AVG	G	AB	R	Н	2B	3B	HR	RBI	SH	SF	HBP	ВВ	IBB	SO	SB	CS	GDP	SLG	OBP	E
1999	Princeton	.319	60	260	62	83	14	4	0	25	1	3	1	13	0	47	17	4	5	.404	.350	8
2000	Charleston	.301	135	564	99	170	21	11	6	57	9	1	3	32	1	102	55	9	1	.410	.342	8
2001	Orlando	.274	132	537	64	147	24	3	4	51	6	2	4	36	2	90	36	20	3	.352	.323	6
2002	Durham	.297	85	353	59	105	17	9	7	52	4	4	2	20	5	69	26	8	5	.456	.335	1
	TAMPA BAY	.259	63	259	23	67	11	6	2	30	6	1	3	9	0	41	9	5	0	.371	.290	1
2003	TAMPA BAY	.281	151	630	80	177	18	9	5	54	1	3	1	26	4	102	55	10	5	.362	.309	3
2004	TAMPA BAY	.296	152	626	104	185	26	19	11	55	4	6	1	35	2	89	59	15	2	.450	.331	2
Minor I	League Totals	.295	412	1714	284	505	76	27	17	185	20	10	10	101	8	308	134	41	14	.400	.336	23
Major L	League Totals	.283	366	1515	207	429	55	34	18	139	11	10	5	70	6	224	123	30	7	.400	.315	6

1-Selected by the Tampa Bay Devil Rays in the second round (52nd overall) of the 1999 June Free Agent Draft...signed by Doug Gassaway

Career Bests


Hits:4, 6x-last 7/2/04 @ FLA; HittingStreak: 13G, 2x-last 7/7-7/22/04; RBI: 3, 9x-last 8/19/04 vs. Anaheim; Runs:3, 7x-last 6/28/04 vs. TOR; HR: 1, 18x-last 9/24/04 vs. Toronto; Grand Slams: None; Walks:3, 5/22/03 @ Texas; Strikeouts:4, 7/23/04 @ Texas; *StolenBases:3, 2x-last 4/24/04 @ Chicago (AL)

		20	04			CA	REE	R			
	Avg	AB	Н	HR	RBI		Avg	AB	Н	HR	RBI
Total	.296	626	185	11	55		.283	1515	429	18	139
Home	.326	304	99	6	33	- 1	.318	720	229	12	84
Away	.267	322	86	5	22		.252	795	200	6	55
Anaheim	.240	25	6	1	3		.208	72	15	1	7
Baltimore	.214	70	15	0	7	- 1	.286	182	52	1	13
Boston	.321	81	26	1	4	- 1	.287	209	60	2	17
Chicago (AL)	.400	25	10	1	1	- 1	.311	74	23	2	8
Cleveland	.182	22	4	0	0	- 1	.244	78	19	0	2
Detroit	.182	11	2	0	1	- 1	.258	31	8	0	2
Kansas City	.286	35	10	1	4	- 1	.291	86	25	3	11
Minnesota	.278	36	10	1	2	- 1	.268	56	15	1	3
New York (AL)	.303	66	20	0	5		.268	179	48	0	13
Oakland	.344	32	11	1	5		.343	70	24	1	9
Seattle	.379	29	11	1	1	- 1	.324	68	22	2	3
Texas	.211	38	8	0	2	- 1	.226	84	19	0	8
Toronto	.295	78	23	3	7		.290	193	56	4	24
Arizona	.333	12	4	0	1		.333	12	4	0	1
Atlanta	-	-	-	-	-	- 1	.333	9	3	0	0
Chicago (NL)	-	-	-	-	-	- 1	.333	12	4	0	4
Cincinnati	-	-	-	-	-	- 1	.333	12	4	0	1
Colorado	.429	14	6	0	3	- 1	.429	14	6	0	3
Florida	.400	25	10	1	7	- 1	.314	35	11	1	7
Houston	-	-	-	-	-	- 1	.125	8	1	0	0
Pittsburgh	-	-	-	-	-	- 1	.250	4	1	0	1
San Diego	.467	15	7	0	2	- 1	.467	15	7	0	2
San Francisco	.167	12	2	0	0		.167	12	2	0	0
Pre-All Star	.304	362	110	4	34		.286	702	201	6	64
Post-All Star	.284	264	75	7	21		.280	813	228	12	75
vs. Left	.295	146	43	1	11		.265	385	102	1	30
vs. Right	.295	480	142	10	44		.289	1130	327	17	109
						-					
Grass	.262	256	67	2	16		.248	652	162	3	42
Turf	.319	370	118	9	39		.309	863	267	15	97
As PH	.000	4	0	0	0		.000	8	0	0	0
As DH	.211	19	4	0	4		.174	23	4	0	4
March/April	.306	85	26	1	5		.274	212	58	2	11
May .	.290	107	31	0	8		.279	190	53	0	16
June	.345	116	40	2	16	- 1	.303	195	59	2	24
July	.279	122	34	2	11		.309	265	82	3	30
August	.252	107	27	3	6		.266	350	93	6	25
Sept/Oct	.303	89	27	3	9	- 1	.277	303	84	5	33

Year	Position	PCT	G	PO	Α	E	TC	DP
2002	LF	.994	63	160	5	1	166	1
2003	CF	1.000	13	34	0	0	34	0
	LF	.991	137	318	10	3	331	1
2004	CF	.987	30	76	0	1	77	0
	LF	.996	122	274	5	1	280	1
Totals	CF	.991	43	110	0	1	111	0
	LF	.994	322	752	20	5	777	3

CAREERBY PARK

PARK	AVG	AB	Н	HR	RBI
Ameriquest Field	.212	52	11	0	5
Angel Stadium of Anaheim	.243	37	9	0	2
Bank One Ballpark	.333	12	4	0	1
Comerica Park	.154	13	2	0	1
Dolphins Stadium	.292	24	7	1	3
Fenway Park	.214	112	24	1	10
Metrodome	.231	39	9	1	1
Jacobs Field	.244	41	10	0	2
Kauffman Stadium	.350	40	14	1	5
Minute Maid Park	.125	8	1	0	0
Network Associates Col.	.257	35	9	0	0
Camden Yards	.202	99	20	0	3
PETCO Park	.467	15	7	0	2
Safeco Field	.250	36	9	0	1
Rogers Centre	.279	104	29	2	12
Tropicana Field	.321	711	228	12	84
U.S. Cellular Field	.351	37	13	0	0
Wrigley Field	.333	12	4	0	4
Yankee Stadium	.228	79	18	0	3



lose

Right-Hande Pitcher

Diaz

Joselo Soriano Diaz **Born:**4-13-80

Bats:R **Throws:**R **HT:** 6'0" **WT:** 225

Birthplace:San Pedro de Macoris, DR ResidenceSan Pedro de Macoris. DR

Acquired: From NY Mets along with LHP Scott Kazmir in exchange for RHPVictor Zambrano and RHP Bartolome Fortunato on July 30, 2004

Tenure: 0

ContractStatusSigned through 2005

Signing Scout: Pablo Peguero

76

2004 Season

- Was acquired by the Rays along with LHP Scott Kazmir from the New York Mets in exchange for RHP Victor Zambrano and RHP Bartolome Fortunato on July 30.
- Assigned to Montgomery (AA)...Appeared in 7 games, 6 starts, for the Biscuits after being dealt: I-3, 5.40 ERA (IP-30.0, ER-18).
- Lone win came Aug. 22 vs. West Tenn (Cubs)...Struck out a career-high 12 over 6 innings in the 5-2 victory (3-H, 3-BB).
- Opponents hit at a .245 clip (26-106) against Diaz with the Biscuits, had held the opposition to a career .187 batting average (133-711) before joining the Rays organization.
- Allowed 4 HR in 30.0 innings with Montgomery...Combined to allow 7 homers in 2004 (113.1 IP), had given up just 3 home runs in his previous 126.1 IP entering this year.

- Began the season with Double-A Binghamton in the Mets organization...Was 4-7 with a 5.18 ERA striking out 90 in 83.1 IP before the trade.
- Appeared in 21 games, making 19 starts...held opponents to a .208 average but walked 4 or more batters in 12 of those starts.
- Was credited with his first career complete game in a rain-shortened contest June 28 against Akron (Indians)...surrendered just 1 hit and 1 run in 5.0 innings (2-BB, 6-SO) in the loss.
- Allowed 21 ER over his next 17.1 IP (5 G, 3 GS) July 2-29, a 10.30 ERA over his final month before being traded.
- Suffered his worst career outing, May 2 vs. New Hampshire (Blue Jays) exiting after just 1.1 IP (career-low) and allowing a career-high 8 runs (4-H, 6-BB, 1-HR, 1-SO).
- Had allowed just I ER over his first 4 starts (17.1 IP) with the Mets of the Eastern League.

Career Highlights

- Pitched for three different teams in 2003, Vero Beach (A), Jacksonville (AA) and St. Lucie (A)... Was traded from the Dodgers to the Mets along with INF Victor Diaz and RHP Kole Strayhorn in exchange for OF Jeromy Burnitz on July 14.
- Combined to go 8-4 with two saves and a 3.07 ERA (IP-99.2, ER-34) in 31 games (13 starts) with 117 strikeouts and a Florida State League-high 76 walks...Held opponents to a .175 (60-for-342) batting average.
- Surrendered just 2 ER in his first 6 appearances (8.0 IP) with the St. Lucie Mets...Threw 3.0 scoreless innings of relief in postseason play for the FSL champions.
- Struck out 69 batters and allowed just 39 hits in 61.2 innings for Los Angeles' Vero Beach club (5-2, 3.50 ERA)...Promoted to Jacksonville where he allowed only 5 hits, 3 walks and 1 unearned run with 7 strikeouts in 5 games (7.2 IP) before being dealt.
- Converted from catcher to full-time pitcher in **2002**.
- Began the season with Vero Beach...Made 3 starts behind the plate (June 9-11) before landing on the disabled list June 12 with right patella tendinitis.
- Activated off DL June 22 and joined South Georgia (A) where he took to the mound...Appeared in 19 games with the Waves going 3-1 with a save and a 4.21 ERA (25.2-IP, 12-ER)...Opponents hit just .163 (14-86).
- Did not allow a hit in his first 4 appearances (4.2 IP).
- Split the **200** season between Wilmington (A) of the Carolina League and Great Falls (A) of the Pioneer League.
- Led all Pioneer League catchers for the second consecutive year in putouts (359) and assists (52)...Also saw action at first and third base...Threw out 45 percent of attempted base stealers.
- Made his professional pitching debut with Great Falls Sept. I at Billings...Hurled a scoreless inning with 2 K's.
- Named a **2000** Pioneer League All-Star after leading the league's catchers in putouts (479) and assists (62).
- Missed the entire **1999** season with a fracture of the first metacarpal of his right index finger during extended spring training.

Personal/Misc

· Is married. Alexandra.

Year	Club	AVG	G	AB	R	Н	2B	3B	HR	RBI	SH	SF	ΗВ	ВВ	IBB	SO	SB	CS	GDP	SLG	OBP	Е
1997	Dodgers-DSL	.147	30	95	12	14	1	0	1	5	1	1	2	6	0	30	3	2	3	.189	.212	-
1998	Dodgers-DSL	.209	51	163	24	34	6	0	1	27	0	2	7	15	0	34	4	3	7	.264	.299	-
1999	•							D	id No	t Play	- Inju	red										
2000	Great Falls	.219	57	210	29	46	9	1	7	31	3	1	4	18	0	52	2	2	4	.371	.292	15
2001	Wilmington	.175	23	80	7	14	4	0	2	5	2	0	0	4	0	31	1	0	1	.300	.214	2
	Great Falls	.189	48	159	18	30	8	0	3	17	0	2	7	15	0	38	2	1	3	.296	.284	9
2002	Vero Beach	.200	3	10	3	2	0	0	1	3	0	0	1	1	0	3	0	0	0	.500	.333	0
Minor L	eague Totals	.195	212	717	93	140	28	1	15	88	6	6	21	59	0	188	12	8	18	.300	.274	28

YR	CLUB	W - L	ERA	G	GS	CG	SHO	SV	IP	Н	R	ER	HR	НВ	ВВ	IB	SO	WP	BK
2001	Great Falls	0 - 0	0.00	1	0	0	0	0	1.0	0	0	0	0	1	0	0	2	0	1
2002	South Georgia	3 - 1	4.21	19	0	0	0	1	25.2	14	12	12	1	8	25	0	33	4	0
2003	Vero Beach	5 - 2	3.50	15	11	0	0	1	61.2	39	25	24	2	5	48	1	69	4	4
	Jacksonville	1 - 0	0.00	5	0	0	0	0	7.2	5	1	0	0	0	3	0	7	1	0
	St. Lucie	2 - 2	2.97	11	2	0	0	1	30.1	16	12	10	0	5	25	0	41	5	2
2004	Binghamton	4 - 7	5.18	21	19	1	0	0	83.1	59	53	48	3	12	70	0	90	5	2
	Montgomery	1 - 3	5.40	7	6	0	0	0	30.0	26	19	18	4	7	27	0	37	3	0
Minor	League Totals	16 - 15	4.21	79	38	1	0	3	239.2	159	122	112	10	38	198	1	279	22	9

¹⁻Signed by the Los Angeles Dodgers as a non-drafted free agent, Aug. 24, 1996...Signed by Pablo Peguero.

³⁻Acquired by the Tampa Bay Devil Rays, along with minor league lefthanded pitcher Scott Kazmir, in exchange for righthanded pitcher Victor Zambrano and minor league righthanded pitcher Bartolome Fortunato, July 30, 2004.



Casey Left-HandedPitcher Fossum

Casey Paul Fossum Born: 1-9-78

Bats:S Throws:L HT: 6'1" WT: 160
Birthplace:Cherry Hill, NJ ResidenceFrisco, TX

Acquired: Acquired from the Arizona Diamondbacks in exchange for OF Jose Cruz, Jr. and cash considerations on Feb. 6, 2005

Tenure: 3 years, 4 days

ContractStatusSigned through 2005 with

a mutual option for 2006 **Signing Scout:** Jim Robinson

22

X-Ray Report

■ Casey was acquired by the Rays on Super Bowl Sunday. That afternoon he was actually in the Tampa Bay area awaiting his arbitration hearing scheduled for the following morning at a downtown Tampa hotel. Following the deal and an interview with local reporters, he agreed to a one-year deal, plus an option, about two hours before kickoff.

2004 Season

- For the first time in his big league career Casey was used exclusively as a starter, finishing third
 on the Diamondbacks staff in starts (27), innings pitched (142.0) and strikeouts (117), despite
 missing the first 5 1/2 weeks to recover from surgery from the previous September...he went
 4-15, with his loss total tied for second in the National League, while surrendering 31 home
 runs, tied for the sixth most.
- Arizona only scored 86 runs in his 27 starts, a 3.19 per game avg.
- His year began with 5 minor league rehab starts between El Paso (AA) and Tucson (AAA), allowing only 2 earned runs over a total of 19.1 innings, with opponents hitting at a .204 clip (11-for-54).
- He returned to a Major League mound on May 14 vs. Montreal, almost 8 months to the day of having left shoulder surgery, working 5.0 innings of a no decision, a contest the Expos won, 4-3.
- After 4 straight losses, he tossed 6.0 shutout innings at Baltimore on June 10 for his first triumph as a Diamondback, 3-0, allowing 5 hits with 5 K's...Fossum notched his first career win
 vs. a National League opponent on July 1, defeating the Padres, 7-5, allowing 3 runs in 6.0 inning.
- On July 23 against Colorado, he carried a no-hitter into the seventh inning, only to allow a pair
 of home runs and lost an 8-2 decision...on August 18, he notched his first win in almost 7
 weeks, prevailing 6-3 over the Pirates, sparking a brief 2-game win streak.
- Following a no decision at Pittsburgh on August 23 in which he picked up his first big league hit,

²⁻Acquired by the New York Mets, along with minor league infielder Victor Diaz and minor league righthanded pitcher Kole Strayhorn, in axchange for outfielder Jeromy Burnitz and cash, July 14, 2003.

FOSSUM continued

Casey beat the Reds 6-3, on August 28...he was outstanding at Coors Field on September 23, achieving something no pitcher in the majors accomplished during the year, tossing 6.0 shutout innings and striking out 9 in the rarified air of Coors Field...unfortunately, the only man he faced in the seventh inning reached on a walk and scored the game-tying run after Fossum's departure as the D'Backs eventually lost a 2-1 decision in 10 innings...no pitcher from Colorado or any visiting club threw at least 6.0 shutout frames in Denver this year while fanning at least 9.

• He opened his career 0-for-26 at the plate, but was 4-for-16 over his final 8 starts.

- Casey opened the **2003** season in Boston's starting rotation for the first time in his career, but battled injury problems in splitting the season between the Red Sox, the disabled list and minor league stints with Portland (AA) and Pawtucket (AAA).
- Casey's year began by going 4-4 with a 5.76 ERA in 12 starts for the Red Sox through June 7...he was placed on the 15-day D.L. on June 8 with tendinitis in his left shoulder...after a rehab appearance at Portland and 3 more with Pawtucket, Fossum was activated by the Red Sox on July 17...he went 1-0 with a save and a 3.86 ERA in 3 relief appearances, earning a rescue with a 4-inning stint in Boston's 14-5 win on July 21 vs. Detroit.
- He was optioned to Pawtucket on July 28 and made 2 starts for the PawSox, posting a win and
 a 2.00 ERA...he was recalled August 8 to start the second game of a doubleheader that day
 against the Orioles, suffering a loss to Baltimore allowing 4 earned runs in 5.1 innings...Fossum
 made only 3 more appearances the remainder of the year before being shut down due to a
 recurrence of tendinitis in his pitching shoulder.
- He registered a season-high 8 strikeouts in his 2003 debut in a 14-5 win April 3 at Tampa Bay...he followed by fanning 7 in his second outing, on April 9 at Toronto, but did not record more than 5 strikeouts in any other appearance.
- Casey made his first Major League Opening Day roster in **2002**...he allowed one run in just two of his first 16 relief appearances, going 2-0 with a 1.17 ERA in that span.
- He was optioned to Pawtucket on June 25, where he went 0-3 with a 3.96 ERA in 5 games (3 starts) before being recalled back to Boston on July 24...he worked 7.0 innings of relief that night against Tampa Bay, the longest relief outing by a Red Sox pitcher since Tom Bolton went 7.1 frames on July 1, 1990...Casey also fanned 9 in that outing, the most K's by a Boston reliever since Diego Segui had 12 K over 7.2 innings on September 22, 1974, vs. Baltimore...the 9 relief K's by Fossum were the most in the majors since Randy Johnson struck out 16 Padres on July 18, 2001, in Qualcomm Stadium...Casey struck out a career-high 10 in a no decision vs. Cleveland on September 18.
- Called up from Trenton (AA) on July 27, 2001 the first Red Sox hurler to make the jump from AA since Jim Ho Cho in 1998...Casey made his Major League debut with 1.0 inning of work on July 28 vs. the White Sox...he was optioned back to Trenton on August 1, but recalled just 2 days later...he recorded his first Major League win on August 6 against Texas, tossing 2.0 shutout innings in a 10-7 triumph...his first Major League start was on August 18 vs. Baltimore, the first time a southpaw started for the Red Sox since Pete Schourek on September 10, 2000...Casey earned his first win as a starter on September 2 vs. Detroit, allowing 2 earned runs over 5.0 innings.
- ■Spent the entire 2000 season with Sarasota (A), leading all Class A pitchers with 3 shutouts...included was a no-hitter on August 7 vs. Clearwater, fanning 16 en route to a 2-0 win... he led all Red Sox minor league pitchers with 143 strikeouts...he was named the organization's Minor League Pitcher-of-the-Month in August, going 3-1 with a 1.54 ERA...his no-no also earned him Pitcher-of-the-Week honors for August 7-13... Casey was voted Sarasota's Pitcher of the Year...Fossum made 5 starts for Lowell in 1999 (Short-season A) with opponents hitting only .122 (6-for-49).

Personal/Misc

- · He and his wife, Kim, have a daughter, Ava, and son, Aidan, and make their home in Frisco, TX.
- Casey was a graduate of Midway High School in Waco,TX, then attended Texas A&M University, leading the Aggies to the 1999 College World Series in Omaha, NE...he earned All-Big 12 honors in both 1998 and 1999, highlighted by a 12-7 record and 3.64 ERA during his junior campaign, establishing a single-season school mark with 162 strikeouts...Fossum won the C.E."Pat" Olsen Outstanding Pitcher Award in '99 and was a second team All-American in 1998.
- He was Boston's third pick in the first round (48th overall) in the 1999 June draft, a selection
 the Red Sox received for Arizona's free agent signing of Greg Swindell...Casey was originally
 drafted by the Diamondbacks in the seventh round of the 1996 draft, but elected to attend
 Texas A&M.

YR	CLUB	W - L	ERA	G	GS	CG	SHO	sv	IP	Н	R	ER	HR	НВ	ВВ	IB	SO	WP	ВК
1999	Lowell	0 - 1	1.26	5	5	0	0	0	14.1	6	2	2	1	2	5	0	16	0	4
2000	Sarasota	9 - 10	3.44	27	27	3	3	0	149.1	147	71	57	7	7	36	0	143	3	0
2001	Trenton	3 - 7	2.83	20	20	0	0	0	117.2	102	47	37	5	12	28	0	130	2	0
	BOSTON	3 - 2	4.87	13	7	0	0	0	44.1	44	26	24	4	6	20	1	26	1	1
2002	BOSTON	5 - 4	3.46	43	12	0	0	1	106.2	113	56	41	12	4	30	0	101	3	0
	Pawtucket	0 - 3	3.96	5	3	1	0	0	25.0	34	15	11	1	3	6	0	28	2	0
2003	BOSTON	6 - 5	5.47	19	14	0	0	1	79.0	82	55	48	9	4	34	0	63	4	0
	Portland	0 - 1	6.75	3	2	0	0	0	4.0	5	3	3	1	1	3	0	7	0	0
	Pawtucket	1 - 0	3.46	5	4	0	0	1	13.0	11	5	5	1	1	5	0	14	0	0
2004	El Paso	0 - 0	2.08	2	2	0	0	0	4.1	3	1	1	0	0	3	0	5	0	0
	Tucson	2 - 0	0.60	3	3	0	0	0	15.0	11	2	1	0	0	3	0	16	2	0
	ARIZONA	4 - 15	6.65	27	27	0	0	0	142.0	171	111	105	31	10	63	5	117	4	2
Minor	League Totals	15 - 22	3.07	70	66	4	3	1	342.2	319	146	117	16	26	89	0	359	9	4
Ameri	can League Totals	14 - 11	4.42	75	33	0	0	2	230.0	239	137	113	25	14	84	1	190	8	1
Nation	nal League Totals	4 - 15	6.65	27	27	0	0	0	142.0	171	111	105	31	10	63	5	117	4	2
Major	League Totals	18 - 26	5.27	102	60	0	0	2	372.0	410	248	218	56	24	147	6	307	12	3

¹⁻Selected by the Boston Red Sox as a sandwich pick between the 1st and 2nd rounds of the 1999 First-Year Player Draft...signed by Jim Robinson.

Career Bests

Longest Outing: 7.1 IP, 7/23/04 vs. Colorado; Longest ReliefOuting: 7.0 IP, 7/24/02 vs. Tampa Bay; Strileouts (starter): 10, 9/18/02 vs. Cleveland; Strileouts (reliever): 9, 7/24/02 vs. Tampa Bay; Walks: 5, 3x-last 8/3/04 vs. Florida; Win Streak: 3G, 4/25-5/15/03; Loss Streak: 6G, 7/6-8/13/04; HR Allowed: 3, 6/16/04 vs. New York (AL)

				20	04							CA	RE	ER		
	W	L	Sv	ERA	G	IP	Н	ER	W	L	S۷	ERA	G	IP	Н	ER
Total	4	15	0	6.65	27	142.0	171	105	18	26	2	5.27	102	372.0	410	218
Home	2	6	0	7.03	12	65.1	72	51	9	12	1	5.40	52	196.2	205	118
Away	2	9	0	6.34	15	76.2	99	54	9	14	1	5.13	50	175.1	205	100
Anaheim	-	-	-	-	-	-	-	-	1	0	0	2.79	4	19.1	20	6
Baltimore	1	0	0	0.00	1	6.0	5	0	3	2	0	3.38	9	32.0	31	12
Chicago (AL)	-	-	-	-	-	-	-	-	1	0	0	2.57	2	7.0	7	2
Cleveland	-	-	-	-	-	-	-	-	0	2	0	47.79	4	20.2	24	11
Detroit	0	0	0	3.86	1	4.2	6	2	1	0	1	4.50	5	16.0	15	8
Kansas City	-	-	-	-	-	-	-	-	1	0	0	4.63	5	11.2	10	6
Minnesota	-	-	-	-	-	-	-	-	0	0	0	6.35	1	5.2	8	4
New York (AL)	0	1	0	11.57	1	4.2	9	6	2	3	0	6.04	12	28.1	36	19
Oakland	-	-	-	-	-	-	-	-	1	0	0	6.55	5	11.0	15	8
Seattle	-	-	-	-	-	-	-	-	0	1	0	0.00	4	8.2	9	0
Tampa Bay	-	-	-	-	-	-	-	-	2	1	0	5.16	8	29.2	37	17
Texas	-	-	-	-	-	-	-	-	2	0	0	2.37	4	19.0	18	5
Toronto	-	-	-	-	-	-	-	-	1	2	1	6.59	7	27.1	23	20
Arizona	-	-	-	-	-	-	-	-	0	0	0	0.00	1	1.1	2	0
Atlanta	0	2	0	17.18	2	7.1	15	14	0	2	0	15.12	3	8.1	15	14
Cincinnati	1	0	0	3.00	1	6.0	3	2	1	0	0	3.00	1	6.0	3	2

²⁻Traded to the Arizona Diamondbacks with righthanded pitcher Brandon Lyon, lefthanded pitcher Jorge de la Rosa and a player-to-be-named (Michael Goss) in exchange for righthanded pitcher Curt Schilling, November 28, 2003.

³⁻Acquired by the Tampa Bay Devil Rays in exchange for OF Jose Cruz, Jr. and cash considerations on February 6, 2005.

				20	0.4) E	-D		
				ZU	04							CAF	(E	EK		
	W	L	Sv	ERA	G	IP	Н	ER	٧	/ L	Sv	ERA	G	IP	Н	ER
Colorado	0	2	0	5.71	3	17.1	17	11	0	3	0	7.00	5	18.0	18	14
Florida	0	0	0	4.26	1	6.1	7	3	0	0	0	4.26	1	6.1	7	3
Houston	0	1	0	13.50	1	4.0	9	2	(1	0	13.50	1	4.0	9	6
Los Angeles	0	3	0	5.88	6	33.2	41	22	(3	0	5.35	8	37.0	42	22
Milwaukee	0	1	0	6.75	1	4.0	5	3	(1	0	5.40	2	5.0	6	3
Montreal	0	0	0	5.40	1	5.0	5	3	0	0	0	5.40	1	5.0	5	3
New York (NL)	0	1	0	27.00	1	2.2	5	8	(1	0	27.00	1	2.2	5	8
Pittsburgh	1	0	0	4.85	2	13.0	15	7	1	0	0	4.85	2	13.0	15	7
St. Louis	0	1	0	4.50	1	6.0	6	3	(1	0	4.50	1	6.0	6	3
San Diego	1	1	0	3.75	2	12.0	10	5	1	1	0	3.29	3	13.2	11	5
San Francisco	0	2	0	9.64	2	9.1	13	10	(2	0	9.64	2	9.1	13	10
Pre-All Star	2	8	0	6.27	12	60.1	81	42	8	13	1	5.36	54	152.2	173	91
Post-All Star	2	7	0	6.94	15	81.2	90	63	1	13	1	5.21	48	219.1	237	127
As Starter	4	15	0	6.65	27	142.0	171	105	1-	1 25	0	5.69	60	313.1	359	198
As Reliever	-	-	-	-	-	-	-	-	4	- 1	2	3.07	42	58.2	51	20
Grass	4	15	0	6.65	27	142.0	171	105	1	3 23	1	5.02	95	349.2	381	195
Turf	-	-	-	-	-	-	-	-	2	3	1	9.27	7	22.1	29	23
March/April	-	-	-	-	-	-	-	-	3	- 1	0	3.43	14	39.1	33	15
May	0	3	0	6.52	4	19.1	28	14	3	6	1	6.45	21	60.0	77	43
June	1	3	0	5.33	5	25.1	34	15	1	4	0	4.78	16	37.2	44	20
July	1	4	0	7.49	6	33.2	36	28	2	4	1	5.82	13	55.2	56	36
August	2	2	0	8.33	6	31.1	38	29	4	6	0	5.28	21	93.2	108	55
Sept/Oct	0	3	0	5.29	6	32.1	35	19	5	5	0	5.15	17	85.2	92	49

YEAR	PCT	G	PO	Α	E	TC	DP
2001	1.000	13	3	1	0	4	0
2002	1.000	43	8	5	0	13	2
2003	1.000	19	1	8	0	9	0
2004	1.000	27	4	20	0	24	1
Totals	1.000	102	16	34	0	50	3

CAREERBY PARK

PARK	w	L	s	ERA	G	IP	Н	ER
Ameriquest Field	0	0	0	1.50	1	6.0	5	1
Angel Stadium of Anaheim	1	0	0	2.95	3	18.1	19	6
Bank One Ballpark	2	6	0	7.03	12	65.1	72	51
Busch Stadium	0	1	0	4.50	1	6.0	6	3
Comerica Park	0	0	0	5.14	3	7.0	8	4
Coors Field	0	0	0	1.50	1	6.0	7	1
Dodger Stadium	0	2	0	5.12	5	19.1	25	11
Fenway Park	7	6	1	4.59	40	131.1	133	67
Great American Ball Park	1	0	0	3.00	1	6.0	3	2
Jacobs Field	0	1	0	3.18	1	5.2	5	2
Kauffman Stadium	1	0	0	4.50	2	8.0	8	4
Miller Park	0	0	0	0.00	1	1.0	1	0
Minute Maid Park	0	1	0	13.50	1	4.0	9	6
Network Associates Col.	0	0	0	4.76	4	5.2	7	3
Camden Yards	2	0	0	0.90	4	10.0	9	1
PETCO Park	0	1	0	3.00	1	6.0	6	2
PNC Park	0	0	0	6.00	1	6.0	8	4
Qualcomm Stadium	0	0	0	0.00	1	1.2	1	0
Rogers Centre	0	2	1	10.22	3	12.1	13	14
SBC Park	0	2	0	9.64	2	9.1	13	10
Safeco Field	0	1	0	0.00	2	6.0	8	0
Shea Stadium	0	1	0	27.00	1	2.2	5	8
Tropicana Field	2	1	0	8.10	4	10.0	16	9
Turner Field	0	1	0	9.00	2	5.0	7	5
U.S. Cellular Field	1	0	0	3.00	1	6.0	6	2
Yankee Stadium	1	0	0	2.45	4	7.1	10	2

CAREER BATTING RECORD

Year	Team	AVG	G	AB	R	Н	2B	3B	HR	RBI S	SH	SF	HBP	ВВ	IBB	SO	SB	CS (GDP	SLG	OBP	
2004	ARIZONA	.095	29	42	3	4	0	0	0	0	3	0	0	1	0	16	0	0	1	.095	.116	



Angel Right-Handeditcher

Garcia

Angel M. Garcia Born: 10-28-83

Bats: R Throws: R HT: 6'7"

Bats:R Throws:R HT: 6'7" WT: 220
Birthplace:Rio Piedras, PR Residence:Dorado, PR

Acquired: From the Arizona Diamondbacks in exchange for cash considerations on Dec. 13, 2004...was the first player selected, by Arizona, in the Rule 5 Draft earlier that day.

Tenure: 0

ContractStatusSigned through 2005

SigningScout: Hector Otero

54

RULE 5 - Angel is the 11th Rule 5 player in club history, 7th pitcher.

Career Highlights

• Has pitched parts of four seasons in the Twins organization and has gone 8-8 with a 3.57 ERA in 42 games, 24 starts...he has struck out 146 batters in 126 innings, an average of 10.4 strike-outs per 9 innings...he underwent "Tommy John" surgery in September, 2003...in 2004 he appeared in 11 games, two starts, with the GCLTwins (R) and the Swing of the Quad Cities (A) going 2-0 with a 3.50 ERA (18-IP, 7-ER)...made his first appearance of the season on July 6...pitched for Manati of the Puerto Rican Winter League following the season and went 1-1 with a 3.50 ERA in 12 relief appearances (18-IP, 11-H, 9-R, 7-ER, 14-BB, 15-SO)...Held opponents to a .180 opp. avg.

Personal/Misc

 Is a 2001 graduate of Nicolas Sevilla High School in Dorado, Puerto Rico...member of College Scholarship Plan.

YR	CLUB	W - L	ERA	G	GS	CG	SHO	SV	IP	Н	R	ER	HR	НВ	ВВ	IB	SO	WP	ВК
2001	GCL Twins	0 - 3	5.60	9	6	0	0	0	17.2	20	15	11	0	0	12	0	22	2	1
2002	GCL Twins	4 - 4	3.40	13	7	0	0	0	53.0	41	24	20	0	7	31	0	63	4	0
2003	Elizabethton	2 - 1	2.89	9	9	0	0	0	37.1	37	18	12	5	1	18	0	44	2	0
2004	GCL Twins	0 - 0	0.00	6	1	0	0	0	8.0	6	2	0	0	0	3	0	9	1	0
	Quad City	2 - 0	6.30	5	1	0	0	0	10.0	10	7	7	2	1	5	0	8	2	0
MINO	R LEAGUE TOTALS	8 - 8	3.57	42	24	0	0	0	126.0	114	66	50	7	9	69	0	146	11	1

¹⁻Selected by the Minnesota Twins in the fourth round of the 2001 June Draft...Signed by Hector Otero.

BASEBALLS YOUNGESTTEAMS

(Average age of the 40-manrosters, as of Feb. 11)

, , ,		
Colorado26.29	Milwaukee26.75	Oakland27.52
Tampa Bay26.42	Pittsburgh26.96	Washington27.57
Minnesota26.52	Toronto27.22	Los Angeles27.60
Arizona26.63	Cincinnati27.27	Anaheim27.67
Kansas City26.64	Cleveland27.5 I	Chicago-NL27.97



²⁻Selected by the Arizona Diamondbacks in the Rule V Draft and traded to the Tampa Bay Devil Rays in exchange for cash Dec. 13, 2004.



Outfielder loev

Gathright

loey Renard Gathright Born: 4-27-81

Bats:L Throws: R HT: 5'10"

WT: 170

Birthplace: Hattiesburg, MS

Residence La Place, LA

Acquired: Selected in the 32nd round of the 2001 June Draft.

Tenure: 31 days

ContractStatus:Signed through 2005

Signing Scouts: Benny Latino

X-Ray Report

■ Joey can jump over a car with a running start, which is what he was doing when scout Benny Latino caught up with him in the parking lot of his high school in Kenner, Louisiana. Legend has it he once jumped three consecutive cars.

■ Runs a 6.1 in the 60-yard dash and has been clocked 3.3 from home to first on a bunt.

2004 Season

- Had three tours with the Rays in 2004: July 17-31, June 25-July 1 and then Aug 14-20 when Rocco Baldelli went on the DL.
- Appeared in 19 games making 14 starts: 11-CF, 2-LF, 1-RF.
- Combined to hit .250 during his three stops, his first action at the major league level.
- Made his Major League debut June 25 against Florida (0-3, HB, R)...started in CF.
- · Got his 1st big league hit two days later vs. the Marlins, a single off Darren Oliver to lead off the 8th...followed that up with a 3-hit performance June 28 versus Toronto...recorded his first RBI June 18 vs. Baltimore.
- Reached base in 11 of his 14 starts...In fact, of the 18 times he was on base, he scored 11 times...Scored 6 runs in his first 4 starts, including at least one each game.
- Stole 6 bases in his 19 games with the Rays, 6th most among AL rookies.
- · Leading the organization in average and stolen bases at the time of each call-up.
- Batted .389 (33-89) in 25 games with the Bulls in between his stints with the Rays.
- Hit a combined .331 (120-362) between AA Montgomery and AAA Durham, the 2nd-highest average in the organization...his 43 stolen bases tied for most steals among Rays minor leaguers (Elliot Johnson)...Has 134 stolen bases in 262 career minor league games.
- Had a career-high 4 steals July 11 vs. Buffalo (Cleveland).
- Collected 16 extra-base hits in 2004 (14-2B and 2-3B)...had just 11 total in his career entering the season.
- Began the year at Montgomery...was leading the team with a .341 avg (43-126) when promoted to Durham on May 28... Has yet to hit a home run in 1,047 professional at-bats.
- Following the season he played for Mesa in the Arizona Fall League and hit .365 (19-52) with a league-best 15 stolen bases.
- Named by Baseball America as the 3rd-best prospect in the organization behind OF Delmon Young and LHP Scott Kazmir...Also rated the fastest base runner in the organization by the publication.

- Named to Baseball America's 2nd team All-Minor League Team in 2003.
- His 69 steals were fifth most in minor leagues, 2nd most ever by a Rays farmhand behind Alex

- Sanchez's 92 in 1997...Stole 3 bases in a game eight times...Stole 11 bases in a 5-game span, July 1-5 and stole 28 bases in a 20-game span, June 10-July 5.
- Was named the California League's most exciting player, best base runner, fastest base runner and as having the best strike zone judgment by league managers.
- Batted a combined .334 (142-425) in 111 games at Class A Bakersfield and Class AA Orlando...
 That included .392 (38-97) with runners in scoring position and .442 (23-52) with 2 outs and
 runners in scoring position.
- Reached base via hit or walk in 100 of his 109 games with both Bakersfield and Orlando.
- His .324 average at Bakersfield was 3rd in the California League...Promoted to Orlando on July 24 and after starting slowly (4-for-19), he batted .424 (28-66) in his last 17 games and ended the season with a 12-game hitting streak.
- His season ended prematurely when he separated his left shoulder on Aug. 24 in Orlando's game at Tennessee (Cardinals)...Was scheduled to go to the Arizona Fall League before injury...Had dislocated the shoulder in 2002 as well.
- In his last 59 games before the injury starting June 10, he batted .360 (85-236) with 47 stolen bases and 43 runs scored.
- Played for the major league Rays on June 16 in the Hall of Fame game against the Phillies in Cooperstown, N.Y...Was 0-for-2, but stole a base.
- Missed 2 months of the **2002** season with a separated left shoulder, May 24-July 21.
- Was batting .289 at the time of his injury and .243 after...Was hitting .333 (20-60) with 10 stolen bases in previous 18 games before injury.
- His first 53 hits as a pro were singles until he doubled on Aug. 21 at Kannapolis.

AmateurCareer/Personal

- Attended Bonnabel High School in Kenner, Louisiana...Played baseball as a junior but not as a senior opting instead for football and track.
- Drafted by the Rays in the 2001 draft (32nd round) and signed in August after playing that summer in a Louisiana Sugar Cane League in Sorrento, Louisiana.

Year	Club	AVG	G	AB	R	Н	2B	3B	HR	RBI	SH	SF	HBP	ВВ	IBB	SO	SB	CS	GDP	SLG	OBP	Е
2002	Charleston	.264	59	208	30	55	1	0	0	14	5	0	10	21	1	36	22	7	1	.269	.360	1
2003	Bakersfield	.324	89	340	65	110	6	3	0	23	2	0	6	41	0	54	57	13	3	.359	.406	3
	Orlando	.376	22	85	12	32	1	0	0	5	0	1	2	5	0	15	12	3	0	.388	.419	1
2004	Montgomery	.341	32	126	23	43	5	1	0	8	0	0	1	11	0	30	10	6	1	.397	.399	1
	Durham	.326	60	236	34	77	9	1	0	8	2	0	3	19	0	46	33	13	5	.373	.384	4
	TAMPA BAY	.250	19	52	11	13	0	0	0	1	0	0	3	2	0	14	6	1	2	.250	.316	0
Minor L	_eague Totals	.319	262	995	164	317	22	5	0	58	9	1	22	97	1	181	134	42	10	.351	.391	10
Major L	eague Totals	.250	19	52	11	13	0	0	0	1	0	0	3	2	0	14	6	1	2	.250	.316	0

¹⁻ Selected by the Tampa Bay Devil Rays in the 32nd round of the 2001 June Draft...signed by Benny Latino.

Career Bests

Hits:3, 6/28/04 vs. Toronto; **HittingStreak:** 2G, 3x-last 8/14-8/15/04; **RBI:** 1, 7/18/04 vs. Baltimore; **Runs:**2, 3x-last 7/18/04 vs. Baltimore; **HR:** None; **Grand Slams:** None; **Walks:**2, 6/26/04 vs. Florida; **Strikeouts:**3, 6/27/04 vs. Florida; **Stolen Bases:**1, 6x-last 8/15/04 @ Texas

		20	04			CAREER
	Avg	AB	Н	HR	RBI	Avg AB H HR RBI
Total	.250	52	13	0	1	.250 52 13 0 1
Home	.250	36	9	0	1	.250 36 9 0 1
Away	.250	16	4	0	0	.250 16 4 0 0
Anaheim	.167	6	1	0	0	.167 6 1 0 0
Baltimore	.250	4	1	0	1	.250 4 1 0 1
Kansas City	.000	1	0	0	0	.000 1 0 0 0
Minnesota	.000	1	0	0	0	.000 1 0 0 0
New York (AL)	.333	3	1	0	0	.333 3 1 0 0
Texas	.429	7	3	0	0	.429 7 3 0 0
Toronto	.286	21	6	0	0	.286 21 6 0 0

	20	04			CAREER
Avg	AB	Н	HR	RBI	Avg AB H HR RBI
.111	9	1	0	0	.111 9 1 0 0
.273 .233	22 30	6 7	0	0	.273 22 6 0 0 .233 30 7 0 1
.400 .234	5 47	2 11	0	0	.400 5 2 0 0 .234 47 11 0 1
.429 .222	7 45	3 10	0	0	.429 7 3 0 0 .222 45 10 0 1
.000	2	0	0	0	.000 2 0 0 0
.333	18 21	6 3	0	0 1	.333 18 6 0 0 .143 21 3 0 1 .308 13 4 0 0
	.111 .273 .233 .400 .234 .429 .222 .000	Avg AB .111 9 .273 22 .233 30 .400 5 .234 47 .429 7 .222 45 .000 2 .333 18 .143 21	.111 9 1 273 22 6 233 30 7 .400 5 2 234 47 11 .429 7 3 .222 45 10 .000 2 0 .333 18 6 .143 21 3	Avg AB H HR .111 9 1 0 .273 22 6 0 .233 30 7 0 .400 5 2 0 .234 47 11 0 .429 7 3 0 .222 45 10 0 .000 2 0 0 .333 18 6 0 .143 21 3 0	Avg AB H HR RBI .111 9 1 0 0 .273 22 6 0 0 .233 30 7 0 1 .400 5 2 0 0 .234 47 11 0 1 .429 7 3 0 0 .222 45 10 0 1 .000 2 0 0 0 .333 18 6 0 0 .143 21 3 0 1

Year	Position	PCT	G	PO	Α	E	TC	DP
2004	LF	1.000	4	3	0	0	3	0
	CF	1.000	11	27	0	0	27	0
	RF	000	1	Λ	0	Ω	Ω	Λ

CAREERBY PARK

PARK	AVG	AB	Н	HR	RBI
Ameriquest Field	.429	7	3	0	0
Metrodome	.000	1	0	0	0
Rogers Centre	.125	8	1	0	0
Tropicana Field	.250	36	9	0	1



lonny

Outfielder

Gomes

Jonny Johnson Gomes **Born:**11-22-80

Bats:R **Throws:**R **HT:** 6'1" **WT:** 205

Birthplace:San Francisco, CA

ResidencePetaluma, CA
Acquired: Selected in the 18th round of the 2001 June Draft

Tenure: 28 days

ContractStatusSigned through 2005

SigningScout: Hank King

X-Ray Report

- Jonny suffered a heart attack on Christmas Eve, 2002, a result of a pinched valve…was hospitalized five days following an angioplasty procedure to open the artery.
- In the off-season, Jonny and his older brother Joey take batting practice twice a day in a homemade batting cage constructed in an old barn located in a Petaluma, California cow pasture...Joey also plays in the Rays system.

LEAVINGTHEYARD – Has 89 home runs through his first four professional seasons, averaging 23 per...only Jared Sandberg (113) has more career dingers in Rays organization history...Gomes belted 30 home runs in 2002, the second-highest single-season total by any Rays farmhand (Scott McClain 34 in 1998).

2004 Season

- Spent virtually the entire season at AAA Durham, his first extended playing time at that level.
- Was up with the Rays from May 18-27 and appeared in 5 games, 4 starts, all at DH collecting one hit in 14 at-bats.
- Recorded his first big league RBI with a 5th-inning single on May 20th against Boston.
- · Was optioned back to Durham May 28 when the Rays recalled Fred McGriff.
- His 26 home runs were 6th in the International League and 2nd most in the organization to teammate Midre Cummings (27)...also the 7th highest total in organization history.
- Had three 2-HR games: April 10 at Columbus (Yankees), May 7 vs. Louisville (Cincinnati) and June 12 at Pawtucket (Boston).
- Belted four home runs in the final seven games of the season, earning the IL's player-of-the-week award for the final week of the season.
- Hit safely in 18 of his last 19 games, batting .353 (24-68) to hike his avg. from a season-low .235 to a season-ending .256.
- Finished with a career-high 78 RBI.
- Was DL'd from April 22-May 5 with a right groin strain...was hitting .325 and leading the IL in slugging at .944 when he was shelved.

Career Highlights

- Joined the Devil Rays Sept. 12, **2003**, following AAA Durham's International League championship.
- Appeared in 8 games, 4 starts (all at DH) and collected a pair of hits in 15 AB.
- Made his Major League debut Sept. I2 at Yankee Stadium...started at DH and went 2-for-3 with a double off David Wells.
- Became just the 3rd Ray to collect 2 hits in his major league debut, joining Jared Sandberg (2001) and Pete Laforest (also 2003).
- Following the debut went hitless in his next 12 AB.
- Spent the bulk of the season at AA Orlando but also appeared in 5 games for Durham down the stretch heading into the playoffs...he batted a combined .251 (116/461) with 30 2B, 4 3B, 17 HR, 57 RBI, 55 BB, 153 SO and 23 SB in 125 games.
- Batted .389 (7-18) with 3 2B, a HR and 5 RBI for the Bulls in the postseason.
- Led Orlando with 56 RBI and his 17 HR were tied for 4th in the Southern League.
- Had three 2-HR games: April 14 vs. Huntsville (Brewers), May 13 at Jacksonville (Dodgers) and May 30 at home against Jacksonville.
- Made one start for the Rays in spring training (was summoned from minor league camp), March 27 at Jack Russell Stadium in Clearwater and homered off Brett Myers...also made a diving catch in left field as the Rays no-hit the Phillies, the first spring training no-hitter since Boston did it March 14, 2000.
- For the second straight year, he entered the season rated the Best Power Hitter in the Rays organization by Baseball America.
- Made 2 appearances (I start) in the USA Olympic Qualifying Team Trials in the fall and went I-for-4 with a homer.
- Played for the Mesa Solar Sox of the Arizona Fall League where he finished among the league leaders in home runs, doubles, runs scored, on-base percentage, slugging and extra-base hits.
- Named Class A Bakersfield Player of the Year in 2002, becoming just the 2nd Rays farmhand to hit 30 home runs in one season (Scott McClain 34 in 1998 for Durham).
- Visalia's Jorge Soto homered in his last at-bat of the regular season to wrestle the California League home run championship from him...He and his brother, Joey, the NY-Penn League HR champion, just missed becoming only the 2nd pair of brothers to win minor league HR crowns in the same season...The only occasion occurred in 1929 when brothers lke and Dan Boone did it.
- · Named to the California League All-Star team.

GOMES continued

- · Set Rays minor league record with 91 walks.
- Ranked 5th in all of minor league baseball in home runs, 2nd in hit by pitches (31), 3rd in strikeouts (173) and 5th at slugging (.574).
- Led the CL in slugging, extra-base hits (63), runs scored (102) and total bases (256)...scored 2
 or more runs 23 times.
- Named Appalachian League Most Valuable Player and Princeton Player of the Year in his professional debut in 2001...also named to Baseball America's first-year player All-Star team.
- Led the Appy League in home runs (16), on-base percentage (.442), slugging percentage (.597), total bases (123) and finished 2nd with 44 RBI, extra-base hits (29) and runs scored (58).
- Had three two-home run games and a 6-RBI contest on June 29 including a grand slam vs. Danville (Braves)...scored 4 runs Aug. 12 at Bristol (White Sox).

Personal/Misc

- · Was All-League at Casa Grande High School in Petaluma, Calif.
- Attended Santa Rosa (Calif.) Junior College.

Year	Club	AVG	G	AB	R	Н	2B	3B	HR	RBI	SH	SF	НВ	ВВ	IBB	SO	SB	CS	GDP	SLG	OBP	E
2001	Princeton	.291	62	206	58	60	11	2	16	44	1	4	26	33	0	73	15	4	1	.597	.442	7
2002	Bakersfield	.278	134	446	102	124	24	9	30	72	0	1	31	91	6	173	15	3	4	.574	.432	7
2003	Orlando	.249	120	442	68	110	28	3	17	56	0	4	16	53	1	148	23	2	5	.441	.348	4
	Durham	.316	5	19	2	6	2	1	0	1	0	0	2	2	0	5	0	0	0	.526	.435	0
	TAMPA BAY	.133	8	15	1	2	1	0	0	0	0	0	1	0	0	6	0	0	0	.200	.188	0
2004	Durham	.256	114	390	73	100	27	1	26	78	0	7	22	51	0	136	8	5	6	.531	.368	7
	TAMPA BAY	.071	5	14	0	1	0	0	0	1	0	0	0	1	0	6	0	0	0	.071	.133	0
Minor	League Totals	.266	435	1503	303	400	92	16	89	251	1	16	97	230	7	535	61	14	16	.526	.394	25
Major	League Totals	.103	13	29	1	3	1	0	0	1	0	0	1	1	0	12	0	0	0	.138	.161	0

1-Selected in the 18th round of the 2001 June Free Agent Draft...signed by Hank King.

Career Bests

Hits: 2, 9/12/03 @ New York (AL); RBI: 1, 5/20/04 vs. Boston; Runs: 1, 9/14/03 @ New York (AL); HR: None; Grand Slams: None; Walks: 1, 5/21/04 vs. Cleveland; Strikeouts: 2, 4x-last 5/19/04 vs. Boston; StolenBases: None

		20	04			CAREER
	Avg.	AB	Н	HR	RBI	Avg. AB H HR RBI
Total	.071	14	1	0	1	.103 29 3 0 1
Home	.071	14	1	0	1	.059 17 1 0 1
Away	-	-	-	-	-	.167 12 2 0 0
Boston	.111	9	1	0	1	.111 9 1 0 1
Cleveland	.000	5	0	0	0	.000 5 0 0 0
New York (AL)	-	-	-	-	-	.182 11 2 0 0
Toronto	-	-	-	-	-	.000 4 0 0 0
Pre All-Star	.071	14	1	0	1	.071 14 1 0 1
Post All-Star	-	-	-	-	-	.133 15 2 0 0
vs. Left	.000	6	0	0	0	.143 14 2 0 0
vs. Right	.125	8	1	0	1	.067 15 1 0 1
Grass	-	-	-	-	-	.250 8 2 0 0
Turf	.071	14	1	0	1	.048 21 1 0 1
As PH	.000	1	0	0	0	.000 3 0 0 0
DH	.077	13	1	0	1	.107 28 3 0 1
May	.071	14	1	0	1	.071 14 1 0 1
September	-	-	-	-	-	.133 15 2 0 0

CAREERBY PARK

PARK	AVG	AB	Н	HR	RBI
Fenway Park	.000	0	0	0	0
Rogers Centre	.000	4	0	0	0
Tropicana Field	.059	17	1	0	1
Yankee Stadium	.250	8	2	0	0



Alex Infielder

Gonzalez

Alexander Scott Gonzalez Born: 4-8-73

Bats:R

Throws: R HT: 6'0" WT: 200 Birthplace: Miami, FL

Residence:Coral Gables, FL

Acquired: Signed as a free agent on January 5, 2005

Tenure: 10 years 55 days

ContractStatus: Signed through 2005

SigningScout: Chris Buckley

Career

- In his career has played 1,247 games at shortstop and 9 at 3rd base (none since 1995)...ranks 4th among active shortstops in career fielding percentage.
- Among active players ranks tied for eighth most extrainning home runs with 8...in addition, only 13 active players own more game-ending home runs.
- Had a career-high 20 home runs in 2003, the first Cubs shortstop to reach that total since Ernie Banks' final year at that position in 1961 (23 of his 29 total homers).
- In 2003, he joined Aramis Ramirez in hitting 4 postseason homers — tying for the most ever in Cubs playoff history...both infielders went deep 3 times during the NLCS — more than any previous Cub in a postseason series.
- Over his final five seasons with the Blue lays (1997-2001), he ranked 3rd among American League shortstops in total chances per game (4.67) and 4th in both assists per game (2.95) and double plays turned (429).
- Left the Blue lays ranking among the club's all-time leaders in sacrifice bunts (2nd with 64), stolen bases (9th with 85) and appearances at shortstop (3rd with 874)...his Toronto highlights also included:
 - leading the A.L. in total chances and double plays in both 1996 and 2001...led the junior circuit in fielding percentage in 1997.
 - tying an A.L. mark for most assists at shortstop in a 9-inning affair with 13 (April 26, 1996, vs.

Cleveland)...tied Washington's Bobby Reeves who did it August 27, 1927.

• participating in at least 100 double plays during three different seasons.

Top Career Fielding Percentages

31	ioi cscops, accive playe	.13
Ι.	Omar Vizquel	.983
	Deivi Cruz	
3.	Alex Rodriguez	.977
4.	Alex Gonzalez	.975
5.	Barry Larkin	.975
6.	Royce Clayton	.974
7.	Rich Aurilia	.973
8.	Chris Gomez	.972
9.	Miguel Tejada	.970
	Edgar Renteria	
	•	

Extra-Inning HRs active players

Rafael Palmeiro

- ш Barry Bonds
- 10 Sammy Sosa
 - Jeff Bagwell Iim Thome
- 8 Juan Gonzalez
- Tim Salmon
- Alex Gonzalez Ellis Burks
- Ken Griffey, Jr.
- Fred McGriff
- Larry Walker Todd Zeile
- Chipper Iones Raul Mondesi
- Tony Batista

Walk-Off HRs

- active players 10 Barry Bonds
- 10 Sammy Sosa
- Jim Thome Rafael Palmeiro
- luan Gonzalez
- Larry Walker
- Miké Piazza
- 7 Vladimir Guerrero
- Tim Salmon 6 Fred McGriff
- 6 Chipper Jones
- 6 Jim Edmonds Alex Gonzalez
- 5 Moises Alou
- Tony Batista
- Jeromy Burnitz Matt Stairs
- Source: David Vincent, SABR



2004 Season

- Batted .225 (64-285) with 18 doubles, seven home runs and 27 RBI in 83 games with the Cubs, Expos and Padres...missed more than two months of action after breaking his right wrist after being hit by a pitch May 5 (DL'd from May 6-July 19, non-displaced fracture of his right ulnar styloid bone).
- Opened the season with Chicago, making his 11th straight major league opening day start, 3rd with the Cubs. He was acquired by the Expos at the July 31 trading deadline as part of the fourteam deal that sent Nomar Garciaparra to the Cubs and Orlando Cabrera and Doug Mientkiewicz to the Red Sox. He was then acquired by the Padres on September 16 following an injury to shortstop Khalil Greene.
- Hit a game-winning solo shot in the top of the 9th inning April 28 at Arizona off Matt Mantei...during his 3 seasons with the Cubs he had 10 last at-bat game-winning hits (7 walkoff, including 6 homers)...only one other player in club history has more - Sammy Sosa (8)...Ron Santo also has 6.
- Homered with 2 out in the 12th inning off Chad Harville Aug. 13 vs. Houston at Olympic Stadium to extend the game, an eventual 6-5 victory...was his 7th career extra-inning home run, tying him for 8th among actives.
- Hit his first career pinch-hit home run April 11 at Atlanta, a solo shot off Will Cunnane.

Highlights

- Alex appeared in a club-high 152 regular-season games in 2003, setting career highs in doubles and home runs…led National League shortstops with a .984 fielding percentage (10 E/625 TC) and took part in 95 double plays.
- · Hit 3 game-winning extra-inning homers.
 - May I at San Francisco, he hit a game-tying 6th-inning solo shot off Damian Moss and a game-winning I0th-inning 3-run blast off Tim Worrell...it was his fifth career 2-homer affair.
 - Hit his second last at-bat game-winning homer May 4 vs. Colorado a $\,$ 10th-inning walkoff shot off Steve Reed.
 - Hit his third extra-inning game-winning home run May 10 vs. St. Louis (a 10th-inning walkoff solo shot off Cal Eldred) ...the only other player in big league history to hit 3 extra-inning homers in one month was Cincinnati's Ron Gant in May 1995.
 - On July 5 vs. St. Louis, he had a game-winning 9th-inning bases-loaded RBI single to give the Cubs a 6-5 victory.
- Went 2-for-5 Opening Day in New York (March 31), making his second straight season-opening start for the Cubs and his 10th in a row in the majors...was the first shortstop to make back-to-back Opening Day starts for the Cubs since Shawon Dunston made his 10th (and final) season-opening start in 1995.
- Had the seventh 4-hit game of his big league career April 5 at Cincinnati, going 4-for-5 with a pair of doubles.
- Celebrated his 30th birthday April 8 by going 3-for-3 with a double and 3 runs scored in the Cubs' home-opening 6-1 victory over Montreal.
- Recorded his I,000th big league hit July I at Philadelphia a solo homer off Randy Wolf...went 3-for-4 in the contest.
- 2003 POSTSEASON In his first postseason action, he batted .275 in 12 games with 4 homers and 8 RBI...hit .250 in 5 Division Series games against Atlanta and .286 in 7 NLCS affairs against Florida...joined Aramis Ramirez in hitting 4 homers tying for the most ever in Cubs postseason history...both infielders went deep 3 times during the NLCS more than any previous Cub in a postseason series.
 - hit a solo homer off Mike Hampton in the Cubs' Division Series-clinching Game 5 win in Atlanta.
 - in the NLCS, he hit a 2-run shot off Josh Beckett in Game 1...in Game 2, he homered twice (both off Rick Helling), drove in 3 runs and scored 3 times.

- ■Alex appeared in 142 games in 2002, his first season with the Cubs...was the first Cubs shortstop to surpass the 15-homers mark since Shawon Dunston went deep 17 times in 1990.
- Participated in 84 double plays, the highest total for a Cubs shortstop since Dunston's 96 in 1986...had a .965 fielding percentage, committing 21 errors in 601 total chances.
- Had a better batting average in late-inning situations (.275 with 7 homers in 182 at-bats from the 7th inning on) than in his at-bats during the 1st-6th innings (.233 with 11 homers in 331 at-bats).
- Of his 61 RBI, 10 proved to be game-winners and 9 tied games...had 4 game-ending hits at Wrigley Field.
 - hit a walkoff homer May 6 off St. Louis reliever Mike Timlin to give the Cubs a 6-5 victory...the following day, he drove in 4 runs including a bases-loaded double in the Cubs' 8-0 win against the Cardinals.
 - hit his second walkoff homer June 18 vs.Texas a solo shot off John Rocker leading off the 9th inning to give the Cubs a 4-3 win.
 - his 2-run, 2-out double on an 0-2 pitch from Trevor Hoffman gave the Cubs an 8-7 victory over San Diego August 1.
 - hit his third walkoff homer September 9 vs. Montreal a solo shot off Jim Brower in the Cubs' 3-2 victory...the roundtripper was the 100th of his major league career.
- Hit his first homer as a Cub May 2, a solo shot off San Diego's Brett Tomko...had a club season-high 15-game hitting streak August 6-21, batting .373 (22-59)...it was the second 15-game hitting streak of his big league career...appeared in his 1,000th big league game August 24 at Arizona...batted .290 over his final 50 games (53-183)...was on the disabled list May 10-24 with a strained left hamstring.
- Hit .253 with 17 homers in his final season for Toronto in 2001... established career highs in RBI (76), hits (161) and runs scored (79).
- Had a pair of 2-homer games (July 22 against the Yankees and September 18 vs. Baltimore), a pair of extra-inning homers and 10 sacrifice flies — which ranked 5th in the American League.
 - hit a 10th-inning solo homer off Oakland's Jason Isringhausen May I to give the Blue Jays a 5-4 victory...had another 10th-inning roundtripper July 25 off Boston's Derek Lowe in a 4-3 win.
- Batted .336 against left-handed pitching, the 5th-best mark in the A.L.
- Had a .987 fielding percentage in 154 games at shortstop (10 E/769 TC)...led A.L. shortstops in total chances, assists (510) and double plays (120) and finished 3rd in putouts (249)...averaged a league-best 3.35 assists per 9.0 innings.
- In 2000, his 16 sacrifice bunts tied the Cubs' Ricky Gutierrez for the M.L. lead…had a pair of 5-RBI games in August, going 3-for-6 with a homer in a 13-3 win at Minnesota August 13 and 3-for-5 with 2 doubles and a homer in a 9-8 decision over Kansas City August 23…hit safely in 15 straight games August 2-18, batting .362 (25-69) with 3 homers and 12 RBI.
- Played in only 38 games in **1999** before suffering a torn labrum in his right shoulder...went on the disabled list May 17 and had season-ending surgery June 17 (Dr. James Andrews)...was batting .292 at the time of the injury.
- ■Appeared in a career-high 158 games in **1998** and stole a career-high 21 steals...had 13 sacrifice bunts, tying for 2nd in the A.L...tied a big league mark by striking out 6 times in a 13-inning affair September 9 vs. Cleveland.
- Topped A.L. shortstops in fielding percentage in **1997**, committing just 8 errors in 558 total chances (.986)...made just 1 error from July 12 through the end of the season including a 39-game errorless streak July 12-September 23.
- Had II sacrifice bunts, tying for 4th in the league...scored 4 runs June 25 vs. Boston, tying a team single-game mark.
- Was on the disabled list August 14-September 14 with a fractured right index finger...in the 13 games prior to suffering the injury, he had gone 18-for-42 (.429).
- In 996 led A.L. shortstops in total chances (765) and double plays (122), fielding at a .973 clip.



GONZALEZ continued

- Spent his first full year in the majors in 1995...saw action in 97 games at shortstop and 9 at third base...drove in 4 runs in an Opening Day 13-1 victory over Oakland.
- Hit his first 2 M.L. homers May 23 vs. Kansas City both off Jim Pittsley...had 3 hits and 4 RBI in the contest...had another 2-homer/4-RBI affair July 29 vs. Oakland.
- Was the youngest player on an A.L. Opening Day roster in **1994**, breaking camp with the Blue lays as a 20-year-old...went 8-for-53 in 15 April games.
- Made his M.L. debut April 4 against the White Sox...recorded his first 2 hits both doubles
 — April 8 vs. Seattle on his 21st birthday...his first M.L. hit came off Dave Fleming.
- Strained his left hamstring April 25 and went on the disabled list...after an injury rehab stint
 with Syracuse (AAA), he was optioned to the Triple-A club May 27 where he finished the
 season.
- At Syracuse, he earned Baseball America Triple-A All-Star honors and was an International League All-Star...led league shortstops in putouts (163), assists (348) and total chances (542).
- ■Was a Baseball America Double-A All-Star at Knoxville (AA) in 1993...was named to the Southern League's midseason and postseason all-star teams...led the league in games (142), runs scored (93) and total bases (253)...led league shortstops in fielding percentage (.956), putouts (224), assists (428) and total chances (682).
- Played in 134 games for Myrtle Beach (A) in 1992 and ranked 5th in the South Atlantic League in hits (145) and 3rd in triples (9)...led league shortstops in putouts (248) and assists (406).
- ■Began his pro career in **1991** with Toronto's Gulf Coast (Rookie) farm club, where he led Gulf Coast League shortstops in assists (160) and total chances (247).

Personal/Misc

- Married Samantha...Children Tyler and Analise
- Is a 1991 graduate of Killian High School in Miami...was named to the all-state team during his senior season.
- His charitable endeavors include assisting the Cystic Fibrosis Foundation.

Year	Club	AVG	G	AB	R	Н	2B	3B	HR	RBI	SH	SF	НВ	ВВ	IBB	SO	SB	CS	GDP	SLG	OBP	Е
1991	GCL Blue Jays	.209	53	191	29	40	5	4	0	10	2	0	3	12	0	41	7	2	3	.277	.267	21
1992	Myrtle Beach	.271	134	535	83	145	22	9	10	62	3	2	3	38	2	119	26	14	9	.402	.322	48
1993	Knoxville	.289	142	561	93	162	29	7	16	69	0	4	6	39	2	110	38	13	9	.451	.339	30
1994	TORONTO	.151	15	53	7	8	3	1	0	1	1	0	1	4	0	17	3	0	2	.245	.224	6
	Syracuse	.284	110	437	69	124	22	4	12	57	4	2	1	53	1	92	23	6	9	.435	.361	31
1995	TORONTO	.243	111	367	51	89	19	4	10	42	9	4	1	44	1	114	4	4	7	.398	.322	19
1996	TORONTO	.235	147	527	64	124	30	5	14	64	7	3	5	45	0	127	16	6	12	.391	.300	21
1997	TORONTO	.239	126	426	46	102	23	2	12	35	11	2	5	34	1	94	15	6	9	.387	.302	8
1998	TORONTO	.239	158	568	70	136	28	1	13	51	13	3	6	28	1	121	21	6	13	.361	.281	17
1999	TORONTO	.292	38	154	22	45	13	0	2	12	0	0	3	16	0	23	4	2	4	.416	.370	4
2000	TORONTO	.252	141	527	68	133	31	2	15	69	16	1	4	43	0	113	4	4	14	.404	.313	16
2001	TORONTO	.253	154	636	79	161	25	5	17	76	7	10	7	43	0	149	18	11	16	.388	.303	10
2002	CHICAGO (NL)	.248	142	513	58	127	27	5	18	61	4	2	3	46	7	136	5	3	11	.425	.312	21
2003	CHICAGO (NL)	.228	152	536	71	122	37	0	20	59	8	4	6	47	1	123	3	3	17	.409	.295	10
2004	CHICAGO (NL)	.217	37	129	15	28	10	0	3	8	2	0	0	4	0	26	1	1	6	.364	.241	5
	MONTREAL	.241	35	133	19	32	7	0	4	16	2	0	1	8	0	32	1	1	1	.383	.289	6
	lowa	.333	8	24	7	8	3	0	0	0	0	0	0	4	0	7	1	0	1	.458	.429	0
	SAN DIEGO	.174	11	23	2	4	1	1	0	3	0	0	0	2	0	6	0	0	0	.304	.240	0
Minor L	eague Totals	.273	448	1753	281	479	81	24	38	198	9	8	13	146	5	371	95	35	31	.412	.332	130
America	an League Totals	.245	890	3258	407	798	172	20	83	350	64	23	32	257	3 '	1017	85	39	77	.304	.386	101
Nationa	I League Totals	.235	377	1334	165	313	82	6	45	147	16	6	10	107	8	323	10	8	35	.295	.406	42
Major Lo	eague Totals	.242	1267	4592	572	1111	254	26	128	497	80	29	42	364	11 1	1081	95	47	112	.392	.302	143

¹⁻Selected by Toronto in 14th round of the 1991draft...Signed by Chris Buckley.

⁵⁻Signed with the Tampa Bay Devil Rays as a free agent on January 5, 2005.



²⁻Acquired by the Chicago Cubs Dec. 10, 2001 for LHP Felix Heredia (Toronto acquired IF James Deschaine to complete deal Dec. 13).
3-Acquired by the Montreal Expos on July 31 along with RHP Francis Beltran and 3B Brendan Harris in exchange for SS Orlando Cabrera as part of a 4-team trade.

⁴⁻Acquired by the San Diego Padres in exchange for a player to be named or cash, September 16, 2004.

DivisionSeries Record

Year	Team	AVG	G	AB	R	Н	2B	3B	HR	RBI S	SH	SF	НВ	ВВ	IBB	SO	SB	CS	GDP	SLG	OBP	E
2003	CHC vs. ATL	.250	5	12	1	3	0	0	1	1	0	0	0	2	1	3	0	1	0	.500	.357	0

League ChampionshipSeries Record

Year	Team	AVG	G	AB	R	Н	2B	3B	HR	RBI:	SH	SF	НВ	ВВ	IBB	SO	SB	CS (GDP	SLG	OBP	Е	
2003	CHC vs FLA	286	7	28	5	8	2	0	3	7	0	0	0	2	0	7	0	0	0	679	333	1	

Career Bests

Hits:4, 7x-last 4/5/03 @ Cincinnati; HittingStreak: 15G, 2x-last 8/6-8/21/02; RBI:5, 2x-last 8/23/00 vs. Kansas City; Runs:4, 6/25/97 vs. Boston; HR:2, 5/1/03 @ San Francisco; Grand Slams: None; Walks:3, 3x-last 5/3/03 vs. Colorado; Strileouts:6, 9/9/98 vs. Cleveland; StolenBases:2, 9x-last 7/19/01 vs. Boston

		20	04				CA	REE	R	
	Avg	AB	Н	HR	RBI	Avg	AB	Н	HR	RBI
Total	.225	285	64	7	27	.242	4592	1111	128	497
Home	.220	118	26	2	8	.240	2287	548	63	259
Away	.228	167	38	5	19	.244	2305	563	65	238
Anaheim	-	-	-	-	-	.240	267	64	5	18
Baltimore	-	-	-	-	-	.282	291	82	10	34
Boston	-	-	-	-	-	.239	268	64	7	29
Chicago (AL)	-	-	-	-	-	.261	207	54	9	26
Cleveland	-	-	-	-	-	.203	202	41	6	20
Detroit	-	-	-	-	-	.287	202	58	5	25
Kansas City	-	-	-	-	-	.260	204	53	8	23
Minnesota	-	-	-	-	-	.226	208	47	2	18
New York (AL)	-	-	-	-	-	.210	314	66	7	33
Oakland	-	-	-	-	-	.261	234	61	9	30
Seattle	-	-	-	-	-	.210	243	51	2	16
Tampa Bay	-	-	-	-	-	.249	177	44	7	22
Texas	-	-	-	-	-	.263	232	61	6	29
Toronto	-	-	-	-	-	.222	9	2	0	0
Arizona	.140	43	6	1	4	.195	82	16	1	6
Atlanta	.269	26	7	1	1	.231	121	28	7	21
Chicago (NL)	.071	14	1	0	3	.071	14	1	0	3
Cincinnati	.229	35	8	0	1	.252	151	38	1	7
Colorado	.077	13	1	0	1	.216	51	11	1	4
Florida	.167	12	2	0	1	.218	87	19	3	10
Houston	.292	24	7	3	6	.252	143	36	8	24
Los Angeles	.250	16	4	1	2	.149	47	7	2	4
Milwaukee	.100	10	1	0	0	.211	199	42	4	21
Montreal	-	-	-	-	-	.229	105	24	1	8
New York (NL)	.000	3	0	0	0	.299	67	20	2	6
Philadelphia	.143	14	2	0	0	.247	89	22	2	7
Pittsburgh	.368	19	7	1	4	.295	122	36	5	23
St. Louis	.297	37	11	0	2	.241	145	35	5	17
San Diego	-	-	-	-	-	.213	47	10	1	5
San Francisco	.368	19	7	0	2	.281	64	18	2	8
Pre All-Star	.244	90	22	3	7	.245	2609	640	67	292
Post All-Star	.215	195	42	4	20	.238	1983	471	61	205
vs. Left	.180	61	11	2	11	.255	1125	287	30	114
vs. Right	.237	224	53	5	16	.238	3467	824	98	383
Grass	.219	233	51	5	21	.239	2507	599	81	265
Turf	.250	52	13	2	6	.246	2085	512	47	232
As PH	.500	4	2	1	1	.200	10	2	1	1
AS PH As DH	.500	4	-	1	1 -	.200	10	3	1	1
March/April	.254	71	18	3	6	.257	877	225	12	81
May	.211	19	4	0	1	.228	821	187	27	100
June	-	-	-	-	-	.263	708	186	24	88
July	.154	39	6	0	1	.215	715	154	19	70
August	.275	91	25	4	14	.271	785	213	24	89
Sept/Oct	.169	65	11	0	5	.213	686	146	22	72

MAJORLEAGUE FIELDINGTOTALS

Year	Position	PCT	G	PO	Α	E	TC	DP
1994	SS	.918	15	18	49	6	73	6
1995	SS	.957	97	158	216	17	391	46
	3B	.895	9	6	11	2	19	1
1996	SS	.973	147	279	465	21	765	122
1997	SS	.986	125	209	341	8	558	77
1998	SS	.976	158	259	427	17	703	98
1999	SS	.980	37	69	132	4	205	34
2000	SS	.975	141	213	407	16	636	100
2001	SS	.987	154	248	511	10	769	120
2002	SS	.965	142	219	361	21	601	84
2003	SS	.984	150	193	423	10	626	95
2004	SS	.967	81	132	188	11	331	46
Totals	3B	.895	9	6	11	2	19	1
	22	975	1247	1799	3517	141	5657	828

CAREERBY PARK

PARK	AVG	AB	Н	HR	RBI
Ameriquest Field	.209	91	19	2	8
Angel Stadium of Anaheim	.259	147	38	4	11
Bank One Ballpark	.243	37	9	1	5
Busch Stadium	.234	77	18	1	4
Cashman Field, L.V.	.429	7	3	1	2
Cinergy Field	.370	27	10	0	1
Citizens Bank Park	.111	9	1	0	0
Comerica Park	.250	28	7	0	3
Coors Field	.206	34	7	0	2
Dodger Stadium	.083	12	1	1	2
Dolphins Stadium	.216	51	11	1	6
Fenway Park	.260	127	33	3	13
Great American Ball Park	.255	47	12	0	2
H.Bithorn Stadium, P.R.	.313	16	5	0	1
Metrodome	.275	109	30	2	13
Jacobs Field	.198	96	19	3	10
Kauffman Stadium	.240	96	23	4	7
Miller Park	.164	55	9	0	3
County Stadium	.154	39	6	0	2
Minute Maid Park	.239	71	17	3	11
Network Associates Col.	.302	96	29	4	11
Olympic Stadium	.262	84	22	2	8
Camden Yards	.277	155	43	7	18
PETCO Park	.100	10	1	0	1
PNC Park	.268	71	19	3	18
Qualcomm Stadium	.208	24	5	1	2
SBC Park	.341	41	14	2	8
Safeco Field	.241	58	14	0	4
Shea Stadium	.343	35	12	0	0
Rogers Centre	.242	1663	403	37	187
Kingdome	.198	91	18	0	4
Tiger Stadium	.313	67	21	2	8
Tropicana Field	.260	73	19	4	12
Turner Field	.185	65	12	3	10
U.S. Cellular Field	.252	107	27	6	18
Veterans Stadium	.298	47	14	2	7
Wrigley Field	.227	573	130	24	65
Yankee Stadium	.192	156	30	5	10

TROPICANA FIELD TOURS

Tours of Tropicana Field are available at \$5 for adults and \$3 for students, children under 14 and seniors. All proceeds benefit the Rays of Hope Foundation. Scheduled tours can be arranged Monday thru Friday, 10 a.m. to 4 p.m. on non-game days and 10 a.m. to Noon on game days. Parking is free. For more information fans can call: 888-FAN-RAYS.



Toby

Lall

Toby Jason Hall **Born:** 10-21-75

Bats: R Throws: R HT: 6'3"

Birthplace:Tacoma, WA Residence:Tampa, FL

Acquired: Selected in the 9th round of the 1997 June Draft

Tenure: 3 years, 72 days

ContractStatus:Signed through 2005 SigningScout:Tim Corcoran 44

NT: 240

Catcher

X-Ray Report

■ Was the Rays nominee for the 2004 Roberto Clemente Award and split the \$5,000 award between Ronald McDonald House and the Pinellas Safe Start Program.

In 2003, Toby partnered with the Pinellas Safe Start - a project of the U.S. Department of Justice, Office of Juvenile Justice and Delinquency Prevention. Pinellas Safe Start is a coalition of government agencies, service providers, private businesses and citizen volunteers dedicated to preventing and reducing the impact of violence on young children and their families.

Has also assisted Down Syndrome Children. In October, Toby also participated in and served as honorary chairperson for the National Down Syndrome Society's (NDSS) Tampa Bay "Buddy" Walk

■ Since 2002, Toby and his wife Karra have been very active and taken lead roles in the "Dine with the Devil Rays" Dinner & Auction. This event features Rays' players, coaches and their wives serving as bartenders, waiters and waitresses for their guests. Since it's inception in 1999, this event has raised approximately \$320,000 for the ALS Association (Lou Gehrig's Disease) and the Rays of Hope Foundation.

2004 Season

- Drove in a career-high 60 runs, 6th among AL catchers...Started 115 games, all behind the plate.
- His season average of .255 was his season-low point...Batted .287 (60-209) before the All-Star Break but just .221 (43-195) after...Average was at .293 on July 29, but he batted just .194 (30-155) the rest of the way...Hit just .176 in August.
- Threw out 17 of 61 would be base stealers, a 27.9% success rate., tied for 4th best among AL catchers with Seattle's Dan Wilson behind Minnesota's Henry Blanco (44.6%, 25-56), Detroit's Pudge Rodriguez (28.6%, 16-56) and Oakland's Damian Miller (28.1%, 18-64)... In 2003 he threw out a major league best 41.3% (31 of 75) attempted base stealers, a club record for best throwing pct. breaking the old mark of 38.6% (49 of 127) turned in by John Flaherty in 1999...For comparison's sake, the major league average for catcher's throwing efficiency in 2004 was 25.5%.
- Among the 49 active catchers with 300 or more games caught, Toby has the 10th best career eraser rate at 32.9%.
- Batted a season-best .378 vs. the Yankees...On Opening Day in Japan vs. New York he went 3-for-4 with 3 RBI in the Rays' 8-3 win on March 30... He went 5-for-6 in the Rays 2 games against NY in Japan...Then on Opening Day on U.S. soil against NY on April 6, he went 1-for-2 with 2 more RBI in the Rays' 9-4 win.
- Struck out an average of only once per 10.8 plate appearances which would have been the 4th
 best ratio in the AL, but he was 58 plate appearances shy of qualifying among the AL leaders...In
 2003, he fanned once every 12.4 plate appearances which would have led the league, but he was
 4 plate apps of qualifying.

- During his career he has struck out once every 12.10 plate appearances, 10th best among active players with 1500 or more plate appearances.
- Was batting .422 (27-64) with runners in scoring position thru July 29, but went 5-for-51 (.098) the rest of the season to finish at .278.
- Had a game-winning grand slam (the first of his career) off Boston's Bronson Arroyo at Tropicana Field on Aug. 4...Wiped out a 4-1 deficit and gave the Rays a 5-4 win and snapped an 0-for-18 slump...Didn't hit a home

run after hitting one at Fenway off Curt Schilling in an 8-3 win on Aug 9...Went his last 35 games without.

- Between June 29-July 29 hit .356 (26-73) with 13 RBI and 9 multi-hit games...hiked his avg. from .267 to .293.
- Hit a team-best .319 in July (22-69)...Average reached as high as .302 on July 19.
- Had a career-high 10-game hit streak May 27-June 9.
- Had 2 hits in the 9th inning at Baltimore on July 7 in the Rays' 13-3 win tying a club record.

Strikeouts per Appearance Ratio Career, Active Players (Min 1500 plate apps)

Best Caught Stealing Percent Career, Active Catchers (Min 300 Games)

Pudge Rodriguez, Det	44.3	(424-958)
Brian Schneider, Mtl	42.2	(86-204)
Henry Blanco, Minn	41.0	(159-388)
Jason LaRue, Cin	39.1	(110-281)
Charles Johnson, Col		(289-806)
Alberto Castillo, KC		(82-229)
Mike DiFelice, Det		(133-395)
Benjie Molina, Ana		(141-426)
Brad Ausmus, Hou	33.1	(345-1043)
Toby Hall,TB		
, ,		,

Career Highlights

- In **2003**, started 126 games behind the plate, most ever in one season by a Rays' catcher.
- Threw out a major league best 41.3% (31 of 75) attempted base stealers, a club record for best throwing pct. breaking the old mark of 38.6% (49 of 127) turned in by John Flaherty in 1999.
- Caught then AL-stolen base leader Carlos Beltran attempting to steal Aug. I @ KC, snapping a string of 28 straight swipes by Beltran...On June 21 @ FLA gunned down ML SB leader Juan Pierre twice in the same game, first time in Pierre's career he was caught twice in same game.
- On Aug. 28 he homered in the top of the 9th inning off Seattle's Shigetoshi Hasegawa to give the Rays a 3-2 win...Hasegawa had a 0.75 ERA entering the game...The win came on Lou Piniella's 60th birthday and knocked the Mariners out of first place for good.
- The Rays Opening Day receiver had a pair of tours with Tampa Bay in 2002, started 83 games total.
- Tied a club record (with Flaherty) throwing out 3 attempted base stealers in one game July 13 vs. SEA.
- Rookie recalled July 26, **2001** from AAA Durham and started 46 of the season's final 61 games.
- · Hit safely in 39 of the 46 starts.
- At .298 was the Rays' 3rd-best hitter after the All-Star break behind Russ Johnson (.333) and Chris Gomez (.302).
- Only SEA Ichiro (.350) and ANA Shawn Wooten (.312) had a higher batting average among AL rookies with at least 100 AB.

- Named Devil Rays Minor League Player of the Year and International League Most Valuable Player at Durham where he won the batting title at .335 (125/373)...became the second Bull to win the award in three years (Steve Cox in 1999).
- Also was named to the Topps/Minor League Baseball AAA All-Star Team.
- At the time of his promotion he ranked 1st in batting and hits; 3rd in HR, RBI and slugging; 2nd in extra-base hits (44); and 4th in doubles.
- Had three more strikeouts than home runs...in fact, as late as July 2, he had more homers than K's.
- Named the Top Prospect in Triple-A by Baseball America in mid-season review and was named by the publication as the catcher on its 2001 Minor League All-Star Team.
- Named Futures All-Star Game MVP in Seattle on July 8, going 2-for-3 with a HR.
- Joined the Rays on Sept. II, **2000** from AAA Durham following the IL playoffs.
- Started his first major league game Sept. 22 vs. TOR and hit his first big league HR (Frank Castillo)...was his 4th ML AB...Had an infield single in his prior AB off Castillo for his first ML hit.
- Began the year with AA Orlando and hit .343 (93/271) in 68 games with 9-HR and 50-RBI before receiving his first promotion to AAA June 30...with the Bulls he batted .304 (56/184) with 7-HR and 35-RBI in 47 games.
- · Was 2nd in average and hits in the Southern League at time of his call-up.
- Hit a team-high .500 in the IL playoffs (11/22) with a pair of home runs and 8 RBI.
- In <u>1999</u>, was the second toughest to strike out among full season minor leaguers (1/22 AB)... fanned just 19 times in 385 at-bats.
- Led Orlando to the Southern League title, hitting a team-best .536 (15/28) with 7 RBI in the postseason.
- Named to the 1998 South Atlantic League All-Star team for Class A Charleston.
- Ranked second in the organization and fourth in the Sally League in hitting at .321...that mark
 was also tied for fifth best among all minor league full-season catchers.
- Was the toughest to strike out in the Sally League (1/13.34)...went 17 games without a strikeout April 2-May 14.

Amateur

- Was an All-American at UNLV, hitting .383 with 10 home runs his final year.
- At El Dorado (CA) HS, he earned All-State honors.

Personal/Misc

- His brother, Todd, was an infielder drafted by the Chicago White Sox in the 44th round of the June 1993 free agent draft...Played one year in the White Sox system and batted .241 in 34 games for Sarasota in the Gulf Coast League.
- He and wife Karra have one child, a son, Tayden (2).

Year	Club	AVG	G	AB	R	Н	2B	3B	HR	RBI	SH	SF	НВР	ВВ	IBB	SO	SB	CS	GDP	SLG	OBP	Е
1997	Hudson Valley	.250	55	200	25	50	3	0	1	27	1	3	1	13	1	33	0	0	3	.280	.295	3
1998	Charleston	.321	105	377	59	121	25	1	6	50	0	6	5	39	2	32	3	7	15	.440	.386	18
1999	St. Petersburg	.297	56	212	24	63	13	1	4	36	1	3	2	17	0	9	0	2	7	.425	.350	4
	Orlando	.254	46	173	20	44	7	0	9	34	1	4	1	4	1	10	1	1	7	.451	.269	4
2000	Orlando	.343	68	271	37	93	14	0	9	50	0	5	1	17	2	24	3	2	6	.494	.378	7
	Durham	.304	47	184	21	56	15	0	7	35	0	5	2	3	0	19	0	0	9	.500	.314	2
	TAMPA BAY	.167	4	12	1	2	0	0	1	1	0	0	0	1	0	0	0	0	0	.417	.231	0
2001	Durham	.335	94	373	59	125	28	1	19	72	0	3	3	29	7	22	1	3	15	.568	.385	6
	TAMPA BAY	.298	49	188	28	56	16	0	4	30	0	1	3	4	0	16	2	2	5	.447	.321	5
2002	TAMPA BAY	.258	85	330	37	85	19	1	6	42	2	3	1	17	3	27	0	1	14	.376	.293	6
	Durham	.348	22	92	13	32	4	0	2	20	0	3	4	3	0	10	0	0	3	.457	.382	1
2003	TAMPA BAY	.253	130	463	50	117	23	0	12	47	0	5	7	23	4	40	0	1	14	.380	.295	9
2004	TAMPA BAY	.255	119	404	35	103	21	0	8	60	1	7	5	24	1	41	0	2	20	.366	.300	6
Minor L	eague Totals	.310	493	1882	258	584	109	3	57	324	3	32	19	125	13	159	8	15	65	.462	.354	39
Major L	eague Totals	.260	387	1397	151	363	79	1	31	180	3	16	16	69	8	124	2	6	53	.384	.299	26

1-Selected by the Tampa Bay Devil Rays in the ninth round of the 1997 June Free Agent Draft...Signed by Tim Corcoran.

Career Bests

*Hits:4, 2x-last 6/1/03 vs. Anaheim; HittingStreak: 10G, 5/27-6/9/04; RBI:4, 8/4/04 vs. Boston; Runs:3, 2x-last 6/1/2/04 vs. Colorado; HR: 1, 31x-last 8/9/04 @ Boston; Grand Slams: 1, 8/4/04 vs. Boston (Bronson Arroyo); Walks:2, 7x-last 8/18/04 vs. Anaheim; Strileouts:3, 2x-last 7/22/03 @ Toronto; StolenBases:2, 9/5/01 @ New York (AL)

		20	04				CAI	REE	R	
	Avg	AB	Н	HR	RBI	Avg	AB	Н	HR	RBI
Total	.255	404	103	8	60	.260	1397	363	31	180
Home	.271	192	52	6	31	.272	679	185	13	82
Away	.241	212	51	2	29	.248	718	178	18	98
Anaheim	.200	15	3	0	3	.317	41	13	1	7
Baltimore	.373	51	19	0	7	.280	164	46	3	20
Boston	.260	50	13	2	8	.235	187	44	7	21
Chicago (AL)	.231	13	3	1	1	.204	49	10	3	9
Cleveland	.200	15	3	1	3	.275	40	11	1	5
Detroit	.200	15	3	0	2	.236	55	13	1	8
Kansas City	.207	29	6	1	4	.310	71	22	1	6
Minnesota	.286	21	6	0	3	.222	72	16	0	9
New York (AL)	.378	45	17	1	9	.279	197	55	2	25
Oakland	.176	17	3	0	0	.200	75	15	2	8
Seattle	.118	17	2	0	2	.227	75	17	2	9
Texas	.263	19	5	0	2	.282	85	24	2	10
Toronto	.216	51	11	0	6	.286	182	52	3	27
Arizona	.143	7	1	0	2	.143	7	1	0	2
Atlanta	-	-	-	-	-	.375	8	3	0	0
Chicago (NL)	-	-	-	-	-	.250	8	2	0	1
Cincinnati	-	-	-	-	-	.250	12	3	0	2
Colorado	.300	10	3	1	2	.300	10	3	1	2
Florida	.154	13	2	0	1	.185	27	5	0	2
Houston	-	-	-	-	-	.455	11	5	1	2
Pittsburgh	-	-	-	-	-	.000	5	0	0	0
San Diego	.125	8	1	0	1	.125	8	1	0	1
San Francisco	.250	8	2	1	4	.250	8	2	1	4
Pre-All Star	.287	209	60	5	34	.256	628	161	15	82
Post-All Star	.221	195	43	3	26	.263	769	202	16	98
vs. Left	.294	102	30	3	14	.260	365	95	7	33
vs. Right	.242	302	73	5	46	.260	1032	268	24	147
Grass	.241	170	41	2	22	.254	587	149	16	79
Turf	.265	234	62	6	38	.264	810	214	15	101
As PH	-	-	-	-	-	.000	5	0	0	0
March/April	.333	48	16	1	8	.248	206	51	3	22
May	.262	61	16	2	6	.231	195	45	5	24
June	.257	74	19	2	13	.283	159	45	4	21
July	.319	69	22	1	12	.286	206	59	8	34
August	.176	74	13	2	14	.268	295	79	5	36
Sept/Oct	.218	78	17	0	7	.250	336	84	6	43

MAIORLEAGUE FIELDINGTOTALS

YEAR	POSITION	PCT	G	PO	Α	Е	TC	DP
2000	С	1.000	4	19	2	0	21	0
2001	С	.986	46	328	20	5	353	2
2002	С	.989	83	506	34	6	546	5
2003	С	.988	130	685	60	9	754	10
2004	С	.992	119	686	38	6	730	4
Totals	С	.989	382	2224	154	26	2404	21

CAREERBY PARK

PARK	AVG	AB	Н	HR	RBI
Ameriquest Field	.292	48	14	2	8
Angel Stadium of Anaheim	.190	21	4	0	1
Bank One Ballpark	.143	7	1	0	2
Comerica Park	.161	31	5	1	4
Dolphins Stadium	.250	12	3	0	1
Fenway Park	.268	97	26	3	7
Metrodome	.211	38	8	0	5
Jacobs Field	.261	23	6	0	2
Kauffman Stadium	.250	32	8	0	2
Minute Maid Park	.455	11	5	1	2
Network Associates Col.	.192	52	10	2	5
Camden Yards	.286	77	22	2	16
PETCO Park	.125	8	1	0	1
Safeco Field	.225	40	9	2	7
Rogers Centre	.226	93	21	2	14
Tropicana Field	.267	673	180	13	79
U.S. Cellular Field	.308	26	8	3	9
Wrigley Field	.250	8	2	0	1
Yankee Stadium	.266	94	25	0	11



Ason Right-Hande Pitcher Hammel

Jason Aaron Hammel **Born:** 9-2-82

Bats:R Throws:R HT: 6'6" WT: 200

Birthplace: Greenville, SC Residence Port Orchard, WA

Acquired: Selected in the 10th round of the 2002 June Draft

Tenure: 0

ContractStatusSigned through 2005

Signing Scout: Paul Kirsch

73

2004 Season

- Led all Rays' minor leaguers with 156 strikeouts and a 2.64 ERA combined between Charleston
 (A) and Bakersfield (A)...Was the 6th-lowest ERA and the 7th-highest strikeout total ever by
 a Rays minor leaguer.
- Named Bakersfield Pitcher of the Year.
- Was 6-2 giving up just 15 earned runs in 72.1 innings pitched (1.87 ERA) over 11 starts with the Blaze holding opponents to a mere .208 average.
- Allowed just 1 ER and fanned 43 over his final 5 starts of the year (4-0, 36.2 IP)...Held opponents to 3 runs or less in 10 of his 11 starts with Bakersfield
- Fanned 14 of the 24 batters he faced on Aug. 26 against Visalia (Rockies), the most in a single game this season in the organization and the most by a Rays minor leaguer since Chris Flinn struck out 14 on July 12, 2002...Only Alex Santos (15) and Joe Kennedy (17) have more K's in a single game in Rays minor league history.
- Went 3-I with a I.80 ERA in August (20-H, 9-R, 7-ER, I3-BB, 37-K, .171 opp. avg.) earning Rays' player of the month honors.
- Began the year with Charleston where he was 4-7 with a 3.23 ERA (94.2-IP, 34-ER).
- Had 20 unearned runs with the 'Dogs, tied for most in the SAL (3 others)...His 23 combined unearned runs were tied for most among all minor leaguers (3 others) (source: Howe Sportsdata).



HAMMEL continued

- Compiled a stretch of 8 consecutive starts Apr 18 May 27 in which he allowed 1 ER or less lowering his ERA from 11.05 to 2.79.
- Over his next 8 games, he struck out 49 while walking just 6...Led the RiverDogs with 88 strikeouts at the time of his promotion.
- Named by Baseball America as the 4th-best prospect in the organization and included in the Baseball America top 20 Cal-League prospects as well as being tabbed by the publication as having the best curveball in the organization.

Career Highlights

- Spent 2003 with Single-A Charleston before his season was cut short with a broken wrist on July 24.
- Made 4 starts (3-0, 1.92 ERA) when he landed on the disabled list Apr. 30 with a right elbow strain
- Returned May 15...Was 3-2 over his next 8 starts with a 3.86 ERA (IP-49.0, ER-21) when his season ended due to a fractured scaphoid bone in his right wrist.
- Was credited with his first career complete game July 2 in a 7.0-inning contest with South Georgia (Dodgers)...His line: 7.0ip, 4h, 2r, 1er, 2bb, 6so.
- Allowed 2 home runs June 13 at Ashville (Rockies)...Were the first HR allowed by Hammel in his professional career, he had thrown 97.1 innings without allowing a homer.
- Split time with Princeton (R) and Hudson Valley (A) in **2002** in his first professional season.
- Began the year with the P-Rays where he appeared in 2 games throwing 5.1 shutout innings of relief (5-K, 0-BB).
- Made 13 appearances with Hudson Valley including 10 starts (1-5, 5.23 ERA, 14 BB, 38 SO).

Personal/Misc

- · Graduated from South Kitsap (WA) HS.
- · Played ball at Treasure Valley Community College in Oregon.


YR	CLUB	W - L	ERA	G	GS	CG	SHO	SV	IP	Н	R	ER	HR	НВ	ВВ	IB	so	WP	вк
2002	Princeton	0 - 0	0.00	2	0	0	0	1	5.1	7	0	0	0	0	0	0	5	0	0
	Hudson Valley	1 - 5	5.23	13	10	0	0	1	51.2	71	41	30	0	4	14	0	38	3	2
2003	Charleston	6 - 2	3.40	14	12	1	0	0	76.2	70	32	29	2	2	27	1	50	4	1
2004	Charleston	4 - 7	3.23	18	18	0	0	0	94.2	94	54	34	7	2	27	0	88	8	0
	Bakersfield	6 - 2	1.87	11	11	0	0	0	72.1	52	18	15	4	4	21	0	66	3	0
Minor	League Totals	17 - 16	3.23	48	41	1	0	2	300.2	294	145	108	13	12	89	1	247	18	3

¹⁻ Selected by the Tampa Bay Devil Rays in the 10th round of the 2002 June Draft...Signed by Paul Kirsch.

NO ASSISTS...ARARITYEXCEPT FOR RAYS

Only 8 times in the 128-year history of major league baseball did a club not record a single assist in a game. Yet the Devil Rays accomplished that twice in a span of 180 games: May 1, 2002 at Minnesota and May 17, 2003 at Baltimore. No other team in history has done it twice. The 8 no-assist games:

St. Louis-AL, Aug. 8, 1943 Cleveland, July 4, 1945 New York-NL, June 25, 1989 New York-AL, Sept. 11, 1995 Cincinnati, Aug. 20, 1997 Baltimore, June 20, 2000 Tampa Bay, May 1, 2002 Tampa Bay, May 17, 2003



Travis Right-Hande@itcher

Harper Travis Boyd Harper

Born: 5-21-76 Bats: L Throws: R Birthplace: Harrisonburg, VA

Ht: 6'4" **Wt:** 192

Residence Riverton, WV

Acquired: Signed as a free agent June 29, 1998

Tenure: 3 years, 38 days
ContractStatus:Signed through 2005
SigningScout:Shawn Pender

58

Career

• His 158 apps are 4th on the club's all-time list.

Esteban Yan
 Roberto Hernandez
 Albie Lopez
 Travis Harper
 Rick White
 Rick White
 145

 Career ERA as a reliever is 3.85 (IP-229.1, ER-98) in 144 games as opposed to a 6.72 (IP-67, ER-50) in 14 lifetime starts.

2004 Season

- Spent the first two weeks of the season at AAA Durham, but still led the Rays in relief wins with a career-high 6 and finished with 78.2 innings, tied with NYY's Mariano Rivera for 12th in the AL and 2nd on the staff behind Lance Carter (80.1).
- While the team ERA went up after the All-Star Break, his ERA went down...Posted a 3.24 ERA after the break, 2nd on the staff behind Bobby Seay's 2.49...For the season, held opponents to a .234 batting average, 23 points below the league average against relievers.
- Opponents batted only .205 with men in scoring position...He held AL batters to a .220 average (58-264), but National Leaguers hit him at a .355 (11-31) clip.
- Worked a season-high 4 innings (H-2, R-0, BB-1) to get the win in Rays' 5-1 victory at Toronto
 on June 22 for their club record 12th straight win...Also pitched 3 scoreless innings in the Rays'
 7-4 win at Detroit in the season finale that got the team to 70 wins for the first time in club
 history.
- Pitched to a 2.31 ERA in his last 14 apps from Aug. 23: IP-23.1, H-20, R-7, ER-6, BB-5, SO-17.
- Allowed his last 3 inherited runners to score, but only 12 of 42 inherited runners to score on season (28.6%).

Highlights

- His first full major league season in **2003** he appeared in a career-high 61 games, one behind closer Lance Carter for most on the staff...had 45 career ML outings entering the season.
- Finished 2nd among AL relievers with 93 innings pitched behind DET/OAK Steve Sparks (107.0)...the club relief record is 105.2 by Rick White in 1999.
- His 8 losses set a club record for defeats by a reliever and tied the Rangers' Francisco Rodriguez for 2nd most among AL relievers behind the Indians' Danys Baez (9).
- His 4 relief wins were 2nd on the club to Carter's 7.
- ERA was below 4.00 for all but II days of the season.
- Threw the final pitch in four of TB's nine "walk-off" losses on season: April 12 at NYY, April 15 at BOS, May 1 at MIN and Aug. 15 at CLE.
- Threw one pitch July 21 vs. Anaheim and picked up his 2nd career save (first June 14, 2002 vs. Florida)...that outing dropped his ERA to a season-low 3.14.

HARPER continued

- Best month was August as he pitched to a 1.88 ERA (14.1-IP/3-ER), posting a 2-1 record.
- Was more successful at Tropicana Field (2.27 ERA) than on the road (5.36).
- · Held right-handed hitters to a .223 avg.
- Began the **2002** season at AAA Durham, but was promoted April 23 and made 37 appearances (7 starts) for the Rays, 3rd-most games on the staff behind Esteban Yan (55) and Victor Zambrano (42).
- Finished runner-up to OF Carl Crawford for Rays Most Outstanding Rookie as voted by Tampa Bay BBWAA.
- Had more success out of the bullpen than the rotation...went 3-5 with a save and a 3.81 ERA in 30 relief appearances (54.1-IP, 59-H, 23-ER) and 2-4, 8.33 in 7 starts (31.1-IP, 42-H, 29-ER).
- His 3.81 relief ERA was best on the staff among relievers with 30 or more innings.
- His ERA at the All-Star break was 3.57 (45.1-IP, 41-H, 18-ER, .236 opp avg.)...pitched to a 7.59 ERA the rest of the way (40.1-IP, 60-H, 34-ER, .343 opp. avg.).
- Logged 3 perfect innings in relief of Paul Wilson June 27 vs.TOR to pick up the 6-4 win…had 5 strikeouts, all consecutive – tying a club record for consecutive K's.
- Earned the first save of his career June 14 (IP-1, BB-2) vs. the Marlins.
- Was selected April 23 from AAA Durham when the Rays DL'd Tom Martin.
- In 2001, his third full professional season, he made the Rays staff out of spring training as its no. 5 starter and made two starts (losing both to Boston), before being optioned to Durham April 18 for the remainder of the season.
- In his two starts lost 6-2 April 7 at Fenway (5.0-IP, I1-H, 4-R/ER, 0-BB, I-SO, 2-HR-Nixon, Hillenbrand) and I0-0 April I7 at Tropicana Field, Larry Rothschild's final game as manager (2.0-IP, 4-H, 7-R/2-ER, 3-BB, I-SO, 3-HR-Ramirez, Daubach, Everett).
- Rookie made 6 appearances for the Rays (5 starts) over two tours of duty in 2000 and went I-2 with a 4.78 ERA (32.0-IP/I7-ER).
- On Sept. 24 @ Toronto, became the first pitcher to record his first major league win by complete-game shutout since COL Mark Brownson July 21, 1998 at Houston and the first in the AL since CAL Tim Fortugno blanked Detroit July 25, 1992...defeated former Ray Steve Trachsel 6-0 (9.0-IP, 2-H, 1-BB, 3-SO)...tossed TB's 7th franchise CG SHO, but the first 2-hitter in team history (prev low was 3 hits 4x)...allowed just 4 batters over the minimum...no runner reached 3rd base and just two reached second...retired 17 of his final 18 BF.
- Was up with the club July 29 to Aug. 5 and made one start his major league debut, Aug. 4 vs. BAL
 and got a no decision in a 10-9 O's win in 15 innings (2.2-IP, 8-H, 7-R/ER, I-BB, 2-SO, 2-HR)...allowed
 home runs to Delino DeShields and Albert Belle...was optioned back to Durham 2 days later.
- Rejoined the Rays Sept. 4 and pitched to a 3.07 ERA (29.1-IP, 22-H, 10-ER) over the season's final month (4 games-3 starts).
- Started the season at AA Orlando and went 3-1 with a 2.63 ERA in 9 starts before being promoted to AAA Durham May 25...there he was 6-2 with a 4.26 ERA in 12 starts before his first promotion...combined he went 10-5 with a 3.71 ERA (155.1-IP/64-ER)...the teams were 18-8 in games he started.
- Pitched for the Mesa Solor Sox in the Arizona Fall League and went 2-2 with a 4.22 ERA in 7 starts (32.0-IP, 35-H, 15-R/ER, 9-BB, 25-SO).
- In **1999**, his first full professional season, he split time between Class A St. Petersburg and Double-A Orlando...combined he was 11-7 with a 4.34 ERA in 28 starts (153.1-IP, 155-H, 74-ER, 49-BB, 147-SO).
- Led the organization in strikeouts and finshed tied for third in wins...was 17-9 as a professional with 228 K's in 210 innings pitched in his first two professional seasons.
- Ranked tied for second in minor league baseball with 20 hit by pitches.
- Was signed by the Rays as a free agent June 29, **1998**...originally drafted by the Red Sox in the third round of the '97 Draft but had his contract voided due to a prior injury (tendinitis in his right elbow).

- Placed at Class A Hudson Valley after signing with the Devil Rays in late June.
- Made his pro debut July 2 at Lowell, throwing a pair of scoreless innings in relief (2 BB, 2 SO).

Amateur

- · Lettered at James Madison University.
- · Played baseball and basketball at Circleville (W.Va.) High School.

Personal/Misc

- Married Tiffany on Oct. 5, 2002 in West Virginia... They welcomed their first child, daughter, Leia, on Sept. 8, 2003.
- · Owns a health sciences degree form JMU.
- His father, Orville, played college baseball at Glenville State in Glenville, W.Va.

Year	Club	W - L	ERA	G	GS	CG	SHO	sv	IP	Н	R	ER	HR	НВ	ВВ	IBB	so	WP	вк
1998	Hudson Valley	6 - 2	1.92	13	10	0	0	0	56.1	38	14	12	2	8	20	0	81	4	0
1999	St. Petersburg	5 - 4	3.43	14	14	0	0	0	81.1	82	36	31	4	10	23	0	79	8	0
	Orlando	6 - 3	5.38	14	14	1	1	0	72.0	73	45	43	10	10	26	0	68	7	0
2000	Orlando	3 - 1	2.63	9	9	0	0	0	51.1	49	19	15	1	7	11	0	33	2	1
	Durham	7 - 4	4.24	17	17	0	0	0	104.0	98	53	49	15	9	26	1	48	5	0
	TAMPA BAY	1 - 2	4.78	6	5	1	1	0	32.0	30	17	17	5	1	15	0	14	1	0
2001	TAMPA BAY	0 - 2	7.20	2	2	2	0	0	7.0	15	11	6	5	0	3	0	2	1	0
	Durham	12 - 6	3.70	25	25	1	1	0	155.2	140	70	64	25	12	38	0	115	7	2
2002	Durham	1 - 2	6.98	4	4	0	0	0	19.1	31	15	15	5	1	3	0	17	1	0
	TAMPA BAY	5 - 9	5.46	37	7	0	0	1	85.2	101	54	52	14	9	27	3	60	2	0
2003	TAMPA BAY	4 - 8	3.77	61	0	0	0	1	93.0	86	45	39	9	6	31	8	64	6	0
2004	Durham	1 - 0	3.52	2	1	0	0	0	7.2	10	3	3	1	0	0	0	5	0	0
	TAMPA BAY	6 - 2	3.89	52	0	0	0	0	78.2	69	37	34	8	7	23	3	59	3	0
Minor	League Totals	41 - 22	3.81	98	94	2	2	0	547.2	521	255	232	63	57	147	1	445	34	3
Major	League Totals	16 - 23	4.49	158	14	1	1	2	296.1	301	164	148	41	23	99	14	199	13	0

¹⁻Signed by the Tampa Bay Devil Rays as a free agent June 29, 1998...Signed by Shawn Pender.

Career Bests

Low-HitCG: 2, 9/24/00 @ Toronto; *Longest Outing: 9.0 IP, 9/24/00 @ Toronto; Longest ReliefOuting: 4.1 IP, 5/8/02 vs. New York (AL); Strileouts(starter): 4, 2x-last 5/19/02 @ Baltimore; Strileouts(reliever): 7, 5/8/02 vs. New York (AL); Walks: 5, 9/19/00 vs. Seattle; Win Streak: 4G, 8/4/04-current; Loss Streak: 4G, 4/12-6/6/03; HR Allowed: 3, 2x-last 5/14/02 @ New York (AL)

2004												CAI	RE	ER		
	W	L	Sv	ERA	G	IP	Н	ER	W	L	Sv	ERA	G	IP	Н	ER
Total	6	2	0	3.89	52	78.2	69	34	16	23	2	4.49	158	296.1	301	148
Home	4	1	0	4.70	25	38.1	37	20	10	5	1	4.36	77	148.2	143	72
Away	2	1	0	3.12	27	40.1	32	14	6	18	1	4.63	81	147.2	158	76
Anaheim	0	0	0	16.88	2	2.2	4	5	0	1	1	9.64	7	9.1	17	10
Baltimore	0	1	0	7.71	5	7.0	7	6	2	2	0	5.40	16	28.1	35	17
Boston	1	0	0	3.72	7	9.2	10	4	2	4	0	5.45	21	38.0	46	23
Chicago (AL)	0	0	0	0.00	1	0.1	0	0	0	0	0	2.57	5	7.0	7	2
Cleveland	1	0	0	4.05	3	6.2	6	3	2	2	0	4.80	7	15.0	17	8
Detroit	1	0	0	2.57	3	7.0	6	2	1	0	0	3.48	5	10.1	8	4
Kansas City	0	0	0	0.00	3	4.2	1	0	0	0	0	1.17	6	7.2	4	1
Minnesota	0	1	0	2.70	3	3.1	3	1	0	2	0	2.61	7	10.1	10	3
New York (AL)	0	0	0	4.26	5	6.1	5	3	2	3	0	5.12	18	38.2	41	22
Oakland	0	0	0	0.00	2	4.1	3	0	1	1	0	1.95	10	27.2	20	6
Seattle	2	0	0	0.00	3	5.2	1	0	3	3	0	3.86	9	18.2	13	8
Texas	0	0	0	0.00	2	3.0	1	0	0	3	0	8.05	8	19.0	28	17
Toronto	1	0	0	1.59	7	11.1	11	2	3	1	0	2.68	21	40.1	30	12
Atlanta	-	-	-	-	-	-	-	-	0	0	0	3.00	1	3.0	2	1
Chicago (NL)	-	-	-	-	-	-	-	-	0	0	0	0.00	2	1.1	0	0
Cincinnati	-	-	-	-	-	-	-	-	0	0	0	6.75	1	1.1	0	1
Colorado	0	0	0	9.00	2	2.0	4	2	0	0	0	4.91	3	3.2	6	2
Florida	0	0	0	13.50	2	2.2	4	4	0	0	1	3.72	5	9.2	8	4
Houston	-	-	-	-	-	-	-	-	0	1	0	108.00	1	0.1	3	4
Pittsburgh	-	-	-	-	-	-	-	-	0	0	0	0.00	1	0.0	0	0
San Diego	0	0	0	10.80	1	1.2	2	2	0	0	0	6.23	2	4.1	5	3
San Francisco	0	0	0	0.00	1	0.1	1	0	0	0	0	0.00	2	2.1	1	0

	2004 W L Sv ERA G IP H ER										(CAF	RE	ER		
	W	L	Sv	ERA	G	IP	Н	ER	W	L	Sv	ERA	G	IP	Н	ER
Pre-All Star	2	0	0	4.62	26	37.0	36	19	6	12	1	3.90	83	150.0	145	65
Post-All Star	4	2	0	3.24	26	41.2	33	15	10	11	1	5.10	75	146.1	156	83
As Starter	-	-	-	-	-	-	-	-	3	7	0	6.72	14	67.0	80	50
As Reliever	6	2	0	3.89	52	78.2	69	34	13	16	2	3.85	144	229.1	221	98
Grass	1	0	0	3.66	22	32.0	26	13	4	15	1	5.29	65	115.2	137	68
Turf	5	2	0	4.05	30	46.2	43	21	12	8	1	3.99	93	180.2	164	80
March/April	0	0	0	12.00	4	3.0	5	4	0	3	0	4.99	20	30.2	38	17
May	1	0	0	2.25	9	16.0	13	4	3	4	0	2.81	24	57.2	49	18
June	1	0	0	5.93	9	13.2	14	9	2	2	1	4.22	29	49.0	45	23
July	0	2	0	4.61	10	13.2	13	7	2	7	1	4.95	27	43.2	42	24
August	3	0	0	3.07	8	14.2	7	5	6	2	0	5.16	27	45.1	52	26
Sept/Oct	1	0	0	2.55	12	17.2	17	5	3	5	0	5.14	31	70.0	75	40


MAJORLEAGUE FIELDINGTOTALS

YEAR	PCT	G	PO	Α	E	TC	DP
2000	1.000	6	1	3	0	4	0
2001	1.000	2	0	1	0	1	0
2002	.857	37	1	5	1	7	0
2003	1.000	61	11	6	0	17	0
2004	1.000	52	9	8	0	17	1
Totals	978	158	22	23	1	46	1

CAREERBY PARK

PARK	W	L	S	ERA	G	IP	Н	ER
Ameriquest Field	0	2	0	8.18	4	11.0	17	10
Angel Stadium of Anaheim	0	1	0	5.79	4	4.2	9	3
Comerica Park	0	0	0	3.86	2	4.2	3	2
Coors Field	0	0	0	0.00	1	1.2	2	0
Dolphins Stadium	0	0	1	0.00	3	5.0	2	0
Fenway Park	0	3	0	7.71	11	16.1	25	14
Metrodome	0	2	0	3.00	4	6.0	5	2
Jacobs Field	0	2	0	7.36	4	7.1	14	6
Kauffman Stadium	0	0	0	2.25	3	4.0	3	1
Minute Maid Park	0	1	0	108.00	1	0.1	3	4
Network Associates Col.	0	1	0	2.45	4	14.2	10	4
Camden Yards	1	1	0	4.50	9	16.0	22	8
PETCO Park	0	0	0	10.80	1	1.2	2	2
SBC Park	0	0	0	0.00	1	2.0	0	0
Safeco Field	2	1	0	2.25	5	8.0	5	2
Rogers Centre	2	1	0	2.08	12	26.0	16	6
Tropicana Field	10	5	1	4.36	77	148.2	143	72
U.S. Cellular Field	0	0	0	0.00	2	2.0	3	0
Wrigley Field	0	0	0	0.00	2	1.1	0	0
Yankee Stadium	1	3	0	7.20	8	15.0	17	12

		RAYS	IN I-0G	AMES	
Date	Result	Opponent	Winner	Loser	How Run Scored
Apr 22, 1999	I-0, win	vs. Baltimore	Tony Saunders	Sydney Ponson	Boggs sacrifice fly
Apr 23, 2000	I-0, win	vs. Anaheim	Dave Eiland	Jason Dickson	error
May 6, 2000	I-0, win	at Boston	Steve Trachsel	Pedro Martinez	Vaughn RBI single
May 11, 2000	I-0, win	at NY Yankees	Steve Trachsel	Orlando Hernandez	McGriff home run
June 3, 2000	0-1, loss	at NY Mets	Al Leiter	Steve Trachsel	Zeile RBI double
Sept 23, 2001	I-0, win	at Toronto	Joe Kennedy	Kelvin Escobar	Cox HR
Oct 7, 2001	0-1, loss	vs NY Yankees	Mariano Rivera	Jesus Colome	Bellinger HR
May 21, 2002	I-0, win	at Seattle	Joe Kennedy	Jamie Meyer	Abernathy single
June 18, 2003	0-1, loss (12) at NY Yankees	Chris Hammond	Lance Carter	Soriano single
Aug 15, 2003	0-1, loss	at Cleveland	C.C. Sabathia	Travis Harper	Bard single
Sept 4, 2003	I-0, win	vs. Seattle	Jorge Sosa	Ryan Franklin	Rolls double
May 7, 2004	0-1, loss	at Anaheim	John Lackey	Mark Hendrickson	Eckstein RBI single



Mark Left-Hande@itcher endrickson

Mark Allan Hendrickson Born: 6-23-74 Throws: Bats:L

HT: 6'9" WT: 230

Birthplace: Mount Vernon, WA Residence: Mount Vernon, WA

Acquired: Acquired from the Colorado Rockies in exchange for LHP

Joe Kennedy on December 14, 2003

Tenure: 2 years, 56 days ContractStatus:Signed through 2005

Signing Scout: Ron Tostenson

X-Ray Report

His father, a Washington State Patrol officer, was killed in the line of duty when Mark was 5 months old. His paternal grandfather introduced him and his older brother, Steve, to sports.

Career

 Played 4 seasons in the National Basketball Association with four different teams...Was a 2nd round pick of the Philadelphia 76ers in 1996 out of Washington State Univ...Is the 10th to play in the major leagues and the NBA...See chart below...Played with the Philadelphia 76ers (1996-97), Sacramento Kings (1997-98), New Jersey Nets (1998-99) and Cleveland Cavaliers (1999-00)...Averaged 3.3 points and 2.8 rebounds in his 114-game career...Scored a career-high 19 points on May 5, 1999 for the Nets against Milwaukee...Had his only career double-double (points-rebounds) on May I of that season against Washington (14 points, 10 rebounds)... Averaged career best 5.5 points in 22 games with the Nets in 1998-99 and saw his most playing time with Sacramento in 1997-98 when he played in 48 games and averaged 15.4 minutes, 3.4 points and 3.0 rebounds per game... Was a career 80.2% shooter at the free throw line.

Thosewith MLB and NBA experience Baseball (Pos, Teams, Yrs, Stats) Basketball (Ht, Pos, Teams, Yrs, Stats) Danny Ainge INF Tor, 1979-81 (.220, HR-2) 6-4 G Bos, Sac, Pho, Port, 1981-95 (11.5 ppg) Ron Reed RHP Atl, Phi, CWS, StL, 1966-84 (146-140, 3.46) 6-6 F Det 1965-67 (8.1 ppg) Steve Hamilton LHP NYY, Cle, Was, Chi, SF, 1961-72 (40-31, 3.06) 6-6 F Minn Lakers, 1958-60 (4.5 ppg) IB CWS, Minn, 1967, 1969-70 (.188, HR-0) 6-5 F LA, 1964 (3.0 ppg) Cotton Nash Dave DeBusschere RHP CWS, 1962-63 (3-4, 2.91) 6-6 F Det, NY, 1962-73 (16.1 ppg, Hall of Fame) Dick Groat SS Pit, StL, Phi SF, 1952, 1955-67, .286, HR-39) 5-11 G Ft. Worth, 1952-53 (11.9 ppg) RHP Bos, Mil, Phi, Bos-NL, 1952-63 (91-96, 3.82) 6-8 F Bos, NY, 1952-53, 58-64, 5.9 ppg) Gene Conley Chuck Connors IB Bro, Chi-NL, 1949 & 1951 (.238, HR-2) 6-5 F Bos, 1946-48 (4.5 ppg) Frankie Baumholtz OF Chi-NL, Cin, Phi, 1947-57 (.290, HR-25) 5-10 G Cle 1946-47 (14.0 ppg)

TALLEST – Mark became only the 6th pitcher in major league history to be 6'9" or taller (there are now seven)...Only one pitcher in that group - Randy Johnson - has won more games in a big league uniform.

		HT	GAMES	WINS
-	Randy Johnson, MTL, SEA, HOU, AZ, 1988-	6-10	489	246
2	Mark Hendrickson TOR, TB 2002-	6-9	78	22
3	Eric Hillman, NY Mets, 1992-94	6-10	49	4
4	Johnny Gee, PITT, NYG, 1939-46	6-9	44	7
5	Jon Rauch, CHI-AL, 2002	6-10	19	6
6	Terry Bross, NY Mets, SF, 1991, 1993	6-9	10	0
7	Chris Young, TEX, 2004-	6-10	7	3

A DRAFTDAY FAVORITE – Was selected six times in the major league baseball draft, twice by the Atlanta Braves when Rays General Manager Chuck LaMar oversaw the Braves scouting and personnel operations.

1992: Atlanta Braves in the 12th round 1993: San Diego Padres in the 21st round 1994: Atlanta Braves in the 32nd round 1995: Detroit in the 16th round 1996: Texas Rangers in the 19th round 1997: Toronto Blue Jays in the 20th round

2004 Season

- The 30-year old led the Devil Rays staff with 10 wins, the first Rays' lefty ever to win 10+ games in a season... Also led the staff in starts (30), innings (183.1), quality starts (16) and complete games (2).
- His 25 decisions were the 2nd most in club history behind Rolando Arrojo's 26 (14-12) in 1998...His 15 losses were tied for 3rd most in the AL and matched Bobby Witt (1999) and Tony Saunders (1998) as the 2nd most in club history.
- Only six other pitchers in Rays history have made 30 starts in a season: Tanyon Sturtze (33 in 2002), Bobby Witt (32 in 1999), Rolando Arrojo (32 in 1998), Tony Saunders (31 in 1998), Joe Kennedy (30 in 2002) and Paul Wilson (30 in 2002).
- His 183.1 IP are 18.0 more than his rookie season and the 3rd-most by a southpaw in club history (single season): Tony Saunders (192.1 in 1998) and Joe Kennedy (196.2 in 2002).
- Walked an average of 2.3 batters per 9 innings, 9th best in the AL and the 2nd best ratio in Rays' history among qualifiers behind Bryan Rekar's 2.0 in 2000.
- The Rays won all 5 of his starts in June and he was 3-0 with a 2.56 ERA while the Rays posted their best month ever (20-6)...His ERA for the month was 10th best in club history (Min 25 IP)...In one of those wins he handed AL Cy Young Award winner and 20-game winner Johan Santana one of his 6 losses, 5-2 at the Metrodome on June 3.
- In June and July combined, was 6-3 with a 2.80 ERA (70.2-IP, 70-H, 22-ER), the 2nd lowest ERA in the AL during that span behind eventual ERA champion Johan Santana... Was 4-2 with a 3.42 ERA during the Rays 32-I3 run, May 20-July 7.
- Had the first two 9-inning complete games of his career: both 4-hit wins at home 10 days apart:
 July 18,7-2 over Baltimore and July 28,10-1 over KC...The gem over Baltimore snapped a Devil
 Rays' stretch of 111 games between CGs...He was perfect through 4 innings before Javy Lopez
 doubled to lead off the 5th...Against KC, he allowed only an unearned run with 2 out in the
 9th inning...Took a 2-hit shutout into the 9th.
- Following the win vs. KC he lost 7 straight decisions over his next 8 starts...Didn't win again until he won in relief vs. KC on Sep. 21 with 2 scoreless innings.
- Was 0-7 vs. New York and Boston combined with a 9.17 ERA (IP-36.1, ER-37).
- His opposing mound opponents had a combined record of 271-209 (.564)...Had starts against Johan Santana (20-6), Curt Schilling (21-6), Pedro Martinez (16-9), Bartolo Colon (18-12), Tim Hudson (12-6), Jason Schmidt (18-7), Kevin Brown (10-6), Cliff Lee (14-8) and Orlando Hernandez (8-2).
- Was out of the rotation briefly in late April... Was 0-2 (6.27) in his first 3 starts when moved to 'pen.
- Rays were 5-1 in his 6 no decisions as a starter.
- His win over Oakland 8-2 on May 2 snapped a string of 20 consecutive winless start by Rays lefthanders – since Joe Kennedy beat Toronto May 13, 2003...Was the first time the Rays had beaten Tim Hudson in 9 career starts against him.
- Four times this season he was on the wrong end of a shutout-tied with 6 others for the most in the majors.

Highlights

■ Made 30 starts in 2003, the most by a Blue Jays rookie since RHP Phil Huffman started 31 games in 1978 and the 3rd most ever by a Jays rookie...His 30 starts were 3rd on the Jays staff behind Roy Halladay (36) and Cory Lidle (31).

- Led all AL rookies in starts (30) and was 2nd in wins (9), 3rd in innings pitched (158.1) and 7th
 in strikeouts (76).
- His 9 wins were the most by a Blue Jays rookie lefty since Jeff Mussleman had 12 in 1987...The bullpen failed to hold two other potential wins including June 21 at Montreal when he left after 6 innings with a 5-1 lead only to watch the Jays Jose, 8-5.
- His 158.1 innings were the 3rd most by a Jays' rookie behind Jerry Garvin's 244.2 innings in 1977 and Phil Huffman's 173.0 in 1978.
- Blue Jays were 16-14 in his 30 starts, including 15-9 in his last 24 starts and 5-1 in his last six.
- Away from Rogers Centre was 5-4 with a 4.16 ERA in 17 starts...At home was 4-5 with a 7.67 ERA in 12 starts...Had 8 of his 12 quality starts on the road.
- After a 1-4 April, went 8-5 the rest of the way, including 3-0 in May, helping lead the Jays to their best month in club history (21-8).
- In his first start of the season he worked only 1.2 innings vs. New York (AL) on Apr. 2, the shortest start of his career...Allowed career high seven earned runs...Was the first loss of his Major League career.
- Got his revenge in his next start against the Yankees when he threw a rain-shortened CG shutout on July 21 at Yankee Stadium (7.0IP, 5H, 2BB, 2K)...Was his first career CG shutout and the first by a rookie against the Yankees at Yankee Stadium since Arthur Rhodes did it on July 29, 1992 for the Orioles...Was one of four AL rookies to throw a complete game shutout in 2003.
- On July 9 was optioned to Syracuse (AAA)...Made two starts in the minors during the All-Star break...Combined to go I-0 with a 3.09 ERA (II.2IP) at AAA Syracuse and A Dunedin...Was recalled from Dunedin on July 21.
- His last win of the season came at Tropicana Field on Sept. 10 in a 6-5 win in which he allowed 3 runs over 6 innings, all in the first inning.
- Allowed only one home run to a left-handed batter all season in 167 at-bats: the Rays' Travis Lee on Aug. 5 at Tropicana Field.
- Began the 2002 season with Syracuse (AAA) of the International League, but was recalled on Aug. 5 and made his ML debut vs. SEA in rocky relief outing on Aug. 6 (0.11P, 3H, 5ER, 2BB, 1K).
- Made 11 more relief appearances (1.75, IP-10.1, ER-2) before getting his first major league start on Sept. 7 at BOS (ND, 5.0IP, 2H, 2BB, 1K).
- Won his first ML game on Sept. 14 vs. the Rays at Toronto working 6.0 innings (4H, 1ER, 1BB, 3K)... Won his second straight start on Sept. 19 at BAL and worked a then career high 8.0 innings (4H, 2ER, 1HR, 6K).
- Won his final start of the season vs. BAL on Sept. 25 (7.0IP, 5H, 1R, 0ER, 2BB, 3K)... Led the AL in September with a 0.91 ERA (3ER/29.2IP).
- As a starter was 3-0 with a 1.04 ERA (3ER/26.0IP)...Allowed 20 base runners (15H, 5BB) in 26.0 innings as a starter... Held LH hitters to a .194 mark (6-31) without allowing a home run...Held RH hitters to a .204 mark (19-93) with one home run...Overall opponents batted .202.
- Blue Jays were 3-1 in his four starts.
- ■Spent the entire 2001 season with Syracuse of the International League (AAA)...Made five consecutive starts to start the season and was I-3 with a 6.94 ERA before moving to the bullpen...32 of his final 33 appearances were in relief...In 2000 started I8 games and was 5-3 between the Dunedin Blue Jays (A) and the Tennessee Smokies (AA)...Pitched for Scottsdale in the Arizona Fall League and was 2-3 with a 2.67 ERA in seven starts. In his first four starts, did not allow a run in I6.0 innings...Joined Knoxville of the Southern League (AA) in 1999 and was 2-7 in I2 games, II starts... Started the season 0-4 before first win on August 8 vs. Carolina tossed one hit ball over 7.0 innings allowing a solo HR...Made pro baseball debut with Dunedin of the Florida State League (A) in 1998 and posted a 4-3 record in I6 games, five starts...Posted one save.

Personal/Misc

- Attended Mount Vernon High School in Washington State where he played baseball, basketball
 and tennis...Led baseball team to the state championship in his senior year and in the State semifinal tossed a four-hitter with 12 strikeouts... Was 10-1 with 0.84 ERA and posted 115 strikeouts while batting .315... Led basketball team to state title averaging 20 points and 13 rebounds.
- · Attended Washington State University where he continued to play baseball and basketball.
- Was a two-time basketball selection to the All-Pac 10 Conference first team...Finished 2nd on the school's all-time career rebounding list...had 43 career double doubles in 108 games.

Year	Club	W - L	ERA	G	GS	CG	SHO	sv	IP	Н	R	ER	HR	НВ	ВВ	IB	so	WP	ВК
1998	Dunedin	4 - 3	2.37	16	5	0	0	1	49.1	44	16	13	2	0	26	1	38	2	0
1999	Knoxville	2 - 7	6.63	12	11	0	0	0	55.2	73	46	41	4	2	21	0	39	2	1
2000	Dunedin	2 - 2	5.61	12	12	1	0	0	51.1	63	34	32	7	0	29	0	38	1	0
	Tennessee	3 - 1	3.63	6	6	0	0	0	39.2	32	17	16	5	0	12	0	29	4	0
2001	Syracuse	2 - 9	4.66	38	6	0	0	0	73.1	80	43	38	13	3	18	1	33	2	0
2002	Syracuse	7 - 5	3.52	19	14	0	0	0	92.0	90	38	36	12	1	22	0	68	2	2
	TORONTO	3 - 0	2.45	16	4	0	0	0	36.2	25	11	10	1	2	12	3	21	0	0
2003	TORONTO	9 - 9	5.51	30	30	1	1	0	158.1	207	111	97	24	0	40	3	76	4	0
	Syracuse	0 - 0	4.50	1	1	0	0	0	6.0	8	4	3	1	0	1	0	5	0	0
	Dunedin	1 - 0	1.59	1	1	0	0	0	5.2	5	2	1	0	1	4	0	3	0	0
2004	TAMPA BAY	10 - 15	4.88	32	30	2	0	0	183.1	211	113	98	21	7	46	5	87	5	2
Minor	League Totals	21 - 27	4.34	105	56	1	0	1	373.0	395	200	180	44	7	133	2	253	13	3
Rays '	Totals	10 - 15	4.88	32	30	2	0	0	183.1	211	113	98	21	7	46	5	87	5	2
Major	League Totals	22 - 24	4.88	78	64	3	1	0	378.1	443	235	205	46	9	98	11	184	9	2

- 1-Selected by the Atlanta Braves in the 12th round in the 1992 June Draft.
- 2-Selected by the San Diego Padres in the 21st round of the 1993 June Draft.
- 3-Selected by the Atlanta Braves in the 32nd round of the 1994 June Draft.
- 4-Selected by the Detroit Tigers in the 16th round of the 1995 June Draft.
- 5-Selected by the Texas Rangers in the 19th round of the 1996 June Draft.
- 6-Selected by the Toronto Blue Jays in the 20th round (599th overall) of the June Draft...signed by Ron Tostenson.

Career Bests

Low Hit CG: 4, 2x-last 7/28/04 vs. Kansas City; Longest Outing: 9.0 IP, 2x-last 7/28/04 vs. Kansas City; Longest Relief Outing: 3.2 IP, 9/2/02 vs. Chicago-NL; Strileouts: 7, 4/13/03 vs. Minnesota; Walks: 4, 3x-last 6/9/04 vs. San Francisco; Win Streak: 3G, 3x-last 6/3-6/20/04; Loss Streak: 7G, 8/2-9/16/04; HR Allowed: 3, 4/29/03 vs. Texas

2004												CAF	RE	ER		
	W	L	Sv	ERA	G	IP	Н	ER	W	L	Sv	ERA	G	IP	Н	ER
Total	10	15	0	4.81	32	183.1	211	98	22	24	0	4.88	78	378.1	443	205
Home	6	7	0	4.56	18	106.2	112	54	12	12	0	5.34	40	188.2	217	112
Away	4	8	0	5.17	14	76.2	99	44	10	12	0	4.41	38	189.2	226	93
Anaheim	0	2	0	5.40	2	10.0	12	6	2	2	0	3.91	5	23.0	22	10
Baltimore	2	2	0	3.41	5	34.1	31	13	4	3	0	4.03	12	67.0	72	30
Boston	0	4	0	9.55	5	21.2	34	23	1	4	0	7.28	10	47.0	68	38
Chicago (AL)	-	-	-	-	-	-	-	-	0	0	0	3.45	4	15.2	13	6
Cleveland	0	0	0	3.86	1	7.0	8	3	0	0	0	4.76	2	11.1	15	6
Detroit	0	0	0	2.57	1	7.0	5	2	0	1	0	5.82	3	17.0	22	11
Kansas City	2	0	0	2.12	3	17.0	12	4	3	0	0	1.75	6	25.2	22	5
Minnesota	1	0	0	2.84	1	6.1	6	2	1	1	0	4.97	2	12.2	14	7
New York (AL)	0	3	0	8.59	3	14.2	22	14	1	4	0	7.88	6	24.0	38	21
Oakland	1	1	0	7.59	2	10.2	16	9	1	2	0	7.13	4	17.2	24	14
Seattle	0	1	0	7.11	1	6.1	11	5	2	1	0	6.00	5	21.0	27	14
Tampa Bay	-	-	-	-	-	-	-	-	2	2	0	4.15	5	30.1	31	14
Texas	1	0	0	4.50	1	6.0	7	3	1	1	0	9.00	4	9.0	12	9
Toronto	1	2	0	3.71	3	17.0	24	7	1	2	0	3.71	3	17.0	24	7
Arizona	1	0	0	1.50	1	6.0	5	1	1	0	0	1.50	1	6.0	5	1
Florida	0	0	0	9.00	1	4.0	5	4	0	0	0	9.00	1	4.0	5	4
Montreal	-	-	-	-	-	-	-	-	0	0	0	1.50	1	6.0	6	1
Pittsburgh	-	-	-	-	-	-	-	-	1	0	0	3.00	1	6.0	3	2
St. Louis	-	-	-	-	-	-	-	-	0	1	0	10.13	1	2.2	7	3
San Diego	1	0	0	1.17	1	7.2	6	1	1	0	0	1.17	1	7.2	6	1
San Francisco	0	0	0	1.17	1	7.2	7	1	0	0	0	1.17	1	7.2	7	1

⁷⁻Acquired by the Tampa Bay Devil Rays from the Colorado Rockies for LHP Joe Kennedy as part of a 3-team deal that included Toronto on Dec. 14, 2003.

	2004											CAF	RE	ER		
	W	L	Sv	ERA	G	IP	Н	ER	W	L	Sv	ERA	G	IP	Н	ER
Pre-All Star	6	7	0	4.59	18	102.0	117	52	11	13	0	5.05	36	196.0	242	110
Post-All Star	4	8	0	5.09	14	81.1	94	46	11	11	0	4.69	42	182.1	201	95
As Starter	9	15	0	4.85	30	180.0	206	97	21	24	0	4.87	64	364.1	428	197
As Reliever	1	0	0	2.70	2	3.1	5	1	1	0	0	5.14	14	14.0	15	8
Grass	3	7	0	5.83	12	63.1	82	41	8	10	0	4.85	32	150.1	185	81
Turf	7	8	0	4.28	20	120.0	129	57	14	14	0	4.89	46	228.0	258	124
March/April	0	2	0	6.75	4	18.2	22	14	1	6	0	7.07	10	49.2	67	39
May	2	3	0	4.54	6	37.2	44	19	5	3	0	4.50	12	72.0	84	36
June	3	0	0	2.56	5	31.2	29	9	4	1	0	3.54	9	48.1	53	19
July	3	3	0	3.00	6	39.0	41	13	4	6	0	3.72	11	67.2	79	28
August	0	5	0	10.41	5	23.1	42	27	2	6	0	7.45	22	64.0	90	53
Sept/Oct	2	2	0	4.36	6	33.0	33	16	6	2	0	3.52	14	76.2	70	30

MAJORLEAGUE FIELDINGTOTALS

YEAR	PCT	G	PO	Α	E	TC	DP
2002	1.000	16	0	5	0	5	0
2003	.935	30	7	22	2	31	2
2004	1.000	32	13	27	0	40	2
Totals	.974	78	20	54	2	76	4

CAREERBY PARK

PARK	W	L	S	ERA	G	IP	Н	ER
Ameriquest Field	0	0	0	27.00	2	0.1	0	1
Angel Stadium of Anaheim	1	1	0	2.08	2	13.0	13	3
Bank One Ballpark	1	0	0	1.50	1	6.0	5	1
Busch Stadium	0	1	0	10.13	1	2.2	7	3
Comerica Park	0	1	0	5.14	1	7.0	10	4
Fenway Park	0	2	0	6.75	6	25.1	37	19
Metrodome	1	0	0	2.84	1	6.1	6	2
Jacobs Field	0	0	0	6.23	1	4.1	7	3
Kauffman Stadium	1	0	0	3.46	2	13.0	14	5
Network Associates Col.	0	2	0	9.26	3	11.2	18	12
Olympic Stadium	0	0	0	1.50	1	6.0	6	1
Camden Yards	2	1	0	4.15	6	30.1	34	14
PETCO Park	1	0	0	1.17	1	7.2	6	1
Safeco Field	1	0	0	2.70	1	6.2	9	2
Rogers Centre	6	6	0	5.97	23	89.0	116	59
Tropicana Field	7	8	0	4.41	21	126.2	130	62
U.S. Cellular Field	0	0	0	4.26	2	6.1	6	3
Yankee Stadium	1	2	0	5.63	3	16.0	19	10

CAREER BATTING RECORD

Year	Team	AVG	G	AB	R	Н	2B	3B	HR	RBI	SH	SF	HBP	ВВ	IBB	SO	SB	CS	GDF	SLG	OBP
2003	TORONTO	.250	30	4	1	1	0	0	1	1	0	0	0	0	0	1	0	0	1	1.000	.250
2004	TAMPA BAY	.200	32	5	0	1	0	0	0	0	0	0	0	1	0	4	0	0	0	.200	.333
Batting	Totals	.222	62	9	1	2	0	0	1	1	0	0	0	1	0	5	0	0	1	.555	.300

2005AMATEUR DRAFT

The annual Amatuer Free Agent Draft is set for June 7.The Rays have the eighth selection in the first round (see pages 454-459 for Rays past drafts).



Carlos Right-Hande Pitcher

Hines

Carlos Lamont Hines Born:8-24-74 Bats:R Throws:R

HT: 6'3" **WT:** 190

Birthplace:Smithfield, NC ResidenceSelma, NC

Acquired: Signed as a free agent on June 20, 2001

Tenure: 0

ContractStatus:Signed through 2005

SigningScout: Steve Krin



2004 Season

- Spent a full season at Double-A after ending the 2002 and 2003 seasons there...Appeared in 43 games, tied with Austin Coose for most on the staff.
- His ERA was at 5.08 on August 8...then allowed just one run over his final 9 appearances (12.1 IP), a 0.75 ERA to finish at 4.41...also recorded a win and 4 saves over that last stretch.
- Worked 2.0 or more innings 21 times, including a season-high 4.0 in his lone season start, June 13 vs. Greenville (Braves) 3-H, 1-R/0-ER, 0-BB, 2-K...was his 20th career start, first since 2000 for Hudson Valley.
- Made II appearances for the Mesa Solar Sox in the Arizona Fall League and posted a 2-0 record with a 4.60 ERA.
- · Appeared in his first major league spring training camp but did not see action in any "A" games.

Career Highlights

- Appeared in a career-high 57 games for Charleston (A), Bakersfield (A) and Orlando (AA) in 2003, tying for tops in the organization with Durham's Lee Gardner...went a combined 2-2 with a 2.32 ERA.
- Finished 53 of his 57 appearances and allowed earned runs in just 9 of them... pitched 1.0 inning or less 45 times.
- Posted 24 saves (3rd-most in organization behind Gardner-30 and Josh Parker-28)...had just two saves in his first three professional seasons.
- Named Charleston's Pitcher of the Year, converting 16-of-17 save opportunities while pitching to
 a 1.46 ERA...allowed runs in just 4 of his 30 outings...named Best Reliever in the South Atlantic
 League by Baseball America.
- Named Rays Minor League Pitcher of the Month for May, posting 5 saves and pitching to a 0.57 ERA in a dozen games (15.2-IP, I-ER).
- Was 3rd in the league in saves when he was promoted to Bakersfield on July 1.
- Allowed runs in just 4 of his 25 games for the Blaze...in fact, surrendered just two earned runs in his last 17 outings with them, covering 18.2 innings (0.96 ERA).
- Was added to the 40-man roster on Nov. 20.
- Made three stops during the **2002** season: Charleston, Hudson Valley (A) and Orlando...in **2001** upon signing with the Rays, reported to Rookie Princeton and was named the club's Pitcher of the Year...ranked 2nd on the staff in innings pitched (48.2) and strikeouts (56)...was originally signed by the Reds as their 24th selection in the **1999** June Draft and began his professional career with the Gulf Coast League Reds...made 5 appearances and was released on Aug. 25.

Personal/Misc

 Played baseball, football and basketball at Smithfield Selma High School in Smithfield, North Carolina...collegiately played baseball and basketball at Grayson County Community College in Sherman, Texas.

Year	Club	W - L	ERA	G	GS	CG	SHO	sv	IP	Н	R	ER	HR	НВ	ВВ	IBB	so	WP	вк
1999	GCL-Reds	0 - 0	8.10	5	0	0	0	0	10.0	15	12	9	0	0	8	1	7	5	1
2000									Did Not	Pitch	-								
2001	Princeton	2 - 3	4.44	13	7	0	0	0	48.2	51	33	24	3	3	17	0	56	6	1
2002	Charleston	1 - 3	5.21	24	7	0	0	2	48.1	54	29	28	1	1	15	0	26	5	0
	Hudson Valley	2 - 2	3.96	5	5	0	0	0	25.0	28	13	11	3	3	7	0	12	0	0
	Orlando	0 - 0	16.20	3	0	0	0	0	3.1	8	9	6	0	2	5	0	3	2	0
2003	Charleston	1 - 0	1.46	30	0	0	0	16	37.0	25	6	6	2	1	9	1	25	4	0
	Bakersfield	1 - 1	2.77	25	0	0	0	8	26.0	22	10	8	0	4	13	0	23	5	0
	Orlando	0 - 1	9.00	2	0	0	0	0	3.0	5	3	3	0	0	1	0	2	0	0
2004	Montgomery	4 - 2	4.41	43	1	0	0	5	79.2	82	43	39	4	2	22	0	64	8	0
Minor	League Totals	11 - 12	4.29	150	20	0	0	31	281.0	290	158	134	13	16	97	2	218	35	2

¹⁻Selected by the Cincinnati Reds in the 24th round of the 1999 June Free Agent Draft...signed by Steve Krin.

ROOKIE QUALIFICATIONS

A player shall be considered a rookie unless, during a previous season or seasons, he had (a) exceeded 130 at-bats or 50 innings pitched in the major leagues; or (b) accumulated more than 45 days on the active roster of a major league club or clubs during the period of a 25-player limit (excluding time on the disabled list). The Rays have 13 rookies on their 2005 roster:

RHP	Jose Diaz	RHP	Jason Hammel	LHP	Chris Seddon
RHP	Angel Garcia	RHP	Carlos Hines	LHP	Jon Switzer
OF	Joey Gathright	LHP	Scott Kazmir	RHP	Brian Stokes
OF	Jonny Gomes	RHP	Jeff Niemann	OF	Delmon Young
	• •	RHP	Franklin Nuñez		ŭ



DIRT BASEPATHS

Tropicana Field is the first major league park in more than 20 years to feature artificial turf and dirt base paths. The two other current major league parks with artificial turf have only dirt cutouts around the bases and at the pitcher's mound (Rogers Centre, Metrodome). Only four other artificial turf stadia have ever featured dirt base paths: Houston's Astrodome (1966-71); San Francisco's Candlestick Park in 1971, Pittsburgh's Three Rivers Stadium in the early '70s and the most recent, St. Louis' Busch Stadium (1970-76). Chicago's Comiskey Park had dirt basepaths with an Astroturf infield and grass outfield in the early '70s.

²⁻Signed by the Tampa Bay Devil Rays as a free agent, June 20, 2001.



Aubrev

Infielder/Outfielder

Aubrey Lewis Huff Born: 12-20-76 Bats:L Throws: R Birthplace: Marion, OH

HT: 6'4" Residence:Gulfport, FL Acquired: Selected in the 5th round 1998 June Free Agent Draft

Tenure: 4 years, 3 days

ContractStatus:Second year of a three-year contract through 2006

SigningScout: Rudy Santin



X-Ray Report

- Aubrey's father, Aubrey II, was killed as an innocent bystander in a workplace domestic dispute when Aubrey was six. Mr. Huff was shot attempting to take away a gun from an armed man who had just shot his wife.
- Aubrey's mother, Fonda, currently a teacher at Seminole High School in Pinellas County, raised Aubrey and his sister, Angela. On a single mother's salary, she persevered for her children and put aside a lot of things for herself to purchase a batting cage and a pitching machine for their yard outside of Mineral Wells, Texas. A softball player, Fonda, even pitched to her son.
- While Aubrey was still in the minors, Fonda, moved to St. Petersburg and landed her teaching job getting to Tampa Bay a year ahead of Aubrey.
- Has partnered with the Bucs' Derrick Brooks and the Lightning's Brad Richards to lead a series of equipment drives for needy youngsters in the Tampa Bay-Orlando area.

SINCE HIS PERMANENTARRIVAL IN 2002 - Had been up with the Rays for parts of the 2000 and 2001 seasons, and began the 2002 season at AAA Durham after being one of the last cuts in spring training. Prior to Durham's opener, he suffered a broken cheekbone when he was hit by a throw during a workout.

Missed the first 3 weeks of the season and wasn't recalled by the Rays until the 49th game of the season. Since then, he has played in 432 of 436 Rays games including a club record 398 consecutive games, May 28, 2002 to August 21, 2004...That streak ended when he missed 3 games with back spasms...During that time, he has batted .307 (518-1690) with 86 home runs and 270 RBI in 432 games over 2-2/3 seasons.

His 518 hits over that span have been bettered by only six players: Ichiro-613, Albert Pujols-540, Juan Pierre-531, Michael Young-531, Miguel Tejada-526 and Todd Helton-522.

Already is the Rays' all-time career leader in seven offensive categories: games, at-bats, runs, hits, doubles, extra base hits and batting average.

LASTTWO SEASONS – Is one of six major leaguers to average .300, 30 home runs and 100 RBI over the last 2 seasons...Huff has averaged .304 with 32 home runs and 106 RBI in 2003 and 2004 combined...The others:Todd Helton (.353-33-107), Albert Pujols (.345-45-124), Vladimir Guerrero (.324-32-103), Manny Ramirez (.317-40-117) and Gary Sheffield (.310-38-127).

MostHits, Major Leagues, 2003-2004 I Ichiro Suzuki474 Miguel Tejada......380 Aubrey Huff......376 Jason Kendall.....74 4 Albert Pujols408 10 Alfonso Soriano.....368 Edgar Renteria362 Carl Crawford......362

■ In 2004, just missed becoming the 7th player in major league history to finish with a .300 average, 30 homers and 100 100 RBI in his first two full seasons...On Sep 28 with 6 games to play was at .303 with 29 home runs and 103 RBI...Went 3-for-22 (HR-0) the rest of the season...The only players to do it are Willie Mays, Chuck Klein, Jimmie Foxx, Albert Pujols, Manny Ramirez and Vladimir Guerrero

2004 Season

- Led the Rays in batting (.297), home runs (29) and RBI (104) for the second straight season...Became just the 2nd Ray to have two 100-RBI seasons...Joined Fred McGriff (1999 and 2000).
- Made club-high 155 starts, tied with Julio Lugo for the club lead: 3B-85, DH-32, 1B-30, LF-7, RF-1...His apps in LF were the first of his career...Played a total of 87 games at third base, the most he's ever played there...For the third straight year his main position was a different position...In 2002 it was 1B (45 games), in 2003 it was the OF (102 games).
- Missed 3 games Aug.24-26 with the back injury that ended his consecutive games streak at 398 (since he joined the Rays from AAA Durham on May 28, 2002)...was the longest in club history and the 2nd-longest streak in the majors to Miguel Tejada who has played in 700+...Also missed a game at New York on September 6 when he was unable to leave his house due to the floods from Hurricane Frances...Was unable to make the team flight and joined the team in New York the next day.
- Was batting .186 (HR-3, RBI-9) in 28 games thru May 8, but batted .320 (159-498) the rest of the season in 129 games with 26 home runs and 95 RBI...Had a 15-game hitting streak May 22-June 8, longest on club this season...Batted .393 (24-61) over the streak.
- Homered off both of the AL's 20-game winners Minnesota's Johan Santana and Boston's Curt
 Schilling in their home parks and both home runs were game-winners...His 3-run home run off
 Santana in the 6th inning on June 3 wiped out a Twins 2-1 lead and propelled Tampa Bay to a 54 win and his 2-run homer off Schilling in the 5th broke a 1-1 tie in the Rays' 8-3 win on Aug. 9.
- Hit safely in a club record eight straight plate appearances (1B-6, 2B-1, HR-1), Sep 22-24...Matched the longest such streak in the majors in 2004 along with Ichiro and SF's Deivi Cruz...Had his string snapped on Sep 24 on a diving catch by Toronto's Reed Johnson in leftcenter field.
- Batted over .300 vs. left-handed pitching for the 3rd straight season: 2004 (.304)...2003 (.318)...2002 (.307)
- Batted .323 (20-62) with runners in scoring position and two outs...Batted .315 (148-471) when he wasn't DH'ing...Batted only .236 (30-127) as a DH.
- Batted .323 (43-133, RBI-25) during the Rays' 26-7 run, May 20-June 26.
- Finished Aug. with a .385 avg. (37-96), the 2nd-best monthly avg. in club history behind .422 by McGriff in July, 1999... Batted .325 (93-286) with 17 home runs and 53 RBI in 74 games vs. the AL East.
- On September 20 became the Rays all-time leader in games played passing Fred McGriff (578)...He is two HR shy of becoming the first to hit 100 home runs as a Devil Ray (Fred McGriff hit 99)... In the Boston series (Aug. 9-12) became Rays all-time leader in runs (278) and hits (603) surpassing McGriff (277, 602 respectively).
- Is hitless in his last 14 at-bats with the bases loaded since getting an infield hit on Sep 3, 2002 vs. Anaheim... Was 0-for-10 in 2004.
- Collected 5 RBI May 12 vs. Texas tying his career high also Sep 19, 2001 at Boston.

Career Highlights

- Is a career .311(366-1175) hitter with 57 HRs and 192 RBI after the All-Star Break and a .276 (289-1048) with 41 HRs and 137 RBI before.
- In **2003**, had what stands as the best offensive season in club history...Set franchise records for RBI (107), batting average (.311) and tied the mark for home runs with 34 (tied Jose

- Canseco's total in 1999)... Also set club records for hits (198), doubles (47), extra base hits (84), total bases (353), runs (91), intentional walks (17) and slugging (.555).
- He and Toronto's Vernon Wells were the only 2 players in the AL's top 10 in all 3 triple crown categories and Gary Sheffield and Albert Pujols were the only two in the NL...Huff was 9th in the AL in batting and home runs and tied for 8th in RBI...Finished 4th in the majors with 84 extra base hits, 21 more than any Rays player has ever had...Only Pujols (95),Todd Helton (87) and Wells (87) had more...Was also 3rd in the AL in doubles, 4th in total bases, tied with Nomar Garciaparra and Alfonso Soriano for 5th in hits and 7th in slugging...Only Manny Ramirez (28) and Carlos Delgado (23) had more intentional walks than Huff (17) in the AL...Also reached base 259 times, 6th most in the AL.
- Only 11 players in ML history (5 in the AL) matched Huff's numbers for hits (198), doubles (47), home runs (34) and RBI (107)...That list is Chuck Klein (1930, 1932), Babe Herman (1930), Rogers Hornsby (1929), Albert Pujols (2003), Lou Gehrig (1927), Todd Helton (2000), Alex Rodriguez (1996), Don Mattingly (1985), Frank Robinson (1962), Albert Belle (1998) and Hank Greenberg (1937).
- Made 102 starts in right field, his first games in the outfield since his junior year at the University
 of Miami... His 6 errors tied for most among AL rightfielders (tied with Anaheim's Tim Salmon)
- On Sept. 6 vs. Oakland, became just the 3rd Devil Ray to steal home, but the first that didn't involve a double steal.
- In 2002, he did not join the Rays until the 49th game of the season and ended up 9 plate appearances shy of qualifying with the AL's 7th best average at .313...Would have set the club record for highest average in a season.
- Became the first player since Detroit's Tony Clark in 1996 to lead his team in home runs after starting the season in the minor leagues.
- Only 4 others in the AL matched his numbers in home runs (23) and batting average (.313):
 Manny Ramirez, Mike Sweeney, Magglio Ordonez and Jason Giambi.
- Had 97 hits from July 19 through the remainder of the season, tops in the major leagues. His 103 hits after the All-Star Break tied Bernie Williams for most in the majors.
- Had the 2nd longest hitting streak in club history 17 games –that ended Sept. 11 against Pedro Martinez.
- Set the club record for hits in a month (44) in August, breaking Randy Winn's mark of 42 set in June...ranked 2nd in the AL to NYY Bernie Williams (47)
- As a rookie in 2001, he started 108 games: 71 at 3B, 20 at DH and 17 at 1B.
- Led the Rays with 20 errors (tops among AL rookies)... Also ranked T-3rd among AL rookies with 34 extra-base hits
- ■Collected his first big league hit Aug. 4, **2000** vs. BAL, a 2nd-inning single off Jose Mercedes...that hit began a season-best 6-game hit streak.
- Hit his first ML home run on Aug. 10 vs. MIN, a 3-run shot off Jason Ryan.
- Despite missing the final month of the AAA season, he was named to the International League All-Star team (3B) and earned IL Rookie-of-the-Year honors.
- ■In <u>1999</u> at AA Orlando, he ended the regular season with a franchise-record 28-game hitting streak (Aug. 10-Sept. 7) hit .400 (46/115)...also hit safely in all eight playoff games (.316, 12/38).

AmateurCareer

- Went to Vernon College in North Texas and had 17 home runs after never hitting more than two
 at Brewer High School (Fort Worth, TX), where he was all-district but was better in basketball.
- Transferred to the University of Miami and became a second-team All-America (Baseball Weekly and Collegiate Baseball) as a junior in 1998.
- Set a U of M record his final year with 95 RBI, a record that still stands...Also led the Hurricanes
 that season in home runs (20), doubles (20) and total bases (172)...Was a teammate of the
 Phillies' Pat Burrell.

Year	Club	AVG	G	AB	R	Н	2B	3B	HR	RBI	SH	SF	HBP	ВВ	IBB	SO	SB	CS	GDP	SLG	OBP	Е
1998	Charleston	.321	69	265	38	85	19	1	13	54	0	5	0	24	0	40	3	1	5	.547	.371	8
1999	Orlando	.301	133	491	85	148	40	3	22	78	0	2	4	64	4	77	2	3	14	.530	.385	29
2000	Durham	.316	108	408	73	129	36	3	20	76	2	1	2	51	4	72	2	3	15	.566	.394	21
	TAMPA BAY	.287	39	122	12	35	7	0	4	14	0	1	1	5	1	18	0	0	6	.443	.318	5
2001	Durham	.288	17	66	14	19	6	0	3	10	0	0	0	5	0	7	0	0	3	.515	.338	4
	TAMPA BAY	.248	111	411	42	102	25	1	8	45	0	0	0	23	2	72	1	3	18	.372	.288	20
2002	Durham	.325	32	126	18	41	9	0	3	20	0	1	1	12	5	13	0	0	4	.468	.386	0
	TAMPA BAY	.313	113	454	67	142	25	0	23	59	0	2	1	37	7	55	4	1	17	.520	.364	8
2003	TAMPA BAY	.311	162	636	91	198	47	3	34	107	0	9	8	53	17	80	2	3	19	.555	.367	9
2004	TAMPA BAY	.297	157	600	92	178	27	2	29	104	0	5	6	56	6	74	5	1	9	.493	.360	13
Minor L	_eague Totals	.311	359	1356	228	422	110	7	61	238	2	9	7	156	13	209	7	7	41	.538	.383	62
Major L	_eague Totals	.295	582	2223	304	655	131	6	98	329	0	17	16	174	33	299	12	8	69	.491	.348	55

¹⁻Selected by the Tampa Bay Devil Rays in the 5th round of the 1998 June Free Agent Draft...Signed by Rudy Santin.

Career Bests
Hits:4, 7x-last 9/23/04 @ New York (AL); HittingStreak: 17G, 8/23-9/10/02; RBI:5, 2x-last 5/12/04 vs. Texas; Runs:3, 7x-last 9/17/04 @ Toronto; HR: 2, 4x-last 8/31/04 vs. Baltimore; Grand Slams: None; Walks:2, 19x-last 9/2/04 vs. Baltimore; Strileouts: 3, 3x-last 9/24/03 @ Toronto; StolenBases: 1, 12x-last 9/17/04 @ Toronto

		20	04					CAI	REE	R	
	Avg	AB	Н	HR	RBI		Avg	AB	Н	HR	RBI
Total	.297	600	178	29	104		.295	2223	655	98	329
Home	.290	303	88	16	57		.287	1121	322	56	176
Away	.303	297	90	13	47		.302	1102	333	42	153
Anaheim	.222	27	6	0	3		.219	128	28	2	8
Baltimore	.286	70	20	6	16		.302	245	74	16	45
Boston	.293	75	22	1	8		.262	275	72	8	34
Chicago (AL)	.238	21	5	1	2		.293	99	29	4	14
Cleveland	.250	24	6	0	3		.305	105	32	4	15
Detroit	.091	22	2	0	1		.236	55	13	5	8
Kansas City	.361	36	13	2	9		.347	121	42	5	21
Minnesota	.286	35	10	1	6		.295	95	28	4	14
New York (AL)	.389	72	28	4	14		.318	245	78	7	38
Oakland	.407	27	11	2	3		.318	110	35	4	12
Seattle	.333	15	5	1	3		.337	95	32	7	19
Texas	.250	36	9	2	9		.308	130	40	9	25
Toronto	.333	69	23	6	15		.309	256	79	17	39
Arizona	.400	10	4	0	0		.400	10	4	0	0
Atlanta	-	-	-	-	-		.158	19	3	0	2
Chicago (NL)	-	-	-	-	-		.583	12	7	0	2
Cincinnati	-	-	-	-	-		.333	12	4	0	3
Colorado	.231	13	3	0	2		.273	22	6	0	2
Florida	.227	22	5	2	5		.240	75	18	2	11
Houston	-	-	-	-	-		.182	11	2	0	0
Los Angeles	-	-	-	-	-		.417	12	5	0	2
Montreal	-	-	-	-	-		.273	11	3	0	3
New York (NL)	-	-	-	-	-		.182	11	2	0	0
Philadelphia	-	-	-	-	-		.250	8	2	0	0
Pittsburgh	-	-	-	-	-		.455	11	5	1	2
San Diego	.231	13	3	1	4		.200	25	5	2	7
San Francisco	.231	13	3	0	1		.280	25	7	1	3
Pre-All Star	.269	334	90	13	52		.276	1048	289	41	137
Post-All Star	.331	266	88	16	52		.311	1175	366	57	192
vs. Left	.304	184	56	8	39		.290	630	183	20	97
vs. Right	.293	416	122	21	65		.296	1593	472	78	232
Grass	.301	239	72	8	35		.293	895	262	28	122
Turf	.294	361	106	21	69		.296	1328	393	70	207
As PH	.000	2	0	0	1		.286	7	2	0	2
As DH	.236	127	30	5	25		.290	556	161	27	80
March/April	.208	77	16	3	9		.229	210	48	8	24
May	.303	109	33	4	18		.288	316	91	17	40
June	.284	102	29	3	19		.307	384	118	11	62
July	.286	105	30	8	22		.269	386	104	16	46
August	.385	96	37	7	19		.342	476	163	26	87
Sept/Oct	.297	111	33	4	17	- 1	.290	451	131	20	70

MAJORLEAGUE FIELDINGTOTALS

YEAR	POSITION	PCT	G	PO	Α	Е	TC	DP
2000	3B	.939	37	24	53	5	82	3
2001	3B	.918	73	41	126	15	182	13
	1B	.966	19	129	15	5	149	13
2002	1B	.987	45	354	21	5	380	41
	3B	.929	14	14	25	3	42	1
2003	1B	1.000	22	166	12	0	178	23
	3B	.833	8	7	8	3	18	2
	RF	.970	102	190	5	6	201	1
2004	1B	.997	38	262	27	1	290	24
	3B	.943	87	69	129	12	210	12
	LF	1.000	8	17	0	0	17	0
	RF	.000	1	0	0	0	0	0
Totals	1B	.989	124	911	75	11	997	101
	3B	.929	219	155	341	38	534	31
	LF	1.000	8	17	0	0	17	0
	RF	.970	103	190	5	6	201	1

CAREERBY PARK

PARK	AVG	AB	Н	HR	RBI
Ameriquest Field	.271	70	19	4	8
Angel Stadium of Anaheim	.237	59	14	1	3
Bank One Ballpark	.400	10	4	0	0
Comerica Park	.261	23	6	3	6
Coors Field	.333	9	3	0	0
Dolphins Stadium	.233	43	10	1	7
Fenway Park	.263	137	36	3	17
Metrodome	.250	48	12	3	9
Jacobs Field	.224	58	13	0	8
Kauffman Stadium	.365	52	19	1	5
Minute Maid Park	.182	11	2	0	0
Network Associates Col.	.352	54	19	2	8
Olympic Stadium	.273	11	3	0	3
Camden Yards	.296	125	37	6	20
PETCO Park	.231	13	3	1	4
SBC Park	.333	12	4	1	2
Safeco Field	.350	40	14	3	8
Rogers Centre	.378	148	56	11	19
Tropicana Field	.287	1112	319	56	174
Turner Field	.125	8	1	0	0
U.S. Cellular Field	.327	55	18	1	6
Wrigley Field	.583	12	7	0	2
Yankee Stadium	.317	104	33	1	18

ORGANIZATION 20 + HIT STREAKS

Aubrey Huff - 28 games August 10 - September 7, 1999 with Orlando Marcus McCain - 22 games July 23-August 14, 1996 with Butte Joey Gomes - 22 games May 7-29, 2003 with Bakersfield Matt Diaz - 22 games June 20-July 11, 2004 with Durham Carl Crawford-20 games April 18 - May 9, 2000 with Charleston Jason Pridie - 20 games July 3-24, 2002 with Princeton Colt Simmons - 20 games April 13-May 8, 2004 with Charleston



Scott Left-Hande@itcher

Kazmir

Scott Edward Kazmir Born: 1-24-84 Bats:L Throws: L

HT: 6'0" WT: 170
ResidenceHouston.TX

Birthplace:Houston,TX **Residence**Houston,TX **Acquired:** From the NewYork Mets on July 30,2004 along with RHP Jose Diaz in exchange for RHPVictor Zambrano and RHP Bartolome Fortunato

Tenure: 42 days

ContractStatus:Signed thru 2005 SigningScout: Dave Lottsfeld 26

X-Ray Report

- The name is pronounced Kas-mer and is of Czechoslovakian-Polish descent.
- His father, Eddie Kazmir, works for a company named Gulf States Abrasive Manufacturing, which is owned by Ed Dunn, father of Reds outfielder Adam Dunn. Although five years apart, Scott and Adam, had the occasional wiffle ball game against each other.
 - He runs a 6.7 in the sixty.

2004 Season

- Acquired the day before the trading deadline on July 30 from the New York Mets along with RHP Jose Diaz in exchange for RHP Victor Zambrano and RHP Bartolome Fortunato.
- Was assigned to AA Montgomery, but was there for just 3 weeks before promotion to the Rays...Became the youngest pitcher in the majors this season and the 2nd youngest in Rays' history when he made his major league debut at Seattle on Aug 23 at the age of 20 years, 7 months...Threw 5 scoreless innings as the Rays won, 9-0...The first batter he faced was 2004 AL Batting champion Ichiro and he got him on a groundout to SS...In the last 30 years, only 9 pitchers have won their major league debut at a younger age...Was the youngest pitcher to win his major league debut via shutout since Mike Norris with the A's on April 10, 1975.
- Was the 6th Ray to record the win in his major league debut: also Rolando Arrojo (1998), Mickey Callaway (1999), Joe Kennedy (2001), Seth McClung (2003) and Doug Waechter (2003)...Arrojo, Callaway and Kennedy were also starting assignments

Youngest To Win Major League Debut Since 1974

years, 5 months	3-2, at Houston on April 7, 1984	(IP-5, H-3, R-1)
) years, 0 months	4-1, at Arizona on Sept. 9, 2003	(IP-6, H-4, R-1)
0 years, I month	9-0, vs. Chicago on April 10, 1975	(IP-9, H-3, R-0)
years, 3 months	10-4, at San Diego on June 1, 2003	(IP-5.2, H-10, R-3)
years, 3 months	9-3, vs. San Francisco on July 13, 1997	(IP-6.0, H-4, R-3)
years, 5 months	4-2, at California on May 4, 1981	(IP-6, H-4, R-2)
years, 5 months	13-8, vs. San Diego on July 30, 1976	(IP-3, H-5, R-2)
years, 6 months	5-1, at Toronto on June 28, 1996	(IP-5.2, H-2,R-0)
years, 7 months	4-1, Milwaukee on April 11, 1985	(IP-7, H-5, R-1)
years, 7 months	9-0, at Seattle on August 24, 2004	(IP-5, H-4, R-0)
	years, 0 months 0 years, 1 month 1 years, 3 months 1 years, 3 months 1 years, 5 months 1 years, 5 months 1 years, 6 months 1 years, 7 months	years, 0 months 0 years, 1 month 1 years, 3 months 2 years, 3 months 3 years, 3 months 4-I, at Arizona on Sept. 9, 2003 9-0, vs. Chicago on April 10, 1975 10-4, at San Diego on June 1, 2003 9-3, vs. San Francisco on July 13, 1997 4-2, at California on May 4, 1981 13-8, vs. San Diego on July 30, 1976 5-I, at Toronto on June 28, 1996 4-I, Milwaukee on April 11, 1985

On Sept. 14, at 20 years, 8 months, 21 days, he became the youngest left-handed pitcher to beat the American League champion Red Sox at Fenway since Hal Newhouser did it for the Tigers on Aug 3, 1941, at the age of 20 years, 2 months, 13 days. Kazmir defeated Pedro Martinez, 5-2. He became just the 11th rookie ever to beat the 3-time Cy Young Award winner...His line (IP-6, H-3, R-0, BB-3, SO-9)

	ungest in	tne		
SS	B.J. Upton	TB	08/21/84	Age: 19
SS	Andres Blanco	KC	04/11/84	Age: 19
С	Dioner Navarro	NYY	02/09/84	Age: 20
P	Scott Kazmir	TB	01/24/84	Age: 20
SS	Jose Lopez	Sea	11/24/83	Age: 20
Ρ	Zack Greinke	KC	10/21/83	Age: 20
Ρ	Edwin Jackson	LA	09/09/83	Age: 21
С	Rene Rivera	Sea	07/31/83	Age: 21
2B	Jose Reyes	NYM	06/11/83	Age: 21

- In 2 games against the Red Sox he was I-0 and allowed 3 hits, no runs, 4 walks and fanned I5 in 9.1 innings....On Sep 27 at home vs. the Red Sox, he was ejected with one out in the 4th inning after hitting back-to-back batters (Manny Ramirez and Kevin Millar)...Had not allowed a hit at the time of his ejection and had fanned 6.
- Pitched at 3 minor league stops, beginning the year at Class A St. Lucie, then at AA Binghamton before the trade.
- In 19 starts was a combined 4-5 with a 2.50 ERA (IP-101, H-79, SO-104)....Two starts before
 the trade on July 20 vs. New Hampshire (Blue Jays) he posted career highs in innings pitched
 (8.0) and a season high in strikeouts (10) but lost 2-0.
- · Missed most of May with a strained oblique muscle.
- Won his Montgomery debut 11-1 at Carolina (Marlins) on Aug. 1 (5.0-IP, 3-H, 0-R, 3-BB, 8-SO).
- In 2004, Baseball America listed him as the 12th-best prospect in all of minor league baseball and the 3rd-best pitching prospect behind RHP Edwin Jackson and LHP Greg Miller, both in the Dodgers organization.
- · Was invited to Mets camp as a non-roster invitee.

Career Highlights

- During his minor league career he has struck out 11.15 batters per 9 innings and has held opponents to a .207 average (163-788)...In 49 career minor league starts he has allowed more than 6 hits only once: August 4, 2004 when he allowed 7 in a loss to Chattanooga (Reds) pitching for AA Montgomery.
- He has had more strikeouts than hits allowed in 36 of his 49 starts and has allowed 3 hits or less in 27 of his 49 starts
- In **2003**, led all minor league starting pitchers in strikeouts per nine innings (11.94)...Had 145 strikeouts in 109.1 innings...Also was 5th in batting average against (.202).
- Named the Mets best prospect and the 11th best prospect in all of minor league baseball by Baseball America.
- Had a then career-high 11 strikeouts (in 5 innings) June 14, 2003 vs. Savannah (Expos) while pitching for Capital City.
- Made 2 postseason appearances in 2003 and was I-0 and didn't allow a run in 9.1 innings (SO-I2) to help lead Port St. Lucie to the Florida State League championship...Was the winning pitcher in the FSL title clinching game on Sep 9 at Dunedin.
- Named Baseball America's top left-handed minor league pitcher in 2002...Opponents batted .089 (5-56) off him in 5 appearances for Class A Brooklyn.

AmateurCareer

 Named Baseball America's High School Player of the Year in 2002 and was all-state at Cypress Falls High School in Houston, TX... Went 11-2 that season as a senior with one save and a 0.37 ERA in 75 innings... Allowed 19 hits, 19 walks and fanned 175.



- His 175 strikeouts broke Josh Beckett's single season state record (172 Ks)...Threw six no-hitters during his high school career as well as a 19 strikeouts, one-hitter...Threw 4 consecutive no-hitters as a junior.
- Also batted .310 with 3 home runs and 21 RBI as a senior at Cypress Falls.
- Was the quarterback of the football team as a freshman and sophomore before concentrating solely on baseball.
- He and B.J. Upton helped the United States Junior Olympic team earn a silver medal in 2001 in Camaguey, Cuba...Despite being ill, he struck out 33 batters in 16.0 innings and recorded a 13.0 scoreless innings streak during the tournament.
- His high school teammate, righthanded pitcher Clint Everts was also taken in the first round of the 2002 draft (5th overall) by Montreal...The duo became only the 4th pair of high school teammates to be selected in the first round of the draft. Everts was a combined 9-5 with a 2.45 ERA last season at Savannah (Class A South Atlantic League) and Brevard (Class A Florida State League).

YR	CLUB	W - L	ERA	G	GS	CG	SHO	SV	IP	Н	R	ER	HR	НВ	ВВ	IB	so	WP	ВК
2002	Brooklyn	0 - 1	0.50	5	5	0	0	0	18.0	5	2	1	0	2	7	0	34	0	0
2003	Capital City	4 - 4	2.36	18	18	0	0	0	76.1	50	26	20	6	3	28	0	105	12	1
	St. Lucie	1 - 2	3.27	7	7	0	0	0	33.0	29	15	12	0	2	16	0	40	2	0
2004	St. Lucie	1 - 2	3.42	11	11	0	0	0	50.0	49	20	19	3	0	22	0	51	5	0
	Binghamton	2 - 1	1.73	4	4	0	0	0	26.0	16	6	5	0	3	9	0	29	1	0
	Montgomery	1 - 2	1.44	4	4	0	0	0	25.0	14	7	4	0	1	11	0	24	1	0
	TAMPA BAY	2 - 3	5.67	8	7	0	0	0	33.1	33	22	21	4	2	21	0	41	3	0
Minor	League Totals	9 - 12	2.40	49	49	0	0	0	228.1	163	76	61	9	11	93	0	283	21	1
Major	League Totals	2 - 3	5.67	8	7	0	0	0	33.1	33	22	21	4	2	21	0	41	3	0

¹⁻ Selected by the New York Mets in the first round (15th overall) of the 2002 June Draft...Signed by Dave Lottsfeld.

Career Bests

Longest Outing: 6.0 IP, 2x-last 10/2/04 @ Detroit; **Strikeouts:** 9, 9/14/04 @ Boston; **Walks:** 6, 9/3/04 vs. Detroit; **Win Streak:** 1G, 2x-last 9/14/04; **Loss Streak:** 2G, 9/19/04-current; **HR Allowed:** 2, 10/2/04 @ Detroit

				20	04							CAF	RE	ER		
	W	L	Sv	ERA	G	IP	Н	ER	W	L	Sv	ERA	G	IP	Н	ER
Total	2	3	0	5.67	8	33.1	33	21	2	3	0	5.67	8	33.1	33	21
Home	0	1	0	4.32	2	8.1	4	4	0	1	0	4.32	2	8.1	4	4
Away	2	2	0	6.12	6	25.0	29	17	2	2	0	6.12	6	25.0	29	17
Boston	1	0	0	0.00	2	9.1	3	0	1	0	0	0.00	2	9.1	3	0
Detroit	0	2	0	6.55	2	11.0	9	8	0	2	0	6.55	2	11.0	9	8
New York (AL)	0	0	0	3.00	1	3.0	2	1	0	0	0	3.00	1	3.0	2	1
Oakland	0	0	0	15.00	1	3.0	9	5	0	0	0	15.00	1	3.0	9	5
Seattle	1	0	0	0.00	1	5.0	4	0	1	0	0	0.00	1	5.0	4	0
Toronto	0	1	0	31.50	1	2.0	6	7	0	1	0	31.50	1	2.0	6	7
Post-All Star	2	3	0	5.67	8	33.1	33	21	2	3	0	5.67	8	33.1	33	21
As Starter	2	3	0	5.93	7	30.1	31	20	2	3	0	5.93	7	30.1	31	20
As Reliever	0	0	0	3.00	1	3.0	2	1	0	0	0	3.00	1	3.0	2	1
Grass	2	1	0	3.91	5	23.0	23	10	2	1	0	3.91	5	23.0	23	10
Turf	0	2	0	9.58	3	10.1	10	11	0	2	0	9.58	3	10.1	10	11
August	1	0	0	5.63	2	8.0	13	5	1	0	0	5.63	2	8.0	13	5
Sept/Oct	1	3	0	5.68	6	25.1	20	16	1	3	0	5.68	6	25.1	20	16

MAJORLEAGUE FIELDINGTOTALS

YEAR	PCT	G	PO	Α	E	TC	DP
2004	.833	8	2	3	1	6	0

CAREER BY PARK

PARK	W	L	S	ERA	G	IP	Н	ER	
Comerica Park	0	1	0	6.00	1	6.0	5	4	
Fenway Park	1	0	0	0.00	1	6.0	3	0	
Network Associates Col.	0	0	0	15.00	1	3.0	9	5	
Safeco Field	1	0	0	0.00	1	5.0	4	0	
Rogers Centre	0	1	0	31.50	1	2.0	6	7	
Tropicana Field	0	1	0	4.32	2	8.1	4	4	
Yankee Stadium	0	0	0	3.00	1	3.0	2	1	

²⁻ Acquired by the Tampa Bay Devil Rays along with FHP Jose Diaz, in exchange for RHP Victor Zambrano and RHP Bartolome Fortunato, July 30, 2004.



Travis

First Baseman

Lee

Travis Reynolds Lee
Born: 5-26-75
Bats: L Throws: L

HT: 6'3" **WT:** 225

Birthplace:San Diego, CA Residence:San Diego, CA

Acquired: Signed as a free agent on February 6, 2005

Tenure: 8 years

ContractStatus:Signed through 2005

SigningScout: Steve Springer



X-Ray Report

Travis signed with the Devil Rays on Super Bowl Sunday, exactly two years to the day he signed his first contract with the club.

Career

- Is major league baseball's all-time career fielding pct. leader among first baseman with 750 or more games played...Has finished in the top 3 in his league in fielding all 5 years in which first base was his primary position: 1998 (2nd); 1999 (1st); 2001 (3rd); 2002 (3rd) and 2003 (2nd).
- With the Rays in 2003, he set an American League record for most consecutive errorless games by a first baseman when he went 121 games without a miscue, May 9- Sep 28.
- In the three seasons prior to 2004, including his 2003 season with Tampa Bay, Lee averaged .266 with 32 doubles, 17 home runs and 77 RBI.

Career Fielding Percentage

 2. Steve Garvey
 .996

 3. Don Mattingly
 .996

 4. Tino Martinez
 .996

 5. Wes Parker
 .996

 6. J.T. Snow
 .995

 7. Todd Helton
 .995

 8. David Segui
 .995

 9. John Olerud
 .995

 10. Rico Brogna
 .995

2004 Season

- After the Rays and Lee mutually agreed that the option in his contract for 2004 would not be exercised on Oct 30, 2003, Lee signed with the Yankees on March 2, 2004.
- Suffered a torn labrum in his left shoulder and made two trips to the disabled list...Appeared in only 7 games (4 starts) all season.
- Was first placed on the DL on March 29 and returned to active duty on April 17. Two weeks later (May I) he returned to the DL and underwent season-ending surgery on May II. The surgery was performed by Dr. Lewis Yocum.

Highlights

■Started 141 games at first base for the Rays in 2003 – 3rd most in the AL- and had the 2nd highest fielding percentage among major league first basemen just behind Chicago's Paul Konerko (.9979 to .9977). Led the Rays in walks (64) and was 2nd in on-base pct. (.348), doubles (37), home runs (19) and extra base hits (59)...His 37 doubles were a career-high...Drove in 26 game-tying or go-ahead runs, tied with Rocco Baldelli for 2nd most on the club...Had 59 extra base hits, only 3 American League first basemen had more.

- The Rays' 10 "walk-off" wins were 2nd most in the AL and Lee was responsible for driving home the winning run in three of them...Only Fred McGriff - with 3 in 2000 - has produced that many walk-off RBI in one season for the Rays...Batted a club-high .344 (31-90) in July, the Rays' first ever winning mark that month.
- Had a career-high 12-game hit streak Sep 2-13 when he batted .314 (11/35)...Was on the DL from April 14-28 (strained right oblique)... Injury occurred April 13 at New York...Missed 13 games.
- His .996 fielding % (1343 TC, 6 E) in 2002 with Philadelphia was 3rd-best among NL 1st basemen...Did not make his first error until June 18 vs. CWS, 67th game of the season.
- In 2001, reached career highs in G (157), R (75), 2B (34), RBI (90) and BB (71)...Hit GW, 2-out, 0-2, 3-run HR off Ugueth Urbina in 9th inning May 25 vs. MTL...Hit 2 GW HR (9th and 10th inn) during a 3-game series at BAL, July 6-8...Ranked 3rd among NL 1st basemen with a .996 fielding %, but ranked 2nd in putouts (1332) and 4th in total chances (1413).
- Began 2000 season with ARI, playing mostly RF...Placed on DL May 25, with a strained right groin... Reinstated from DL, June 9...Last played the outfield on August 8, 2000 for the Phillies vs. San Diego....Traded to PHI with three others, July 26, for Curt Schilling... Made 52 starts for Phils, 43 at 1st base, 9 in LF.
- Led all NL 1st basemen in fielding % (.997) in <u>1999</u>...Hit first career grand slam, April 12 vs. LA (Chan Ho Park); 3rd career 5-RBI game...Hit 2nd grand slam, May 18 at SF (Rich Rodriguez)...Stole all 17 bases before All-Star break; did not attempt a steal in 2nd half...Scored at least one run (17 total) in 11 straight games, May 30-June 9...Had 0-30 drought, July 18-Aug. 2.
- Severely sprained his left ankle during batting practice at Bank One Ballpark on Aug. 15, disabling him through Sept. 9...Due to injury, he was not on Division Series roster.
- ■Made jump to majors in **1998** after just one season in the minors...Finished 3rd in NL Rookie of the Year balloting behind Kerry Wood and Todd Helton.
- Led NL rookies in walks (67); finished 2nd in HR (22), on-base % (.346) and total bases (241);
 3rd in runs (71), hits (151), multi-hit games (40) and slugging % (.429).
- Had 1st major league hit March 31 vs. COL's Darryl Kile 1st in Diamondbacks history...Hit 1st ML HR in same game (Kile) in 6th – 1st HR, RBI and run in Diamondbacks history.
- Hit 2 HR twice, June 13 vs. STL and June 26 vs. SEA... Had 5 RBI twice, June 13 vs. STL and Sept. 14 vs. SF.
- · Strained left groin during rundown July 24 at LA...On DL July 25-Aug. 8.
- His 3 errors were 2nd-lowest total among NL 1st basemen, behind only J.T. Snow.
- Teamed with Hall of Famer George Brett and country music star Tim McGraw to win the Rookie Skills Competition at the 1998 All-Star Game.

AmateurCareer

- Attended San Diego State University where he was the 1996 Golden Spikes Award winner as the country's outstanding amateur player.
- Was first baseman for the 1996 U.S. Olympic team...Hit .382 during Atlanta games...Hit .427 during Pre-Olympic tour...Set USA Baseball single-season record for HR (17)...Committed 2 errors in 350 chances.
- Originally selected by MIN as the 2nd overall pick in June Draft behind pitcher Kris Benson...Declared a free agent and signed with ARI.
- Is a 1993 graduate of Capital High School (WA) where he was a teammate of former Ray Jared Sandberg.

Personal/Misc

 Married, Andrea Clark (11/4/00). The coupled celebrated the birth of their first child on January 29, a boy, Dane.

Year	Club	AVG	G	AB	R	Н	2B	3B	HR	RBI	SH	SF	НВ	BB	IBB	SO	SB	CS	GDP	SLG	OBP	Ε
1997	High Desert	.363	61	226	63	82	18	1	18	63	0	3	3	47	6	36	5	1	8	.690	.473	1
	Tucson	.300	59	227	42	68	16	2	14	46	0	1	2	31	2	46	2	0	10	.573	.387	3
1998	ARIZONA	.269	146	562	71	151	20	2	22	72	0	1	0	67	5	123	8	1	13	.429	.346	3
1999	ARIZONA	.237	120	375	57	89	16	2	9	50	0	3	0	58	4	50	17	3	10	.363	.337	3
2000	ARIZONA	.232	72	224	34	52	13	0	8	40	0	1	0	25	1	46	5	1	6	.397	.308	4
	El Paso	.200	3	10	0	2	0	0	0	0	0	0	0	2	0	1	0	0	1	.200	.333	0
	Tucson	.367	7	30	4	11	4	0	0	3	0	0	0	1	0	6	1	0	1	.500	.387	0
	PHILADELPHIA	.239	56	180	19	43	11	1	1	14	0	1	2	40	0	33	3	0	6	.328	.381	0
2001	PHILADELPHIA	.258	157	555	75	143	34	2	20	90	1	9	4	71	5	109	3	4	15	.434	.341	6
2002	PHILADELPHIA	.265	153	536	55	142	26	2	13	70	0	2	0	54	10	104	5	3	12	.394	.331	6
2003	TAMPA BAY	.275	145	542	75	149	37	3	19	70	1	6	0	64	4	97	6	2	13	.459	.348	3
2004	Tampa	.250	4	16	2	4	1	0	0	3	0	0	0	1	0	4	0	0	1	.313	.294	0
	NEW YORK	.105	7	19	1	2	1	0	0	2	0	0	0	1	1	3	0	0	2	.158	.150	0
Minor L	eague Totals	.328	134	509	111	167	39	3	32	115	0	4	5	82	8	93	8	1	21	.605	.423	4
Rays To	otals	.275	145	542	75	149	37	3	19	70	1	6	0	64	4	97	6	2	13	.459	.348	3
Americ	an League Totals	.269	152	561	76	151	38	3	19	72	1	6	0	65	5	100	6	2	15	.449	.342	3
Nationa	al League Totals	.255	704	2432	311	620	120	9	73	336	1	17	6	315	25	465	41	12	62	.402	.340	22
Major L	eague Totals	.258	856	2993	387	771	158	12	92	408	2	23	6	380	30	565	47	14	77	.411	.340	25

¹⁻Selected by Minnesota Twins in first round (2nd overall) of the 1996 June Draft

Career Bests

Hits: 5, 6/9/99 vs. Chicago (NL); HittingStreak: 11 G, 6/19-30/98; RBI: 5, 3x last 4/12/99 vs. Los Angeles; Runs: 3, 5x last 4/24/01 @ San Diego; HR: 2, 5x last 9/23/01 vs. Florida; GrandSlams: 3. 4/12/99 vs. Los Angeles (Chan Ho Park), 5/18/99 @ San Francisco (Rich Rodriguez), 8/11/01 vs. Los Angeles (Eric Gagne); Walks: 3, 9/9/01 @ Montreal; Strikeouts: 4, 5/18/02 @ Arizona; StolenBases: 2, 3x last 5/19/00 @ New York (NL)

_		20	04				CAREER								
	Avg	AB	Н	HR	RBI		Avg	AB	Н	HR	RBI				
Total	.105	19	2	0	2		.258	2993	771	92	408				
Home	.000	5	0	0	0		.256	1466	375	49	214				
Away	.143	14	2	0	2		.259	1527	396	43	194				
Anaheim	-	-	-	-	-		.167	60	10	1	7				
Baltimore	-	-	-	-	-		.310	100	31	5	17				
Boston	.143	14	2	0	2		.211	90	19	4	11				
Chi. White Sox	.000	5	0	0	0		.184	38	7	1	1				
Cleveland	-	-	-	-	-		.243	37	9	1	5				
Detroit	-	-	-	-	-	1	.314	35	11	1	3				
Kansas City	-	-	-	-	-	1	.269	26	7	1	5				
Minnesota	-	-	-	-	-	1	.200	35	7	0	1				
N.Y. Yankees	-	-	-	-	-	1	.286	77	22	2	11				
Oakland	-	-	-	-	-		.290	69	20	0	8				
Seattle	-	-	-	-	-		.364	55	20	4	14				
Гатра Вау	-	-	-	-	-		.500	10	5	1	2				
Texas	-	-	-	-	-		.296	71	21	4	8				
Toronto	-	-	-	-	-		.306	72	22	3	12				
Arizona	-	-	-	-	-		.283	53	15	3	7				
Atlanta	-	-	-	-	-		.247	186	46	6	20				
Chi. Cubs	-	-	-	-	-		.260	100	26	2	10				
Cincinnati	-	-	-	-	-		.197	137	27	3	13				
Colorado	-	-	-	-	-	1	.285	158	45	5	20				
Florida	-	-	-	-	-	1	.283	205	58	6	31				
Houston	-	-	-	-			.227	150	34	3	19				
Los Angeles	-	-	-	-			.237	152	36	3	23				
Milwaukee	-	-	-	-			.266	79	21	2	16				
Montreal	-	-	-	-	-	1	.225	178	40	5	23				
N.Y. Mets	-	-	-	-	-		.273	209	57	6	27				
Philadelphia	-	-	-	-	-	1	.219	73	16	3	9				
Pittsburgh	-	-	-	-			.264	106	28	2	18				
St. Louis	-	-	-	-	-	1	.286	112	32	5	13				
San Diego	-	-	-	-	-	1	.243	185	45	6	25				
San Francisco	_	_	_	_	_		.252	135	34	4	29				

²⁻Signed by the Arizona Diamondbacks as a free agent, October 15, 1996...Signed by Steve Springer.

³⁻Acquired by the Philadelphia Phillies with LHP Omar Daal, RHP Vincente Padilla and RHP Nelson Figueroa in exchange for RHP Curt Schilling. 4-Signed by the Tampa Bay Devil Rays as a free agent, February 6, 2003.

⁵⁻Signed by the New York Yankees as a free agent, March 2, 2004.

⁶⁻Signed by the Tampa Bay Devil Rays as a free agent, February 6, 2005.

	2004 Avg AB H HR RBI .105 19 2 0 2						CAI	REE	R	
	Avg	AB	Н	HR	RBI	Avg	AB	Н	HR	RBI
Pre All-Star	.105	19	2	0	2	.261	1752	458	62	249
Post All-Star	-	-	-	-	-	.252	1241	313	30	159
vs. Left	.000	6	0	0	0	.254	828	210	22	119
vs. Right	.154	13	2	0	2	.259	2165	561	70	289
Grass	.105	19	2	0	2	.267	1804	481	56	261
Turf	-	-	-	-	-	.244	1189	290	36	147
As PH	.000	1	0	0	0	.250	32	8	0	6
As DH	-	-	-	-	-	.286	7	2	1	2
March/April	.105	19	2	0	2	.255	514	131	18	61
May	-	-	-	-	-	.253	522	132	18	76
June	-	-	-	-	-	.270	545	147	21	85
July	-	-	-	-	-	.269	472	127	12	66
August	-	-	-	-	-	.236	487	115	10	63
Sept/Oct	-	-	-	-	-	.263	453	119	13	56

MAJORLEAGUE FIELDINGTOTALS

	,, –,,							
Year	Position	PCT	G	PO	Α	Е	TC	DP
1998	1B	.998	146	1269	100	3	1372	104
1999	1B	.997	114	802	62	3	867	65
	OF	1.000	2	3	0	0	3	0
2000	1B	.996	70	449	43	2	494	58
	OF	.984	66	124	3	2	129	1
2001	1B	.996	156	1332	75	6	1413	121
2002	1B	.996	148	1261	75	6	1342	120
2003	1B	.998	142	1223	100	3	1326	117
2004	1B	1.000	6	44	4	0	48	2
Totals	1B	.997	782	6380	459	23	6862	587
	OF	.985	68	127	3	2	132	1

CAREER BY PARK

PARK	AVG	AB	Н	HR	RBI
Ameriquest Field	.265	34	9	0	0
Angel Stadium of Anaheim	.120	25	3	0	2
Bank One Ballpark	.279	595	166	22	104
Busch Stadium	.309	68	21	1	3
Cinergy Field	.194	67	13	1	4
Comerica Park	.292	24	7	0	2
Coors Field	.271	70	19	2	9
Dodger Stadium	.186	70	13	1	4
Dolphins Stadium	.245	106	26	2	13
Fenway Park	.182	44	8	1	5
Metrodome	.200	15	3	0	1
Jacobs Field	.267	30	8	1	5
Kauffman Stadium	.417	12	5	1	5
Miller Park	.368	19	7	0	7
County Stadium	.200	15	3	1	2
Minute Maid Park	.237	38	9	2	9
3Com Park	.171	35	6	1	5
Network Associates Col.	.271	48	13	0	7
Olympic Stadium	.206	97	20	2	12
Camden Yards	.260	50	13	2	9
PNC Park	.348	23	8	1	7
Qualcomm Stadium	.245	98	24	4	12
Rogers Centre	.371	35	13	2	8
SBC Park	.281	32	9	2	7
Safeco Field	.333	33	11	2	8
Shea Stadium	.277	119	33	3	13
Astrodome	.316	38	12	0	4
Three Rivers Stadium	.200	10	2	0	0
Tropicana Field	.267	273	73	10	31
Turner Field	.308	91	28	4	10
U.S. Cellular Field	.313	16	5	0	0
Veterans Stadium	.235	663	156	22	90
Wrigley Field	.231	65	15	0	3
Yankee Stadium	.286	35	10	2	7



lulio

Infielder

Born:||-|6-75

Bats:R Throws: R

HT: 6'1"

WT: 170

Birthplace:Barahona, DR Residence:Kissimmee, FL

Acquired: Signed as a free agent on May 15, 2003

Tenure: 4 years, 152 days

ContractStatus:Signed through 2005 SigningScout: Chuck Edmondson

2004 Season

- Made 155 starts, tied with Aubrey Huff for the club high: 142 at shortstop, 8 at second base and
- Finished tied for 3rd with Pittsburgh's Jack Wilson in doubles among major league shortstops with 41, only the 2nd Ray to get 40+ doubles in a season (also Aubrey Huff with 47 in 2003)... Was tied for 6th overall in the AL with Cleveland's Travis Hafner and Baltimore's Melvin Mora...Had 25 doubles on the road, 3rd in the AL., including 3 at KC on September 11, tying the club record.
- Was tied for 8th in the AL with 21 steals and was fifth in the league with 7 steals of third base... Was one shy of his career high for steals (22 in 2000 with Houston).
- Was 6th among major league shortstops with 75 RBI.
- Had the AL's 11th best batting average on the road at .314 (tied with Seattle's Randy Winn).
- Batted .309 (47-152) with runners in scoring position and .421 (8-19) with the bases loaded, both club highs...Also led the club with eight bunt singles.
- Made 10 of his 25 errors at shortstop in September...Only KC's Angel Berroa (28) had more errors among AL shortstops...Moved to 2B briefly in August upon the promotion of rookie Bl Upton from AAA Durham.
- Batted .316 (31-98) in June when the Rays went 20-6, their best month ever...Also batted .318 (14-44) during the Rays 12-game win streak, June 9-22.
- His home run at Boston Aug. 9 off Terry Adams was his only round tripper in his last 87 games of the season.
- Batted .324 (55-170) when he was batting 2nd in the order.
- Had the Rays first ever 5-hit game (June 24 at Toronto) in the franchise's 1,039th game, a 19-13 win, most runs scored in club history...Three weeks before (June 4 at Baltimore) he also became the first Devil Ray ever to score 4 runs in a game. It came in game #1,023.
- June 13 vs. Colorado, he singled home Carl Crawford to give the Rays the 3-2 walk-off win, their 3rd sudden death victory of that homestand.
- Tied his career high May 14 at CLE with 5 RBI, 3rd time, first this season... Capped the game with a game-tying HR in the 9th inning in an 11-pitch at-bat off Rafael Betancourt.
- · His home run off Pat Hentgen on June 22 gave him 5 straight games with a home run at SkyDome extending back to 2003.

Career Highlights

■ Began the **2003** season with Houston but was released on May 9 and signed with the Rays on May 16...Started 114 of 118 games after joining the Rays and finished with a career-high 15 home runs, 6th among AL shortstops and five more than any Devil Ray shortstop before him...Rays shortstops had hit only 36 home runs in the first 5 seasons combined.

- Rays shortstops led by Lugo combined for 19 home runs, 78 RBI and a .280 batting average...Only two other clubs in the majors matched each of those numbers from that position: Boston (.300, 29 HR, 108 RBI) and Texas (.294, 46 HR, 117 RBI).
- His 55 RBI combined with Tampa Bay and Houston were 14 more than his previous career high...His 52 RBI as a Ray set a then club record for a shortstop (prev. 46 by Chris Gomez in 2002).
- Made 16 errors in his first 83 games with Rays, but only one in his last 34.
- Batted a combined .271 (135-498) with 15 HR and 55 RBI in 139 games with the Rays and Astros.
- Hit 10 home runs in his last 38 games of the season...Homered in 4 straight games, Sept. 22-25, all at Toronto...Rays record for HR in consecutive games is 5 by Jose Canseco in 1999.
- Homered against some of the stinglest pitchers in the AL: Roy Halladay, Joel Pineiro, CC Sabathia, and Kelvim Escobar, all of who were among the leaders in HR/IP ratios.
- Batted .300 (77-257) with 12 home runs and 37 RBI after the All-Star Break, one of only 2 Rays .300 or better after the Break...His best month was September when he batted .313 (30-96) with 5 home runs and 13 RBI.
- Batted .314 (77-245) in his last 66 games (starting July 19) raising his average from .235 to final, season high .275...Hit safely in 16 of his last 18 games, .352 (25-71) including his last 7 games (.379, 11-29, HR-4, RBI-6).
- Led the club with 8 bunt singles and 7 sacrifice bunts...Put 22 bunts in play, tied for 6th most in the AL.
- Batted 40 points higher with runners on base (.295) than with the bases empty (.255).
- Aug. 24 at SAFECO got 3 extra-base hits in a game for the first time in his career...included
 was his 10th HR, tying his career high (2000 and 2001) and tying the club record for most HR
 by a shortstop (Chris Gomez-2002).
- Homered to lead off the Rays' game Aug. 22 off CLE's C.C. Sabathia, the Rays' first leadoff HR since Randy Winn, July 13, 2002 vs. Seattle...it was the 13th leadoff HR in TB history and he's the 6th to do it...was his 4th career leadoff HR.
- Aug. 18 @ CLE became the first Devil Ray shortstop to hit 2 home runs in a game (Billy Traber, Danys Baez)...It was the 2nd 2-homer game of his career: also did it on June 18, 2002, for Houston vs. Texas.
- Had the first two 5-RBI games of his career: Aug. 4 vs. TOR and June 13 vs. PIT which included
 his 2nd career grand slam (off Brian Boehringer)...was his first since April 27, 2001 vs. Florida
 off Brad Penny.
- Had a pair of ninth inning doubles vs. Pittsburgh on June 14, only the 2nd Devil Ray to get two
 extra base hits in an inning (also Jared Sandberg, 6/11/02 vs. LA).
- Had his **2002** season cut short with a broken left ulna (bone in forearm) after he was hit by a pitch Aug. 12 at Chicago by Kerry Wood…underwent season-ending surgery on Aug. 14 to repair the fracture, performed by Dr. Tom Mehlhoff.
- Became the everyday shortstop on April 17 with Adam Everett optioned to the minors...recorded just eight errors over 88 games (81 starts) at shortstop...did not commit a miscue over his first 18 games (13 starts).
- Cracked his first leadoff homer of the year and third of his ML career July 12 vs. Cincinnati.
- Recorded the first multi-home run game of his career on June 16 vs. Texas, hitting two home runs off Kenny Rogers in a 7-6 win.
- 2001 was his first full season as Houston's starting shortstop...also played six games in left field (one start), two games in right field, and two games at second base.
- Homered twice in three at-bats against Arizona's Curt Schilling (July 3) and Randy Johnson (July 4) in three at-bats...home run off Schilling on July 3 broke a 143 at-bat homerless streak drought.
- · Began the season with eight home runs in his first 127 at-bats.
- Career-high four runs scored on lune 18 tied the team high in 2001.



LUGO continued

- Led off consecutive games (May 13-14) at Cincinnati with a home run, becoming the first Houston player to do so since Brian L. Hunter in 1996 (Aug. 11-12, at Philadelphia and at Montreal).
- Went 5-for-5 with three runs on May 6 at Montreal...five-hit performance tied his career high (Sept. 8, 2000 at Chicago Cubs) and tied club record for most hits in a nine-inning game.
- Grand slam on April 27 vs. Florida (Brad Penny) was the first of his career.
- Had a 26-game errorless streak from June 18-July 17.
- ■In 2000 finished among the NL rookie leaders in home runs (6th-10), RBI (5th-40), multi-hit games (3rd-31), runs (3rd-78), hits (4th-119), total bases (T3-181), doubles (4th-22), triples (2nd-5), stolen bases (2nd-22), hitting streaks (T3-14), walks (5th-37) and extra-base hits (T3-37).
- Was recalled from Triple A New Orleans on April 11 when Paul Bako was traded to Florida...made his big league debut as a pinch runner on April 15 at San Diego.
- Notched his first Major League hit and scored his first run on April 19 at Los Angeles...recorded his first Major League RBI and stolen base on April 26 vs. the Cubs.
- Was recalled for the second time on May 27 after Marc Valdes, who was acquired by Houston from Tampa Bay in exchange for Russ Johnson, was optioned to New Orleans.
- Made his first Astros start at shortstop on May 28 vs. Atlanta.
- Hit his first major league home run on June 21 vs. Los Angeles (Perez).
- Joined Mitch Meluskey and Chris Truby as the first Houston rookies to hit 10-or-more homers since Jeff Bagwell (15) and Luis Gonzalez (13) did so in 1991.
- Hit safely in a career-high 14 straight games from Sept. 3-16, going .452 (28x62) during that stretch.
- Was named co-player-of-the-week with teammate Richard Hidalgo for the week of September 4-10...batted .563 (18x32) with three doubles, one triple and three homers...scored 12 runs, recorded a 1.000 slugging percentage and a .588 on-base percentage.
- Was 5-for-6 at Wrigley Field on Sept. 8, becoming the first Astro to have a club-record tying five hits in a nine-inning game since 1995 (Derek Bell at Cincinnati, Aug. 23).
- Made 40 starts at second base, 57 at shortstop, one in centerfield and one in rightfield...was Houston's leadoff batter in 46 games.
- ■Named to the Texas League All-Star team in **1999**...led Jackson in hitting (.319, 6th in league) and stolen bases (25), and ranked 2nd with 77 runs scored...was a Florida State League All-Star in **1998**...he set a club record at Kissimmee with 223 total bases while leading the league with 14 triples...led all Astros minor league players and ranked fifth in the FSL with 51 stolen bases and also topped the team in runs (81), hits 154) and multiple-hit games (45)...Led the Florida State League with 14 triples in **1997** and ranked third with 89 runs scored...Ranked first among Houston minor league players with 35 steals...Spent second professional season at Quad City in **1996**, ranking among Astros minor league leaders in batting average (9th-.295) and steals (T3-24)...in **1995** he began his pro career at Auburn, swiping a club-high 17 bases.

Personal/Misc

- Was drafted in the 43rd round by the Astros in 1994, the lowest-round draft pick to come up through Houston's system and reach the majors.
- · Attended Connors State College in Warner, Okla.
- Has a daughter, Josmael Aquiles (1/13/03)

Year	Club	AVG	G	AB	R	Н	2B	3B	HR	RBI	SH	SF	HBP	BB	IBB	SO	SB	CS	GDP	SLG	OBP	Е
1995	Auburn	.291	59	230	36	67	6	3	1	16	2	0	2	26	0	31	17	7	7	.357	.368	12
1996	Quad City	.295	101	393	60	116	18	2	10	50	4	4	3	32	0	75	24	11	7	.427	.350	29
1997	Kissimmee	.267	125	505	89	135	22	14	7	61	8	4	2	46	1	99	35	8	8	.408	.329	41
1998	Kissimmee	.303	128	509	81	154	20	14	7	62	6	2	4	49	3	72	51	18	13	.438	.367	42
1999	Jackson	.319	116	445	77	142	24	5	10	42	1	4	3	44	0	53	25	11	6	.463	.381	29
2000	New Orleans	.327	24	101	22	33	4	1	3	12	2	0	0	11	0	20	12	7	2	.475	.393	4
	HOUSTON	.283	116	420	78	119	22	5	10	40	3	1	4	37	0	93	22	9	9	.431	.396	17
2001	HOUSTON	.263	140	513	93	135	20	3	10	37	15	7	5	46	0	116	12	11	7	.372	.326	22
2002	HOUSTON	.261	88	322	45	84	15	1	8	35	4	2	2	28	3	74	9	3	6	.388	.322	8
2003	HOUSTON	.246	22	65	6	16	3	0	0	2	0	0	4	9	1	12	2	1	2	.292	.338	3
	TAMPA BAY	.275	117	433	58	119	13	4	15	53	7	3	4	35	0	88	10	3	5	.427	.333	17
2004	TAMPA BAY	.275	157	581	83	160	41	4	7	75	7	8	5	54	0	106	21	5	8	.396	.338	26
Minor I	Leagues	.296	553	2183	365	647	94	39	38	243	23	14	14	208	4	350	164	62	43	.427	.359	157
Rays T	otals	.275	274	1014	141	279	54	8	22	128	14	11	9	89	0	194	31	8	13	.409	.336	43
Americ	an League Total	s .275	274	1014	141	279	54	8	22	128	14	11	9	89	0	194	31	8	13	.409	.336	43
Nationa	al League Totals	.268	366	1320	222	354	60	9	28	114	22	10	11	120	4	295	45	24	24	.391	.332	50
Major I	League Totals	.271	640	2334	363	633	114	17	50	242	36	21	20	209	4	489	76	32	37	.399	.334	93
									_			-	-									

¹⁻Selected by the Houston Astros in the 43rd round of the 1994 June Free Agent Draft...signed by Chuck Edmondson.

DivisionSeries Record

Year	Club	AVG	G	AB	R	Н	2B	3B	HR	RBI :	SH	SF	НВ	ВВ	ΙB	SO	SB	cs	GDP	SLG	OBP	E
2001	HOU vs. ATI	000	3	8	1	٥	٥	0	0	n	٥	٥	0	٥	٥	2	٥	٥	-	000	000	3

Career Bests

*Hits5, 2x-last 6/24/04 @ Toronto; HittingStreak: 14G, 8/3-8/16/00; RBI:5, 3x-last 5/14/04 @ Cleveland; *Runs:4, 2x-last 6/4/04 @ Baltimore; *HR:2, 2x-last 8/18/03 @ Cleveland; GrandSlams: 2, 4/27/01 vs. Florida (Brad Penny), 6/13/03 vs. Pittsburgh (Brian Boehringer); Walks:3, 9/4/01 @ Cincinnati; *Strileouts:4, 6/18/03 @ New York (AL); StolenBases:2, 5x-last 8/1/04 vs.Toronto

		20	04				CAI	REE	R	
	Avg	AB	Н	HR	RBI	Avg	AB	Н	HR	RBI
Total	.275	581	160	7	75	.271	2334	633	50	242
Home	.234	282	66	3	37	.270	1174	317	26	131
Away	.314	299	94	4	38	.272	1160	316	24	111
Anaheim	.231	26	6	0	2	.276	58	16	0	2
Baltimore	.329	73	24	0	5	.291	103	30	2	7
Boston	.309	68	21	1	7	.294	109	32	1	11
Chicago (AL)	.333	24	8	1	7	.288	52	15	3	11
Cleveland	.273	22	6	1	7	.237	76	18	4	12
Detroit	.192	26	5	0	0	.200	35	7	0	0
Kansas City	.394	33	13	0	4	.378	74	28	0	10
Minnesota	.194	31	6	1	5	.211	38	8	1	6
New York (AL)	.254	59	15	1	8	.282	117	33	1	11
Oakland	.212	33	7	0	2	.161	62	10	1	5
Seattle	.286	28	8	0	4	.290	62	18	1	6
Texas	.200	30	6	1	3	.264	91	24	3	11
Toronto	.292	65	19	1	12	.300	110	33	6	23
Arizona	.167	12	2	0	1	.207	87	18	2	6
Atlanta	-	-	-	-	-	.288	80	23	1	10
Chicago (NL)	-	-	-	-	-	.250	124	31	3	10
Cincinnati	-	-	-	-	-	.266	139	37	6	13
Colorado	.357	14	5	0	4	.320	50	16	0	7
Florida	.222	18	4	0	3	.240	96	23	3	13
Houston	-	-	-	-	-	.182	11	2	0	1
Los Angeles	-	-	-	-	-	.212	33	7	1	2
Milwaukee	-	-	-	-	-	.263	118	31	1	10
Montreal	-	-	-	-	-	.301	73	22	1	5
New York (NL)	-	-	-	-	-	.241	83	20	1	6
Philadelphia	-	-	-	-	-	.400	40	16	0	4
Pittsburgh	-	-	-	-	-	.275	153	42	4	22
St. Louis	-	-	-	-	-	.242	132	32	4	9
San Diego	.222	9	2	0	0	.286	56	16	0	5
San Francisco	.300	10	3	0	1	.347	72	25	0	4
Pre-All Star	.286	315	90	6	50	.270	1168	315	24	123
Post-All Star	.263	266	70	1	25	.273	1166	318	26	119

²⁻Signed by the Tampa Bay Devil Rays as a free agent May 15, 2003.

	kight 267 431 115 7 56 is .325 243 79 3 30 .240 .338 .81 4 45 H .000 2 0 0 0 HH .211 19 4 0 1 ch/April .311 .74 23 2 14 .214 103 .22 3 18 .316 .98 .31 1 15 .280 .93 .26 0 6 .ust .260 .100 .26 1 11					CAREER
	Avg	AB	Н	HR	RBI	Avg AB H HR RBI
vs. Left vs. Right						.269 590 159 10 52 .272 1744 474 40 190
Grass Turf						.269 1659 447 33 157 .276 675 186 17 85
As PH As DH		_	-	-	0	.286 21 6 0 1 .211 19 4 0 1
March/April May				_		.280 264 74 7 31 .255 361 92 9 39
June July				1		.272 401 109 5 40 .266 455 121 8 45
August Sept/Oct	.260 .283	100 113	26 32	1 0	11 11	.253 447 113 11 45 .305 406 124 10 42

MAJORLEAGUE FIELDINGTOTALS

	7) — 17:							
YEAR	POSITION	PCT	G	PO	Α	E	TC	DP
2000	2B	.976	45	92	108	5	205	26
	SS	.951	60	93	141	12	246	30
	OF	1.000	6	4	0	0	4	0
2001	SS	.964	133	211	373	22	606	74
	2B	.000	2	0	0	0	0	0
	OF	1.000	8	2	0	0	2	0
2002	SS	.976	84	121	205	8	334	32
2003	SS	.969	139	241	391	20	652	85
2004	2B	.970	8	16	16	1	33	3
	SS	.963	143	236	422	25	683	91
Totals	2B	.975	55	108	124	6	238	29
	SS	.965	559	902	1532	87	2521	312
	OF	1.000	14	6	0	0	6	0

CAREERBY PARK AVG AB H HR RBI

PARK	AVG	AB	Н	HR	RBI
Ameriquest Field	.195	41	8	1	2
Angel Stadium of Anaheim	.269	26	7	0	0
Bank One Ballpark	.182	55	10	0	3
Busch Stadium	.160	75	12	1	3
Cinergy Field	.231	65	15	4	6
Comerica Park	.217	23	5	0	0
Coors Field	.333	21	7	0	2
Dodger Stadium	.200	10	2	0	0
Dolphins Stadium	.234	47	11	0	2
Fenway Park	.351	57	20	1	6
Metrodome	.174	23	4	0	1
Jacobs Field	.293	41	12	3	9
Kauffman Stadium	.438	32	14	0	7
Miller Park	.218	55	12	1	5
County Stadium	.000	1	0	0	0
Minute Maid Park	.277	697	193	18	69
Network Associates Col.	.156	32	5	0	3
Olympic Stadium	.311	45	14	1	2
Camden Yards	.345	55	19	2	7
PETCO Park	.222	9	2	0	0
PNC Park	.271	48	13	0	2
Qualcomm Stadium	.368	19	7	0	3
SBC Park	.476	21	10	0	1
Safeco Field	.407	27	11	1	5
Shea Stadium	.195	41	8	0	4
Rogers Centre	.355	62	22	5	13
Three Rivers Stadium	.250	8	2	1	1
Tropicana Field	.260	481	125	8	62
Turner Field	.281	32	9	0	5
U.S. Cellular Field	.292	24	7	1	7
Veterans Stadium	.500	22	11	0	2
Wrigley Field	.257	74	19	2	6
Yankee Stadium	.276	58	16	0	3



Seth Right-Hande@itcher

Michael Seth McClung Born: 2-7-81 Bats:R Throws: R

HT: 6'6"

WT: 235

Birthplace:Lewisburg, WV Residence Lewisburg, WV

Acquired: Selected in the fifth round of the 1999 June Draft

Tenure: I year, 127 days ContractStatus: Signed through 2005

SigningScout: Doug Witt

X-Ray Report

Seth has overcome childhood epilepsy, severe migranes and a brain tumor – which disappeared when he was 10 years old.

- Is from Lewisburg, WV: population 15,000.
- His father, Mike, was an all-state high school footballer. His brother, Marcus, is a former football player at Virginia Tech and the Canadian Football League, brother Shawn played extreme sports, and younger brother Sam, is a 6-6, 310 pound lineman at Tusculum College in Greeneville, Tennessee.
- ■Wears #37 in tribute to his brother, Marcus, who wore that number before injuring his knee as a linebacker in the CFL...Sam wears #73.
 - Coaches youth basketball in the off-season and reads to school children in his native West Virginia.
- "TOMMY JOHN" SURGERY In 2003, the 22-year-old rookie made the jump from Double-A to the big leagues and made 12 appearances (5 starts) before season-ending "Tommy John" surgery...was originally placed on the 15-day DL May 23 with a right elbow strain; transferred to the 60-day DL on June 6; then underwent the procedure on June 26 by Rays Medical Director, Dr. James Andrews in Birmingham, Alabama...a ligament from his left leg was used in the repair.
- Made his first rehabilitation appearance for Class A Charleston on July 6 vs. Columbus (Dodgers) and pitched 3.0 hitless innings (I-BB, 2-SO).
- Made a total of 6 rehabilitation starts, 3 for the Riverdogs (0.00 ERA) and 3 for AA Montgomery (4.73 ERA) ...worked a season-high 5.0 innings July 26 for the Biscuits in a 3-0 combined shutout win vs. West Tenn (Cubs).
- Has had his surgery and rehabilitation chronicled by Major League Baseball Productions for an episode of "This Week in Baseball."

2004 Season

- Following his 30-day rehab assignment he was optioned to AAA Durham on Aug. 3...pitched out of the bullpen for the Bulls and appeared in 11 games over the season's final month, going 2-1 with a 3.29 ERA...held opponents to a .208 average.
- Last 5 appearances were scoreless 6.0-IP, 2-H, 2-BB, 5-K.
- Combined totals on the year: 3-2, 2.97 ERA, 17 G (6 starts), 36.1-IP, 25-H, 12-R, 12-ER, 15-BB, 30-SO, 3-HR.

Career Highlights

■ In 2003, at the time he was shelved was tied with Lance Carter for the team lead in wins and tied with Carter, Anaheim's Francisco Rodriguez and Toronto's Mark Hendrickson for most among AL rookies.

McCLUNG continued

- His .241 opponents average ranked 4th best among AL rooks.
- Opened the season in the bullpen and made 7 appearances before joining the rotation in late April where he started 5 games before his injury.
- Pitched Opening Night (March 31) vs. Boston and picked up the 6-4 win (on Carl Crawford's walk-off HR) with 2.0 scoreless innings in relief (2-BB, 3-K)...struck out Kevin Millar, his first ML batter faced.
- Became the 4th Ray to earn a win in his ML debut (first reliever), joining Arrojo ('98), Callaway ('99) and Kennedy ('01).
- Was I-0, 4.30 in relief (14.2-IP, 9-H, 7-ER).
- Went 3-1, 6.00 as a starter (24-IP, 24-H, 16-ER) but 13 of those earned runs came in two starts... allowed just one run in each of his other 3 starts.
- Two of his four wins came against Baltimore...in fact, he allowed just 2 runs and 9 hits versus
 the Orioles in 19.0 IP (0.95 ERA) while pitching to a 9.61 ERA (19.2-IP, 24-H, 21-ER) against
 everyone else.
- First major league start he beat the Orioles and Omar Daal 2-1 at Tropicana Field on April 25...worked 6.0 innings (3-H, 1-R/ER, 4-BB, 3-SO, 77 pitches)...He, Mike Venafro, Travis Harper and Lance Carter combined on a 3-hitter...Took a 2-hit shutout into the 7th inning.
- At 22 years, 3 mo. became the 3rd-youngest pitcher to start a game in the Rays' brief history behind Dan Wheeler (21, years, 7 mo.) and Joe Kennedy (22 years, 1 mo.)...later in the season Chad Gaudin became the youngest at 20 years, 4 mo. followed by Scott Kazmir last season at 20 years 7 mo.
- Entering that start had pitched 6.2 scoreless innings of relief against the O's, allowing just 3 base runners.
- Also won at Camden Yards, 5-1, on May 16...did walk a career-high 6 (6.1-IP, 4-H, 1-R/ER, 3-K).
- Established career highs in innings (7.0) and strikeouts (9) in a 3-1 win over Detroit May 10 at Tropicana
 Field his last home appearance...the 9 strikeouts tied Jeremi Gonzalez for most on the staff in 2003.
- First major league defeat was April 30 at Minnesota, 8-5 (1.1-IP, 6-H, 6-R/ER) his 2nd start...lasted just 29 pitches...8 of his 11 batters faced reached...surrendered a 3-run HR to Torii Hunter.
- Last start was May 22 at Texas when he allowed 6 hits, 4 walks and 7 runs in 3.1 IP...was a no dec. in a 10-8 Rangers win.
- Was placed on the disabled list the next day.
- Pitched much better at Tropicana Field (3-0, 3.15) than on the road (1-1, 7.71).
- Held right-handers to just a stingy .205 mark (15/73).
- Entered the season as the 2nd-best pitching prospect in the organization by Baseball America behind Dewon Brazelton...also rated as having the organization's best fastball and curveball.
- ■Was a combined 8-9 with a 4.77 ERA in 27 games, 26 starts at Class A Bakersfield and Class AA Orlando in 2002.
- Struck out more batters than he allowed hits in 10 of his 26 starts
- In his first 19 games, 18 starts, he was 7-4 with a 3.52 ERA (IP-107, ER-42) at Bakersfield and Orlando combined....Went 1-5 in his last 8 starts (all at Orlando) with a 7.77 ERA (IP-44, ER-38)...Was 0-4 in August with a 7.27 ERA.
- Of the 16 runs he allowed at Bakersfield, 10 of them came in one start....Allowed only 6 runs in his six other starts...Thru his first 4 starts was 2nd in the California League with an 0.83 ERA, then surrendered 10 runs in 2.1 innings against Rancho Cucamonga (Angels) on April 29.
- At the time of his promotion to Orlando, he was leading the California League in strikeouts (48) and was 9th in ERA (2.92).
- Started Opening Day for Bakersfield and lost 3-0 to Visalia (Rockies) despite striking out 8 of the 15 batters he faced...Retired the first 12 batters he faced.
- Named the Charleston RiverDogs Pitcher of the Year in **2001**.
- Tied for the organization lead with 165 strikeouts, was 3rd in ERA (2.79) and was one of 4 pitchers in the system to win 10+ games.

- · Led the South Atlantic League in games started (28).
- Did not allow an earned run in his last four starts (IP-27).
- Allowed a home run on Opening Day April 5 vs. Delmarva (Orioles) it was the first home run
 he had allowed since August 14, 2000 vs. Bluefield (Orioles).
- Baseball Weekly named him the Rays' best pitching prospect...His fastball was voted the best in the league by the Sally League managers.
- In 2000 he did not allow a home run in 74.1 innings pitched at Hudson Valley and Charleston combined.
- Pitched to a 2.41 ERA combined with the two clubs and in his 14 starts on the season he allowed 2 ER or less in 11 of them.
- In 8 starts at Hudson Valley only once did he allow as many as 3 ER in a game.
- Made his professional debut at rookie Princeton in 1999... His 20 wild tosses for the season were 2nd in the Appalachian League behind teammate Doug Waechter...had 5 in one game, July 21 vs. Danville...Averaged more than a walk and a strikeout per inning.

Amateur

- At Greenbriar East High School he was 6-6, 235 pounds and was all-state in baseball and basketball...Also lettered in soccer, football, cross country, track and field (high jumping 6-6) and wrestling.
- Was recruited by more than 50 schools to play basketball or baseball.

Year	Club	W - L	ERA	G	GS	CG	SHO	sv	IP	Н	R	ER	HR	НВ	ВВ	IBB	SO	WP	вк
1999	Princeton	2 - 4	7.69	13	10	0	0	0	45.2	53	47	39	3	9	48	0	46	20	0
2000	Hudson Valley	2 - 2	1.85	8	8	0	0	0	43.2	37	18	9	0	3	17	0	38	6	1
	Charleston	2 - 1	3.19	6	6	0	0	0	31.0	30	14	11	0	3	19	0	26	8	0
2001	Charleston	10 - 11	2.79	28	28	2	1	0	164.1	142	72	51	6	11	53	1	165	3	2
2002	Bakersfield	3 - 2	2.92	7	7	0	0	0	37.0	35	16	12	1	2	11	0	48	0	1
	Orlando	5 - 7	5.37	20	19	0	0	0	114.0	138	74	68	12	9	53	0	64	7	1
2003	TAMPA BAY	4 - 1	5.35	12	5	0	0	0	38.2	33	23	23	6	3	25	1	25	2	0
2004	Charleston	0 - 0	0.00	3	3	0	0	0	9.1	5	0	0	0	0	4	0	10	0	0
	Montgomery	1 - 1	4.73	3	3	0	0	0	13.1	10	7	7	3	1	4	0	8	0	0
	Durham	2 - 1	3.29	11	0	0	0	0	13.2	10	5	5	0	0	7	0	12	2	0
Minor	League Totals	27 - 29	3.85	99	84	2	1	3	472.0	460	253	202	25	38	216	1	417	46	5
Major	League Totals	4 - 1	5.35	12	5	0	0	0	38.2	33	23	23	6	3	25	1	25	2	0

¹⁻Selected by the Tampa Bay Devil Rays in the fifth round of the 1999 June Draft...Signed by Doug Witt.

Career Bests

Longest Outing: 7.0 IP, 5/16/03 vs. Detroit; Strileout High: 9, 5/16/03 vs. Detroit; Walk High: 6, 5/16/03 @ Baltimore; Win Streak: 2, 2x-last 5/10/03-current; Loss Streak: 1, 4/30/03; HR Allowed: 1, 6x-last 5/22/03 @ Texas

otal												CAF	REI	ER		
	W	L	Sv	ERA	G	IP	Н	ER	W	L	Sv	ERA	G	IP	Н	ER
Total	-	-	-	-	-	-	-	-	4	1	0	5.35	12	38.2	33	23
Home	-	-	-	-	-	-	-	-	3	0	0	3.15	6	20.0	13	7
Away	-	-	-	-	-	-	-	-	1	1	0	7.71	6	18.2	20	16
Baltimore	-	-	-	-	-	-	-	-	2	0	0	0.95	4	19.0	9	2
Boston	-	-	-	-	-	-	-	-	1	0	0	3.60	3	5.0	3	2
Detroit	-	-	-	-	-	-	-	-	1	0	0	1.29	1	7.0	5	1
Minnesota	-	-	-	-	-	-	-	-	0	1	0	40.50	1	1.1	6	6
New York (AL)	-	-	-	-	-	-	-	-	0	0	0	15.00	2	3.0	4	5
Texas	-	-	-	-	-	-	-	-	0	0	0	18.90	1	3.1	6	7
Pre-All Star	-	-	-	-	-	-	-	-	4	1	0	5.35	12	38.2	33	23
As Starter	-	-	-	-	-	-	-	-	3	1	0	6.00	5	24.0	24	16
As Reliever	-	-	-	-	-	-	-	-	1	0	0	4.30	7	14.2	9	7
Grass	-	-	-	-	-	-	-	-	1	0	0	5.19	5	17.1	14	10
Turf	-	-	-	-	-	-	-	-	3	1	0	5.48	7	21.1	19	13
March/April	-	-	-	-	-	-	-	-	2	1	0	5.73	9	22.0	18	14
May	-	-	-	-	-	-	-	-	2	0	0	4.86	3	16.2	15	9

MAJORLEAGUE FIELDINGTOTALS

YEAR	PCT	G	PO	Α	E	TC	DP
2003	1.000	12	2	3	0	5	1

CAREER BY PARK

PARK	W	L	S	ERA	G	IP	Н	ER	
Ballpark in Arlington	0	0	0	18.90	1	3.1	6	7	
Fenway Park	0	0	0	4.50	1	2.0	2	1	
Metrodome	0	1	0	40.50	1	1.1	6	6	
Camden Yards	1	0	0	0.82	2	11.0	5	1	
Tropicana Field	3	0	0	3.15	6	20.0	13	7	
Yankee Stadium	0	0	0	9.00	1	1.0	1	1	



Trever Left-HandeФitcher

Miller

Trever Douglas Miller **Born:** 5/29/73

Bats:R Throws: L HT: 6'3" WT: 200

Birthplace:Louisville, KY ResidenceMt.Washington, KY

Acquired: Signed as a free agent on January 6, 2004

Tenure: 4 year, 95 days

ContractStatus:Signed through 2005 SigningScouts:Wayne Blackburn 51

X-Ray Report

Trever will donate \$500 to be split amongst All Children's Hospital, Ronald McDonald House and DOC16 for every appearance he makes in 2004. It was at All Children's in St. Petersburg where his wife gave birth to their third child, Grace, on June 28, 2004. Grace was born with a rare genetic disorder which caused two holes in her heart. She spent most of her young life at All Children's and underwent open heart surgery in December. Grace returned home in January.

2004 Season

- Appeared in 60 games, the 2nd-highest total of his career (79 in 2003) and 2nd highest by a left-hander in club history behind Doug Creek's 66 in 2001...was also 2nd on the staff to Baez's 62.
- 48 of his 60 appearances were 1.0 inning or less...12 times he faced just one batter.
- Lefties hit .214 (21-98), 2-HR...righties hit .303 (27-89).
- Was more successful away from Tropicana Field (1.69 ERA, .211 opp avg.) than at home (4.84, .304 opp avg.).
- Earned his lone season save in his final appearance of the year, Sep 29 vs. Boston, working the final 1.2 innings...was his 6th career save.
- Made his Rays debut on March 31 at Tokyo Dome, working 0.1 in TB's 12-1 loss to NY allowed 3 hits striking out 1.
- Had a 15-inning scoreless streak from May 18-June 30 over 18 appearances...was the 2nd-longest streak on the staff behind Dewon Brazelton's 16.2...stretch lowered his ERA to a season-low 2.22...streak ended July 1 in a 14-0 loss vs.Toronto after allowing a pair of runs.
- Suffered two blown saves: April 25 at Chicago (entered up 5-4 in the 9th; faced 3 batters allowing a hit and 2 walks) and June 11 vs. Colorado (entered in the 7th with a 5-3 lead and immediately allowed a 2-run double to Todd Helton).

- Final 8 outings (since Sep 7): 8.2-IP, 6-H, I-R, 0-BB, II-SO.
- The first two HRs that he allowed were grand slams Erubiel Durazo May I vs. OAK and a pinch-hit slam by Shane Halter May 8 vs. ANA...homers came within a four-outing stretch.
- Pitched to a 2.25 ERA (20.0-IP, 5-ER) against the four AL playoff teams, including a 1.50 ERA against the Yankees and Red Sox (12-IP, 2-ER).

Career Highlights

- 2003 marked his first full season in the Majors since 1999…led the AL and set a Toronto record by a left-handed pitcher with a career high 79 appearances…ranked 5th in the majors behind LA Paul Quantrill (89), ARZ Oscar Villarreal (86), ATL Ray King (80) and LA Tom Martin (80)...King and Martin are also southpaws.
- Also recorded careers highs in saves (3), innings (52.2) and strikeouts (44)...was 7th in the AL in percentage of inherited runners stranded (77.4%, 48/62).
- Had more success away from Rogers Centre where he posted a 3.68 ERA in 32 games...In 47 games in Toronto went 2-2 with a 5.28 ERA.
- Made Blue Jays debut on Apr. 2 vs. NYY...June 27 vs. MON recorded his first win in the ML since Sept. 24, 1999 (1.0IP)...July 18 at BOS picked his first ML save since June 14, 1999...On the season was 3-for-4 in save opportunities.
- Prior to the All-Star break posted a 5.01 ERA in 51 games...Following the break recorded a 3.98 ERA in 28 games with four saves...Retired 55 of the 79 first batters faced (70%)...From June 12-Aug. 5 retired 25 of the first 26 batters faced, which included a stretch of 17 consecutive from July 2-Aug. 5.
- Held opponents to a .231 batting average including a .213 mark after the break...Left-handed hitters batted .226, while right-handed hitters batted .237...In June and July combined to hold the opponents to a .173 average.
- Six of the seven home runs allowed came from left-handed batters.
- Spent the **2002** season with Louisville (AAA) in the International League and was 9-5 with a 3.18 ERA...Worked in a then career high 65 games... Struck out 80 in 82.0 innings.
- Won his only start of the season on April 19 vs. Charlotte (5.0IP, IER)... April 28 vs. Buffalo worked a season high 5.0 relief innings (IER) and struck out a season high eight.
- Pitched in the Boston Red Sox organization in **2001**... Worked in three games, two starts, with Sarasota (A) of the Florida State League... Was 0-0 with a 2.25 ERA... Pitched in 33 games, 15 starts, with Pawtucket (AAA) of the International... Was 3-11 with a 5.20 ERA.
- Was acquired by the Philadelphia Phillies on March 29, 2000 in exchange for Yorkis Perez... With Philadelphia pitched in 14 games and did not record a decision, while posting an 8.36 ERA... Was claimed by the Los Angeles Dodgers on May 19... Pitched in two games for the Dodgers posting a 23.14 ERA (2.1IP)... Spent most of the season with Albuquerque (AAA) of the Pacific Coast League and was 4-2 with a 3.41 ERA in 12 games, making nine starts.
- Pitched in 47 games for Houston in 1999 and was 3-2 with a 5.07 ERA and one save... Recorded his only save of the season on June 14 vs. Atlanta.
- Spent the entire **1998** season with Houston and was 2-0 with a 3.04 ERA in 37 games, making one start.
- Picked up first Major League win on April 1 vs. San Francisco...Recorded first professional save on April 26 at Montreal, working 3.0 innings in a 15-0 Astros win.
- Did not allow a run in 10 consecutive appearances from June 18-July 25 (14.0IP).
- Was on the disabled list from August 23-September 6 with a strained patella in his right knee.
- Made his first career start on Sept. 15 vs. the New York Mets in game two of doubleheader (ND).
- Spent the **1997** season with New Orleans (AAA) of the American Association...Pitched two complete games and ranked sixth in the league in ERA.

MILLER continued

- Spent most of the **1996** season with Toledo (AAA) of the International League...Was tied for second in the league with 13 wins, third with 165.1 innings pitched and fifth with 115 strike-outs...Won 11 of his last 14 decisions.
- Made his Major League debut on September 9 for Detroit at Chicago White Sox and suffered an II-6 loss in relief.
- Was traded to the Houston Astros along with C Brad Ausmus, P Jose Lima, P CJ Nitkowski and OF Daryle Ward in exchange for P Doug Brocail, OF Brian Hunter, P Todd Jones, P Orlando Miller and a player to be named later or cash considerations, on December 10.
- Spent the 1995 season at Jacksonville (AA) in the Southern League where he posted a career best 2.73 ERA in 31 games, 16 starts... Allowed 34 walks in 122.1 innings of work...In 1994 he recorded a career high with six complete games at Trenton (AA) of the Eastern League... Tied for the club lead with 26 starts... Spent the entire 1993 season at Fayetteville (A) of the South Atlantic League where he went 8-13 with a 4.19 ERA... Led the club in starts with 28 and innings pitched with 161.0...made 12 starts for Bristol (A) in 1992... Also opened his professional career in 1991 at Bristol.

Personal/Misc

- He and wife Pari have a son, Tyler (8) and daughters, McKenzie (7) and Grace Elizabeth (1)...Pari
 is from Odessa. Fla.
- Attended Trinity High School in Louisville, where as a senior in 1991 he was Kentucky's Mr. Baseball and Gatorade High School Player of the Year.
- Trever makes crossword puzzles a part of his daily routine.

Year	Club	W - L	ERA	G	GS	CG	SHO	sv	IP	Н	R	ER	HR	НВ	ВВ	IB	SO	WP	BK
1991	Bristol	2 - 7	5.67	13	13	0	0	0	54.0	60	44	34	7	2	29	0	46	9	1
1992	Bristol	3 - 8	4.93	12	12	1	0	0	69.1	75	45	38	4	1	27	0	64	4	1
1993	Fayetteville	8 - 13	4.19	28	28	2	0	0	161.0	151	99	75	7	5	67	0	116	10	0
1994	Trenton	7 - 16	4.39	26	26	6	0	0	174.1	198	95	85	9	3	51	0	73	3	1
1995	Jacksonville	8 - 2	2.72	31	16	3	2	0	122.1	122	46	37	5	5	34	0	77	1	0
1996	Toledo	13 - 6	4.90	27	27	0	0	0	165.1	167	98	90	19	9	65	1	115	3	2
	DETROIT	0 - 4	9.18	5	4	0	0	0	16.2	28	17	17	3	2	9	0	8	0	0
1997	New Orleans	6 - 7	3.30	29	27	2	0	0	163.2	177	71	60	15	3	54	1	99	6	0
1998	HOUSTON	2 - 0	3.04	37	1	0	0	1	53.1	57	21	18	4	1	20	1	30	1	0
1999	HOUSTON	3 - 2	5.07	47	0	0	0	1	49.2	58	29	28	6	5	29	1	37	4	0
2000	PHILADELPHIA	0 - 0	8.36	14	0	0	0	0	14.0	19	16	13	3	1	9	1	10	1	0
	LOS ANGELES	0 - 0	23.14	2	0	0	0	0	2.1	8	6	6	0	1	3	0	1	0	0
	Albuquerque	4 - 2	3.41	12	9	1	1	0	58.0	60	29	22	5	1	20	0	39	2	0
2001	Sarasota	0 - 0	2.25	3	2	0	0	0	8.0	3	2	2	0	1	1	0	6	0	0
	Pawtucket	3 - 11	5.20	33	15	0	0	0	116.0	142	79	67	16	7	34	2	93	2	1
2002	Louisville	9 - 5	3.18	65	1	0	0	0	82.0	76	30	29	6	3	23	4	80	5	0
2003	TORONTO	2 - 2	4.61	79	0	0	0	3	52.2	46	30	27	7	5	28	3	44	2	0
2004	TAMPA BAY	1 - 1	3.12	60	0	0	0	1	49.0	48	21	17	3	3	15	4	43	2	0
Minor	League Totals	63 - 77	4.13	279	176	15	3	0	1174.0	1231	638	539	93	40	405	8	808	45	6
Rays 1		1 - 1	3.12	60	0	0	0	1	49.0	48	21	17	3	3	15	4	43	2	0
Ameri	can League Totals	3 - 7	4.65	144	4	0	0	4	118.0	122	68	61	13	10	52	7	195	4	0
Nation	al League Totals	5 - 2	4.90	100	1	0	0	2	119.1	142	72	65	13	8	61	3	78	6	0
Major	League Totals	8 - 9	4.77	244	5	0	0	6	237.2	264	140	126	26	18	113	10	173	10	0

¹⁻Selected by the Detroit Tigers as a supplemental pick in the 1991 June Free Agent Draft...signed by Wayne Blackburn.

DivisionSeries Record

Year	Team	W - L	ERA	G	GS	CG	SHO	SV	IP	Н	R	ER	HR	HBP	ВВ	IBB	SO	WP	ВК
1998	HOUSTON	0 - 0		0	0	0	0	0	0.0	0	0	0	0	0	1	0	0	0	0
1999	HOUSTON	0 - 0	0.00	2	0	0	0	0	1.1	1	0	0	0	0	0	0	2	1	0
Division	on Series Totals	0 - 0	0.00	3	0	0	0	0	1.1	1	0	0	0	0	1	0	2	1	0

²⁻Acquired by the Houston Astros from Detroit along with C Brad Ausmus, RHP Jose Lima, LHP C.J. Nitkowski, and 1B Daryle Ward in exchange for RHP Doug Brocail, OF Brian L. Hunter, RHP Todd Jones, INF Orlando Miller and cash on December 10, 1996.

³⁻Acquired by the Philadelphia Phillies from Houston in exchange for LHP Yorkis Perez on March 29, 2000.

⁴⁻Signed by the Boston Red Sox as a free agent on Jan. 22, 2001.

⁵⁻Signed by the Cincinnati Reds on December 21, 2001.

⁶⁻Signed by the Toronto Blue Jays on October 30, 2002.

⁷⁻Signed by the Tampa Bay Devil Rays as a free agent on Jan. 6, 2004.

Career Bests

Longest Outing:6.0 IP, 9/8/96 @ Baltimore; Longest ReliefOuting: 3.0 IP, 6x-last 5/21/04 vs. Cleveland; Strikeouts:4, 3x-last 7/25/03 vs. Baltimore: Walks:3, 5x-last 5/12/00 vs. Atlanta; Win Streak: 2G, 2x-last 8/20-9/24/99; Loss Streak: 4G, 10/4-10/26/96; HR Allowed:3, 9/13/96 vs. Baltimore

				20	04							CAI	RE	ER		
	W	L	Sv	ERA	G	IP	Н	ER	W	L	Sv	ERA	G	IP	Н	ER
Total	1	1	1	3.12	60	49.0	48	17	8	9	6	4.77	244	237.2	264	126
Home	1	0	1	4.84	28	22.1	28	12	6	7	3	5.76	134	129.2	157	83
Away	0	1	0	1.69	32	26.2	20	5	2	2	3	3.58	110	108.0	107	43
Anaheim	0	0	0	9.00	3	3.0	2	3	0	0	0	7.56	7	8.1	8	7
Baltimore	0	0	0	5.14	9	7.0	13	4	0	1	1	4.01	19	24.2	29	11
Boston	0	0	1	1.59	7	5.2	5	1	0	1	2	6.75	18	12.0	17	9
Chicago (AL)	0	1	0	13.50	3	0.2	1	1	0	2	0	6.23	10	4.1	7	3
Cleveland	1	0	0	0.00	3	6.1	2	0	1	0	0	1.00	6	9.0	6	1
Detroit	-	-	-	-	-	-	-	-	1	0	0	5.06	5	5.1	4	3
Kansas City	0	0	0	0.00	3	3.1	1	0	0	0	0	4.15	7	4.1	3	2
Minnesota	0	0	0	0.00	5	5.0	2	0	0	0	0	2.35	9	7.2	6	2
New York (AL)	0	0	0	1.42	7	6.1	8	1	0	1	0	3.00	15	12.0	13	4
Oakland	0	0	0	15.00	3	3.0	4	5	0	0	1	10.80	6	5.0	7	6
Seattle	0	0	0	0.00	1	0.1	0	0	0	0	0	0.00	3	1.2	0	0
Tampa Bay	-	-	-	-	-		-	-	1	1	0	5.19	11	8.2	3	5
Texas	0	0	0	0.00	3	1.1	0	0	0	0	0	3.38	9	5.1	6	2
Toronto	0	0	0	3.38	8	5.1	6	2	0	1	0	6.00	9	9.0	14	6
Arizona	0	0	0	0.00	1	0.1	2	0	0	0	0	5.79	10	14.0	14	9
Atlanta	-	-	-	-	-	-	-	-	0	0	1	10.57	6	7.2	14	9
Chicago (NL)	-	-	-	-	-	-	-	-	0	0	0	2.57	8	7.0	9	2
Cincinnati	-	-	-					-	0	0	0	7.90	12	13.2	16	12
Colorado	0	0	0	0.00	2	1.0	2	0	0	1	0	4.76	10	11.1	12	6
Florida	-	-	-	-	-	-	-	-	1	0	0	4.26	4	6.1	6	3
Los Angeles	-	-	-	-	-	-	-	-	0	0	0	0.00	3	2.1	4	0
Milwaukee	-	-	-	-	-	-	-	-	1	0	0	0.00	5	3.0	2	0
Montreal	-	-	-	-	-	-	-	-	1	0	1	4.15	8	8.2	6	4
New York (NL)	-	-	-	-	-	-	-	-	0	0	0	7.94	4	5.2	9	5
Philadelphia	-	-	-	-	-	-	-	-	0	0	0	2.84	6	6.1	8	2
Pittsburgh	-	-	-	-	-	-	-	-	0	1	0	3.24	8	8.1	9	3
St. Louis	-	-	-	-	-	-	-	-	0	0	0	3.24	14 5	16.2	19	6
San Diego	-	-	-	- 0.00	2	0.1	-	-	1 1	0	0	9.00	5 7	4.0	8 5	4
San Francisco	0	0	0	0.00		0.1	0	0		0	0	0.00		5.1		0
Pre-All Star Post-All Star	1	1	0	2.96 3.32	35 25	27.1 21.2	29 19	9	4 4	3 6	2	5.01 4.46	149 95	134.2 103.0	145 119	75 51
	U	_		3.32		21.2			_							
As Starter	-	-	-	- 0.40	-	-	-	-	0	3	0	7.91	5	19.1	28	17
As Reliever	1	1	1	3.12	60	49.0	48	17	8	6	6	4.49	239	218.1	236	109
Grass	0	1	0	2.11	24	21.1	18	5	2	5	2	5.06	87	90.2	105	51
Turf	1	0	1	3.90	36	27.2	30	12	6	4	4	4.59	157	147.0	159	75
March/April	0	1	0	3.00	10	6.0	8	2	1	1	1	4.46	49	38.1	41	19
May	1	0	0	2.51	10	41.1	5	4	2	1	0	4.63	40	44.2	42	23
June	0	0	0	0.00	11	4.0	7	0	1	0	1	4.84	44	35.1	38	19
July	0	0	0	4.32	11	8.1	11	4	1	2	2	4.35	43	41.1	47	20
August	0	0	0	5.40	9	6.2	5	4	1	1	1	5.55	31	24.1	29	15
Sept/Oct	0	0	1	2.79	9	9.2	12	3	2	4	1	5.03	37	53.2	67	30

MAJORLEAGUE FIELDINGTOTALS

Year	PCT	G	PO	Α	E	TC	DP
1996	1.000	5	1	4	0	5	0
1998	1.000	37	4	6	0	10	0
1999	1.000	47	3	7	0	10	0
2000	1.000	16	3	1	0	4	1
2003	1.000	79	5	2	0	7	0
2004	1.000	60	4	9	0	13	1
Totals	1.000	244	20	29	0	49	2

CAREERBY PARK

Stadium	W	L	S	ERA	G	IP	Н	ER
Ameriquest Field	0	0	0	3.38	4	2.2	3	1
Angel Stadium of Anaheim	0	0	0	7.50	5	6.0	7	5
Bank One Ballpark	0	0	0	4.70	5	7.2	9	4
Busch Stadium	0	0	0	1.42	7	6.1	6	1
Cinergy Field	0	0	0	4.76	5	5.2	5	3
Comerica Park	0	0	0	7.71	2	2.1	1	2
Coors Field	0	0	0	5.06	4	5.1	6	3
Dodger Stadium	0	0	0	6.75	4	2.2	7	2
Dolphins Stadium	1	0	0	3.38	3	5.1	3	2
Fenway Park	0	0	1	5.06	9	5.1	6	3
Great American Ball Park	0	0	0	13.50	1	0.2	0	1
Metrodome	0	0	0	0.00	7	5.1	4	0
Jacobs Field	0	0	0	0.00	3	4.1	2	0
Kauffman Stadium	0	0	0	0.00	3	1.1	1	0
County Stadium	1	0	0	0.00	3	1.0	1	0
Monster Park	0	0	0	0.00	2	0.2	2	0
Network Associates Col.	0	0	1	0.00	2	2.2	1	0
Olympic Stadium	0	0	1	0.00	2	3.2	1	0
Camden Yards	0	0	0	1.50	9	12.0	12	2
Qualcomm Stadium	0	0	0	6.00	3	3.0	5	2
Safeco Field	0	0	0	0.00	1	1.0	0	0
Rogers Centre	2	2	1	4.91	51	33.0	29	18
Astrodome	3	2	1	4.19	45	58.0	64	27
Three Rivers Stadium	0	0	0	3.86	2	2.1	4	1
Tiger Stadium	0	3	0	13.06	4	10.1	19	15
Tropicana Field	1	0	1	5.04	31	25.0	26	14
Turner Field	0	0	0	27.00	1	1.0	2	3
U.S. Cellular Field	0	2	0	16.20	4	1.2	6	3
Veterans Stadium	0	0	0	7.90	13	13.2	23	12
Wrigley Field	0	0	0	0.00	1	1.0	0	0
Yankee Stadium	0	0	0	2.84	7	6.1	6	2

CAREER BATTING RECORD

Yr	Club	AVG	G	AB	R	Н	2B	3B	HR	RBI	SH	SF	НВ	ВВ	ΙB	SO	SB	CS	GDP	SLG	OBP
1998	HOUSTON	.333	37	3	1	1	1	0	0	0	0	0	0	0	0	0	0	0	0	.667	.333
1999	HOUSTON	.000	47	3	0	0	0	0	0	0	2	0	0	0	0	1	0	0	0	.000	.000
Battino	Totals	.167	84	6	1	1	1	0	0	0	2	0	0	0	0	1	0	0	0	.333	.167

RAYS AND FIRST ROUND PICKS

The Rays' 2005 training camp features 14 players who were first round picks:

Rocco Baldelli (Tampa Bay, 2000) Dewon Brazelton (Tampa Bay, 2001) Brian Buchanan (New York-AL, 1994) Dee Brown (Kansas City, 1996) Tom Goodwin (Los Angeles, 1989) Scott Kazmir (New York-NL, 2002) Brandon Larson (Cincinnati, 1997) Travis Lee (Minnesota, 1996) Jeff Niemann (Tampa Bay, 2004) Eduardo Perez (California, 1991) Bobby Seay (Chicago-AL, 1996) B.J. Upton (Tampa Bay. 2002) Matt White (San Francisco, 1996) Delmon Young (Tampa Bay 2003)



Right-Hande@itcher

leffrey Warren Niemann Born: 2-28-83

Bats:R Throws:R HT: 6'9" Birthplace: Houston, TX Residence Houston, TX

Acquired: Selected in the first round (4th overall) of the 2004 June Draft

Tenure: 0

ContractStatus:First year of a five-year

contract through 2009


Signing Scout: Jonathan Bonifay

X-Ray Report

- Was a Kinesiology major at Rice University...Both of his parents are University of Texas graduates, but his uncle and grandfather on his mother's side are Rice grads. Had a 3.83 grade point average in high school.
- His sister, Emily, is a 6'1" sophomore forward on the women's nationally ranked basketball team at Baylor University. As a freshman in 2003-04 she set the school record for most 3-pointers in a season... Was a Nike High School All-American in 2002.
- In spite of his height, did not play high school basketball...Tried out for Houston's Lanier Middle School basketball team but was beaten out by Emeka Okafor, presently with the NBA's Charlotte Bobcats.

College Career 2002-04

- He and fellow Rice pitching mates Philip Humber and Wade Townsend made baseball history when the three were drafted within the first eight selections of the draft...Humber was taken third by the New York Mets, Neimann fourth by the Rays and Townsend 8th by the Orioles...In 2003, another of their pitching mates, closer David Aardsma, was taken by the San Francisco Giants with the 22nd pick.
- · He is the 3rd first round draft pick from Rice to be a Devil Ray: Norm Charlton (1984, drafted by Expos) and Jose Cruz Jr. (1995, drafted by Mariners).
- Signed with the Rays some 204 days after he was drafted...Did not pitch in between...Spent the latter part of 2004 as a volunteer at Rice University Head Coach Wayne Graham's youth baseball camp.
- His fastball has reached 97 miles per hour.
- In 3 years at Rice, Neimann was 28-4 with a 2.41 ERA and 303 strikeouts in 284.1 innings...Allowed 92 walks and 219 hits...Three of those losses came in his junior season in 2004 when he went 6-3 with a 3.02 ERA with 94 strikeouts in 80 innings for the Owls...Pitched only 80 innings as he came back from off-season arthroscopic surgery on his right elbow...Also battled an in-season groin pull.
- · As a sophomore in 2003, he was 17-0, tying the NCAA record for most wins in an undefeated season...Was a first team All-America as he helped lead Rice to the NCAA Championship...The Owls were 22-0 in the games he appeared...He pitched to a 1.70 ERA with 156 strikeouts in 137.1 innings...Allowed only 96 hits and 35 walks...He defeated Wichita State in the NCAA Regionals, Houston in the Super Regionals and SW Missouri State in the College World Series.
- Was invited to try out for the USA Baseball National team following his sophomore season but opted to play in the renowned Cape Cod League...He went 2-0 with the Harwich Mariners and didn't allow an earned run in 19.1 innings pitched (19 Ks).
- · Niemann was not drafted out of Lamar High School in Houston, despite possessing a 94-milean-hour fastball... Was 9-1 as a senior.



Frankin Right-HandedPitcher

Nuñez

Franklin Nuñez Born: 1-18-77

Bats:R Throws: R Birthplace: Nagua, DR **HT:** 6'0"

WT: 175

ResidenceRincon, DR

Acquired: Signed as a free agent on February 4, 2004

Tenure: 52 days

ContractStatusSigned through 2005

SigningScout: Rafael Gonzalez

47

100 MPH – Had 4 pitches clocked at 100+ MPH...Only one AL pitcher had more – teammate Jesus Colome with 8 (Source: Baseball Info Solutions).

2004 Season

- Pitched in 8 games for the Rays over two tours, going 0-3 with a 5.91 ERA...struck out 14 in 10.2 IP.
- Was up from Aug. 13-22 and Sep 3 through season's end...was optioned on Aug. 23 when Scott Kazmir was promoted.
- Initially re-called when Jeremi Gonzalez was optioned...made his major league debut Aug. 14 at Texas and fanned 3 of the 6 batters he faced, but was charged with the 6-5 loss...Allowed a triple to the first man he faced (Michael Young) and a homer to the 3rd batter (Kevin Mench).
- Followed that with 6.0 scoreless innings, a season-high 3.0 vs. Anaheim on Aug. 18, 2.0 vs.
 Oakland on Aug. 21 (4-K) and 1.0 @ New York on Sep 6.
- First stint: 6.1-IP, 4-H, 1-ER, 1-BB, 8-SO (1.42 ERA).
- Second stint: 4.1-IP, 7-H, 6-ER, 6-BB, 5-SO, 2-WP (12.47 ERA).
- Suffered his 2nd loss Sep 10 at Kansas City...Faced 5 batters in the 7th inning and retired only
 one (sac fly)...IP-0.1, H-3, R-4, ER-3...Entered the game with a 5-2 lead, KC won 8-5 scoring 6
 times that frame.
- Also registered the loss in his next outing Sep 15 at Boston (0.2-IP, I-R, 2-BB).
- His last appearance of the season was Sep 23 at New York and allowed a pair of runs in a 7-3 Rays loss (2.1-IP, 4-H, 2-BB, 3-K).
- Pitched with AA Montgomery and AAA Durham combining for a 4-3 record with 9 saves and a 2.47 ERA in 46 games...struck out 89 in 62 innings.
- Went 4-2 with 9 saves and a 2.81 ERA in 37 games at Durham and was named the club's pitcher of the year...struck out 70 batters in 51.1 innings.
- Had a win or save in 13 of his final 21 appearances with Durham...included was a win and 2 saves in his 3 apps for the Bulls after being sent down.
- Allowed just one earned run in 6 appearances with Montgomery (10.2-IP) before joining the Durham Bulls in late April.

Career Highlights

■ Pitched in the Phillies and Mets organizations before joining Tampa Bay. In **2001**, he was named by Baseball America as having the best fastball in the Eastern League while he was pitching with Reading (Phillies). However, the following year he underwent right shoulder surgery (July 19, 2002) and missed most of the next two seasons. He pitched briefly in the Mets' organization in 2003 at Brooklyn (Class A).

Personal/Misc

• Graduated from Escuela Cano Abajo High School in the Dominican Republic.

YR	CLUB	W - L	ERA	G	GS	CG	SHO	sv	IP	Н	R	ER	HR	НВ	ВВ	IB	so	WP	BK
1995	Dodgers-DSL	1 - 0	7.36	12	1	0	0	0	22.0	27	25	18	0	3	20	0	17	2	0
1996								D	id Not Pit	ch									
1997								D	id Not Pit	ch									
1998	Martinsville	2 - 2	2.49	6	4	0	0	0	25.1	23	10	7	0	2	8	0	19	2	3
	Phillies-DSL	0 - 2	2.18	5	5	1	0	0	33.0	23	14	8	1	0	14	0	37	3	1
1999	Piedmont	4 - 8	3.39	13	13	1	0	0	77.0	69	39	29	4	6	25	0	88	2	1
2000	Clearwater	10 - 4	3.62	23	14	1	0	2	112.0	112	54	45	4	7	57	0	81	9	1
2001	Reading	8 - 7	4.42	39	14	0	0	3	110.0	107	68	54	9	6	51	3	112	9	0
2002	Scranton W/B	2 - 1	3.18	4	4	0	0	0	17.0	9	6	6	2	0	12	0	16	1	0
	GCL Phillies	0 - 0	0.00	1	1	0	0	0	2.0	2	0	0	0	0	1	0	4	0	0
2003	Brooklyn	0 - 0	5.06	7	0	0	0	0	5.1	5	4	3	0	1	4	0	8	1	0
2004	Montgomery	0 - 1	0.84	6	0	0	0	0	10.2	4	3	1	0	0	3	0	19	1	0
	Durham	4 - 2	2.81	40	0	0	0	9	51.1	36	21	16	1	0	34	0	70	5	0
	TAMPA BAY	0 - 3	5.91	8	0	0	0	0	10.2	11	8	7	1	3	7	0	14	2	0
Minor	League Totals	31 - 27	3.61	156	56	3	0	14	465.2	417	244	187	21	25	229	3	471	35	6
Major	League Totals	0 - 3	5.91	8	0	0	0	0	10.2	11	8	7	1	3	7	0	14	2	0

¹⁻Signed by the Los Angeles Dodgers as a free agent on September 1, 1994...signed by Rafael Gonzalez.

Career Bests

Longest ReliefOuting: 3.0 IP, 8/18/04 vs. Anaheim; Strikeouts: 4, 8/21/04 vs. Oakland; Walks: 2, 3x-last 9/23/04 @ New York (AL); Win Streak: None; Loss Streak: 3G, 8/14-current; HR Allowed: 1, 8/14/04 @ Texas

				20	04						(CAF	RE	ER		
	W	L	Sv	ERA	G	IP	Н	ER	W	L	Sv	ERA	G	IP	Н	ER
Total	0	3	0	5.91	8	10.2	11	7	0	3	0	5.91	8	10.2	11	7
Home	0	0	0	0.00	2	5.0	2	0	0	0	0	0.00	2	5.0	2	0
Away	0	3	0	11.12	6	5.2	9	7	0	3	0	11.12	6	5.2	9	7
Anaheim	0	0	0	0.00	1	3.0	2	0	0	0	0	0.00	1	3.0	2	0
Boston	0	1	0	13.50	1	0.2	0	1	0	1	0	13.50	1	0.2	0	1
Kansas City	0	1	0	81.00	1	0.1	3	3	0	1	0	81.00	1	0.1	3	3
New York (AL)	0	0	0	5.40	2	3.1	4	2	0	0	0	5.40	2	3.1	4	2
Oakland	0	0	0	0.00	1	2.0	0	0	0	0	0	0.00	1	2.0	0	0
Texas	0	1	0	6.75	1	1.1	2	1	0	1	0	6.75	1	1.1	2	1
Toronto	0	0	0	0.00	1	0.0	0	0	0	0	0	0.00	1	0.0	0	0
Post-All Star	0	3	0	5.91	8	10.2	11	7	0	3	0	5.91	8	10.2	11	7
As Reliever	0	3	0	5.91	8	10.2	11	7	0	3	0	5.91	8	10.2	11	7
Grass	0	3	0	11.12	5	5.2	9	7	0	3	0	11.12	5	5.2	9	7
Turf	0	0	0	0.00	3	5.0	2	0	0	0	0	0.00	3	5.0	2	0
August	0	1	0	1.42	3	6.1	4	1	0	1	0	1.42	3	6.1	4	1
September	0	2	0	12.46	5	4.1	7	6	0	2	0	12.46	5	4.1	7	6

MAJORLEAGUE FIELDINGTOTALS

YEAR	PCT	G	PO	Α	E	TC	DP
2004	1.000	8	1	1	0	2	0

CAREERBY PARK

PARK	W	L	S	ERA	G	IP	Н	ER
Ameriquest Field	0	1	0	6.75	1	1.1	2	1
Fenway Park	0	1	0	13.50	1	0.2	0	1
Kauffman Stadium	0	1	0	81.00	1	0.1	3	3
Rogers Centre	0	0	0	0.00	1	0.0	0	0
Tropicana Field	0	0	0	0.00	2	5.0	2	0
Yankee Stadium	0	0	0	5.40	2	3.1	4	2



²⁻Signed by the Philadelphia Phillies as a free agent on June 20, 1998.

³⁻Claimed off waivers by the New York Mets from Philadelphia on October 10, 2002.

⁴⁻Signed by the Tampa Bay Devil Rays as a free agent on February 4, 2004.



Eduardo

Outfielder

Eduardo Atanacio Perez Born: 9-11-69

Bats:R Throws: R

HT: 6'4" WT: 240

Birthplace:Cincinnati, OH ResidenceSanturce, PR

Acquired: Signed as a free agent on December 9, 2003

Tenure: 7 years, 64 days ContractStatus:Second year of a two-year contract through 2005

X-Ray Report

In 1991, became the fifth son of the Cincinnati "Big Red Machine" to be drafted in the first round, following Brian McRae (1985), Lee May Jr. ('85), Ken Griffey Jr. ('87) and Ed Sprague ('88)...Eduardo's father, Tony, played 23 years (1964-86) with the Reds, Expos, Phillies and Red Sox and batted .279 with 379 home runs...He was elected to Baseball's Hall of Fame in 2000 and is now a special assistant with the Florida Marlins.

FATHERS AND SONS —

Thru 2004, there have been 165 father and son combinations to play in the major leagues...In 1993, Eduardo and Tony became the 129th set...Of the 165 father-son combinations, only 56 feature both generations at the same position ...Eduardo and Tony and Jose Cruz Ir. and Sr. are among the latter.

Most Home Runs, Father & Son

1035 Bonds Bobby (332) and Barry (658) 653 Griffey Ken Sr (152) and Ken Jr (481) 484 Alou Felipe (206) and Moises (239) 438 Perez Tony (379) and Eduardo (58) 407 Bell Gus (206) and Buddy (201) 407 Berra Yogi (358) and Dale (49) 350 Boone Bob (105) and Brett (221) 340 Cruz Jose Sr (165) and Jose Jr (154)

Most Pinch Hit Home Runs Active Players

John Vander WalI	
Dave HansenI	
Mark Sweeney	
Craig WilsonI	
Greg Colbrunn	
Greg Norton	
Ricky Ledee	

Olmedo Saenz7
Matt Stairs7
Erubiel Durazo7
Eduardo Perez6
Ryan Klesko, Andres Galarraga David
Dellucci, Todd Hollandsworth, Marlon

Anderson, Brian Buchanan.....6

2004 Season

- · Appeared in 13 games before rupturing his left Achilles tendon May 9 in Anaheim...injury occurred in the 5th inning of that game as he rounded second base trying to stretch into a triple...underwent season-ending surgery on May 12 in St. Petersburg by Rays orthopedist Dr. Koco Eaton.
- Made his 7th Opening Day roster and started 10 games (5-1B, 2-DH, 2-LF, 1-RF)...also saw action at 3rd base.
- Made his Rays debut April 7 vs. NY...knocked in both Rays runs in their 3-2 loss, including a run-scoring double in the 9th off Mariano Rivera, the first run off the Yankee closer in 16 regular season appearances.

- Gave the Rays their first walk-off win of the season April 9 over the Orioles as his 0-1 single off John Parrish in the 10th scored Jose Cruz to hand the Rays the 4-3 win.
- Hit his lone HR of the season the next night, April 10 vs. BAL (lefty Erik Bedard).
- Signed a two-year contract on Dec. 9, 2003 following four seasons with the St. Louis Cardinals.

Career Highlights

- In 2003, his fourth season with the Cardinals, his .285 average was 47 points higher than his lifetime average entering the season.
- Made 54 starts on the year, including 42 in RF, five in LF, six at 3B and one at DH...Also played in 5 games at first base.
- Appeared in a total of 71 games in the outfield, the most he has played there in one season...Cardinals used 7 rightfielders...Eduardo filled in for the injured J.D. Drew.
- Batted 115 points higher vs. lefties (.353, HR-8) than righthanders (.238, HR-3).
- Batted .305 (32-105) in his first 44 games thru June 19 and .317 (20-63) in his last 29 games after Aug. 3...Batted .235 (20-85) the rest of the season.
- Tied for the club lead with six pinch-RBI.
- Underwent an emergency appendectomy on Sept. 2 at Chicago and returned on Sept. 9 with pinch-single vs. COL.
- In 2002 he returned for his second stint with the Redbirds and made valuable contributions off the bench.
- Played in 96 games and made 24 starts, including 17 in right field, three in left, four at first base and one at DH.
- He clubbed three pinch-home runs and his 10 pinch-RBI ranked third in the National League.
- Belted a game-winning solo homer in the bottom of the 11th inning on April 10 vs. MIL to give the Cards 6-5 win.
- His two-run pinch-homer in the eighth inning off Al Leiter was the game-winner in a 2-1 Cards' win on April 24 at NY.
- **POSTSEASON** Went a combined 1-for-5 in four postseason games...clubbed an eighth-inning pinch homer off the Giants' Jason Schmidt in Game 2 of the League Championship Series.
- Contract was sold by St. Louis to the Hanshin Tigers of the Japanese Central League on December 20, 2000, and he spent the **2001** season playing for Hanshin.
- Batted just .222 (37-for-167) with three home runs and 19 RBIs before undergoing arthroscopic knee surgery in June.
- Finished among Cardinals' minor league leaders with 19 HR's and .560 slugging percentage in 77 games at AAA Memphis in 2000.
- Was with St. Louis for most of the 2nd half of the season...Started 19 games at first base, three
 in leftfield and one at third base.
- Was recalled by St. Louis on June 24 and after hitting a double in his first at-bat that afternoon
 vs. Los Angeles, he suffered a right hamstring strain and went on the 15-day disabled list...
 Activated on July 13 when Mark McGwire went on the DL with knee injury.
- The following day he started at first base for McGwire and hit an 8th-inning grand slam off the White Sox Bobby Howry in a 9-4 win at Comiskey Park...Was hitless the next day then hit safely in 10 straight games, tying his career high, while starting 9 of the next 11 games at first base for the Cards...Was DL'd again in mid-August with a sprained right knee.
- Signed a minor league free-agent contract with the Cardinals in February, **1999** and enjoyed an impressive season in which he batted a combined .321 (144-448) at St. Louis and Memphis.
- Earned club MVP honors at Memphis...garnered Cardinals Minor League Player of the Month honors for April, when he batted .371 (26-for-70) with five home runs and 13 RBIs...also had a solid month in July, when he batted .398 (33-for-83) with four homers and 18 RBIs.
- Ranked in the top 10 among Cardinals farmhands in batting average (3rd .320), hits (7th 133), doubles (5th - 31), home runs (T5th - 18), RBI (5th - 82) and slugging percentage (3rd - .524).

PEREZ continued

- Contract was purchased from Memphis on Sept. I and he made his St. Louis debut that night vs.
 FLA... Played six games in left field (all starts) and five games at first base (two starts)...went 5for-I3 (.385) with runners in scoring position and 3-for-8 (.375) with one RBI as a pinch-hitter.
- Started on Opening Day **1998** for Reds Manager Jack McKeon, his 3rd and most recent Opening Day start.
- Batted only .189 in April and gave way to rookie Sean Casey...Eduardo started only 36 games that season, all at first base.
- Batted .345 with runners in scoring position...ranked third on the Reds' squad with 35 pinch atbats; had six pinch-RBIs.
- On July 19 vs. SD hit a 444-foot homer off Sterling Hitchcock, the second-longest blast at Cinergy Field in 1998; became only the 24th player ever to reach the upper deck...He and his father, Tony, remain the only father/son duo to homer into the upper deck in Cincinnati.
- Went 2-for-4 with two RBIs on Aug. 28, the night his father was inducted into the Reds' Hall of Fame...suffered a hip flexor injury while rounding third base in that game and played just two more contests the remainder of the season.
- In **1997** had the best season of his career with career highs in home runs (16, 3rd on the club) and RBI (52).
- On Aug. 2, became the club's starting first baseman after Hal Morris went on the disabled list.
- Hit safely in 24 of 27 games after taking over at first, including a career-best 10-game hitting streak...cooled off after being hit in the head by a Mike Trombley pitch on Aug. 29 at MIN...went 5-for-51 (.098) with two homers and three RBI in his last 15 games.
- Made 74 starts, including 58 at first base, nine in left field and seven at third base.
- Batted .275 vs. lefthanded pitching, with eight homers and 24 RBIs (both CIN club highs)...posted a .512 slugging average from the cleanup spot, among the top 10 in the NL.
- Committed just two errors in 526 total chances at first base (.9962) and had just two errors in 557 chances overall (.9964).
- Garnered a career-high four hits, including two doubles and a homer, with three RBI and three runs on June 24 at MON.
- · Stole home on July 22 vs. FLA.
- · Collected a team-high 24 RBI in August.
- ■Was traded from the Angels to the Reds on April 5, 1996 and went on to earn team MVP honors at AAA Indianapolis...named to the circuit's postseason All-Star squad.
- Recalled by the Reds on June 4 and was offered the chance to wear his father's uniform No. 24, but respectfully declined...Made his CIN debut that same night (0-for-3) and was returned to Indy following the game...Recalled to CIN for the second time on July 3 and played six games while going 3-for-10...ripped his first Reds homer on July 14 vs. PIT and he and his father became the fifth father-son tandem to homer at Cinergy Field.
- Was returned to Indy on July 17...hit for the cycle on July 21 at Oklahoma City...recalled Aug. 31 and appeared in 11 September games for the Reds.
- Began the **1995** season as the Angels' starting third baseman...Appeared in 22 games (20 starts) and batted .169 with five RBIs before being sent down to Triple-A Vancouver on May 31.
- Earned a Sept. I recall to CAL and hit the club's only pinch-homer of the season Sept. 22 at TEX...underwent surgery Dec. I to repair a torn labrum in his left shoulder.
- Began the **1994** season on the Angels' Opening Day roster and went 2-for-5 with an RBI at first base in the season opener April 5 at Minn.
- Was tied for the club lead in home runs in April (5 with Chili Davis), but batted only .202 that month
- Appeared in 38 games (35 starts, all at 1B) for the Angels before being sent down to Class-AAA Vancouver on June 4...]T Snow replaced him at first.
- Played the final six weeks with a hernia in his right side...Had surgery following the Triple-A playoffs.

- Spent the majority of <u>1993</u> at Class-AAA Vancouver where he was named to the Triple-A All-Star Game as starting third baseman (0-for-2).
- Contract was purchased by CAL on July 26...Made his major league debut the next day vs. OAK
 as the starting third baseman; recorded his first big-league hit (a double off Joe Boever) and belted his first big-league homer (three-run, off Kevin Campbell) ...Became just the 21st player in
 Angels history to hit a home run in his first game...It represented the first home run for the
 Perez family at Anaheim Stadium since Tony Perez connected for a game-winning 15th-inning
 homer at the 1967 All-Star Game.
- Split the **1992** season between Class-A Palm Springs and Class-AA Midland...Batted .314 at Palm Springs and earned a trip to the California League All-Star Game.
- Helped lead Class-A Boise to its first Northwest League championship in **1991**.

Personal/Misc

- Graduated from Robinson (Puerto Rico) High School in 1987...was voted baseball team's Most Valuable Player as a freshman, sophomore and junior...posted a career batting average of .456.
- Graduated from Florida State University in 1991...batted .377 with 11 homers, 58 RBIs and 30 stolen bases in 69 games as a senior and helped lead the Seminoles to the 1991 College World Series...as a senior, was named first-team All-Metro Conference, second-team NCAA All-American and third-team on Baseball America's College All-America team...received first-team All-Metro honors as a junior, when he batted .316.
- He and his wife, Mirba, have one child, Andreanna Sofia (2/7/03)...they live in Santurce, PR.

Year	Club	AVG	G	AB	R	Н	2B	3B	HR	RBI	SH	SF	НВ	ВВ	ΙB	SO	SB	cs	GDP	SLG	OBP	Ε
1991	Boise	.288	46	160	35	46	13	0	1	22	1	1	4	19	0	39	12	3	4	.388	.375	3
1992	Palm Sprngs	.314	54	204	37	64	8	4	3	35	0	3	3	23	0	33	14	3	5	.436	.386	16
	Midland	.230	62	235	27	54	8	1	3	23	1	3	1	22	1	49	19	7	7	.311	.295	13
1993	Vancouver	.306	96	363	66	111	23	6	12	70	1	0	3	28	5	83	21	7	5	.501	.360	23
	CALIFORNIA	.250	52	180	16	45	6	2	4	30	0	1	2	9	0	39	5	4	4	.372	.292	5
1994	CALIFORNIA	.209	38	129	10	27	7	0	5	16	1	1	0	12	1	29	3	0	5	.380	.275	1
	Vancouver	.297	61	219	37	65	14	3	7	38	0	3	3	34	1	53	9	4	7	.484	.394	12
	Angels (Rookie	.000	1	3	0	0	0	0	0	0	0	0	0	1	0	1	0	0	0	.000	.250	0
1995	CALIFORNIA	.169	29	71	9	12	4	1	1	7	0	1	2	12	0	9	0	2	3	.296	.302	7
	Vancouver	.325	69	246	39	80	12	7	6	37	1	4	2	25	0	34	6	2	5	.504	.386	6
1996	Indianapolis	.293	122	451	84	132	29	5	21	84	0	1	6	51	5	69	11	0	11	.519	.371	21
	CINCINNATI	.222	18	36	8	8	0	0	3	5	0	0	0	5	1	9	0	0	2	.472	.317	0
1997	CINCINNATI	.253	106	297	44	75	18	0	16	52	0	2	2	29	1	76	5	1	6	.475	.321	2
1998	CINCINNATI	.238	84	172	20	41	4	0	4	30	1	2	2	21	2	45	0	1	2	.331	.325	5
1999	Memphis	.320	119	416	67	133	31	0	18	82	0	1	6	45	4	92	7	8	11	.524	.393	9
	ST. LOUIS	.344	21	32	6	11	2	0	1	9	0	0	0	7	0	6	0	0	0	.500	.462	1
2000	Memphis	.289	77	277	57	80	12	3	19	66	0	3	1	43	1	48	10	3	9	.560	.383	8
	ST. LOUIS	.297	35	91	9	27	4	0	3	10	2	1	3	5	0	19	1	0	2	.440	.350	0
2001	* Hanshin	.222	52	167	20	37	11	0	3	19	0	0	1	21	0	48	3	0	0	.341	.311	-
2002	ST. LOUIS	.201	96	154	22	31	9	0	10	26	1	2	3	17	0	36	0	0	7	.455	.290	2
2003	ST. LOUIS	.285	105	253	47	72	16	0	11	41	1	2	4	29	1	53	5	2	7	.478	.365	7
2004	TAMPA BAY	.211	13	38	2	8	2	0	1	7	0	0	0	4	0	9	0	0	1	.342	.286	0
Minor L	eague Totals	.297	707	2574	449	765	150	29	90	457	4	19	29	291	17	501	109	37	64	.483	.372	111
Rays To	otals	.211	13	38	2	8	2	0	1	7	0	0	0	4	0	9	0	0	1	.342	.286	0
Americ	an League Totals	.220	132	418	37	92	19	3	11	60	1	3	4	37	1	86	8	6	13	.359	.288	13
Nationa	I League Totals	.256	465	1035	156	265	53	0	48	173	5	9	14	113	5	244	11	4	26	.446	.327	17
Major L	eague Totals	.246	597	1453	193	357	72	3	59	233	6	12	18	150	6	330	19	10	39	.421	.321	30

* Not included in totals

DivisionSeries Record

YR	Club	AVG.	G	AB	R	Н	2B	3B	HR	RBI S	Н	SF	HBP	ВВ	IBB	SO	SB	CS	GDP	SLG	OBP	Е
2002	STL vs. ARI	.000	1	1	0	0	0	0	0	0	0	0	0	0	0	0	0	0	0	.000	.000	0

¹⁻Selected by the California Angels in the first round (17th overall) of the 1991 June Draft.

²⁻Acquired by the Cincinnati Reds from California for pitcher William Pennyfeather on April 5, 1996.

³⁻Signed by the St. Louis Cardinals as a free agent on Feb. 16, 1999.

⁴⁻Purchased by the Hanshin Tigers from St. Louis on Dec. 20, 2000.

⁵⁻Signed by the St. Louis Cardinals as a free agent on Feb. 8, 2002.

⁶⁻Signed by the Tampa Bay Devil Rays as a free agent on Dec. 10, 2003.

League ChampionshipSeries Record

YR	Club	AVG.	G	AB	R	Н	2B	3B	HR	RBI S	SH	SF	HBP I	ВВ	IBB	SO	SB	CS	GDP S	LG	OBP	E
2002	STL vs. SF	.250	3	4	1	1	0	0	1	1	0	0	0	1	0	0	0	0	0 1.0	00	.400	0

Career Bests

Hits:4, 6/24/97 @ Montreal; HittingStreak: 10, 2x-last 7/16-7/27/00; RBI:4, 5x-last 7/14/00 @ Chicago (AL); Runs:3, 6/24/97 @ Montreal; HR: 2, 7/26/97 vs. Atlanta; GrandSlams:1, 7/14/00 @ Chicago (AL) (Bobby Howry); Walks:3, 3x-last 5/13/98 vs. Florida; Strileouts:3, 6x-last 6/18/03 @ Milwaukee; StolenBases:1, 19x-last 9/27/03 @ Arizona

		20	04					CAF	REE	R	
	Avg	AB	Н	HR	RBI	\neg	Avg	AB	Н	HR	RBI
Total	.211	38	8	1	7		.246	1453	357	59	233
Home	.150	20	3	1	6		.241	706	170	26	114
Away	.278	18	5	0	1		.250	747	187	33	119
Anaheim	.500	2	1	0	0		.500	2	1	0	0
Baltimore	.308	13	4	1	5		.176	51	9	4	10
Boston	.000	1	0	0	0		.212	33	7	0	3
Chicago (AL)	.143	7	1	0	0		.224	49	11	1	8
Cleveland	-	-	-	-	-		.286	14	4	2	4
Detroit	-	-	-	-	-		.125	32	4	0	1
Kansas City	-	-	-	-	-		.208	77	16	0	9
Minnesota	_	-	_	_	_		.293	58	17	1	4
New York (AL)	.250	4	1	0	2		.111	27	3	0	2
Oakland	.000	4	0	0	0		.190	21	4	1	3
Seattle	-	-	-	-	-		.321	28	9	1	4
Texas	.143	7	1	0	0		.241	29	7	1	5
Toronto	-	-		-	-		.265	49	13	2	8
Arizona						\vdash	.323	31	10	2	4
Atlanta							.259	58	15	4	14
Chicago (NL)							.179	78	14	4	17
Cincinnati							.306	49	15	1	9
Colorado							.358	53	19	4	13
Florida							.373	51	19	1	9
Houston							.211	71	15	1	9
Los Angeles							.290	69	20	6	17
Milwaukee							.266	139	37	6	31
Montreal				_			.233	43	10	4	9
New York (NL)							.189	37	7	3	6
Philadelphia							.235	34	8	1	6
Pittsburgh							.245	98	24	1	7
St. Louis							.258	31	8	1	4
San Diego							.208	77	16	7	15
San Francisco		-	-	_	-		.234	64	15	0	2
Pre-All Star	.211	38	8	1	7		.228	711	162	22	97
Post-All Star	.211	-	-		-		.263	742	195	37	136
vs. Left	.185	27	5	1	5		.263	562	148	31	100
vs. Right	.273	11	3	0	2		.235	891	209	28	133
Grass	.278	18	5	0	1	-	.241	985	237	41	155
Grass Turf	.150	20	3	1	6		.256	468	120	18	78
As PH	.333	3	1	0	1	_	.204	181	37	- 6	29
						+					
March/April	.207	29	6	1	7		.216	273	59	13	49
May	.222	9	2	0	0		.223	233	52	3	19
June	-	-	-	-	-		.245	159	39	3	19
July	-	-	-	-	-		.294	214	63	19	47
August	-	-	-	-	-		.256	324	83	13	57
Sept/Oct	-	-	-	-	-		.244	250	61	8	42

MAJORLEAGUE FIELDINGTOTALS

Year	Position	PCT	G	PO	Α	Е	TC	DP
1993	3B	.962	45	24	101	5	130	7
1994	1B	.997	38	305	15	1	321	30
1995	3B	.883	23	16	37	7	60	3
1996	1B	1.000	8	56	7	0	63	6
	3B	1.000	3	3	4	0	7	0
1997	1B	.996	67	489	358	2	526	37
	3B	1.000	8	6	14	0	20	1
	LF	1.000	11	12	0	0	12	0
	RF	.000	1	0	0	0	0	0
1998	1B	.985	51	290	45	5	340	35
	3B	1.000	1	0	2	0	2	0
	LF	1.000	1	1	0	0	1	0
1999	1B	.952	5	18	2	1	21	2
	LF	1.000	6	10	1	0	11	1
2000	1B	1.000	24	155	13	0	168	18
	3B	.000	6	0	0	0	0	0
	LF	1.000	4	11	0	0	11	0
2002	1B	1.000	10	52	1	0	53	5
	3B	.000	6	0	0	0	0	0
	LF	1.000	7	9	3	0	12	0
	RF	.977	29	41	1	1	43	1
2003	1B	1.000	5	9	2	0	11	1
	3B	.769	12	3	7	3	13	1
	LF	.929	10	13	0	1	14	0
	RF	.971	64	100	1	3	104	0
2004	1B	1.000	5	43	2	0	45	6
	3B	.000	1	0	0	0	0	0
	LF	1.000	2	2	0	0	2	0
	RF	1.000	1	3	0	0	3	0
Totals	1B	.994	213	1418	122	9	1546	140
	3B	.931	101	52	165	16	233	12
	LF	.984	41	58	4	1	63	0
	RF	.973	95	144	2	4	150	1

DEVIL RAYS FIRSTTO TRAIN AT HOME IN MODERNERA


The Devil Rays' major league spring training home is Progress Energy Park, Home of Al Lang Field, in St. Petersburg, making the Tampa Bay franchise the first major league team to train in its home city since 1919 when the St. Louis Cardinals and Philadelphia Athletics both trained at home. Between 1943-45, the "War Years," travel restrictions forced teams to alter their routine of heading to warmer weather and some teams trained close to home. Six teams stayed within 100 miles of their home city: Boston Red Sox trained in nearby Medford, 1943-45; Washington Senators trained in a Washington suburb, College Park, MD, 1943-45; Philadelphia Phillies (1944-45) and Athletics (1943) each trained in Wilmington, DE, just 30 miles away; New York Yankees spent 1943 training at the home of Bruce Springsteen, Asbury Park, NJ, some 70 miles from the Big Apple; New York Giants were in Lakewood, NJ, 90 miles away, 1943-45; and the Phillies trained in Hershey, PA in 1943, approximately 100 miles from home.

CAREERBY PARK

PARK	AVG	AB	Н	HR	RBI
Ameriquest Field	.250	8	2	1	2
Angel Stadium of Anaheim	.183	180	33	5	22
Arlington Stadium	.250	12	3	0	2
Bank One Ballpark	.250	16	4	2	2
Busch Stadium	.296	240	71	9	41
Cinergy Field	.234	290	68	12	51
Coors Field	.378	37	14	3	11
Dodger Stadium	.303	33	10	4	8
Dolphins Stadium	.238	21	5	0	3
Fenway Park	.211	19	4	0	3
Great American Ball Park	.286	14	4	0	0
Metrodome	.318	44	14	0	2
Jacobs Field	.250	4	1	1	1
Kauffman Stadium	.250	36	9	0	6
Miller Park	.333	36	12	4	10
County Stadium	.182	44	8	0	8
Minute Maid Park	.111	18	2	1	2
Monster Park	.211	19	4	0	0
Network Associates Col.	.000	1	0	0	0
Olympic Stadium	.308	26	8	3	6
Camden Yards	.250	24	6	3	6
PNC Park	.387	31	12	0	1
Qualcomm Stadium	.188	32	6	3	5
SBC Park	.333	9	3	0	0
Safeco Field	.250	4	1	0	0
Shea Stadium	.174	23	4	1	4
Rogers Centre	.286	21	6	0	1
Astrodome	.333	9	3	0	2
Kingdome	.412	17	7	1	3
Three Rivers Stadium	.182	22	4	0	2
Tiger Stadium	.158	19	3	0	0
Tropicana Field	.150	20	3	1	6
Turner Field	.138	29	4	0	4
U.S. Cellular Field	.273	33	9	1	8
Veterans Stadium	.176	17	3	1	1
Wrigley Field	.182	33	6	3	10
Yankee Stadium	.083	12	1	0	0

ON THE CATWALK

There are four catwalks located above the playing surface at Tropicana Field. They are labeled the "A", "B", "C" and "D" rings with the lowest ring the "D" ring. The "D" ring ranges from 59 feet above the playing surface in CF to 121 feet behind home plate. The "C" ring ranges from 99 feet in CF to 146 behind home plate. The "B" ring ranges from 142 feet in CF to 173 feet behind home plate. And, the "A" ring ranges from 181 feet in CF to 194 feet behind home plate. In seven seasons, 56 fair balls have struck the catwalks: 13 off the "B" ring, 32 off the "C" ring and 11 off the "D" ring. The catwalks were hit 4 times in the 2004 season. Josh Phelps (then with Toronto) hit the catwalks twice in 2003. Jason Giambi is the only visiting player to hit it three times: back-to-back days, Sept. 12-13, 1999 and April 4, 2003. All told, 12 Devil Rays have hit a ball off the catwalks: Greg Vaughn (6), Fred McGriff (4), Ben Grieve (3), Jose Canseco (3), Vinny Castilla (2), Paul Sorrento (1), Bubba Trammell (1), Randy Winn (1), Jared Sandberg (1), Gerald Williams (1), Aubrey Huff (1) and Rocco Baldelli (1).



Josh First Baseman

Phelps

Joshua Lee Phelps Born: 5-12-78 Bats: R Throw

Throws: R **HT:** 6'3" **WT:** 225

2004 Slugging vs. LHP

(min. I 25 PA)

Vladimir Guerrero, ANA723

Josh Phelps,TOR-CLE618

Manny Ramirez, BOS...

Birthplace:Anchorage, Alaska Residence:Trinity, FL

Acquired: Signed as a free agent on December 22, 2004

Tenure: 2 years, 133 days

ContractStatus:Signed through 2005

SigningScout: Ron Tostenson

X-Ray Report

- Younger brother, Bryan, is a 2nd Lieutenant in the Army, stationed in Iraq. A medic, Bryan was deployed in July 2004 and his tour is scheduled to end in August 2005.
- Born in Alaska and raised in Idaho, where the only major league team within a 15-hour drive was the Seattle Mariners, a mere 5 hours away…built a house in Trinity, Fla, 40 minutes from Tropicana Field.

VS. LEFT-HANDEDPITCHING – His career average against southpaws is .302 (107-354) with 20 home runs and a .523 slugging percentage...in 2004, his .618 slugging mark off lefites ranked 5th among all AL hitters...also last season, batted nearly 100 points higher against left-handed pitching (.309, 47-152, 12-HR) than righthanders (.210, 46-219, 5-HR).

VS. TAMPA BAY – In 33 career games against the Devil Rays he has hit 9 home runs and driven in 26, both his highs against an opponent...owns 6 home

runs in 55 career at-bats at Tropicana Field, or one every 9.2 AB... his last game at Tropicana Field, July 30, he hit 2 home runs in a 3-0 Blue Jays victory.

2004 Season

- Split the season between the Blue Jays and Indians, batting a combined .251 with 17 home runs and 61 RBI in 103 games...drove in 35 runs over his last 42 games between the two teams.
- Was acquired by the Indians on Aug. 6 in exchange for 1B Eric Crozier...had spent his entire
 professional career in the Toronto organization since being selected out of high school in the
 10th round of the 1996 draft ...was leading the lays in RBI with 51 at the time of the trade.
- Hit .313 (15-48) with 6 HR and 22 RBI over his last 14 games leading up to the trade...included was a 3-for-4, 2-homer, 7-RBI game July 7 vs. Seattle...hit his 2nd grand slam of the season in that game (off Julio Mateo) that landed in the 500 level of SkyDome (435 ft.)...joined Jose Canseco as the only players to have hit two home runs into the upper-most level of SkyDome...first slam was June 2 at Seattle off Joel Pineiro.
- Hit .303 with Cleveland following the trade...hit .429 (12-28) in Jacobs Field with the Tribe and
 a career average of .409 (18-44) with 5 HR in 14 career games in Cleveland...Hit his first career
 pinch-hit home run Sep 25 vs. Minnesota off J.C. Romero...Against the Mariners hit .364 (8-22)
 with 4 HR and 17 RBI in just 6 games.
- Appeared in 79 games for the Jays (12 at first base. 67 at DH)...with the Tribe made 7 starts at first base, 13 at DH.



Career Highlights

- Set career highs in both home runs (20) and RBI (66) in **2003** for the Jays...Made 97 starts as the DH and three at first base.
- Ranked 5th in the AL with 17 HBP, 3rd on the team...Hit in a career-high nine straight from May 11-20 and batted .375 (12-32) during the streak... Recorded four 3-hit games, matching career best... Picked up his second career stolen base on July 3 at BAL (3B).
- Played in 54 of the club's first 58 games prior to Interleague play...From June 3-29 started 10 of 24 games.
- Had 10 home runs before the break, 10 after...homered in four straight games from Aug. 29-Sept. 3...finished with 5 HR and 17 RBI in September.
- Was on the disabled list from July 8-24 with lower back spasms.
- Matched career high with four RBI on Sept. I vs. NYY...Batted .317 with seven home runs vs. left-handed pitching.
- Finished 6th in the voting for American League Rookie of the Year in **2002** despite not joining the Blue Jays until July 2…Named AL Rookie of the Month for August and September.
- Finished the season tops among AL rookies with a .309 average and a .562 slugging percentage, third in RBI (58), tied for third in home runs (15)...Also ranked in the top 10 among rookies in runs (41), hits (82), total bases (149), doubles (20), multi-hit games (23), extra base hits (36) and in on-base percentage (.362)...With RISP batted .363 with two home runs and was tied for fifth in the AL with a .545 (6-11) average with the bases loaded.
- Recalled from AAA Syracuse on July 2 and joined the team that night in Boston...picked up his
 first ML hit (single) off Tim Wakefield in game one of a split doubleheader...picked up his first
 ML RBI on July 4 at Fenway with a two- run double off Derek Lowe...From July 2-11 hit in his
 first eight games after recall, batting .367 (11-30).
- July 16 at Baltimore drove in two runs with his first career pinch-hit (1B)...July 17 at Baltimore
 hit his first ML home run off Jason Johnson (1R)...August 25 at Baltimore made first career
 start at first base (1-4, HR, 2RBI).
- Batted .310 with seven home runs and 30 RBI in 28 August games...Tied Eric Chavez for the league RBI lead in August, first AL rookie to lead the league in RBI for a month since Tony Clark had 25 to lead the AL in September of 1996...Was the most RBI in a month by an AL rookie since Garret Anderson had 31 in July of 1995.
- August 29 vs. New York Yankees homered twice off Roger Clemens...Is one of just 11 players
 to get 2 HR in one game off the Rocket... With the first home run off Clemens became the
 10th player and the sixth Blue Jay to homer into the fifth deck at SkyDome (now Rogers
 Centre)...in that four-game series against the Yankees he drove in 10 runs.
- Hit .338 in September with 6 HR and 19 RBI.
- Drove in 43 runs in his final 39 games and had 24 RBI in his last 22 road games.
- At the time of his recall was leading all of minor league baseball in home runs (24) and was leading the IL in RBI (64) and slugging percentage (.658).
- In 70 games with the SkyChiefs batted .292 with 32 walks and 45 extra base hits... In the month
 of May hit .313 with nine home runs and 23 RBI in 26 games...Collected a hit in his final 11
 games with Syracuse from June 20-30 (.385, 15-39)... In June batted .288 with eight home runs
 and 22 RBI.
- Was named to the triple-A All Star team and was selected to play for Team USA at the Futures game at Milwaukee, replaced by Kevin Cash.
- Named MVP of the Southern League in **200** and top prospect in the Blue Jays organization.
- Was recalled to Toronto on September 4 and appeared in 8 games over the season's final month...had one RBI but did not pick up a hit in 12 at bats... On October 5 vs Cleveland in game one of a doubleheader was 0-3 but caught Halladay's 5-0 shutout.
- Hit .292 for the Smokies in 138 games and led the league with 36 doubles & 31 home runs and

was third in RBI with 97...The 31 home runs are the third most ever hit by a Blue Jays minor league player... Was the Southern League MVP and named to their All-Star team as the catcher and the designated hitter... Selected to Baseball America's Minor League Second Team All-Star as catcher... Named as the R. Howard Webster Award winner (team MVP).

- Hit .333 in 23 games in the Arizona Fall League for Scottsdale with one HR and 11 RBI.
- Had surgeries on his right knee on November 12 by Dr. Zeman in Phoenix and January 11 by Dr. Scranton in Seattle.
- Played for three clubs, Dunedin (A), Tennessee (AA) and Toronto in 2000...on June 7 was recalled to Toronto until being optioned back on June 22...Appeared in only one game, making his ML debut as a defensive replacement on June 13 at Detroit, was 0-1 at the plate.
- Hit 21 home runs to rank fourth in the organization... Attended extended spring training after suffering from an inflamed right elbow.
- Opened the season with Tennessee where he hit .228 in 56 games with nine doubles, nine home runs and 28 RBI in 56 games.
- Joined Dunedin of the Florida State League (A) on July 26... Hit three home runs On August 7 vs Lakeland, was 3-5 with five RBI...In 23 August games hit .341 with 11 home runs and 29 RBI.
- ■Made the Florida State League All-Star team in 1999...led the FSL in slugging percentage (.562) and was second in batting (.328)... Led Dunedin with 88 RBI and was tied for the club lead in home runs with 20.

Personal/Misc

- Graduated from Lakeland High School in Idaho where he received many awards for excellence in education and athletics... Named MVP in baseball and graduated 4th in his class.
- He and his wife, Elanor, celebrated the birth of their first child, Hannah, on 1-14-05.

Year	Club	AVG	G	AB	R	Н	2B	3B	HR	RBI	SH	SF	НВ	ВВ	IBB	SO	SB	CS	GDP	SLG	OBP	Е
1996	Medicine Hat	.241	59	191	28	46	3	0	5	29	2	1	6	27	0	65	5	3	5	.335	.351	9
1997	Hagerstown	.210	68	233	26	49	9	1	7	24	0	2	8	15	0	72	3	2	6	.348	.279	21
1998	Hagerstown	.265	117	385	48	102	24	1	8	44	1	5	8	40	1	80	2	0	12	.395	.342	19
1999	Dunedin	.328	110	406	72	133	27	4	20	88	2	4	8	28	0	104	6	3	13	.562	.379	1
2000	Tennessee	.228	56	184	23	42	9	1	9	28	1	2	7	15	0	66	1	0	6	.435	.308	5
	TORONTO	.000	1	1	0	0	0	0	0	0	0	0	0	0	0	1	0	0	0	.000	.000	0
	Dunedin	.319	30	113	26	36	7	0	12	34	0	1	1	12	0	34	0	0	2	.699	.386	1
2001	Tennessee	.292	136	486	95	142	36	1	31	97	0	5	17	80	4	127	3	3	5	.562	.406	2
	TORONTO	.000	8	12	3	0	0	0	0	1	0	0	0	2	0	5	1	0	1	.000	.143	0
2002	Syracuse	.292	70	257	50	75	20	1	24	64	0	1	5	32	6	83	0	0	6	.658	.380	4
	TORONTO	.309	74	265	41	82	20	1	15	58	0	0	3	19	0	82	0	0	7	.562	.362	0
2003	TORONTO	.268	119	396	57	106	18	1	20	66	0	1	17	39	3	115	1	2	12	.470	.358	2
	Syracuse	.455	4	11	2	5	0	0	2	4	0	0	0	1	0	3	0	0	0	1.000	.500	0
2004	TORONTO	.237	79	295	38	70	13	2	12	51	0	1	7	18	2	73	0	0	9	.417	.296	2
	CLEVELAND	.303	24	76	13	23	6	0	5	10	0	0	0	4	0	20	0	0	4	.579	.338	1
Minor L	eague Totals	.278	650	2266	370	630	135	9	118	412	6	21	60	250	11	634	20	11	55	.502	.362	62
Major L	eague Totals	.269	305	1045	152	281	57	4	52	186	0	2	27	82	5	296	2	2	33	.480	.337	5

¹⁻Selected by the Toronto Blue Jays in the 10th round of the 1996 June Draft...Signed by Ron Tostenson.

Career Bests

Hits:3, 9x-last 7/7/04 vs. Seattle; HittingStreak: 9G, 5/11-5/20/03; RBI:7, 7/7/04 vs. Seattle; Runs:3, 2x-last 7/1/04 @ Tampa Bay; HR:2, 4x-last 7/30/04 @ Tampa Bay; Grand Slams:2, 6/2/04 @ Seattle (Joel Pineiro); 7/7/04 vs. Seattle (Julio Mateo); Walks 3, 2x-last 7/6/04 vs. Seattle; Strileouts:3, 18x-last 9/27/04 @ Kansas City; Stolen Bases: 1, 2x-last 7/3/03 @ Baltimore

²⁻Acquired by the Cleveland Indians in exchange for 1B Eric Crozier, Aug. 6, 2004.

³⁻Signed as a free agent by the Tampa Bay Devil Rays Dec. 22, 2004.

		20	04 _					CAI	REE	R_{-}	
	Avg	AB	Н	HR	RBI		Avg	AB	Н	HR	RBI
Total	.251	371	93	17	61		.269	1045	281	52	186
Home	.296	169	50	9	34		.280	489	137	26	98
Away	.213	202	43	8	27		.259	556	144	26	88
Anaheim	.320	25	8	0	3		.242	66	16	0	5
Baltimore	.250	24	6	1	2		.268	138	37	8	18
Boston	.191	47	9	1	2		.285	130	37	3	15
Chicago (AL)	.281	32	9	2	5		.208	72	15	4	10
Cleveland	.250	4	1	1	1		.281	32	9	4	8
Detroit	.281	32	9	1	6		.279	61	17	2	10
Kansas City	.282	39	11	1	6		.301	83	25	4	19
Minnesota	.260	50	13	3	7		.265	83	22	5	9
New York (AL)	.667	3	2	0	0		.319	91	29	4	22
Oakland	.048	21	1	0	0		.150	40	6	2	7
Seattle	.364	22	8	4	17		.333	36	12	5	21
Tampa Bay	.259	27	7	3	8		.273	110	30	9	26
Texas	.174	23	4	0	2		.234	64	15	1	11
Toronto	.333	3	1	0	0		.333	3	1	0	0
Arizona	.250	4	1	0	0		.250	4	1	0	0
Chicago (NL)	-	-	-	-	-		.167	6	1	0	0
Cincinnati	-	-	-	-	-		1.000	1	1	0	0
Los Angeles	.333	3	1	0	0		.333	3	1	0	0
Montreal	.250	4	1	0	2		.167	6	1	0	2
Pittsburgh	-	-	-	-	-		.500	8	4	1	3
Saint Louis	-	-	-	-	-		.000	0	0	0	0
San Diego	.000	3	0	0	0		.000	3	0	0	0
San Francisco	.200	5	1	0	0		.200	5	1	0	0
Pre-All Star	.244	271	66	9	45		.258	551	142	19	80
Post-All Star	.270	100	27	8	16		.281	494	139	33	106
vs. Left	.309	152	47	12	32		.302	354	107	20	63
vs. Right	.210	219	46	5	29		.252	691	174	32	123
Grass	.244	180	44	5	20	\neg	.274	475	130	18	72
Turf	.257	191	49	12	41		.265	570	151	34	114
As PH	.200	5	1	1	1		.263	19	5	1	4
As DH	.252	301	76	15	54		.274	931	255	47	166
March/April	.259	85	22	1	9	\dashv	.258	186	48	5	21
May	.245	106	26	3	13		.252	202	51	6	26
June	.125	56	7	2	7		.210	100	21	5	14
July	.318	44	14	5	21		.269	156	42	8	33
August	.407	27	11	3	4		.332	190	63	14	48
Sept/Oct	.407	53	13	3	7	- 1	.265	211	56	14	40

MAJORLEAGUE FIELDINGTOTALS

Year	Position	PCT	G	PO	Α	Е	TC	DP
2000	С	1.000	1	1	0	0	1	0
2001	С	1.000	7	28	2	0	30	0
2002	1B	1.000	2	9	0	0	9	1
2003	1B	.967	8	55	4	2	61	2
2004	1B	.980	20	144	4	3	151	8
Totals	С	1.000	8	29	2	0	31	0
	1B	.977	30	208	8	5	221	11

HOME RUN BALLSAUTOGRAPHED

Once again, any fan retrieving a Devil Rays home run ball at Tropicana Field can get it autographed by the player that hit it before leaving the ballpark. No other major league team boasts that feature.

CAREERBY PARK

PARK	AVG	AB	Н	HR	RBI
Ameriquest Field	.219	32	7	1	8
Angel Stadium of Anaheim	.158	19	3	0	0
Busch Stadium	.000	0	0	0	0
Comerica Park	.317	41	13	1	7
Fenway Park	.375	72	27	3	10
Great American Ball Park	1.000	1	1	0	0
Metrodome	.212	52	11	4	6
Jacobs Field	.409	44	18	5	10
Kauffman Stadium	.233	43	10	2	9
Network Associates Col.	.094	32	3	1	4
Olympic Stadium	.000	2	0	0	0
Camden Yards	.312	77	24	4	14
PETCO Park	.000	3	0	0	0
SBC Park	.200	5	1	0	0
Safeco Field	.118	17	2	1	4
Rogers Centre	.271	461	125	24	95
Tropicana Field	.273	55	15	6	13
U.S. Cellular Field	.184	38	7	0	3
Yankee Stadium	.275	51	14	0	3



Bobby

Left-Hande@itcher

Seay

Robert Michael Seay Born: 6-20-78 Bats: L Throws

Bats:L Throws: L HT: 6'2" WT: 235
Birthplace:Sarasota, FL Residence:West Gulfport, FL
Acquired: Signed as a free agent November 8, 1996

Tenure: I year, 103 days

ContractStatus:Signed through 2005 SigningScout: Kevin Elfering 46

OLYMPIC GOLD – Was a member of the 2000 USA Olympic gold medal-winning team in Sydney, Australia...was one of four Rays farmhands named to that US team (also 2B Brent Abernathy, C Pat Borders and RHP Matt White)...appeared in one game and retired his only two batters faced.

2004 Season

- Selected from AAA Durham July 8 when Jeremi Gonzalez was optioned to the minor leagues...spent the remainder of the season with the Rays, his longest consecutive stint at the big league level.
- Appeared in a career-high 21 games allowing runs in just 5 of those outings...had 24 total ML outings entering the season.
- His first 13 apps: 13.1-IP, 11-H, 2-ER (1.35 ERA).
- Last 8 apps: 9.1-IP, 10-H, 4-ER (3.85 ERA).
- Of his 18 inherited runners, 11 scored...first batters were 7-for-20 (.350).
- Lefties hit .200 (7-35), 0-HR.
- Did not allow a run at Tropicana Field in 9 appearances (10-IP, .121 opp. avg.)...pitched to a 4.26 ERA on the road in 12 appearances (12.2 IP, .309 opp avg).
- Made his season debut for the Rays on July 8 at New York and allowed a 2-run double to Hideki Matsui on his first pitch, his lone batter faced...Pitched to a 7.36 ERA in 5 appearances against the Yankees (3.2-IP, 6-H, 3-ER) and a 1.42 ERA (19-IP, 3-ER) versus everyone else.

- Pitched a season-most 2.1 innings Aug. 10 at Boston (2.1-IP, 2-H, 1-R/ER, 0-BB, 3-K)...Worked an inning or less in 14 of his 21 apps.
- Final appearance of the season he pitched 2.0 perfect innings in a 10-8 loss vs. Boston in 11 innings on Sep 28.
- Allowed a Lew Ford solo home run July 21 at MIN, the first run charged to the lefty on the season...also allowed a HR to Marco Scutaro at Oakland on Aug. 27.
- Was 2-I with a save and a I.72 ERA in 29 games at Durham...struck out 35 in 36.2 IP while walking just 9.
- Was outrighted to Durham on March 26 during the last week of spring training.
- This season marked just his 2nd injury-free season in his first 8 professional campaigns (also 2002).

Career Highlights

- Rookie made 12 relief appearances with the Rays over two tours in 2003, pitching to a 3.00 ERA (9.0-IP, 7-H, 3-R/ER, 6-BB, 5-SO).
- Made his first Opening Day roster and appeared in 9 games for the Rays (2nd-most on the staff) before heading to the disabled list with left shoulder tendinitis on April 27.
- · Reinstated from the DL June 3 and optioned to AAA Durham.
- Recalled again on July 6 and appeared in two games before being optioned again on July 13.
- Appeared in 25 games for International League champion Durham, going 3-0 with a 2.10 ERA.
- Also pitched 2.1 scoreless innings in the Bulls' championship run.
- Opened the **2002** season on the major league disabled list with left shoulder tendinitis ...spent a total of 90 days on the DL.
- Joined AA Orlando on rehabilitation assignment May 7...returned from his rehab assignment on June 3 and was optioned to Orlando.
- Placed on the DL again June 9 with a left elbow strain...reinstated July 7.
- Posted a 2-0 record and a 3.28 ERA in 15 appearances for the O-Rays.
- Promoted to AAA Durham on July 30 and pitched in 10 games over the remainder of the regular season.
- Pitched a pair of scoreless innings in the International League postseason, helping Durham to the Governor's Cup Championship.
- Sarasota native was recalled from AA Orlando Aug. 12, 2001, his first action above the AA level.
- Was one of nine Rays that made his major league debut in 2001.
- Debuted Aug. 14 @ Yankee Stadium, pitching a scoreless 8th.
- Earned his first ML win Sept. I vs. OAK, throwing a scoreless frame in an 8-6 victory...became the 6th Ray to notch his first ML win in '01: Colome, Phelps, Bierbrodt, Kennedy, Zambrano.
- Tossed a career-high 3.0 innings Aug. 26 vs. CWS surrendering just a solo HR to Jose Canseco, but it gave the Sox the 3-2 win and Seay his first major league decision.
- Spent a stint on the DL May 8-June 30 with a strained left index finger.
- In 2000 he set career bests in starts (24), wins (8), ERA (3.88), innings pitched (132.1) and strikeouts (106) at AA Orlando.
- · Led the Orlando staff in wins, starts and innings pitched and tied for the team lead in strikeouts.
- Did not surrender a home run to a left-handed hitter all season (62 AB).
- Split his third professional season between Class A St. Petersburg and AA Orlando in 1999...made a career-high 18 appearances (17 starts) despite missing five weeks to injury and three more to the Pan Am games...combined he was 3-8 with a 4.14 ERA (74.0-IP, 78-H, 34-ER, 38-BB, 61-SO).



- Struck out a career-high 12 (prev. high nine) over 5.1 innings (5-H, 2-ER, 1-BB) in a 2-1 loss to Tampa on May 13...fanned seven in a row between the second and fourth innings, tied for thirdmost consecutive K's in the minors on the year.
- After his start on May 19, was shelved with an oblique strain and did not pitch again until June 26.
- Pitched for Team USA in the Pan Am Games July 15-Aug. 4 where he appeared in two games in relief, throwing three scoreless innings, surrendering just a walk while striking out four...earned the save July 29 in USA's 3-2 victory over Brazil with a scoreless 1.1 innings pitched (3-K)...was Team USA's only Class A player.
- Returned to Class A Charleston in **1998** and made 15 starts during an injury-riddled season.
- Made three trips to the disabled list on the year: April 2-16 (strained left foot), June 19-July 29 (left elbow strain), August 28-season's end (sore left elbow).
- Started 13 games (3-4, 4.55) for Charleston in **1997**, his first year of pro ball and struckout 64 in 61.1 innings.
- Suffered a stress fracture in his right foot on June 9, and missed the remainder of the season.
- Picked up his first professional win on April 21 vs. Savannah, allowing an unearned run on four hits in six innings, while striking out five and walking one.
- Made his pro debut April 5 at Hickory, allowing three runs (two earned) on three hits and four walks in four innings...Did not figure in the decision as Charleston won 5-3.

Amateur

- Compiled a 30-4 record in three years at Sarasota High School (1994-96) with a 0.79 ERA and 362 strikeouts in 221.1 innings pitched.
- Led Sarasota HS to the Florida State Championship and #16 national ranking his senior year, going 10-2 with 122 SO and 29 BB in 70 innings (0.70 ERA).
- First-team High School All-America in 1996 and one of 12 players nominated by Louisville Slugger for the High School Player-of-the-Year Award.
- One of three first-round draft picks out of Sarasota HS between 1993 and 1996, joining RHP Matt Drews (Yankees in 1993) and LHP Doug Million (Rockies in 1994).
- Was originally the 12th overall pick in the 1996 June Draft by the Chicago White Sox but became a free agent based on major league baseball's amateur draft rule 4-3.

Year	Club	W - L	ERA	G	GS	CG	SHO	SV	IP	Н	R	ER	HR	НВ	ВВ	IBB	SO	WP	вк
1997	Charleston	3 - 4	4.55	13	13	0	0	0	61.1	56	35	31	2	3	37	0	64	6	0
1998	Charleston	1 - 7	4.30	15	15	0	0	0	69.0	59	40	33	10	5	29	0	74	7	2
1999	St. Petersburg	2 - 6	3.00	12	11	0	0	0	57.0	56	25	19	0	4	23	0	45	2	0
	Orlando	1 - 2	7.94	6	6	0	0	0	17.0	22	15	15	2	0	15	0	16	4	2
2000	Orlando	8 - 7	3.88	24	24	0	0	0	132.1	132	64	57	13	8	53	1	106	4	0
2001	Orlando	2 - 5	5.98	15	13	0	0	0	64.2	81	48	43	9	3	26	0	49	2	0
	TAMPA BAY	1 - 1	6.23	12	0	0	0	0	13.0	13	11	9	3	1	5	1	12	1	0
2002	Orlando	2 - 0	3.28	15	3	0	0	0	35.2	31	16	13	2	3	15	0	24	2	0
	Durham	0 - 0	6.00	10	0	0	0	0	15.0	15	10	10	1	1	2	0	14	0	2
2003	TAMPA BAY	0 - 0	3.00	12	0	0	0	0	9.0	7	3	3	0	0	6	0	5	0	0
	Durham	3 - 0	2.10	25	0	0	0	0	30.0	23	10	7	1	3	15	0	29	1	0
2004	Durham	2 - 1	1.72	29	0	0	0	1	36.2	26	9	7	3	1	9	0	35	4	0
	TAMPA BAY	0 - 0	2.38	21	0	0	0	0	22.2	21	6	6	2	2	5	1	17	1	0
Minor	League Totals	24 - 32	4.08	164	85	0	0	1	518.2	501	272	235	43	31	224	1	456	32	6
Major	League Totals	1 - 1	3.63	45	0	0	0	0	44.2	41	20	18	5	3	16	2	34	2	0

^{1 -} Selected by the Chicago White Sox in the 1st round (12th overall) of the 1996 June Draft; became a free agent based on Major League Baseball's Amateur Draft rule 4-E.

Career Bests

Longest Outing: 3.0 IP, 8/26/01 vs. Chicago (AL); Strileouts: 3, 3x-last 8/19/04 vs. Anaheim; Walks: 2, 9/7/01 @ Oakland; Win Streak: IG, 9/1/01-current; Loss Streak: IG, 8/26/01-current; HRAllowed: 1, 5x-last 8/27/04 @ Oakland

^{2 -} Signed by the Tampa Bay Devil Rays as a free agent on November 8, 1996...Signed by Kevin Elfering.

	2004										(CAF	REI	ER		
	W	L	Sv	ERA	G	IP	Н	ER	W	L	Sv	ERA	G	IP	Н	ER
Total	0	0	0	2.38	21	22.2	21	6	1	1	0	3.63	45	44.2	41	18
Home	0	0	0	0.00	9	10.0	4	0	1	1	0	1.85	22	24.1	13	5
Away	0	0	0	4.26	12	12.2	17	6	0	0	0	5.75	23	20.1	28	13
Anaheim	0	0	0	0.00	2	2.0	0	0	0	0	0	0.00	2	2.0	0	0
Baltimore	0	0	0	0.00	2	2.0	2	0	0	0	0	0.00	6	4.1	4	0
Boston	0	0	0	1.13	6	8.0	3	1	0	0	0	3.46	11	13.0	7	5
Chicago (AL)	-	-	-	-	-	-	-	-	0	1	0	3.00	1	3.0	1	1
Minnesota	0	0	0	3.86	1	2.1	5	1	0	0	0	3.86	1	2.1	5	1
New York (AL)	0	0	0	7.36	5	3.2	6	3	0	0	0	4.00	10	9.0	12	4
Oakland	0	0	0	3.00	2	3.0	4	1	1	0	0	7.11	6	6.1	9	5
Seattle	-	-	-	-	-	-	-	-	0	0	0	6.75	4	2.2	2	2
Texas	0	0	0	0.00	2	1.1	0	0	0	0	0	0.00	2	1.1	0	0
Toronto	0	0	0	0.00	1	0.1	1	0	0	0	0	0.00	2	0.2	1	0
Pre-All Star	0	0	0	0.00	2	1.0	1	0	0	0	0	2.70	14	10.0	8	3
Post-All Star	0	0	0	2.49	19	21.2	20	6	1	1	0	3.89	31	34.2	33	15
As Reliever	0	0	0	2.38	21	22.2	21	6	1	1	0	3.63	45	44.2	41	18
Grass	0	0	0	4.50	10	10.0	11	5	0	0	0	6.11	21	17.2	22	12
Turf	0	0	0	0.71	11	12.2	10	1	1	1	0	2.00	24	27.0	19	6
March/April	-	-	-	-	-	-	-	-	0	0	0	4.05	9	6.2	5	3
July	0	0	0	2.45	5	3.2	8	1	0	0	0	1.50	8	6.0	10	1
August	0	0	0	1.35	10	13.1	7	2	0	1	0	1.71	17	21.0	14	4
Sept/Oct	0	0	0	4.76	6	5.2	6	3	1	0	0	8.18	11	11.0	12	10

MAJORLEAGUE FIELDINGTOTALS

Year	PCT	G	PO	Α	E	TC	DP
2001	.750	12	1	2	1	4	0
2003	1.000	12	0	1	0	1	0
2004	1.000	21	1	3	0	4	0
Totals	.889	45	2	6	1	9	0

CAREERBY PARK

Stadium	W	L	S	ERA	G	IP	Н	ER
Ameriquest Field	0	0	0	0.00	2	1.1	0	0
Fenway Park	0	0	0	3.00	4	3.0	3	1
Metrodome	0	0	0	3.86	1	2.1	5	1
Network Associates Col.	0	0	0	10.38	4	4.1	7	5
Camden Yards	0	0	0	0.00	1	0.1	0	0
Safeco Field	0	0	0	13.50	2	1.1	2	2
Rogers Centre	0	0	0	0.00	1	0.1	1	0
Tropicana Field	1	1	0	1.85	22	24.1	13	5
Yankee Stadium	0	0	0	4 91	8	7 1	10	4

HATCH ISTHE ONE

Rays first base coach Billy Hatcher is the only one to be in uniform for every Devil Rays game ever played.



Chris Left-Hande@itcher

Seddon

Christopher Jon Seddon Born: 10-13-83 Bats:L Throws:L

HT: 6'3" **WT:** 190

Birthplace:Northridge, CA Residence Canyon Country, CA

Acquired: Selected in the 5th round of the 2001 June Draft

Tenure: 0

ContractStatusSigned through 2005

SigningScout: Fred Repke

72

2004 Season

- 21-year-old made a career-high 28 starts combined between Bakersfield (A) and Montgomery (AA), limiting opponents to 2 ER or less in 19 of those outings.
- Compiled a 5-0 record with the Blaze and a 9-10 mark with the Biscuits becoming just the second Rays minor leaguer ever to record 14 wins in a single season (Scott Autrey 2003).
- Fanned 143 batters combined, second most among Rays' minor leaguers...Led Montgomery with 102 strikeouts.
- Was credited with his first career complete game on Aug. 3 at Carolina (Marlins) in a 7-inning, I-0 loss to the Mudcats...his line: 6.0-IP, 5-H, I-R/ER, I-BB, 4-SO.
- Won his first 7 decisions of the year...Didn't suffer his first loss until May 27, a 0-7 blanking by Greenville (Braves), a game in which he collected a career-high 12 strikeouts in just 6.0 innings of work (6-H, 2-R, 1-ER, 2-BB).
- In 10 games at Riverwalk Stadium in Montgomery: 6-3, 2.47 ERA (16 ER, 59.1 IP).
- In II games on the road with the Biscuits: 3-7, 6.23 ERA (42 ER, 60.2 IP).
- Allowed a team-high 19 HRs in 21 starts with Montgomery...was touched for a career-high 4 home runs June 11, at West Tenn. (Cubs)...Had allowed just 1 homer in his previous 68.1 IP (12 G).
- Suffered his worst outing of the year July 27...Left after surrendering 11 hits and a career-high 8 earned runs in 3.2 IP.
- Began the season with Bakersfield where he allowed just 3 earned runs in 41.1 innings of work with 41 strikeouts and only 8 walks...Led the Cal League with a 0.65 ERA when promoted.
- Shut out opponents in 37 of his 41 IP with the Blaze.

Career Highlights

- Has recorded at least one strikeout in all but one career appearance (July 10, 2003 at Lake Elsinore).
- Started a team-high 26 games with Bakersfield (A) in 2003.
- Worked to a 3.43 ERA (81.1ip, 31er) through the season's first 3 months (15 G) then struggled to a 7.44 (52.0-IP, 40-ER) mark the remainder of the year (10 G).
- Won 3 straight decisions June 11 thru June 28 4 G, 23.2 IP, 7 R, 6 ER, 6 BB, 13 SO (2.28 ERA).
- Suffered 6 straight losses over his next 7 starts, July 3 Aug. 6 allowing 35 runs (31 earned) in the 32.1 inning stretch.
- Surrendered II HR to right-handed batters, gave up just I to lefties.
- Tabbed by Baseball America as having the organization's best changeup.
- Spent the **2002** season with Charleston (A) where he held opponents to a .213 average, 5th lowest in the SAL.
- Recorded his first and only career save Apr. 22 at Lakewood (Phillies) striking out 5 of the 8 batters he faced.
- · Issued a league-high 68 walks in 26 games, 20 starts.



SEDDON continued

- Rated as having the Best Slider in the Rays' organization by Baseball America.
- Began his career in **2001** with Class-A Princeton...At 17 years, 6 months and 6 days, he was the 3rd-youngest player in the Appy League on Opening Day.
- Held opponents to a .213 average as a starter...Was especially stingy to righthanders keeping them at a .210 mark.
- Fanned 4 batters in one inning August 28, one of only nine pitchers in minor league baseball to accomplish the feat that season.

Personal/Misc

· Graduated from Canyon High School (CA).

YR	CLUB	W - L	ERA	G	GS	CG	SHO	sv	IP	Н	R	ER	HR	НВ	ВВ	IB	so	WP	ВК
2001	Princeton	1 - 2	5.11	4	2	0	0	0	12.1	15	7	7	2	0	6	0	18	0	0
2002	Charleston	6 - 8	3.62	26	20	0	0	1	117.0	93	63	47	7	6	68	0	88	10	0
2003	Bakersfield	9 - 11	5.00	26	26	0	0	0	133.1	147	94	74	12	7	54	0	85	7	1
2004	Bakersfield	5 - 0	0.65	7	7	0	0	0	41.1	30	4	3	0	2	8	0	41	2	1
	Montgomery	9 - 10	4.39	21	21	1	0	0	119.0	129	67	58	19	6	44	0	102	5	0
Minor	League Totals	30 - 31	4.02	84	76	1	0	1	423.0	414	234	189	40	21	180	0	344	24	2

1-Selected by the Tampa Bay Devil Rays in the 5th round of the 2001 June Draft...signed by Fred Repke.



lorge

Right-Hande Pitcher

Sosa

Jorge Bolivar Sosa

Born: 4-28-78 Bats: S Throws: R HT: 6'2" WT: 177
Birthplace:Santo Domingo, DR Residence: San Jose, DR
Acquired: Claimed off waivers from the Milwaukee Brewers on
March 18, 2002... was selected by the Brewers in the Rule V Draft
from the Seattle Mariners on December 13, 2001

Tenure: 2 years, 156 days

ContractStatus:Signed through 2005 SigningScout: Julian Gonzalez 36

2004 Season

- Former Rule 5 pick spent time in the bullpen and as a starter racking up a career high 94 strikeouts.
- Made his third straight Opening Day roster for Tampa Bay...Is one of just three Rays (Toby Hall and Victor Zambrano) to be on the club for each of the last three season openers.
- Began the season in the bullpen making 7 appearances allowing 7 ER in 8.2 IP, a 7.27 ERA (10-H, 5-BB, 4-K).
- He was touched for 4 runs in his first appearance, including a Jorge Posada 3-R HR, in an inning
 of work March 31 in Tokyo against the Yankees.
- Optioned to AAA Durham Apr 24 when Doug Waechter joined the squad...recalled May 13.
- Notched his first big league save May 22 vs. Cleveland working the final 2.2 (3-H, 0-R) in relief of Waechter.
- Joined the rotation at the end of July when Victor Zambrano was traded.
- Made 8 starts going 2-4, 4.91 ERA (47.2-IP, 49-H, 26-ER, 20-BB, 41-SO, 8-HR).
- Surrendered 2 home runs to Toronto's Carlos Delgado July 31 in a 6-5 Rays victory...was Delgado's 5th straight at-bat with a home run against Sosa dating back to Sept. 10, 2003 (1)...also Sept. 25, 2003, when the slugger touched Rays pitching for 4 HR, including 2 off Sosa.
- Matched his career-high with 8 strikeouts Aug. 5 against Seattle, a game in which he allowed just
 6 hits and 1 unearned run with 2 walks...in 4 career starts against the M's, he has pitched to a
 0.64 ERA fanning 24 batters in 28.1 IP (2-ER, 8-BB).

- Final start of the season came Sept. 12 at Kansas City where he threw 7.0 shutout innings in a 7-2 win (5-H, 2-BB, 7-SO).
- Returned to the 'pen when Jesus Colome headed to the DL in mid-Sept.
- Made 35 relief appearances going 2-3 with a save and a 6.10 ERA (51.2-IP, 50-H, 35-ER, 34-BB, 53-SO, 8-HR).
- Allowed only 3 of 24 inherited runners to score (12.5%).
- In his final appearance Sept. 27 against Boston, allowed 5 runs in 1.0 inning, including a pair of home runs (Johnny Damon and Manny Ramirez-2004 Tropicana Field long 458 ft)...Suffered the loss in each of his last 3 appearances: 4.2-IP, 7-H, 8-ER, 3-HR.
- 14 of 17 home runs he allowed were hit by lefties.
- Made 3 starts while with Durham (I-2, 2.77 ERA, I 3.0-IP, I I-H, 5-R/4-ER, 0-BB, 23-SO)...set a
 Bulls record (AAA) by striking out his first 9 batters faced in his first game April 29 vs. Norfolk
 (NYM)...Next outing, May 4, he tied a club mark with 10 punch outs vs. Louisville (CIN).

Career Highlights

- In 2003, his 2nd major league season, set career highs in wins (5), starts (19) and innings (128.2).
- He also set a career high with 12 losses, tying Joe Kennedy for most on the staff.
- Went 5-11, 4.76 in his 19 starts (104-IP, 113-H, 55-ER).
- Pitched to a 4.01 ERA (24.2-IP, 24-H, 11-ER) in his 10 relief appearances.
- Opened the season with the Rays and made 9 appearances (5 starts) going I-5 with a 5.60 ERA (35.I-IP, 42-H, 23-R, 22-ER, 18-BB, 16-SO, 5-HR) before being optioned to AAA on May II following his start vs. Detroit (loss, 2-9, 1.I-IP, 6-H, 6-R/5-ER).
- Returned June 7 and made 20 appearances (14 starts) over the remainder of the season: 4-7, 4.24 ERA, 93.1-IP, 95-H, 44-ER, 41-BB, 56-SO.
- In his 19 starts he allowed 22 first-inning runs (21-ER), a 9.95 ERA...after the first inning worked to a 3.60 ERA (85.0-IP, 34-ER).
- On Sept. 4 vs. Seattle at Tropicana Field tossed the first complete game/shutout of his career as
 he defeated Ryan Franklin I-0 (9.0 IP, 4-H, 2-BB, 6-SO, career-high 123 pitches)...was the Rays'
 I I th I-0 game in club history (3rd of the year) and also marked the first time in club history
 of back-to-back complete—game shutouts (Doug Waechter 7-0 over Seattle on Sept. 3).
- Followed that up by going 0-3 over his final 4 starts of the season, pitching to a 6.95 ERA (22-IP, I7-ER, 6-HR) and hiking his ERA from a season-low 4.13.
- His first season appearance, April I vs. Boston, he pitched the final three innings suffering the 9-8 loss on Kevin Millar's 16th-inning HR...was the longest game in Rays history.
- Won his first start, 8-7 at Baltimore on April 19...was his 3rd career victory and the first by a Rays starter on the season (came in 17th game)...his line: 5.0-IP, 3-H, 3-BB, I-SO...was the first time he'd pitched in 11 days (Rays had not needed a 5th starter due to a rainout @ NY on April 11).
- Returned to the rotation June 29 vs. Atlanta, when Dewon Brazelton was optioned, and went toe-to-toe with 21-game winner Russ Ortiz but lost 2-0 (6.0-IP, 5-H, I-R/ER, 2-BB, 2-SO)...left game down I-0.
- His next start, July 5 vs. CWS, he beat 21-game winner and then-ERA leader Esteban Loiaza, 3-2 (IP-5.1, H-6, R-0).
- Surrendered Frank Thomas' 400th career home run July 25 at U.S. Cellular Field in a 7-2 loss to the Sox.
- On Aug. 10 at Tropicana Field he lost 7-3 to Kansas City as he could not get out of the first inning (0.1-IP, 6-H, 5-R/ER, 1-BB, 38 pitches)...was the shortest outing of his career.
- Aug. 17 at Cleveland he set a club record for most strikeouts by a reliever (8) while working 5.1 IP (H-2, R-1, ER-1, BB-2) in a no dec...was one out from a win but allowed RBI single in the bottom of the 10th tying the game...Rays lost 5-4 in 12.
- ■Rule 5 rookie made 31 appearances, 14 starts in his first major league campaign in 2002...was claimed by the Rays from Milwaukee on March 18...was selected by the Brewers from the Seattle Mariners in Rule 5 Draft December 13, 2001.

SOSA continued

- His first season above Class A...was one of three Rule 5 players on the roster (also Steve Kent and Felix Escalona).
- In his 14 starts he went 2-7 with 5.81 ERA (74.1-IP, 62-H, 48-ER, 42-BB, 38-K, 13-HR)...worked 5.0+ in all but 3 starts, 6.0+ five times and 7.0 three times.
- In 17 overall relief appearances he pitched to a 4.68 ERA (25.0-IP, 26-H, 13-ER).
- Held opponents to a staff-low .236 avg. (88/373), 3rd among AL rookies...held right-handed hitters to just a .183 mark (34/186, 10-HR) while lefties hit .289 (54/187, 6-HR).
- Opened the season with 14 appearances out of the bullpen before heading to the DL (May 31-June 24) with a right shoulder strain...was reinstated and placed into the rotation June 25 when Ryan Rupe was DI'd and made 14 consecutive starts.
- Made his major league debut April 4 vs. Detroit and worked one inning, allowing back-to-back home runs to Jacob Cruz and Mike Rivera.
- Lost 20-11 in his first big league start June 25 vs. Toronto...lasted 3.0 innings (67 pitches), allowing 6 earned runs on 4 hits...walked three and struck out 4...was his first ML decision.
- · Had made just 9 professional starts before that outing.
- Next time he faced the Jays, July 21 at SkyDome, he got his first major league win, 7-5...held the Jays to 3 runs on 6 hits and a pair of walks over 6.0 innings while striking out 5.
- · Notched his 2nd ML win (first at Tropicana Field) in his final season start Sept. 8 vs. TEX, snapping a 5-game losing streak as he defeated the Rangers 6-3 (5.0-IP, 2-H, I-R/ER, 4-BB, 4-K).
- · Pitched for Licey in his native Dominican Republic in the winter.
- Converted to pitcher in 2001, splitting his season between Class A Everett of the Short-Season Northwest League and Class A Wisconsin of the Midwest League.
- Named to the Northwest League All-Star team as a reliever.
- Selected as the Seattle Mariners organization's Most Valuable Pitcher.
- Finished the season ranked among the NL leaders in saves (4th), base runners per nine innings (1st among relievers), 6.16 and average among relievers (2nd among relievers).
- Spent 2000, his final season as a position player, at Class A Portland of the Northwest League...Finished 2nd in the circuit in triples and strikeouts...Played his first full season at Portland in 1999...Played for Mesa in the Rookie Arizona League in 1997 & 1998.
- Played for Salcedo in 1995 & 1996, the Kansas City Royals and Colorado Rockies co-op team in the Dominican Summer League.

Year	Club	AVG	G	AB	R	Н	2B	3B	HR	RBI :	SH	SF	НВ	ВВ	IBB	SO	SB	CS	GDP	SLG	OBP	Е
1995	KC/COL DSL	.253	32	91	10	23	3	0	0	1	0	0	1	8	0	26	1	6	4	.286	.320	
1996	KC/COL DSL	.241	51	162	29	39	13	2	3	25	0	2	5	25	1	54	2	8	0	.401	.356	-
1997	Rockies (Rookie)	.140	29	93	13	13	1	2	0	6	1	0	4	13	0	36	6	0	0	.194	.273	4
1998	Rockies (Rookie)	.237	45	152	23	36	6	1	2	11	0	1	2	12	0	57	4	3	3	.329	.299	5
1999	Portland	.204	35	113	15	23	3	0	2	8	0	0	1	13	0	57	2	3	0	.283	.291	3
2000	Portland	.230	62	200	24	46	7	5	4	26	0	1	3	37	0	102	4	6	3	.375	.357	7
Minor L	eague Totals	.222	254	811	114	180	33	10	11	77	1	4	16	108	1	332	19	26	10	.328	.324	19

Year	Club	W - L	ERA	G	GS	CG	SHO	sv	IP	Н	R	ER	HR	НВ	ВВ	IBB	so	WP	вк
2001	Everett	3 - 1	1.69	21	7	0	0	7	58.2	45	22	11	2	2	19	0	57	8	1
	Wisconsin	0 - 0	9.00	2	0	0	0	0	2.0	3	2	2	1	0	0	0	4	0	0
2002	TAMPA BAY	2 - 7	5.53	31	14	0	0	0	99.1	88	63	61	16	2	54	0	48	5	0
	Orlando	0 - 0	0.00	2	2	0	0	0	7.0	4	2	0	1	0	1	0	3	0	0
2003	TAMPA BAY	5 - 12	4.62	29	19	1	1	0	128.2	137	71	66	14	4	60	4	72	8	1
	Durham	1 - 1	5.47	4	4	0	0	0	24.2	32	15	15	3	1	9	0	17	3	0
2004	TAMPA BAY	4 - 7	5.53	43	8	0	0	1	99.1	100	67	61	17	1	54	3	94	2	0
	Durham	1 - 2	2.77	3	3	0	0	0	13.0	11	5	4	0	0	0	0	23	1	0
Minor League Totals		5 - 4	2.73	32	16	0	0	7	105.1	95	45	32	7	3	29	0	104	12	1
Major	League Totals	11 - 26	5.17	103	41	1	1	1	327.1	325	201	188	47	7	168	7	214	15	1

¹⁻Signed by the Colorado Rockies as a free agent, June 23, 1995...signed by Julian Gonzalez.

²⁻Selected by the Seattle Mariners in the Rule V Draft from Colorado, December 11, 2000.

³⁻Selected by the Milwaukee Brewers in the Rule V Draft from Seattle, December 13, 2001.

⁴⁻Claimed off waivers by the Tampa Bay Devil Rays from Milwaukee, March 18, 2002.

Career Bests

Low-HitCG: 4, 9/4/03 vs. Seattle; *Longest Outing: 9.0 IP, 9/4/03 vs. Seattle; Longest ReliefOuting: 5.1 IP, 8/17/03 @ Cleveland; Strileouts(starter): 8, 8/5/04 vs. Seattle; Strileouts(reliever): 8, 8/17/03 @ Cleveland; Walks: 5, 5x-last 8/20/04 vs. Oakland; Win Streak: 4G, 9/4/03-7/31/04; Loss Streak: 4G, 8/10-9/7/04; HRAllowed: 3, 3x-last 8/20/04 vs. Oakland

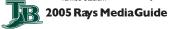
				20	04						(CAI	RE	ER		
	W	L	Sv	ERA	G	IP	Н	ER	W	L	Sv	ERA	G	IP	Н	ER
Total	4	7	1	5.53	43	99.1	100	61	11	26	1	5.17	103	327.1	325	188
Home	3	4	1	5.80	24	49.2	49	32	7	16	1	5.23	60	177.1	174	103
Away	1	3	0	5.26	19	49.2	51	29	4	10	0	5.10	43	150.0	151	85
Anaheim	-	-	-	-	-	-	-	-	0	1	0	6.11	3	17.2	15	12
Baltimore	0	0	0	6.23	7	8.2	12	6	1	1	0	3.25	14	36.0	30	13
Boston	1	2	0	12.46	3	8.2	12	12	1	4	0	8.53	9	25.1	35	24
Chicago (AL)	0	0	0	0.00	2	1.2	1	0	1	1	0	4.63	4	11.2	14	6
Cleveland	0	0	1	4.15	2	4.1	5	2	0	1	1	3.86	5	16.1	13	7
Detroit	-	-	-	-	-	-	-	-	0	2	0	9.00	5	11.0	18	11
Kansas City	1	2	0	2.53	3	10.2	8	3	1	4	0	5.57	6	21.0	21	13
Minnesota	0	0	0	3.38	3	2.2	1	1	0	1	0	4.22	5	10.2	9	5
New York (AL)	0	1	0	10.95	6	12.1	20	15	0	3	0	9.30	14	30.0	46	31
Oakland	0	1	0	10.13	1	5.1	7	6	0	3	0	7.23	4	18.2	27	15
Seattle	0	0	0	0.68	2	13.1	12	1	1	0	0	0.64	4	28.1	21	2
Texas	0	1	0	5.00	2	9.0	6	5	2	1	0	3.43	4	21.0	12	8
Toronto	1	0	0	5.56	6	11.1	10	7	3	3	0	5.47	15	52.2	47	32
Arizona	0	0	0	0.00	1	3.0	3	0	0	0	0	0.00	1	3.0	3	0
Atlanta	-	-	-	-	-	-	-	-	0	1	0	1.50	1	6.0	5	1
Cincinnati	-	-	-	-	-	-	-	-	0	0	0	0.00	2	3.0	0	0
Colorado	0	0	0	13.50	1	1.1	0	2	0	0	0	13.50	1	1.1	0	2
Florida	1	0	0	1.93	2	4.2	2	1	1	0	0	4.66	3	9.2	7	5
Pittsburgh	-	-	-	-	-	-	-	-	0	0	0	5.40	1	1.2	1	1
San Diego	0	0	0	0.00	1	1.0	1	0	0	0	0	0.00	1	1.0	1	0
San Francisco	0	0	0	0.00	1	1.1	0	0	0	0	0	0.00	1	1.1	0	0
Pre-All Star	2	0	1	6.05	26	38.2	41	26	4	8	1	5.41	59	131.1	143	79
Post-All Star	2	7	0	5.19	17	60.2	59	35	7	18	0	5.01	44	196.0	182	109
As Starter	2	4	0	4.91	8	47.2	49	26	9	22	0	5.14	41	226.0	224	129
As Reliever	2	3	1	6.10	35	51.2	51	35	2	4	1	5.24	62	101.1	101	59
Grass	1	3	0	5.48	14	44.1	48	27	2	9	0	5.19	34	121.1	126	70
Turf	3	4	1	5.56	29	55.0	52	34	9	17	1	5.16	69	206.0	199	118
March/April	0	0	0	7.27	7	8.2	11	7	1	3	0	5.16	22	45.1	50	26
May	1	0	1	4.63	8	11.2	12	6	1	2	1	5.97	16	28.2	34	19
June	1	0	0	2.31	7	11.2	6	3	1	2	0	5.01	14	32.1	28	18
July	1	0	0	7.02	8	16.2	17	13	5	4	0	5.09	17	69.0	67	39
August	0	3	0	5.23	6	32.2	32	19	0	7	0	4.69	17	86.1	77	45
Sept/Oct	1	4	0	6.50	7	18.0	22	13	3	8	0	5.62	17	65.2	69	41

MAJORLEAGUE FIELDINGTOTALS

	-,						
Year	PCT	G	PO	Α	E	TC	DP
2002	1.000	31	7	4	0	11	0
2003	1.000	29	4	9	0	13	0
2004	1.000	43	2	7	0	9	1
Totals	1.000	113	13	20	0	33	1

CAREERBY PARK

Stadium	W	L	S	ERA	G	IF	•	ER	
Ameriquest Field	0	1	0	6.14	1	7.1	5	5	_
Angel Stadium of Anaheim	0	0	0	3.55	2	12.2	8	5	
Bank One Ballpark	0	0	0	0.00	1	3.0	3	0	
Comerica Park	0	1	0	4.15	3	8.2	10	4	
Dolphins Stadium	0	0	0	5.40	1	1.2	1	1	
Fenway Park	0	2	0	8.04	4	15.2	21	14	
Metrodome	0	1	0	6.43	2	7.0	9	5	
Jacobs Field	0	1	0	5.73	3	11.0	9	7	
Kauffman Stadium	1	1	0	3.60	2	10.0	9	4	
Network Associates Col.	0	1	0	8.59	2	7.1	14	7	
Camden Yards	1	0	0	3.68	5	14.2	10	6	
PETCO Park	0	0	0	0.00	1	1.0	1	0	
Safeco Field	0	0	0	1.46	2	12.1	11	2	
Rogers Centre	2	0	0	4.15	7	21.2	16	10	
Tropicana Field	7	16	1	5.05	59	176.1	172	99	
U.S. Cellular Field	0	1	0	11.57	1	4.2	7	6	
Yankee Stadium	0	1	0	7.15	6	11.1	17	9	





Brian Right-Hande Pitcher

Brian Alexander Stokes **Born:** 9-7-79

Bats:R Throws:R

HT: 6'1"

WT: 203

Birthplace:Ponoma, CA

ResidenceRiverside City, CA

Acquired: Signed as a non-drafted free agent October 2, 1998

Tenure: 0

ContractStatusSigned through 2005

SigningScout: Craig Weissman

7

2004 Season

• Missed the entire season recovering from "Tommy John" surgery on his right elbow.

- Made 10 starts with Double-A Orlando in 2003 before heading to the disabled list May 26 with a right shoulder strain.
- Was shelved the remainder of the season and underwent "Tommy John" surgery on Aug 27.
- Was 0-3 through the season's first month despite carrying a 2.13 ERA (25.1-IP, 6-ER).
- Pitched 6.0 scoreless innings on May 2 (3-H, 0-BB, 3-SO) in Orlando's 6-1 win over Birmingham (White Sox) for his first victory of the year.
- Led Bakersfield in wins (10) and strikeouts (152) in **2002**... Bakersfield led all of minor league baseball with 1,281 K's.
- For the second straight year, finished in the top 10 in ERA in the California League...Was 4th with a 3.26 mark...was also 4th in the league with 165.2 innings pitched.
- Made 28 starts, 3rd in the league...Allowed 3 ER or less in 26 of the starts including 17 quality starts.
- Fashioned a 5-game win streak over 7 starts, June 8-July 14, while posting a 2.06 ERA (IP-43.2, H-36, ER-10).
- Tossed his first career 9.0-inning, complete-game shutout, July 14 against San Jose (Giants) allowing just three hits while striking out seven with no walks.
- Recorded a career-high 12 strikeouts in 8.0 innings of work Aug. 25 vs. Lake Elsinore (Padres) in a no-decision.
- Had the 9th-best ERA (3.92) in the California League in **2001**.
- Began the year in the bullpen until moving into the starting rotation in mid-May...His first II appearances were in relief and he was 4-0...His first 90 appearances as a pro had been out of the bullpen...His first start came against Lancaster (Diamondbacks) on May 14.
- Went 3-0 in his first 4 starts giving him a 7-0 mark overall...Went I-6 the rest of the season in I3 games, I2 starts...Had only one win over his last 6 starts despite pitching to a I.55 ERA (IP-34.2, ER-6).
- Had his first complete game June 23 at Mudville 8.0-IP, 7-H, 5-R/ER, I-BB, 5-SO in the losing effort.
- Appeared in a career-most 46 games in **2000** for Class-A Charleston.
- Was 5-3 with 3 saves and a 1.70 ERA (IP-59.1, ER-11) in 35 games heading into the final month of the season before going 0-3 with a 7.59 ERA (IP-10.2, ER-9) over is last 11 games.
- Did not allow a run in his first 5 appearances (8.0 IP)...Surrendered just 2 hits and fanned 9 over the stretch with no walks.
- Allowed just 1 HR (July 12) in 70.1 IP...In fact, allowed only 3 homers in the first 2 seasons of his career (107.1 IP), or 1 every 152 batters faced.
- Spent his first professional season with Princeton (R) in **1999**.




 Led the Appalachian League in games finished (35) and was 3rd in saves (9)...Had a win or save in 11 of the P-Rays' 25 victories.

Personal/Misc

- · Graduated from Jurupa Valley HS in Riverside, CA.
- · Played college ball at Riverside (CA) Community College.
- · Was a Criminal Justice major.

YR	CLUB	W - L	ERA	G	GS	CG	SHO	SV	IP	Н	R	ER	HR	НВ	ВВ	IB	SO	WP	BK
1999	Princeton	2 - 3	3.89	33	0	0	0	9	37.0	33	20	16	2	1	21	0	39	8	1
2000	Charleston	5 - 6	2.56	46	0	0	0	5	70.1	45	24	20	1	4	34	2	66	10	0
2001	Bakersfield	8 - 6	3.92	32	20	1	0	1	128.2	118	65	56	11	8	64	0	92	9	0
2002	Bakersfield	10 - 7	3.26	28	28	1	1	0	165.2	156	79	60	13	8	57	1	152	10	0
2003	Orlando	2 - 5	3.20	10	10	0	0	0	50.2	55	26	18	2	4	13	0	33	1	1
2004							Di	d Not	Pitch - Ir	njured									
Minor	League Totals	27 - 27	3.38	149	58	2	1	15	452.1	407	214	170	29	25	189	3	382	38	2

Signed as a non-drafted free agent, Oct. 2, 1998... Signed by Craig Weissmann.



Jon Left-Handeditcher Switzer

HT: 6'3"

WT: 191

Jon Michael Switzer Born: 8-13-79

Bats: L Throws: L Birthplace: Houston, TX Residence Austin, TX

Acquired: Selected in the second round (47th overall) in the

2001 June Free Agent Draft **Tenure:** 37 days

SigningScout: Scot Sealy

2004 Season

 Missed the entire season with an injured left shoulder...underwent season-ending surgery on June 25, 2004 in Houston.

- Was up with the Rays from Aug. I-19, 2003, and again Sept. I2 through season's end following AAA Durham's International League title.
- Made his ML debut Aug. 2 @ KC entering in the 4th down 3-2 with the bases loaded, one
 out...allowed just a SF that inning and pitched 2.2 (4-H, 3-ER, I-BB, 2-HB)...surrendered a
 home run to Carlos Beltran.
- Allowed runs in 4 of his 5 outings…last appearance, Sept. 23 at Toronto, he retired all 4 batters faced.
- Longest outing was Sept. 13 (G2) at Yankee Stadium when he worked 3.1 (4-H, 1-R/ER, 2-BB, 3-SO).
- Next outing was also against New York, Sept. 20 at the Trop, and allowed 3 runs on 4 hits, including a 2-run HR to Jorge Posada...was ejected after hitting Derek Jeter with a pitch in the 8th.
- He went a combined 9-8 with a 3.37 ERA in 23 starts for AA Orlando and Durham (131-IP, 123-H, 49-ER, 32-BB, 103-SO)...ranked 5th in the organization in ERA and strikeouts.
- Opened the season with Orlando and went 8-8, 3.43 ERA in 22 starts earning team Pitcher-ofthe-Year honors.
- Went 2-0, 2.40 in 5 July starts (30-IP, 28-H, 8-ER, 4-BB, 21-SO).

SWITZER continued

- Pitched a scoreless inning of relief for the East in their 7-5 victory in the 2003 Southern League All-Star Game.
- Started and won Game One of the International League championship series Sept. 9, 5-3 over Pawtucket (Red Sox), striking out 11 in 5.2.
- Started the **2002** season slowly for Class A Bakersfield, then got hot in June and July before being sidelined in August with a tired arm.
- Finished 3rd among California League starting pitchers with an average of 11.24 strikeouts per 9 innings...Had 3 games of 10+ including a career-high 11 on June 10 vs. Modesto (Athletics).
- Held left-handed hitters to a .225 average (16-71) and only one extra base hit (a double).
- Signed with Tampa Bay on Aug. 13, 200 1, and began his professional career at Hudson Valley (A).
- Made 5 appearances for the Renegades, all in relief, and notched a pair of wins, while pitching to a 0.63 ERA...surrendered one run in 14.1 innings while striking out 20.
- Made his debut Aug. 19 at Staten Island and pitched 1.2 of scoreless relief (1-H, 3-SO) in a 4-1 HV loss.
- His first professional win came Aug. 26 at Brooklyn, 3-2 (2.2-IP, 3-H, 2-R/ER, 2-SO).
- Ranked as the 31st best prospect in the draft according to Baseball America.

Amateur

- Was 23-13 in three seasons at Arizona State University, striking out 327 in 303.1 IP.
- Was a preseason 2001 All America...earned All-Pac-10 honorable mention and District VIII Academic All-American.
- Went 11-3 his sophomore season, becoming the first Sun Devil to win 11 games since 1993...Fell to 5-5 with a 3.98 ERA as a junior but fanned 124 batters in 96 innings for ASU.
- Played with Team USA in the summer of 2000, going 1-0 with a 2.41 ERA in 10 appearances.
- Entering college was a preseason second-team All America by Collegiate Baseball.
- A 1998 graduate of Clear Lake High School in Houston, Tex. where in 1998 he was first-team all-district, USA Today '98 All-USA honorable mention and an all-state selection...also played for the South in the Texas North/South All-Star Game.

Personal/Misc

- Wife's name is Dana (married 11/2/01).
- Was originally drafted out of high school in the 26th round by the Pittsburgh Pirates in 1998.
- · Majored in marketing at Arizona State.
- His sister, Heather, was the Big 8 Champion in the 200M freestyle at the University of Kansas.

Year	Club	W - L	ERA	G	GS	CG	SHO	sv	IP	Н	R	ER	HR	НВ	ВВ	IBB	so	WP	вк
2001	Hudson Valley	2 - 0	0.63	5	0	0	0	0	14.1	9	3	1	0	2	2	0	20	2	0
2002	Bakersfield	7 - 5	4.27	20	20	0	0	0	103.1	108	55	49	8	8	26	0	129	4	0
2003	Orlando	8 - 8	3.43	22	22	2	0	0	126.0	117	63	48	10	5	32	1	100	9	1
	TAMPA BAY	0 - 0	7.45	5	0	0	0	0	9.2	13	8	8	2	4	3	0	7	1	0
	Durham	1 - 0	1.80	1	1	0	0	0	5.0	6	1	1	1	0	0	0	3	0	0
2004							D	id Not	Pitch - Ir	jured									
Minor	League Totals	18 - 13	3.58	48	43	2	0	0	248.2	240	122	99	19	50	60	1	252	15	1
Major	League Totals	0 - 0	7.45	5	0	0	0	0	9.2	13	8	8	2	4	3	0	7	1	0

¹⁻Selected by the Tampa Bay Devil Rays in the second round (47th overall) in the 2001 June Free Agent Draft...signed by Scot Sealy.

Career Bests

Longest Outing: 3.1 IP, 9/13/03 @ New York (AL); Strileout High: 3, 9/13/03 @ New York (AL); Walk High: 2, 9/13/03 @ New York (AL); Win Streak: None; Loss Streak: None; HRAllowed: 1, 2x-last 9/20/03 vs. New York (AL)

				20	04							CAF	REE	R		
	W	L	Sv	ERA	G	IP	Н	ER	W	L	Sv	ERA	G	IP	Н	ER
Total	-	-	-	-	-	-	-	-	0	0	0	7.45	5	9.2	13	8
Home	-	-	-	-	-	-	-	-	0	0	0	15.43	2	2.1	5	4
Away	-	-	-	-	-	-	-	-	0	0	0	4.91	3	7.1	8	4
Kansas City	-	-	-	-	-	-	-	-	0	0	0	9.00	2	4.0	5	4
New York (AL)	-	-	-	-	-	-	-	-	0	0	0	8.31	2	4.1	8	4
Toronto	-	-	-	-	-	-	-	-	0	0	0	0.00	1	1.1	0	0
Post-All Star	-	-	-	-	-	-	-	-	0	0	0	7.45	5	9.2	13	8
As Reliever	-	-	-	-	-	-	-	-	0	0	0	7.45	5	9.2	13	8
Grass	-	-	-	-	-	-	-	-	0	0	0	6.00	2	6.0	8	4
Turf	-	-	-	-	-	-	-	-	0	0	0	9.82	3	3.2	5	4
August	-	-	-	-	-	-	-	-	0	0	0	9.00	2	4.0	5	4
Sept/Oct	-	-	-	-	-	-	-	-	0	0	0	6.35	3	5.2	8	4

MAJORLEAGUE FIELDINGTOTALS

Year	PCT	G	PO	Α	Ε	TC	DP	
2003	.000	5	0	0	0	0	0	

CAREERBY PARK

PARK	W	L	S	ERA	G	IP	Н	ER
Kauffman Stadium	0	0	0	10.13	1	2.2	4	3
Rogers Centre	0	0	0	0.00	1	1.1	0	0
Tropicana Field	0	0	0	15.43	2	2.1	5	4
Yankee Stadium	0	0	0	2.70	1	3.1	4	1

THEALL-STAR FUTURESGAME

In 1999, Major League Baseball began hosting the All-Star Futures Game in conjunction with the annual Major League All-Star Game. Officials from MLB and Baseball America select two 25-man rosters of the top minor league prospects - one made up of players from the United States, and one of players from other nations.

1 000

RHP MattWhite (U.S.) 0.2 IP

OF Alex Sanchez (World) 1-for-2, run

2000

OF Josh Hamilton(U.S.) - 3-for-4, 3 singles

2001

CToby Hall (U.S.) Named game's MVP as he singled and homered to lead the U.S. team to a 5-1 win at Seattle's SAFECO Field.

2002

OF Carl Crawford (U.S.) 0-for-3

2003

INFAntonioPerez (World) Did not play. Promoted to Tampa Bay

C Pete Laforest (World) DH'd and went 0-for-2 with a walk.

2004

SS B.J. Upton(U.S.) 0-for-2

OF DelmonYoung (U.S.) 0-for-I



B.J.

Shortstop

Upton

Melvin Emanuel Upton **Born:**8-21-84

Bats: R Throws: R HT: 6'3" WT: 180
Birthplace: Norfolk, VA Residence: Chesapeake, VA
Acquired: Selected in the first round (2nd overall) of the 2002
June Draft

ContractStatus: Signed a 5-year contract on Sept. 11, 2002

Tenure: 64 days

SigningScout: Doug Witt



X-Ray Report

- B.J.'s nickname stands for Bossman Junior, with his father, Manny, being the original Bossman.
- BJ's father starred in baseball and football at Norfolk State University. He has been a basketball referee in the Atlantic Coast Conference for the past 14 years and in 2003 worked the NCAA Tournament's Sweet 16...BJ's mother, Yvonne, was a softball player and teaches physical education at Hickory High School in the Chesapeake, VA area.
- Is the fourth Chesapeake, Virginia, area high school product to be taken in the first round of the draft since 1997 joining 3B Michael Cuddyer (Twins, 9th player selected in 1997), P John Curtice (Red Sox, 17th player selected in 1997) and 3B David Wright (Mets, 38th player selected in 2001).
- B.J. was selected as the top 17-year-old prospect in the nation in 2002 by Baseball America and the top 19 year-old player last year.

BROTHERS – Younger brother, Justin, is a senior at Great Bridge High School and is projected to be the number one selection in the 2005 Amateur Draft. He has signed a letter of intent to North Carolina State...In 2004, Justin was named the best 16-year-old prospect in the nation by Baseball America after winning the same acclaim as a 15-year-old and a 14-year old... He was the inaugural winner of the Jackie Robinson award as AFLAC's national player of the year...He was the lone junior on Baseball America's 2004 High School All-America team while batting .569 with 8 home runs, 23 RBI and 30 steals...Played for Team USA at the World Junior Championships in Taiwan.

2004 Season

- Recalled by the Devil Rays from AAA Durham on August I and at 19 years, II months, I0 days became the youngest player in the majors in 2004 and the youngest Ray ever...Started 41 games: I6 at SS. II at 3B. I in LF. and I3 at DH.
- Never went more than 2 straight games without a hit.
- Batted .410 (25-61) off left-handed pitching.
- First ML HR was Aug. 17 vs. ANA (Escobar) came in his 39th ML at-bat...became the first teenager to homer in a major league game since LA's Adrian Beltre April 6, 1999 off Arizona'a Todd Stottlemyre.
- Homered off the Yankees' Brad Halsey at NY Sep 9 becoming the youngest player to hit a home run at Yankee Stadium since Ken Griffey Jr. did it as a 19year-old on May 30, 1989
- Became the youngest DH since Claudell Washington for Oakland in 1974.

Big League Teen HRs

Teenagers to hit Home Runs in the Major Leagues (Since 1965)

Johnny Bench, Cincinnati, 1967
Oscar Gamble, Chi-Cubs, 1969
Cesar Cedeno, Houston, 1970
Darrell Porter, Milwaukee, 1971
Robin Yount, Milwaukee, 1974-75
Ricky Seilheimer, Chi-AL, 1980
Gary Sheffield, Milwaukee, 1988
Ken Griffey, Jr., Seattle, 1989
Juan Gonzalez, Texas, 1989
Ivan Rodriguez, Texas, 1991
Alex Rodriguez, Seattle, 1995
Andruw Jones, Atlanta, 1996
Aramis Ramirez, Pittsburgh, 1998
Adrian Beltre, Los Angeles, 1998-99
BJ Upton, Tampa Bay, 2004

- After starting the season I-for-I0, he had a 9-game streak (.417, I5-36) from Aug. 5-I8, the 4th longest by an AL rookie this season.
- Hit 3rd in the lineup 3 times, first was Aug. 14 at Texas, the first teenager to hit in the 3 hole since Andruw Jones with Atlanta on Sept. 24,1996.
- Made his ML debut Aug 2 vs. Boston starting as the DH...went 1-for-3, walk with his hit, a 7th-inning single off Tim Wakefield.
- On Sept. 8 at Yankee Stadium, he robbed Alex Rodriguez of a hit from shortstop backhanding the ball in short left field and throwing to first base without leaping, the bottom half of his body still

Youngest in the Majors in 2004:

SS	B.J. Upton	TB	08/21/84	Age: 19
SS	Andres Blanco			
С	Dioner Navarro	NYY	02/09/84	Age: 20
P	Scott Kazmir	TB	01/24/84	Age: 20
SS	Jose Lopez	Sea	11/24/83	Age: 20
Ρ	Zack Greinke	KC	10/21/83	Age: 20
Ρ	Edwin Jackson	LA	09/09/83	Age: 21
C	Rene Řivera	Sea	07/31/83	Age: 21
2B	Jose Reyes	NYM	06/11/83	Age: 21
С	Joe Mauer			Age: 21

Teenage Shortstops since 1970:

0	
Robin Yount, Milwaukee, 1975	18 years, 7 months
Alex Rodriguez, Seattle, 1994	18 years, 11 months
Alfredo Griffin, Cleveland, 1976	18 years, 11 months
Alan Trammell, Detroit, 1977	19 years, 7 months
Ed Romero, Milwaukee, 1977	19 years, 7 months
Fred Manrique, Toronto, 1981	19 years, 9 months
Gary Sheffield, Milwaukee, 1988	19 years, 10 months
Jose Oquendo, NY Mets, 1983	
Wilson Betemit, Atlanta, 2001	19 years, 10 months
BJ Upton, Tampa Bay, 2004 19	years, I I months (10 days)
Jose Reyes, NY Mets, 200319	years, 11 months (29 days)

facing the left field corner. Said Yankees SS Derek Jeter afterward: "That was nice. It was a really good play. He can play. You can tell he has a really good idea, offensively. Defensively he showed today he's got the tools. He's young so the more he works, the better he'll be."

- Was the starting shortstop for the U.S. team in the 2004 Futures Game in Houston's Minute Maid Park on July 11...Was 0-for-2.
- His combined numbers at AA Montgomery and AAA Durham: 98 G, .315 (116-368), 24-2B, 2-3B, 14-HR, 51-RBI, 56-BB, 20-SB, 35-errors and an organization-leading 86 runs scored.
- At AAA hit .312 (81-260), 7th in the IL...had 17-2B, I-3B, I2-HR, and 36-RBI...reached base in 62 of 69 games and was 2nd in OBP.
- For the Bulls batted .332 vs. RH (71-214) and .220 vs. lefties (11-50).
- Began the season at AA Montgomery In 29 games hit a team best .327 (34-104), 7-2B, 1-3B, 2-HR, 15-RBI...Reached base in 26 of his 29 games and lead the team with 21 runs, 49 total bases, and 14 walks...Promoted to AAA Durham May 12.
- Named #1 overall prospect in minor league baseball by Baseball America (Delmon Young was #2) this year.
- Baseball America also named him the best 19-year-old in their November 7, 2004 edition.
- For his career he has made 91 errors in 228 minor league games at shortstop...For comparison's sake: Derek Jeter had 90 errors in his first 255 minor league games.

- In 2003, named the No 2 prospect in all of minor league baseball by SportsTicker...Also selected the top shortstop prospect among all the minor leagues.
- Named as the top prospect in the Arizona Fall League by Baseball America...At 19, was the 2nd youngest player in the AFL behind his Mesa Solar Sox teammate Delmon Young (18).
- Was the youngest member of the 2003 Topps Class A All-Star team selected last November.
- Was also selected by league managers as the South Atlantic League's most outstanding prospect, best base runner and as having the best infield arm.

UPTON continued

- At 18, began the season as the 2nd youngest everyday player in the Class A South Atlantic League for Charleston...Was promoted to AA Orlando on Aug. I skipping High Class A Bakersfield.
- Batted a combined .297 (145-489) for both clubs...His 73 walks led the Rays organization and his .302 average at Charleston was 8th best in the Sally League.
- Committed 56 errors, most in the minor leagues and the same number made by Derek Jeter in the same league when he was 19. B.J. wore number two as a high school player in adulation of leter.
- Struggled early at Charleston...Was hitting .219 on May 10 after 31 games with 38 strikeouts...However from that point forward, he batted .352 (95-270) with only 38 strikeouts in his last 70 games for the RiverDogs...Hit safely in 57 of those 70 games at Charleston and didn't go back-to-back games without a hit.
- Signed with the Rays on September 11, **2002** and reported to the team's instructional league camp in St. Petersburg on September 16. On the 2nd day of workouts, first open to the media, he was rushed to the emergency room at St. Anthony's Hospital where he was treated for cramps and dehydration. Was released several hours later.
- Was considered the number one overall prospect in the 2002 draft by Baseball America.

AmateurCareer

- In two years at Greenbrier Christian Academy in Chesapeake, he batted .645 with 24 home runs, 83 RBI and 68 steals in 68 attempts over 56 games. He walked 45 times and struck out only four times. He also went 9-2 as a pitcher with a 0.79 ERA and pitched two no-hitters while leading the Gators to the state championship in 2001 and a state semi-final loss in 2002. Has been clocked on the mound in the low 90s.
- As a senior at Greenbrier in 2002 helped lead his team to a 25-1 record... He batted .641 (50-for-78) with 11 doubles, four triples, 11 home runs and 32 RBI...He struck out only twice, walked 24 times and was 21-for-21 in stolen base attempts... Was 5-0 with two no-hitters, a 0.33 ERA and 78 strikeouts in 43 innings.
- Was named 2002 first team high school All-America by Baseball America.
- As a junior, he batted .647 (46-for-71) with 13 home runs, 51 RBI and 47 stolen bases. That year also batted .462 (12-for-26) in nine games for Team USA's Junior National squad that went 9-2 and won the Silver Medal in Cuba.
- Was clocked at throwing 56 miles per hour when he was eight years old.

Year	Club	AVG	G	AB	R	Н	2B	3B	HR	RBI	SH	SF	ΗВ	ВВ	IBB	SO	SB	CS	GDP	SLG	OBP	Е
2003	Charleston	.302	101	384	70	116	22	6	7	46	1	6	5	57	0	80	38	17	8	.445	.394	42
	Orlando	.276	29	105	14	29	8	0	1	16	2	2	2	16	0	25	2	4	1	.381	.376	14
2004	Montgomery	.327	29	104	21	34	7	1	2	15	2	0	0	14	1	28	3	0	0	.471	.407	10
	Durham	.311	69	264	65	82	17	1	12	36	4	0	3	42	0	72	17	5	9	.519	.411	25
	TAMPA BAY	.258	45	159	19	41	8	2	4	12	1	1	1	15	0	46	4	1	1	.409	.324	9
Minor I	_eague Totals	.304	228	857	170	261	54	8	22	113	9	8	10	129	1	205	60	26	18	.463	.398	91
Major L	eague Totals	.258	45	159	19	41	8	2	4	12	1	1	1	15	0	46	4	1	1	.409	.324	9

¹⁻Selected by the Tampa Bay Devil Rays in the first round (#2 overall) of the 2002 June Free Agent Draft...signed by Doug Witt.

Career Bests

Hits:3, 8/13/04 @ Texas; HittingStreak:9G, 8/5-8/18/04; RBI: 3, 9/17/04 @ Toronto; Runs: 2, 3x-last 9/29/04 vs. Boston; HR: 1, 4x-last 9/17/04 @ Toronto; Grand Slams: None; Walks 2, 8/25/04 @ Seattle; Strikeouts: 3, 8/31/04 vs. Baltimore; Stolen Bases: 1, 4x-last 10/1/04 @ Detroit

		20	04				CAF	REE	R	
	Avg	AB	Н	HR	RBI	Avg	AB	Н	HR	RBI
Total	.258	159	41	4	12	.258	159	41	4	12
Home	.216	74	16	2	5	.216	74	16	2	5
Away	.294	85	25	2	7	.294	85	25	2	7
Anaheim	.231	13	3	1	2	.231	13	3	1	2
Baltimore	.125	8	1	0	0	.125	8	1	0	0
Boston	.185	27	5	0	1	.185	27	5	0	1
Detroit	.167	18	3	0	1	.167	18	3	0	1
Kansas City	.304	23	7	0	0	.304	23	7	0	0
New York (AL)	.286	14	4	1	1	.286	14	4	1	1
Oakland	.250	20	5	1	1	.250	20	5	1	1
Seattle	.294	17	5	0	1	.294	17	5	0	1
Texas	.500	12	6	0	1	.500	12	6	0	1
Toronto	.286	7	2	1	4	.286	7	2	1	4
Post-All Star	.258	159	41	4	12	.258	159	41	4	12
vs. Left	.410	61	25	1	3	.410	61	25	1	3
vs. Right	.163	98	16	3	9	.163	98	16	3	9
Grass	.295	78	23	1	3	.295	78	23	1	3
Turf	.222	81	18	3	9	.222	81	18	3	9
As PH	.667	3	2	0	0	.667	3	2	0	0
As DH	.275	51	14	1	1	.275	51	14	1	1
August	.277	83	23	2	5	.277	83	23	2	5
Sept/Oct	.237	76	18	2	7	.237	76	18	2	7

MAJORLEAGUE FIELDINGTOTALS

Year	Position	PCT	G	PO	Α	E	TC	DP
2004	3B	.917	13	10	12	2	24	0
	SS	.901	16	23	41	7	71	8
	OF	000	1	0	0	0	0	0

CAREERBY PARK

PARK	AVG	AB	Н	HR	RBI
Ameriquest Field	.500	12	6	0	1
Comerica Park	.200	10	2	0	1
Fenway Park	.214	14	3	0	0
Kauffman Stadium	.364	11	4	0	0
Network Associates Col.	.250	8	2	0	0
Safeco Field	.222	9	2	0	0
Rogers Centre	.286	7	2	1	4
Tropicana Field	.216	74	16	2	5
Yankee Stadium	.286	14	4	1	1

RAYS REACH 10-YEARANNIVERSARY

March 9, 2005, marks the 10-year anniversary of awarding the Tampa Bay Devil Rays as a Major League Baseball franchise. At a meeting in West Palm Beach, Fla. on March 9, 1995, baseball owners officially welcomed the Rays and Arizona Diamondbacks as the 13th and 14th expansion teams in Major League History by a vote of 28-0.



Doug Right-Hande@itcher Waechter

Douglas Michael Waechter

Born: 1-28-81 Bats: R Throws: R HT: 6'4"

Birthplace:St. Petersburg, FL

ResidenceSt. Petersburg, FL Acquired: Selected in the 3rd round of the 1999 June Draft

Tenure: I year, 26 days

ContractStatus:Signed through 2005 SigningScout: Kevin Elfering 40

WT: 209

X-Ray Report

- Doug's family has long been involved in a Christian ministry team that visits prisons throughout the Tampa Bay area.
 - Doug's fiance Kristin Kravitz, teaches emotionally handicapped students in St. Petersburg.
- Is a 1999 graduate of Northeast High School in St. Petersburg, located 4 1/2 miles from Tropicana Field. He's the 10th Florida-born player to play for the Rays, first from Pinellas County.
- As a high school junior, he attended the Rays' inaugural game, March 31, 1998 vs. Detroit at Tropicana Field. He sat behind former Buccaneers and current Colts head coach Tony Dungy.
- This winter he became a certified scuba diver while playing in Puerto Rico. He had never dived before.
- Threw the first 9-inning no-hitter in Devil Rays history, striking out 10 and walking 3 for short-season A Hudson Valley against Pittsfield (Mets) on August 10, 2000...He struck out the last hitter of the game, but the batter advanced all the way to third when the ball eluded the catcher. Waechter calmly got the next batter to pop out to end the game.
 - Pronounced WECK-ter.

2004 Season

- Despite a season plagued by injuries, the 23-year old placed among AL rookie leaders in wins with 5 (T-7th), starts with 14 (6th) and IP with 70.1 (9th).
- His .252 opponents batting average was bettered by only SEA Bobby Madritsch (.232) and OAK
 Justin Duchscherer (.241) among AL rooks with at least as many innings pitched ...and only
 TOR David Bush (.206) was tougher against righthanders than Doug's .216.
- Allowed 20 hone runs in 70.1 innings...only 2 other pitchers in major league history have finished a season allowing 20+ home runs in 80 or fewer innings: Scott Klingenbeck (Balt-Minn, 1995, IP-79.2, HR-22) and Scott Allred (Minn, 1977, IP-77.1, HR-20).
- Rookie officially made the opening day roster March 30 in Tokyo, Japan, but was optioned to AAA
 Durham before game time to make room for outfielder Charles Gipson as Rays cut to 11 pitchers.
- Was slowed early in the season by a blister on the tip of his right middle finger and didn't make his season debut until April 15.
- Was initially recalled from Durham on April 24 when the Rays needed a 5th starter for the first time...started that day at Chicago and defeated Dan Wright 4-I (6.0-IP, 4-H, I-R/ER, 0-BB, 5-SO)...lone run allowed was a 4th-inning solo shot by Frank Thomas.
- His next start, April 30 vs. Oakland, was his season debut at Tropicana Field and lost 4-2...was
 ejected with two outs in the 7th after he hit Bobby Crosby with a pitch...Crosby followed
 Erubiel Durazo, who homered twice.
- Beat Cleveland 6-3, May 22 at Tropicana Field to snap a career-high 4-game losing skid...still
 pitched to a respectable 4.44 ERA over his 4-game skid (24.1-IP, 21-H, 12-ER)...Rays scored a
 total of 7 runs in his 4 defeats.

- The last of those four defeats was May 16 at Cleveland as he allowed 6 unearned runs on route
 to a 10-0 loss to C.C. Sabathia...was cruising thru 4 yielding just a pair of hits before a pair of
 Rays errors in the 5th led to the Tribe's 6-run inning...his line: 4.1-IP, 4-H, 6-R, 0-ER, 4-BB, 5SO...was the first time he did not go 5.0 innings in his 10 career starts.
- June 2 at Minnesota he defeated fellow Tampa Bay area native Brad Radke, 4-2 (IP-7.0, H-3, R-2, ER-2, BB-2, SO-1, HR-1)...had a no-hitter for 5.2 innings before Lew Ford singled...Allowed 2-run HR to Corey Koskie in the 7th...Trever Miller and Danys Baez finished up for a combined 4-hitter.
- Remained in the rotation until being placed on the 15-day disabled list following his start on June 8 vs. San Francisco where he exited after 2.0 innings with a strained tendon in his right middle finger
- Was shelved two days later and missed the next 79 games...was 3-6 with a 4.97 ERA.
- Was leading all AL rookie pitchers in innings pitched at the time of his injury (50.2 IP).
- Allowed 16 home runs, which were tied for 3rd most in the AL at the time of his injury...including AAA, surrendered 31 gopher balls this season in 99.2 total innings.
- Made 6 rehabilitation starts for AAA Durham covering the month of August and went 0-2, 5.56 (22.2-IP, 23-H, 14-R, 14-ER, 15-BB, 19-SO, 8-HR).
- Reinstated off the DL on Sep 6 and made 5 starts, going 2-1 but pitching to an 8.69 ERA (19.2-IP, 24-H, 19-ER).
- Best outing after being activated was Sep 17 at Toronto...pitched into the 7th inning and recorded the 11-4 win (6.2-IP, 4-H, 4-R/ER, 3-BB, 5-SO)...runs were results of a pair of 2-run HR (Delgado, Crozier)...was his first win since June 2 at Minnesota.
- His next outing, Sep 22 vs. KC he lasted just 1.0+ inning (50 pitches), the shortest outing of his career: 3-H, 3-R/ER, 3-BB, 0-SO...got a no decision in a 7-6 Royals win in 10 innings...allowed a leadoff HR to David DeJesus.
- Did win his last outing, Sep 29, 9-4 over Boston and Pedro Martinez at Tropicana Field (5.0-IP, 5-H, 3-R/ER, 3-BB, 5-SO).
- Fared better away from Tropicana Field (3-3, 4.82) than at home (2-4, 7.36).

- ■Began the **2003** season at Double-A and finished in the big leagues.
- Was promoted from AAA Durham on Aug. 25 and made 6 appearances (5 starts) for the Rays over the final five weeks of the season.
- · Rays went 3-2 in his 5 starts.
- Made his major league debut Aug. 27 at Seattle, entering the game in the 5th with the Rays holding a 5-3 lead...struck out his first batter faced, Edgar Martinez...worked a scoreless 2.1 (2-H, 2-BB, 3-SO) to earn the victory as Rays held on 8-4.
- TROPICANA FIELD DEBUT/FIRSTMAJOR LEAGUE START Sept. 3, 2003 vs.
 Seattle...hometown boy pitched a complete game 2-hit shutout in his first big league start for the 7-0 win (walked 2, struck out 7, 100 pitches)...was his mom's birthday (Nancy Waechter).
- Following the game he was congratulated in the clubhouse by Hall of Fame pitcher and Tampa Bay resident Robin Roberts who was in attendance.
- He became the first Devil Ray and 9th American Leaguer since 1970 to throw a CG SHO in his first big league start...the others.

Sept. 3, 2002	Andy Van Hekken, Detroit over Cleveland
July 21, 1990	Ben McDonald, Baltimore over Chicago WS
Aug. 1, 1983	Rick Lysander, Minnesota over California
Oct. 4, 1980	Bob Lacey, Oakland over Milwaukee
May 6, 1978	Jim Wright, Boston over Chicago WS
Sept. 28, 1975	Larry Anderson, Milwaukee over Detroit
May 25, 1975	Dennis Eckersley, Cleveland over Oakland
April 10, 1975	Mike Norris, Oakland over Chicago WS

WAECHTER continued

- He became just the 3rd major leaguer since 1970 to do it in his hometown, joining San Francisco Bay area native Mike Norris who did it for Oakland over CWS on April 10, 1975 and Los Angeles native Wayne Simpson who did it for Cincinnati in LA on April 9, 1970.
- He is only the second St. Petersburg native to throw a shutout in the major leagues, joining Jeff D'Amico, who has three.
- Became the 5th Ray to win his ML debut joining Rolando Arrojo (1998), Mickey Callaway (1999), Joe Kennedy (2001) and Seth McClung (2003).
- Went into the rotation and became the 14th pitcher to start a game in 2003 (team record)
 when he took the mound Sep 3 vs. Seattle at Tropicana Field...tossed a two-hit complete-game
 shutout in the 7-0 win (see above).
- Was one of 4 AL rookies to throw a CG SHO in 2003 and the 3rd Rays rookie ever to record a CG SHO joining Rolando Arrojo (2 in 1998) and Travis Harper (2000).
- Took his next turn Sept. 9 vs. Toronto and beat Cory Lidle 11-6 (6.0-IP, 8-H, 4-R/ER, 1-BB, 6-SO)...allowed 3 first-inning runs on a Josh Phelps HR, then settled down and allowed just one run (Orlando Hudson HR) over his remaining 5 frames.
- Became the first Devil Ray to earn a win in his first 3 major league appearances...Only major leaguer to do it in 2003...the last major leaguer to do it was the Dodgers' Kazuhisa Ishii in 2002 (won his first 6 games, all starts April-May, 2002)...he is the 2nd Devil Ray to win his first 2 major league starts joining Joe Kennedy who did it in 2001.
- Began his career with 11.1 scoreless innings, a club record to start a career.
- Lost two of his next three starts...suffered his first ML defeat Sept. 19 vs. the Yankees, despite
 allowing just a pair of runs over 7.0 innings (8-H, 2-BB, 4-SO)...allowed a leadoff HR to Alfonso
 Soriano...lost 2-1 to Jose Contreras.
- Was his second straight start against NY...Pitched to a respectable 3.00 ERA against the Bronx Bombers (12-IP, 4-ER).
- Dropped final start, 5-3, Sept. 24 at TOR (6.0-IP, 5-H, 5-R/ER, 4-BB, 6-SO).
- Went a combined 8-6 with a 3.81 ERA in 23 games, 22 starts for AA Orlando and AAA Durham.
- Logged 6.0 or more innings in 16 of his 22 minor league starts.
- Opened the season with the O-Rays...promoted to AAA on June 20.
- Started the Hall of Fame Game vs. Philadelphia June 16 at Cooperstown (2.0-IP, 6-H, 5-R/ER, 1-BB, 1-SO, 2-HR, 1-WP).
- ■Led the Devil Rays organization with 155 strikeouts in **2002** and helped lead Class A Bakersfield's pitching staff to a 2002 minor league high 1,281 Ks...Was 3rd in the organization in innings pitched (162.2) and tied for 3rd in wins (10)...Was 10-9 with a 3.54 ERA in 162.2 innings and 28 starts combined at Class A Charleston and Bakersfield and AA Orlando...Promoted from Bakersfield to Orlando on August 9 with the 2nd best ERA in the California League...He won his first start at Orlando, 4-2, over Carolina (Rockies) with five shutout innings...Rated by Baseball America as the 4th-best pitching prospect behind Dewon Brazelton, Seth McClung and Jon Switzer.
- Allowed the most hits and runs in the South Atlantic League in **2001**, but pitched to a 3.95 ERA in 20 starts after the first month of the season when he had gone 1-4 with a 6.00 ERA... Was 10th in the South Atlantic League in innings pitched.
- Had two complete game shutouts to lead the NY-Penn League in 2000, one a 9-inning no-hitter...Also was 5th in opponents batting average (.205) and 6th in ERA (2.35)...Started his professional career 0-7 before beating Mahoning Valley (Indians) on July 3.
- Led the Appalachian League in **1999** with 21 wild pitches including five in one game on August 18 vs. Martinsville (Astros).

Amateur

• Attended Northeast High School which is located 4 1/2 miles from Tropicana Field.

- · Had signed to go to the University of South Florida and play quarterback for the Bulls.
- Was the starting quarterback at Northeast High School and crafted a regular season winning streak of 33 games, a Pinellas County record.
- Was the closer for Northeast baseball team for two seasons and became a starter midway through his junior season.
- Rays drafted Josh Hamilton with the first pick in 1999 and Carl Crawford with the second pick before Waechter.

Personal/Misc

- · Older brother, Peter, was a defensive lineman at The Citadel.
- · Attended St. Paul Catholic School in Pinellas County.

Year	Club	W - L	ERA	G	GS	CG	SHO	sv	IP	Н	R	ER	HR	НВР	ВВ	IBB	so	WP	вк
1999	Princeton	0 - 5	9.77	11	7	0	0	0	35.0	46	45	38	2	4	35	0	38	21	1
2000	Hudson Valley	4 - 4	2.35	14	14	2	2	0	72.2	53	23	19	2	4	37	0	58	7	3
2001	Charleston	8 - 11	4.34	26	26	1	0	0	153.1	179	97	74	14	5	38	1	107	12	3
2002	Charleston	3 - 3	3.47	7	7	0	0	0	36.1	39	20	14	2	2	16	3	36	1	2
	Bakersfield	6 - 3	2.66	17	17	0	0	0	108.1	114	43	32	9	1	29	0	101	8	0
	Orlando	1 - 3	9.00	4	4	1	0	0	18.0	27	20	18	4	0	13	0	18	3	1
2003	Orlando	5 - 3	4.13	13	12	0	0	0	76.1	74	39	35	6	1	19	0	45	1	0
	Durham	3 - 3	3.33	10	10	0	0	0	51.1	51	25	19	9	0	12	0	35	3	0
	TAMPA BAY	3 - 2	3.31	6	5	1	1	0	35.1	29	13	13	4	1	15	0	29	0	0
2004	TAMPA BAY	5 - 7	6.01	14	14	0	0	0	70.1	68	54	47	20	4	33	1	36	1	1
	Durham	0 - 2	6.75	8	8	0	0	0	29.1	33	22	22	11	1	17	0	22	1	0
Minor	League Totals	30 - 37	4.20	110	105	4	2	0	580.2	616	334	271	59	18	216	4	460	57	10
Major	League Totals	8 - 9	5.11	20	19	1	1	0	105.2	97	67	60	24	5	48	1	65	1	1

¹⁻Selected by the Tampa Bay Devil Rays in the 3rd round of the 1999 June Free Agent Draft...signed by Kevin Elfering.

Career Bests

Low-HitCG: 2, 9/3/03 vs. Seattle; *Longest Outing:9.0 IP, 9/3/03 vs. Seattle; Strileouts:7, 9/3/03 vs. Seattle; Walks:4, 3x-last 5/16/04 @ Cleveland; Win Streak: 3G, 8/27-9/9/03; Loss Streak: 4G, 4/30-5/16/04; HR Allowed: 3, 3x-last 5/28/04 vs. New York (AL)

													_	_		
				20	04							CAF	₹E	ER		
	W	L	Sv	ERA	G	IP	Н	ER	W	L	Sv	ERA	G	IP	Н	ER
Total	5	7	0	6.01	14	70.1	68	47	8	9	0	5.11	20	105.2	97	60
Home	2	4	0	7.36	7	33.0	33	27	4	5	0	5.40	10	55.0	51	33
Away	3	3	0	4.82	7	37.1	35	20	4	4	0	4.80	10	50.2	46	27
Boston	1	0	0	5.40	1	5.0	5	3	1	0	0	5.40	1	5.0	5	3
Chicago (AL)	1	0	0	1.50	1	6.0	4	1	1	0	0	1.50	1	6.0	4	1
Cleveland	1	1	0	2.53	2	10.2	8	3	1	1	0	2.53	2	10.2	8	3
Kansas City	0	0	0	15.75	2	4.0	9	7	0	0	0	15.75	2	4.0	9	7
Minnesota	1	0	0	2.57	1	7.0	3	2	1	0	0	2.57	1	7.0	3	2
New York (AL)	0	2	0	11.00	2	9.0	14	11	0	3	0	6.43	4	21.0	26	15
Oakland	0	1	0	5.40	1	6.2	3	4	0	1	0	5.40	1	6.2	3	4
Seattle	-	-	-	-	-	-	-	-	2	0	0	0.00	2	11.1	4	0
Texas	0	2	0	5.40	2	13.1	14	8	0	2	0	5.40	2	13.1	14	8
Toronto	1	0	0	5.40	1	6.2	4	4	2	1	0	6.27	3	18.2	17	13
San Francisco	0	1	0	18.00	1	2.0	4	4	0	1	0	18.00	1	2.0	4	4
Pre-All Star	3	6	0	4.97	9	50.2	44	28	3	6	0	4.97	9	50.2	44	28
Post-All Star	2	1	0	8.69	5	19.2	24	19	5	3	0	5.24	11	55.0	53	32
As Starter	5	7	0	6.01	14	70.1	68	47	7	9	0	5.23	19	103.1	95	60
As Reliever	-	-	-	-	-	-	-	-	1	0	0	0.00	1	2.1	2	0
Grass	1	3	0	5.32	5	23.2	28	14	2	3	0	4.65	7	31.0	34	16
Turf	4	4	0	6.36	9	46.2	40	33	6	6	0	5.30	13	74.2	63	44
March/April	1	1	0	3.55	2	12.2	7	5	1	1	0	3.55	2	12.2	7	5
May	1	4	0	5.28	5	29.0	30	17	1	4	0	5.28	5	29.0	30	17
June	1	1	0	6.00	2	9.0	7	6	1	1	0	6.00	2	9.0	7	6
August	-	-	-	-	-	-	-	-	1	0	0	0.00	1	2.1	2	0
Sept/Oct	2	1	0	8.69	5	19.2	24	19	4	3	0	5.47	10	52.2	51	32

MAJORLEAGUE FIELDINGTOTALS

Year	PCT	G	PO	Α	E	TC	DP	
2003	1.000	6	3	1	0	4	0	
2004	.909	14	5	5	1	11	0	
Totals	.933	20	8	6	1	15	0	

CAREER BY PARK

PARK	W	L	S	ERA		G	IP	ER
Ameriquest Field	0	1	0	5.68	1	6.1	8	4
Metrodome	1	0	0	2.57	1	7.0	3	2
Jacobs Field	0	1	0	0.00	1	4.1	4	0
Kauffman Stadium	0	0	0	12.00	1	3.0	6	4
Safeco Field	1	0	0	0.00	1	2.1	2	0
Rogers Centre	1	1	0	6.39	2	12.2	9	9
Tropicana Field	4	5	0	5.40	10	55.0	51	33
U.S. Cellular Field	1	0	0	1.50	1	6.0	4	1
Yankee Stadium	0	1	0	7.00	2	9.0	10	7



Delmon

Outfielder

WT: 205

Delmon Damarcus Young Born: 9-14-85

Bats:R Throws: R Birthplace: Montgomery, AL

Residence:Camarillo, CA Acquired: Selected in the first round (first overall) of the 2003 June Draft Tenure: 0

HT: 6'3"

ContractStatus:Signed a five-year major league contract through 2008 on Sept. 9, 2003 Signing Scout: Rich Aude

X-Ray Report

- Older brother Dmitri was the 4th player selected by the Cardinals in the 1991 draft...They are the first set of brothers to each be taken within the first five selections of the draft...Dmitri batted .272 with 18 home runs and 60 RBI in 104 games with Detroit last season. In 9 major league seasons with St. Louis, Cincinnati and Detroit has a .293 lifetime batting mark and 126
 - Delmon never played another sport.
 - Father, Larry, was an Air Force pilot and now is a commercial pilot.

2004 Season

- · Led the South Atlantic League with 116 RBI and 165 hits and his 25 home runs were 6th, all setting Rays organization records for a first-year player...Drove in 103 runs in the final four months.
- His 116 RBI were the most in that league since 1997...Also led the Rays organization and set a new Charleston single-season record...It is the second-highest RBI total ever for a Tampa Bay minor leaguer behind Steve Cox's 127 in 1999... His 165 hits were the most since Carl Crawford's 170 in 2000...His .322 average was 5th highest.
- Was one of just 6 players in minor league baseball to reach the 20/20 club this season and the only player in the minors to post 25 home runs and steal 20 or more bases.

- Named to Baseball America's Minor League All-Star team along with B.J. Upton...Vas also named BA's Class A (low) player of the year...Also named the South Atlantic League's Most Outstanding Major League Prospect, marking the second straight year a Rays farmhand has received the honor (B.J. Upton).
- Started slowly drawing one walk and striking out 19 times in his first 84 at-bats...Rebounded to reach base safely via hit or walk in 55 of the 59 games in the second half of the season.
- The SALLY League All-Star was named the Topps SAL August Player of the Month and was also awarded the SAL Batter of the Week for two consecutive weeks August 6-12 and 13-19, the only RiverDog to win the award.
- He joined former RiverDog B.J. Upton as a representative of Team USA at the 2004 All-Star Future's Game in Houston...He was 0-for-1.
- Was also named the top prospect in the 2004 Arizona Fall League, despite being the only teenager in the league.
- ■Was the first player selected in the June 2003 Amateur draft and signed with the Rays on Sept. 9... Went to Instructional League then made his pro debut in the Arizona Fall League one month after his 18th birthday and batted .417 (20-48) with 5 doubles, a triple and a home run... Began the AFL season on the "taxi squad" meaning he could play in only 2 games a week…Began season with 13 hits in his first 28 at-bats…Was moved off the "taxi squad" midseason…Would have led the AFL in batting but lacked enough plate appearances…Helped Mesa Solar Sox to the AFL Championship.
- Named the 2nd best prospect in the Arizona Fall League behind teammate B.J. Upton...also ranked as the 2nd-best prospect in the organization by Baseball America, behind Upton.
- Had an impressive workout at Tropicana Field prior to the draft on May 11...The Rays hosted Delmon's brother's team, the Detroit Tigers later that day.

AmateurCareer

- Batted .523 (34-61) with 40 runs, 7 home runs, 28 RBI in 22 games as a senior for Adolfo Camarillo (CA) High School...Missed the first five games of the season with a sprained ankle, but the team went 21-0 the rest of the regular season after Young returned...The team extended the winning streak to 23 straight games, before losing to Arlington High, 7-4, on May 27 in a second-round playoff game.
- Baseball America rated him as the top prospect in the 2003 draft, the best power hitter and as being closest to the majors among the nation's high school players.
- Named to Baseball America's High School All America team in 2002 and 2003 and the USA Today's 2003 All-USA team.
- Was Baseball America's Youth Player of the Year in 2002.
- As a junior, led Camarillo to the California Interscholastic Federation Southern Section Division I Championship with a .542 average, I7 home runs, 55 runs scored and 56 RBI... His I7 home runs were a Ventura County record... Named the California State Player of the Year, the first junior to win the award since Eric Chavez won it 1995.
- In the summer of 2002 hit 16 home runs for his Junior National Team as he helped the Scorpions win their fourth straight Pacific View League title...At the World Junior Championships in Sherbrooke, Quebec, he helped lead Team USA to a bronze medal while batting .513 with a tournament record 8 home runs and 19 RBI in 38 at-bats.
- Has also pitched, throwing in the low 90s.

Year	Club	AVG	G	AB	R	Н	2B	3B	HR	RBI SI	1	SF	НВ	ВВ	IBB	SO	SB	CS	GDP	SLG	OBP	E
2004	Charleston	322	131	513	95	165	26	5	25	116	٥	6	6	53	6	120	21	6	11	538	388	

RAYS OPENING DAY LINEUPS

1998		2001	
Quinton McCracken	cf	Gerald Williams	c
Miguel Cairo	2b	Steve Cox	dl
Wade Boggs	3b	Greg Vaughn	
Fred McGriff	Ib	Fred McGriff	It
Mike Kelly	lf	Ben Grieve	r
Paul Sorrento	dh	Vinny Castilla	3t
John Flaherty	C	Bobby Smith	2t
Dave Martinez	rf	John Flaherty	
Kevin Stocker	SS	Felix Martinez	
Wilson Alvarez	Р	Albie Lopez	p
1999		2002	
Randy Winn	cf	Jason Tyner	I
Dave Martinez	rf	Randy Winn	c
Jose Canseco	dh	Steve Cox	It
Fred McGriff	Ib	Greg Vaughn	dl
John Flaherty	C	Toby Hall	
Wade Boggs	3b	Ben Grieve	r
00	lf	Bobby Smith	3t
	2b	Brent Abernathy	
O .	ss	Chris Gomez	
	P	Tanyon Sturtze	
2000		2003	
Gerald Williams	cf	Carl Crawford	1
	rf	Rocco Baldelli	c
Dave Martinez			
	dh	Aubrey Huff	3t
Jose Canseco		Aubrey Huff	
Jose Canseco Fred McGriff	dh lb		It
Jose Canseco Fred McGriff Greg Vaughn	dh lb lf	Travis Lee	lt
Jose Canseco Fred McGriff Greg Vaughn Herbert Perry	dh lb lf 3b	Travis Lee	lt dl r
Jose Canseco Fred McGriff Greg Vaughn Herbert Perry John Flaherty	dhlflfsb	Travis Lee	lt
Jose Canseco	dhlflf	Travis LeeAl MartinBen Grieve	lt r r
Jose Canseco	dhlflfsb	Travis Lee	dl r 21
Jose Canseco	dhlf	Travis Lee	dl r 21
Jose Canseco	dhlblf	Travis Lee	dl r 21
Jose Canseco		Travis Lee	dl r 21
Jose Canseco		Travis Lee	dl r 21
Jose Canseco		Travis Lee	dl r 21
Jose Canseco		Travis Lee	dl r 21
Jose Canseco		Travis Lee	dl r 21
Jose Canseco		Travis Lee	dl r 21
Jose Canseco		Travis Lee	dl r 21
Jose Canseco		Travis Lee	dl r 21

THE ORIGINAL RAYS: OPENING DAY ROSTER, 1998

Pitchers
Wilson Alvarez
Rolando Arrojo
Dan Carlson
Rick Gorecki
Roberto Hernandez
Albie Lopez
Jim Mecir
Tony Saunders
Ramon Tatis
Esteban Yan

<u>Catchers</u> Mike Difelice John Flaherty

Infielders
Wade Boggs
Miguel Cairo
Aaron Ledesma
Fred McGriff
Bobby Smith
Paul Sorrento
Kevin Stocker

Outfielders
Rich Butler
Mike Kelly
Dave Martinez
Quinton McCracken
Bubba Trammell



2005TAMPA BAY DEVIL RAYS SPRINGTRAININGROSTER

M.L. SER	3.102	3.115	1.052	2.050	2.166	0000	3.04	0.000	0.000	3.038	2.056	0.000	0.042	1.127	4.095	0.000	0.052	1.103	0.000	2.158	0.000	0.037	1.027
S	52	35	84 64 88	36	7	37	292	9 6	88 99	ωm	87	4 -	2624	282	43		2 84	32	4 2 2 4	23			38
88	29	∞ 1	23 22	23	9 8	270	ლოფ	υc	27 21	23	46	77	76=7	441	2		× 4.			0 24			33
쯦	27	7	% \$	=	22	& ≅	-08	∞ Ο	¥ ∵	ω %	88	£ 0	2 4 5	0 / 5	_		- 9 /	6 7	~ ფ	9 4			42
æ	3		8.⊏	32	2 9	23	-~=	8 7	¥ ∞	37	≘:	£ 5	2768	0 / 5	71		8 ₅ 3	6 9	4 6	67			25 24
I	09	7 1 2 1 3 1 3	15 6	11	74 78 78	26 26	~= <u>=</u>	e <u>3</u>	25	01 69	5 <u> </u>	78	345	<u>د د د</u>	48		4 % <u>=</u>	26 21	<u>3</u> 30	8=			33
≗	0.89	37.1 123.0	49.2 120.2	80.1	30.2 41.1	83. 30.0	15.0 15.0 12.0	16.0 8.0	74.7 7.7	7.2	83.	7.6	26.0 33.1	3.1.2	49.0		10.2 51.1 10.2	36.2	19.0	99.1			29.1
S	30	00	00	0	~ m	00	000	00	00	00	01	ი <	0000	000	ŀ		06-	-0	00	-0			00
9	0	0-	00	0	00	-0	000	00	00	00	~	0	0000	000	0	μ	000	00	0-	00	ų,	u	00
SS	0	<u> </u>	2 0	0	00	6 9	7 8 7	~-	∞=	-0	∞.	-	441	mmo	0	Not Pit	000	00	7 = 7	∞ က	Not Pit	Not Pit	<u>4</u> %
ט	62	7 4 7	22	26	83 E	21	732	6 7	∞=	27	32	43	<u>-</u> 440	~~=	09	PiQ	9 0 8	53 71	21	φ ε	Did	Ρ̈̈́Θ	<u>4</u> %
ERA	3.57	1.69	4.71 4.77	3.47	3.52 3.27	5.18 5.40	2.08 0.00 6.65	4.50	3.23 1.87	3.52	4.88	14.4	5.47 1.73 1.44 5.67	0.00 4.73 3.29	3.12		0.84 2.81 5.91	1.72	0.65	5.53			6.01 6.75
_ ¥	4	5-0 8-8 8-8	4 8 4 8	3-3	2-1 2-2	7 4 -	0-0 1-5 1-5 1-5	-5 0-0	44 6-2	6-2	10-13	7-4-7	377-7	2-2	Ξ		-46 -48	5-I 0-0	2-0 9-10	- - - - -			5-7 0-2
· -																					ı		
2004CLUB(S)	Fampa Bay	Durham Tampa Bay	am ba Bay	oa Bay	Durham Tampa Bay	Binghamton Montgomery	so on ona	Quad Cities GCL Twins	Charleston Sakersfield	Durham Tampa Bay	oa Bay	Montgomery	ot. Lucie Binghamton Montgomery Tampa Bay	Charleston Montgomery Durham	ampa Bay		Montgomery Durham Tampa Bay	nam Da Bay	Bakersfield Montgomery	Fampa Bay			Tampa Bay Durham
200	Tam	Tam Tam	Tan Tan	Tam	R Durf Tam		El Paso Tucson Arizona	200 200	Para Base	Durf Tam	Tam	و م	Bingl Mon Tam	O R D	Tam			Tam Tam	Bake Mon	Tam Durf			Tam
RESIDENCE	Miami, FL	Tampa, FL	Tullahoma, TN	Bradenton, FL	San Pedro de Macoris,DR	San Pedro de Macoris,DR	Frisco, T.X	Dorado, PR	Port Orchard WA	Riverton, WV	Mount Vernon, WA	Selma, NC	Houston, I.A.	Lewisburg, WV	Mt. Washington, KY	Houston, TX	Miami, FL	Gulfport, FL	Canyon Country, CA	San Jose, DR	Riverside City, CA	Houston, TX	St. Petersburg, FL
BIRTHPLACE	Pinar Del Rio, Cuba	Newburgh, NY	Tullahoma, TN	Bradenton, FL	San Pedro de Macoris, DR	San Pedro de Macoris, DR	Cherry Hill, NJ	Rio Piedras, PR	Greenville, SC	Harrisonburg, VA	Mount Vernon, WA	Smithfield, NC	Houston, I X	Lewisburg, WV	Louisville, KY	Houston, TX	Nagua, DR	Sarasota, FL	Northridge, CA	Santo Domingo, DR	Pomona, CA	Houston, TX	St. Petersburg, FL
DOB	/10/77	74/41/1	08/91/9	/18/74	2/23/77	4/13/80	1/9/78	10/28/83	9/2/82	5/21/76	6/23/74	75/80	774/84	18///2	/29/73	2/28/83	/18/77	6/20/78	10/13/83	4/28/77	61/1/6	/13/79	/28/81
5		225	214 6	190 12	_	225 4	091	\simeq	200		240 6			235	П	260 2		235 6	01 681	4 0/1	203		
Ė		6.5 2	6.4	1.9	· ·	6.0	,9	6.7 2	6'6 2		6,9			6'6 2		6,9		6.2 2	6'3	6,2	6.1		
F		<u>~</u>	∝		~	<u>~</u>	_	<u>~</u>	∝	<u>~</u>	_,		_	<u>~</u>	_	~	<u>~</u>	_	_	<u>~</u>	~		<u>مح</u>
8	~	~	~	~	~	<u>~</u>	_	~	~	_	_,	<u>~</u> _	_	<u>~</u>	~	~	∝	_	_	~	~	_	~
(23)			lo/								/ark						_						쩐
NO. PITCHERS(23)	28 Baez, Danys	41 Bell, Rob	45 Brazelton, Dewon	38 Carter, Lance	49 Colome, Jesus	76 Diaz, Jose	22 Fossum, Casey	54 Garcia, Angel	73 Hammel, Jason	58 Harper, Travis	30 Hendrickson, Mark	60 Hines, Carlos	26 Nazmir, scou	37 McClung, Seth	51 Miller, Trever	43 Niemann, Jeff	47 Nuñez, Franklir	46 Seay, Bobby	72 Seddon, Chris	36 Sosa, Jorge	71 Stokes, Brian	48 Switzer, Jon	40 Waechter, Doug

2005TAMPA BAY DEVIL RAYS SPRINGTRAININGROSTER

M.L. SER	1.076	3.072	A.L.	252	17.000			0.079	10.055			7.000		4.152	7.064	2.133		0.064		ŀ	Σ Υ Ε Ε	2,000	10.057	2.072	0.031			0.028	4 003	0.000
SB	0	0	9	٥	0	0	0	m C			- 0	0	0	7	0	0		<u>م ۲</u>	- 4	Ш	ä	1	9	29	0	33	9	ω <	س د	21
S	59	4	Ş		<u>∞</u>	7	<u>~</u>	2 4	76	- :	27 9	4	m	90	6	73	0	78	4 2	Ш	ç		99	68	30	46	4	36	0 4	50
BB	9	74	9	9	12	-	7	9 6	4 .	4 (% ~	_		72	4	<u>∞</u>	2	<u>∓</u> ć	22	Ш	ä			32		6	٠.	- 5	- 2	53
RBI	21	9	9	9	9	0	∞	2 8	∞ «	<u>-</u>	<u>9</u> %	m i	7	73	7	2	4	2 2	22		88	47	9	22	∞	∞	-	- %	- 4	112
¥	4	∞	9	É	m	0	-	77	m	۰ د	4 0	0	0 1	_	-	2	0	~ [4	Ш	ŝ	9	=	=	0	0	0	76	2 6	25
3B	0	0	gc	9	7	0	0		00	0	o –	0	0	4	0	7	S		- 7	ı	ä	~	-	6	_	-	0	<u> </u>	٥ ر	2
2B	6	21	9	9	2	0	_	33	٥ ،	n (~			_ ;	4	7	<u>~</u>	0	<u> </u>	_ ∞		7R	77	57	56	2	6	0	27	7	56
I	35		2		35	7	=	<u>=</u> ₽	8	ω _ε	% 4	m	7	9	∞	2	9	¥ 6	7 ∓	Ш			54	85	43	11	<u>~</u>	8-	- 82	64
œ		35	٥	٤	4	7	4	57	5 1	<u> </u>	~ ~	7	- :	83	7	88	23	21	<u>6</u>		2						=			95
m	=	4	9	۵	0	2	_	368	6. 3	4. (ກຼຕ	2	6	=	<u>∞</u>	ς,	m	5 5 5 7 8	t 6.		AR			Г					+ ©	
G AB	181 0			Ť	=							~																4 390		1 513
	9 6		0					2 95		ν.				_		7			3 45									6 - -		0 131
A	.193	.25	2		30	4.	≝.	302	12.5	2, 5	4. <u>. </u>	.25	0 1	.27	.2	.23	24	.327	.25		S/A		78	.29	ж. 4	.32	.25	.256	5.60	.32
2004 CLUB(S) AVG	Toronto	Tampa Bay	(3) 41 1 13 7 00 6	2004CEOB(3)	Arizona	Tucson	Chicago (AL)	Durham Tampa Bav	Chicago (NL)	lowa	Montreal San Diego	Tampa	New York	Tampa Bay	Tampa Bay	Toronto	.303	Montgomery	Tampa Bay		2004CLUB/S)	Tampa Rav	Arizona	Tampa Bay	Montgomery	Durham	Tampa Bay	Durham	Tampa Bay	Charleston
RESIDENCE	Lutz, FL	Tampa, FL	BESTDENCE	RESIDENCE	Ponce, PR			Mission, TX	Coral Gables, FL			San Diego, CA		Kissimmee, FL	Santurce, PR	Trinity, FL	Cleveland	Chesapeake, VA			REGIDENCE	Cumberland RI	Santo Domingo, DR		LaPlace, LA			Petaluma, CA	Tampa Fl	Camarillo, CA
BIRTHPLACE	Tampa, FL	Tacoma, WA		DINIFICACE	Ponce, PR			Reynosa, Mexico	Miami, FL			San Diego, CA		Barahona, DR	Cincinnati, OH	Anchorage, AK		Norfolk, VA			RIRTHD! ACE	Woonsorket Bl	Santo Domingo, DR	Houston, TX	Hattiesburg, MS			San Francisco, CA	Marion OH	Montgomery, AL
DOB	12/6/77	10/21/75	9	8	2/5/68			1/30/82	4/8/73			2//97/2		1/16/75	69/11/6	5/12/78		8/21/84			200	9/25/81	5/24/72	8/2/8	4/24/81			22/80	7/10/1/	9/14/85
	8				8				7000			225 5/	1	_	240 9/			/8 08 1				6		219 8	170 4/7			205 11/22/80		205 9/
H W	0.9		} }	\$	0.9			≅ 	6.0 20			6'3 2.			6'4 2'			6'3			+			6'2 21				6.1		6'3 20
- -		~	-		~			~	~			_			~			~			- I			ار 9				~		. R
В	~	~	٥	۵	S			∝	~			_		~	~	~		<u>~</u>			4	~	~	L	_			~		~
\$(2)									ı ċ												600		>	L						_
NO. CATCHERS(2) B	17 Cash, Kevin	44 Hall, Toby	NO INFEE	NO INTIELDER	2 Alomar, Roberto			3 Cantu, Jorge	8 Gonzalez, Alex S.			16 Lee, Travis		23 Lugo, Julio	33 Perez, Eduardo	21 Phelps, Josh		9 Upton, BJ			NO OUTFIELDERS(7) R	5 Raldelli Rocco	29 Bautista, Danny	13 Crawford, Carl	I Gathright, loey			31 Gomes, Jonny	19 Hiff Alibrey	35 Young, Delmon

Chuck Hernandez (Pitching) #55, John McLaren (Bench) #7, Matt Sinatro (Bullpen) #56, Don Zimmer #57 Manager: Lou Piniella #14; Coaches: Lee Elia (Hitting) #4, Tom Foley (3B) #6, Billy Hatcher (1B) #20,

TAMPA BAY DEVIL RAYS 2005 NON-POSTER INVITEES

NO. PITCHERS(10)	B	F	HT WT	\$	DOB	BIRTHPLACE	RESIDENCE	2004CLUB(S)	ΑŁ	ERA	U	S	9	S	<u>-</u>	I	œ	8	88	S	M.L. SER
97 Beimel, Joe	_	_	6.3	220 4	4/19/77	St. Mary's, PA	Cranberry Township, PA	Rochester	2-4	6.97	49		0	2	62.0	83	54			4.	3.027
70 Corcoran, Tim	~	∝	6.2	205 4	4/15/78	Baton Rouge, LA	Slaughter, LA	Minnesota Durham	0 % 0	3.91	~ æ ×	000	000	000	50.2	∞ 4	228	22 8	, , 33 2	~8±	0000
75 Garcia, Gerardo	~	~					San Nicholas de La Garza, MX	rionigomery	<u>-</u>	0/.7	0	7	>	D D D	Not Pitc	± 	n				0.000
34 Guthrie, Mark	~	_	6.4	215 9	9/22/65		Sarasota, FL							Pid	Not Pitc	٩					
50 Haynes, Jimmy	~	~				La Grange, GA	La Grange, GA	Cincinnati Toledo	25	9.60	ωĸ	4 m	00	00	3.0	92	<u>_</u>	9 ~	٧ ٧		7.102
15 Neagle, Denny	_		6,3,,	225 9	89/11/6	Annapolis, MD	Morrison, CO	Colorado	,		,	•	•	PiQ	Not Pitc		2	2	,		3.072
II Nomo, Hideo	~	~			89/18/8	Osaka, lapan	Tokyo, lapan	Las Vegas	Ξ	5.71	4	4	0	0	1.7	77	=	=			9.130
						-		Los Angeles	4=	8.25	<u>&</u>	<u>&</u>	0	0	84.0	105	77				
74 Orvella, Chad	~	~	2.11	1 061	08/1/01	Renton, WA	Sammamish, WA	Charleston	<u> </u>	1.33	77	0	0	4	47.1	78	6	7	2) 9/	0000
								Bakersfield	9	3.06	2	0	0	4	17.2	2	7	9		4.	
								Montgomery	9	0.00	9	0	0	4	7.0	0	0	0		4	
								Durham	9	5.40	7	0	0	0	1.2	-	_				
69 Sweeney, Brian	~	~	6,5	202 6	6/13/74	Yonkers, NY	Yonkers, NY	Portland	<u>+</u>	3.38	74	73	0	0	38.2	<u>8</u>	65		г	Γ	0.073
								San Diego	9	5.65	7	7	0	0	4.	20	6	6			
53 Webb, John	~	~	6'3	220 5	5/23/79	Pensacola, FL	Phoenix, AZ	Montgomery	7-1	4.10	6	m	0	0	26.1	76	15				0.025
								Tampa Bay	9	2.00	0	0	0	0	0.6	2	7	7		6	
								Durham	<u>~</u>	3.27	9	9	0	0	33.0	<u>=</u>	6	15		22	

NO CATCHERS(4)	8	۲	토	± ×	DOB	BIRTHPLACE	RESIDENCE	2004 CLUB(S) AVG	AVG	U	AB	œ	H 2B	2B	38	I R	RBI BB SO SB	SB SC	SB		A.L. SER
65 Hoover, Paul	~	~	1,9	700	4/14/76	Columbus, OH	Steubenville, OH	Edmonton	.289	69	194	27	56	4	_	_	70	20 4	6 4	0.0	0.065
								Durham	.296	9	72	6	9	_	0	-	œ	4	2		
25 Laker, Tim	~	~	6,3	220	11/27/69	Encino, CA	Simi Valley, CA	Cleveland	-214	4		15	25	7	0	m	1	7	28 0	5.	88
39 Laforest, Pete	_	~	6,5	509	1/27/78	Hull, Quebec, Canada	Montebello, Quebec, Canada Durham	nada Durham	.222	8	275	37	19	6	0	7	31	35 6	- -	0.0	0.027
66 Massiatte, Dan	~	~	2.1	981	7/25/78	Houston, TX	Honston, TX	Durham	.146	32	68	9	<u> </u>	4	_	0	2	<u></u>	30 0	0.0	00
								Montgomery	.246	20	22	9	4	4	0	7	2	9	5		

TAMPA BAY DEVIL RAYS 2005 NON-POSTER INVITEES

																				Ļ Σ
NO INFIELDERS(4) B	В	F	H WT		DOB	BIRTHPLACE	RESIDENCE	2004 CLUB(S) AVG		ט	AB	æ	I	38 28	3B F	HR RBI		BB SO	SB	SER
18 Halter, Shane	~	~	9.0 195		69/8/11	LaPlata, MD	Overland Park, KS	Rancho Cuca Salt Lake	275	35	13 19	4 @	4 4	- ^	0-	0 9	_ <u>~</u>	4 2 2 2 1	7 7	91.9
								Anaheim	202	8	4	2	23	. 2	0	4	<u>~</u>	3	· —	
62 Larson, Brandon	~	~	6.0 2	210 5/	5/24/76	San Angelo, TX	San Antonio, TX	Louisville	.282	32	117	4	33	2	0	6		5 39	0	1.167
								Cincinnati	.212	9	8=	~	25	9	0	_ «	4	4 35	-	
								Chattanooga	.286	7	7	-	7	_	0	_	_	4	0	
61 Ordaz, Luis	~	~	5.11	/8 0/.	8/12/75	Maracaibo, Venezuela	Maracaibo, Venezuela	Durham	.255	103	361		92	27	9	m	34	- 2	-	3.023
64 Snyder, Earl	~	~			2/9/2	New Britain, CT	New Britain, CT	Pawtucket	.273	136	538	83	147	43	_	36 (3	2 1 2 8	-	0.048
								Boston	.250	_	4	0	_	0	0	0	0	-	0	
																				ijΣ
NO OUTFIELDERS(6) B) B	_	HT WT		DOB	BIRTHPLACE	RESIDENCE	2004 CLUB(S)	AVG	U	AB	æ	I	2B	3B F	품	RBI BI	BB SO	SB	SER
27 Brown, Dee	_	~	6.0 2	225 3/	3/27/78	Bronx, NY	Alpharetta, GA	Kansas City	.273	2	=	0	٣	0	0	0	0	0 2	0	3.044
								Omaha	.266	4	44	69	8		7	_	. 2	7 7	78	
32 Buchanan, Brian	~	~	6.4 2	230 7/	7/21/73	Miami, FL	Ft. Myers, FL	San Diego	.200	38	09	7	12	7	0	7	9	6 9	0	4.026
								Lake Elsinore	300	4	2	-	m	7	0	0	_	<u>~</u>	0	
								Portland	.357	12	42	6	15	∞	0	7	5	6	0	
								New York	000	7	m	0	0	0	0	0	0	_	0	
24 Cordova, Marty	~	~	6.0	210 7/		Las Vegas, NV	Las Vegas, NV	Baltimore						Did Not Play	ot Play					0000
52 Goodwin, Tom	_	~				Fresno, CA	Grapevine, TX	Cubs	.200	1	105	=	71	œ	0	0	e	8 22	2	11.015
63 Hollins, Damon	~				6/12/74	Fairfield, CA	Fairfield, CA	Richmond	301	601	356	20	107	26	7	20	57 2	4 57	'n	0.078
								Atlanta	364	7	77	٣	œ	7	0	0	5	4	0	
	١	١			-										i					

NUMERICALROSTER

Atlanta, GA

6'2 217 8/15/72 Martinez, CA

10 Singleton, Chris

62 Lar	52 Goodwin, Tom-OF*	41 Bell, Rob-RHP	31 Gomes, Jonny-OF	21 Phelps, Josh-INF/DH	10 Singleton, Chris-OF*
61 Ord	51 Miller, Trever-LHP	40 Waechter, Doug-RHP	30 Hendrickson, Mark-LHP	20 Hatcher, Billy (1B Coach)	9 Upton, B.JINF
60 Hin	50 Haynes, Jimmy-RHP*	39 Laforest, Pete-C*	29 Bautista, Danny-OF	19 Huff, Aubrey-OF	8 Gonzalez, Alex-INF
58 Har	49 Colome, Jesus-RHP	38 Carter, Lance-RHP	28 Baez, Danys-RHP	18 Hatter, Shane-INF*	7 McLaren, John (Bench Coach) 18 Hatter, Shane-INF*
57 Zim	48 Switzer, Jon-LHP	37 McClung, Seth-RHP	27 Brown, Dee-OF*	17 Cash, Kevin-C	6 Foley, Tom (3B Coach)
56 Sina	47 Nunez, Franklin-RHP	36 Sosa, Jorge-RHP	26 Kazmir, Scott-LHP	16 Lee, Travis-INF	5 Baldelli, Rocco-OF
Coach	46 Seay, Bobby-LHP	35 Young, Delmon-OF	25 Laker, Tim-C*	15 Neagle, Denny-LHP*	4 Elia, Lee (Hitting Coach)
55 Her	45 Brazelton, Dewon-RHP	34 Guthrie, Mark-LHP*	24 Cordova, Marty-OF*	14 Piniella, Lou-Manager	3 Cantu, Jorge-INF
54 Gar	44 Hall, Toby-C	33 Perez, Eduardo-INF/OF	23 Lugo, Julio-INF	13 Crawford, Carl-OF	2 Alomar, Roberto-INF
53 Wel	43 Niemann, Jeff-RHP	32 Buchanan, Brian-OF*	22 Fossum, Casey-LHP	11 Nomo, Hideo-RHP*	1 Gathright, Joey-OF

63 Hollins, Damon-OF	64 Snyder, Earl-INF*	65 Hoover, Paul-C*	66 Massiatte, Dan-C*	69 Sweeney, Brian-RHP*	70 Corcoran, Tim-RHP*	71 Stokes, Brian-RHP	72 Seddon, Chris-LHP	73 Hammel, Jason-RHP	74 Orvella, Chad-RHP*	
53 Webb, John-KHP*	54 Garcia, Angel-RHP	55 Hernandez, Chuck (Pitching	Coach)	56 Sinatro, Matt (Bullpen Coach)	57 Zimmer, Don	58 Harper, Travis-RHP	60 Hines, Carlos-RHP	61 Ordaz, Luis-INF*	62 Larson, Brandon-INF*	

75 Garcia, Gerardo-RHP* 76 Diaz, Jose-RHP 97 Beimel, Joe-LHP*		• = Non-Roster Invit
ň	<u>*</u> * -	<u>,</u> ₽



oe Left-Hande@itcher

Beimel

Joseph Ronald Beimel **Born:**4-19-77

Bats:L Throws:L HT: 6'3" WT: 217

Birthplace:St. Marys, PA

ResidenceCranberry Township, PA

Acquired: Signed as a minor league free agent on Dec. 14, 2004

Tenure: 3 years, 27 days Signing Scout: loe Mercurio 97

X-Ray Report

Joe wears uniform #97 in honor of his son, Andrew, who was born in 1997.

2004 Season

- Released by the Pirates late in spring training (March 31) and signed a minor league contract
 with the Minnesota Twins on April 11...had spent his first 6 professional seasons in the
 Pittsburgh organization.
- Pitched at AAA Rochester through the completion of the minor league season then had his contract selected by the Twins on Sept. 7...Pitched in 3 games for Minnesota...made his American League debut on Sep 14 vs. CWS.
- His 49 appearances at Rochester tied for the 2nd most in the organization.

- Made career high in appearances (69) in **2003**, topping all Pittsburgh hurlers.
- Opponents hit .299 against him, the third-highest batting average allowed among National League relievers...Allowed 25 of his 53 inherited runners to score (53%), the second-worst percentage among N.L. relievers.
- Pitched to a 2.57 ERA (35.0-IP/10-ER) at home and an 8.23 ERA (27.1-IP/25-ER) on the road...Had a 3.57 ERA (40.1-IP/16-ER) in 43 appearances before the All-Star break and a 7.77 ERA (22.0-IP/19-ER) after the break.
- Tossed 1.0 inning of scoreless relief and earned lone win on May 2 @ Los Angeles.
- Did not allow a home run in 37 straight outings (34.0-IP) before surrendering a three-run homer to Milwaukee's Scott Podsednik and taking the loss on Aug. 16.
- Spent second straight season with the Pirates in 2002 ... Went I-4 with a 5.27 ERA in eight starts and I-I with a 4.01 ERA in 45 relief appearances.
- Tossed 3.1 hitless innings and struck out career-high 5 batters on May 28 vs. Chicago (NL)...also fanned 5 June 19 vs. OAK.
- Posted a 1.46 ERA (12.1-IP/2-ER) in his last five relief appearances before joining the starting rotation when Dave Williams was placed on the DL
- Last start was July 24 at Cincinnati, a 10-5 loss.
- Allowed just eight of his 37 inherited runners to score.
- Spent entire 2001 season with Pittsburgh...Was one of only two rookies on the opening day roster (also infielder Jack Wilson).
- Made major league debut as a starter on April 8 @ Houston (5.0-IP/2-R/2-ER) and won a 9-3 decision over Scott Elarton.
- Singled off San Diego's Adam Eaton for first major league hit on April 28 @ Qualcomm Stadium.
- Lost first big-league decision on May 12 @ Milwaukee.

BEIMEL continued

- Allowed just three of his 16 inherited runners to score.
- Led all Pittsburgh pitchers with a .269 batting average (7-for-26).
- ■Went 11-12 with a 3.63 ERA in 28 combined starts with Lynchburg (A) and Altoona (AA) in 2000...Was named to the Carolina League mid-season All-Star team...Ranked seventh among Carolina League pitchers in ERA...Led Lynchburg pitchers in complete games and innings pitched...Spent entire 1999 season with Hickory (A)...Was named to the South Atlantic League mid-season All-Star team...Began his professional career in 1998 with Erie (Rookie) after being selected by Pittsburgh in the 18th round of the June draft.

Personal/Misc

- Pronounced "BYE-muhl"
- Wife's name is Emily...Two children; son Andrew (1/24/97) and daughter Claire (11/16/01).
- Is a 1995 graduate of St. Marys (PA) High School, where he wrestled and played baseball, foot-ball and basketball...Also played baseball at Allegany College in Cumberland, MD, and Duquesne University...Was the first player ever drafted by the Pirates out of Pittsburgh's Duquesne University...Was inducted into the Duquesne University Sports Hall-of-Fame on Feb. 7, 2004.

YR	CLUB	W - L	ERA	G	GS	CG	SHO	sv	IP	Н	R	ER	HR	НВ	ВВ	IB	so	WP	вк
1998	Erie	1 - 4	6.32	17	6	0	0	0	47.0	56	39	33	6	5	22	0	37	3	1
1999	Hickory	5 - 11	4.43	29	22	0	0	0	130.0	146	81	64	12	12	43	0	102	10	2
2000	Lynchburg	10 - 6	3.36	18	18	2	1	0	120.2	111	49	45	6	8	44	1	82	2	0
	Altoona	1 - 6	4.16	10	10	1	0	0	62.2	72	38	29	8	6	21	0	28	1	3
2001	PITTSBURGH	7 - 11	5.23	42	15	0	0	0	115.1	131	72	67	12	6	49	4	58	3	0
2002	PITTSBURGH	2 - 5	4.64	53	8	0	0	0	85.1	88	49	44	9	4	45	12	53	2	0
2003	PITTSBURGH	1 - 3	5.05	69	0	0	0	0	62.1	69	35	35	7	4	33	6	42	0	1
2004	Rochester	2 - 4	6.97	49	1	0	0	2	62.0	83	54	48	12	2	24	1	44	3	0
	MINNESOTA	0 - 0	43.20	3	0	0	0	0	1.2	8	8	8	1	0	2	0	2	0	0
Minor	League Totals	19 - 31	4.67	123	57	3	1	2	422.1	468	261	219	44	33	154	2	293	19	6
Ameri	can League Totals	0 - 0	43.20	3	0	0	0	0	1.2	8	8	8	1	0	2	0	2	0	0
Nation	al League Totals	10 - 19	5.00	164	23	0	0	0	263.0	288	156	146	28	14	127	22	153	5	1
	League Totals	10 - 19	5.24	167	23	0	0	0	267.2	296	164	154	29	14	129	22	155	5	1

¹⁻Selected by the Pittsburgh Pirates in the 18th round of the 1998 June Draft...signed by Joe Mercurio

MAJORLEAGUE WAIVERRULES

There are four types of waiver requests — major league waivers, special waivers, outright waivers and unconditional release waivers.

Major league waivers are necessary for any player assignment between major league clubs made from August I until the day after the close of the regular season. Waivers are not needed for major league assignments during the rest of the year. The trading deadline in which waivers are not needed is July 31.

Special waivers are irrevocable. They are required for a major league club to outright a player to a minor league club from September I until the 30th day of the following season.

Outright waivers are irrevocable. They are required for a major league club to outright a player to a minor leauge club from the 31st day of the regular season until August 31.

Unconditionaleleasewaivers can be secured at any point during the year.

²⁻Signed by the Minnesota Twins as a free agent on April 11, 2004.

³⁻Signed by the Tampa Bay Devil Rays as a free agent on Dec. 14, 2004.



Dee

Outfielder

WT: 225

Brown

Dermal Bram Brown Born: 3-27-78

Bats: L Throws: R

Birthplace:Bronx, NY Residence:Alpharetta, GA

Acquired: Signed as a free agent on January 19, 2005

HT: 6'0"

Tenure: 3 years, 44 days SigningScout: Ray Jackson

27

Career

 Brown has seen action with the Royals in each of the past 7 seasons, including making the Royals 2001 and 2003 Opening Day rosters.

2004 Season

- Opened his season at AA Wichita...had his contract purchased from Wichita on June 13...Made his 1st start of the season on June 17 at Atlanta, going 2-for-5 with 2 RBI...Went 3-for-4 on July 7 in Minnesota to record his 1st 3-hit game since recording 4 hits on Aug. 4, 2003 at Chicago.
- Belted his 2nd career grand slam (also 4/9/03 at Detroit) in the 3rd inning vs. Minnesota (off Brad Radke) on July 16...drove in a career-high 5 runs in that game.
- Placed on the 15-Day D.L. on Aug. 11 with a left ribcage injury...rehabbed at AAA Wichita and reinstated on Sept. 3.
- Recorded his 1st multi-HR game of his career at Detroit on Sept. 7 hitting a 2-run home run in the 7th and a solo shot in the 9th.
- Equaled a career best with a 9-game hitting streak from Aug. 6-Sept. 10...hit .417 (15-36) with 8 runs, 4 doubles, 3 HR and 11 RBI during the streak.

Highlights

- Made the Opening Day roster for the 2nd time in his career in **2003** (also KC 2001)...Spent the entire season at the big league level (except for a rehab assignment).
- Made 31 starts for KC (15 in RF, 8 in LF and 8 as the DH).
- Hit his 1st career grand slam in KC's 9-6 victory at Detroit on April 9 (off lefty Wil Ledezma)...the 4 RBI in that game were a career-high.
- Was put on the 15-day disabled list on May 28 due to a right wrist sprain...Was activated off
 of the disabled list on July 19 after completing a rehab assignment in Surprise, Ariz., and the
 Omaha Royals (AAA).
- Had a career-high 4 hits on Aug. 4 at Chicago (AL), going 4-for-5 with 2 RBI...his 2 RBI and 2 runs scored helped the Royals to a 13-9 victory.
- Played the majority of the **2002** season with Omaha (AAA) where he hit .275 in 121 games with 23 doubles, 17 HRs and 75 RBI.
- Overcame a slow start with the Omaha Royals hitting just .211 (35-166) with 4 doubles and 2
 homers in the first 2 months of the season...hit .312 in the last 3 months (91-292) with 15 doubles and 15 home runs.
- Was recalled from Omaha on Sept. 2 and played in 16 games for Kansas City, hitting .235 with 3 doubles, 1 triple, 1 homer and 7 RBI...struck out 20 times in 51 at bats.

- Hit his 1st career triple vs. Detroit on Sept. 25...homered off Detroit's Adam Bernero at Comerica Park on Sept. 15...it was his 1st big league home run since Oct. 7, 2001 at Detroit.
- Made his first opening day roster in 2001...played in a career-high 106 games and set career bests in nearly every offensive category.
- Hit .381 (8-for-21) in 6 games vs. the Devil Rays for his highest average against any team...Hit his 1st Major League home run on April 26 at Tampa Bay off Brian Rekar.
- Posted 24 multi-hit games, including five 3-hit contests...drove in multiple runs 7 times, including three 3-RBI games.
- Snapped the Royals 5-game losing streak with its 1st walk-off win of the season on May 5, hitting a game-winning home run with 1 out off Minnesota's Travis Miller in the 12th inning for a 12-10 win...it was his 2nd Major League home run.
- Was placed on the Disabled List from June 17 to July 27 with a strained right hamstring.
- Hit .277 before the All-Star Break (51-for-184) and played in 52 of the team's 87 games.
- Posted a career-best 9-game hitting streak from July 29-Aug. 7, going 14-for-37 (.378)...Batted .189 (28-for-148) in his final 42 games to drop his post-All-Star Break average to .214 (42-for-196) with 2 homers and 13 RBI.
- Played most of the **2000** campaign at Omaha (AAA)...hit a team-high 23 home runs with 70 RBI, 20 stolen bases and a .269 average in 125 games.
- Recalled from Omaha on Sept. 5...stroked a pinch-hit, 2-run single off Darwin Cubillan in the Royals 13-8 win vs. Texas on Sept. 10 for his first 2 RBI in the Major Leagues.
- Got his 1st start of the year in left field at Texas on Sept. 16.
- Appeared in 15 games (4 in left field, 11 as a pinch-hitter)...went 3-for-11 (.273) with 4 RBI as a pinch-hitter.
- Ranked 11th in Baseball America's list of the top 100 Major League prospects...Played in the Arizona Fall League following the 2000 season.
- Began the **1999** season at the Class A level, advanced to Double-A in mid-season and finished the year in the Majors with Kansas City...combined on the 3 stops for a .318 average with 25 home runs and 102 RBI, earning Royals Minor League Player of the Year as selected by *Baseball America*.
- Recalled by the Royals on Sept. I...collected 1st Major League hit on Sept. 5 vs. Toronto's Kelvim Escobar with a 4th-inning infield single.
- Hit for the cycle with 7 RBI on April 18 at Myrtle Beach while with Wilmington (A)...the next night he belted 2 homers at Kinston, a game-tying blast in the 9th and a game-winner in the 11th.
- Voted the Best Power Prospect and the Most Exciting Player in the Carolina League in Baseball America's Tools of the Trade survey.
- Promoted to Wichita on June 12 and registered a .353 average with 12 homers, 56 RBI and 10 stolen bases in 65 contests with the Wranglers in the Double-A Texas League.
- Selected to play in the inaugural All-Star Futures Game in Boston's Fenway Park...Named the 2nd-best prospect in both the Carolina League and the Texas League by Baseball America... earned a spot on Baseball Weekly's Minor League All-Star team.
- Played in the Arizona Fall League and Puerto Rico Winter League following the season.
- ■Was a September, **1998** call-up for the Royals after spending the campaign leading Wilmington to the Carolina League championship... Made his Major League debut as a pinch runner on Sept. 14 vs. Oakland and scored a run.
- Hit .258 with 10 home runs and 58 RBI for the Blue Rocks...also scored 64 runs and stole 26 bases in 36 attempts.
- Named the Royals 4th-best prospect by Baseball America following the season.
- Named the Royals Co-Minor League Player of the Year with Jeremy Giambi in **1997**...also named the MVP and Howe "Star of Stars" award winner in the Northwest League and earned a spot on the NWL's All-Star team after tying for the league lead in RBI, total bases (168), slugging (.564) and extra-base hits, 2nd in at-bats and hits, tied for 2nd in homers, tied for 3rd in games, tied for 4th in doubles and 7th in batting.

Personal/Misc

- Graduated from Marlboro Central High in Newburgh, N.Y. in 1996 where he was a teammate
 of Rob Bell...earned 1st team All-America honors by Baseball America...also played football and
 basketball, turning down a scholarship to play running back at Maryland.
- Ranked 13th among Baseball America's Top 100 prospects entering the draft...USA Today named him to its list of Super 25 Baseball High School Prospects.

Year	Club	AVG	G	AB	R	Н	2B	3B	HR	RBI	SH	SF	НВ	ВВ	IBB	SO	SB	CS	GDP	SLG	OBP	E
1996	GCL Royals	.050	7	20	1	1	1	0	0	1	0	0	1	0	0	6	0	2	0	.100	.095	0
1997	Spokane	.326	73	298	67	97	20	6	13	73	0	1	2	38	5	65	17	4	5	.564	.404	7
1998	Wilmington	.258	128	442	64	114	30	2	10	58	1	0	7	53	5	115	26	10	12	.403	.347	13
	KANSAS CITY	.000	5	3	2	0	0	0	0	0	0	0	0	0	0	1	0	0	0	.000	.000	0
1999	Wilmington	.308	61	221	49	68	10	2	13	46	0	0	4	44	6	56	20	8	10	.548	.431	2
	Wichita	.353	65	235	58	83	14	3	12	56	1	2	3	35	1	41	10	8	2	.591	.440	5
	KANSAS CITY	.080	12	25	1	2	0	0	0	0	0	0	0	2	0	7	0	0	0	.080	.148	1
2000	Omaha	.269	125	479	76	129	25	6	23	70	0	3	3	37	5	112	20	3	14	.491	.324	7
	KANSAS CITY	.160	15	25	4	4	1	0	0	4	0	0	0	3	0	9	0	0	0	.200	.250	0
2001	KANSAS CITY	.245	106	380	39	93	19	0	7	40	1	2	1	22	4	81	5	3	12	.350	.286	2
	Omaha	.297	10	37	5	11	0	0	2	6	0	1	1	3	0	5	0	0	3	.459	.357	1
2002	Omaha	.275	121	458	66	126	23	1	17	75	0	4	6	44	2	111	10	4	12	.441	.344	5
	KANSAS CITY	.235	16	51	5	12	3	1	1	7	0	0	0	4	0	20	0	0	0	.392	.291	1
2003	KANSAS CITY	.227	50	132	16	30	7	0	2	14	0	1	2	8	1	37	1	1	0	.326	.280	1
	Royals-Rookie	.714	2	7	4	5	2	0	0	3	0	0	1	0	0	2	0	0	0	1.000	.750	0
	Omaha	.277	12	47	6	13	2	0	2	9	0	1	1	4	0	9	1	0	2	.447	.340	1
2004	Wichita	.303	61	241	42	73	19	2	12	50	0	3	2	24	8	38	1	4	4	.548	.367	1
	KANSAS CITY	.251	59	195	19	49	7	0	4	24	1	1	1	11	0	50	2	2	1	.349	.293	3
	Omaha	.125	10	40	2	5	0	0	2	5	0	0	0	0	0	12	0	0	3	.275	.125	1
Minor I	eague Totals	.287	675	2525	440	725	146	22	106	452	2	15	31	282	32	572	105	43	67	.488	.364	43
Major L	eague Totals	.234	263	811	86	190	37	1	14	89	2	4	4	50	5	205	8	6	13	.334	.281	8

1-Selected by the Kansas City Royals in 1st round (14th pick overall) in the June Free Agent Draft...signed by Ray Jackson.

2-Signed by the Tampa Bay Devil Rays as a free agent on January 19, 2005.



Brian

Outfielder

WT: 202

Buchanan

Brian James Buchanan Born: 7-21-73

Bats: R Throws: R Birthplace: Miami, FL

ResidenceFt. Myers, FL Acquired: Signed as a free agent on January 19, 2005

HT: 6'2"

Tenure: 4 years, 51 days **Signing Scout:** Paul Faulk

32

Career

 Only 10 active players own more pinch-hit home runs than Buchanan's 6...Eduardo Perez also has 6...John Vander Wal is tops with 17...is 22-for-99 (.222) in his career as a pinch-hitter.

2004 Season

- Spent the majority of the season with the Padres appearing in 38 games, including 13 starts...collected his sixth career pinch-hit home run July 2 vs. Kansas City (Shawn Camp).
- Was placed on the 15-day disabled list June 2 (retroactive to May 29) with a strained left oblique...reinstated June 23 having missed 22 games.
- Was outrighted to Triple-A Portland on July 21 and appeared in 12 games for the Beavers...had his contract purchased August 4 and rejoined the Padres through August 17 tallying just 12 atbats before being outrighted back to Portland on August 22...opted for free-agency and signed with the New York Mets where he appeared in two games going 0-for-3 to finish the season.

Highlights

- In his first full season with the Padres in **2003**, set career highs in walks (24), triples (6), stolen bases (6) and games played (115)...a majority of his time with San Diego came as a pinch-hitter (54 appearances)...trailed only Dave Hansen (78) for the team lead in pinch-hit appearances.
- Started 38 games between first base (19), the outfield (17) and as the designated hitter (2)...
 went 10-for-44 (.227) as a pinch hitter...connected for his fifth career pinch-hit home run off
 Matt White June 22 vs. Seattle...was only one of four Padres to hit a pinch-hit homer in 2003.
- Homered in a career-high three consecutive games June 8 at Minnesota and June 10-11 at Cleveland...was the first Padre to go deep in three straight games since Phil Nevin September 7-9, 2001 at Arizona.
- Had a career day against Milwaukee on May 28, going 4-for-5 with a double, homer, four RBI and three runs scored in an 8-6 victory.
- Hit in every spot of the order but found most success batting clean-up, going 19-for-55 (.345) with two homers and 10 RBI.
- Batted .302 (32-for-106) against left-handed pitchers and .217 (20-for-92) vs. righthanders.
- In 2002, his second full big league season, combined to hit .269 with 10 doubles, 11 home runs and 28 RBI in 92 games for the Twins and Padres...was acquired by the Padres July 12 in exchange for minor league shortstop Jason Bartlett.
- Opened the season with Minnesota and hit .321 with two home runs and five RBI in April for the Twins, recording four multi-hit efforts in eight starts...took Jeff Suppan deep, April 1 at Kansas City, to help the Twins win their opener, 8-6...matched his career high with four hits, finishing 4-for-7 with a double and an RBI, in a 14-inning, 13-12 loss May 17 at New York (AL).
- Started slowly for the Padres, going I-for-15 (.067) over his first eight games...went 26-for-77 (.338) thereafter...triggered the offensive surge with a pinch-hit home run July 28 at Arizona off Brian Anderson...trailed only teammate Gene Kingsale (.370) with a .364 batting average in August...ranked second on the Padres behind only Ryan Klesko (16) with 13 RBI in September.
- His first two National League home runs came as a pinch hitter...became the first Padre to hit
 more than one pinch-hit homer in a season since Ryan Klesko hit a pair in 2000...Brian's two
 pinch blasts matched San Diego's team total for the entire 2001 season...in all, went 6-for-24
 with two home runs and two RBI in a pinch-hitting role for the Friars.
- Averaged a home run every 15.3 National League at-bats, tops among Padres with at least five homers...in a half season, Buchanan's at-bats per home run rate surpassed that of, among others, Vladimir Guerrero (15.7), Pat Burrell (15.8), Andruw Jones (16.0), Jeff Kent (16.8), Jim Edmonds (17.0), Jeff Bagwell (18.4), Todd Helton (18.4), Scott Rolen (18.7), Luis Gonzalez (18.7), Richie Sexson (19.7) and Gary Sheffield (19.7).
- ■Spent the entire 2001 season with the Twins...started 54 of 69 games he appeared in...was 4-for-10 (.400) with two homers as a pinch-hitter...hit a pinch-hit game-winning home run off Pete Schourek May 16 vs. Boston...notched his first career four-hit game June 19 at Cleveland...was disabled with a sprained right ankle June 29-July 14...recorded his second career four-hit game and a career-high four RBI July 19 vs. Oakland...posted his third career four-hit game August 18 vs. Tampa Bay.
- Spent the majority of the **2000** season with Minnesota's Triple-A Salt Lake affiliate where he was named to the year-end Pacific Coast League All-Star team…led team in HR and RBI (5th in PCL)…homered once every 13.48 at-bats.
- Was recalled May 18 and made his Major League debut May 19 at Oakland and singled off Gil
 Heredia for his first career hit...had a season-high three hits the next day (May 20) at
 Oakland...connected for his first big league home run May 23 vs. Anaheim off Brian
 Cooper...was optioned back to Salt Lake June 16...was recalled August 31...started 23 of 30
 games...was 10-for-33 (.303) vs. lefthanders.

- ■Spent the entire 1999 campaign with Triple-A Salt Lake...hit safely in a season-best 18 straight games June 8-July 1...homered in three consecutive games June 25-27...batted .318 vs. lefthanders...tied for second on the Buzz in doubles and was third in stolen bases.
- Was acquired from the Yankees with pitchers Eric Milton and Daniel Mota and infielder Cristian Guzman in exchange for second baseman Chuck Knoblauch February 6, **1998**...began his first of three seasons with Salt Lake...hit a grand slam and tied his season-high with five RBI July 27 at Colorado Springs...was tied for second on his Salt Lake club in games and total bases (225), third in at-bats and hits, and tied for third in RBI.
- In **1997** he led Yankee minor leaguers in hits (162), was fourth in batting (.305), sixth in runs (83) and games (134) and seventh in RBI (76)...began the season with the Yankees' Double-A Norwich affiliate...posted back-to-back four-hit games May 2-4...notched a season-high 16-game hitting streak May 18-June 5, going 30-for-71 (.423)...was promoted to Triple-A Columbus June 25...homered in three consecutive games June 30-July 2...was transferred back to Norwich July 11...was 8-for-22 (.364) with two homers and six RBI in five playoff games...was the team MVP for Phoenix in the Arizona Fall League, going 46-for-154 (.299) with 10 homers and 29 RBI...ranked second in AFL in homers and extra-base hits (22) and fifth in slugging (.571).
- Led Tampa (A) in hits (137), stolen bases (23) and strikeouts (108) in 1996...was second in the Florida State League in at-bats (526) and tied for fifth in games (131) and strikeouts...slugged a game-winning grand slam April 19, 1996 vs. Lakeland.
- Fractured his left ankle May 2, **1995** and missed the rest of the season...Made his professional debut in **1994** for Class A Oneonta...He tied for first on his club in homers (4) and ranked third in RBI (26)...had 1.000 fielding percentage (89 TC).

Personal/Misc

 Wife Jill (Havlicek)...Brian is a 1991 graduate of Fairfax (VA) High School where he played baseball and basketball...attended the University of Virginia...was named All-American after batting .396 with 22 home runs and 66 RBI in 1994...led the Atlantic Coast Conference in slugging percentage (.838).

Year	Club	AVG	G	AB	R	Н	2B	3B	HR	RBI	SH	SF	НВ	ВВ	IBB	SO	SB	CS	GDP	SLG	OBP	Е
1994	Oneonta	.226	50	177	28	40	9	2	4	26	0	2	6	24	2	53	5	3	2	.367	.335	0
1995	Greensboro	.302	23	96	19	29	3	0	3	12	0	0	1	9	1	17	7	1	1	.427	.368	1
1996	Tampa	.260	131	526	65	137	22	4	10	58	1	1	10	37	6	108	23	8	14	.375	.321	6
1997	Norwich	.309	116	470	75	145	25	2	10	69	0	6	11	32	0	85	11	9	11	.434	.362	8
	Columbus	.279	18	61	8	17	1	0	4	7	1	1	3	4	0	11	2	1	3	.492	.348	1
1998	Salt Lake	.278	133	500	74	139	29	3	17	82	1	1	9	36	1	90	14	2	7	.450	.337	8
1999	Salt Lake	.297	107	391	67	116	24	1	10	60	0	3	9	28	0	85	11	2	14	.440	.355	4
2000	Salt Lake	.297	95	364	82	108	20	1	27	103	0	11	3	41	1	75	5	1	16	.580	.363	4
	MINNESOTA	.232	30	82	10	19	3	0	1	8	0	2	1	8	0	22	0	2	3	.305	.301	0
2001	MINNESOTA	.274	69	197	28	54	12	0	10	32	0	1	2	19	0	58	1	1	2	.487	.342	2
2002	MINNESOTA	.252	44	135	19	34	5	1	5	15	0	0	2	6	0	33	2	1	4	.415	.294	0
	Edmonton	.000	1	3	0	0	0	0	0	0	0	0	0	0	0	0	0	0	0	.000	.000	0
	SAN DIEGO	.293	48	92	12	27	5	0	6	13	0	0	1	9	0	26	0	1	2	.543	.363	1
2003	SAN DIEGO	.263	115	198	29	52	10	2	8	29	0	3	3	24	1	51	6	2	8	.455	.346	2
2004	SAN DIEGO	.200	38	60	7	12	2	0	2	6	0	1	1	6	2	19	0	0	2	.333	.279	0
	Lake Elsinore	.300	4	10	1	3	2	0	0	1	0	0	1	1	0	3	0	0	0	.500	.417	0
	Portland	.357	12	42	9	15	8	0	2	12	0	0	1	9	0	7	0	0	1	.690	.481	0
	NEW YORK (NL)	.000	2	3	0	0	0	0	0	0	0	0	0	1	0	1	0	0	0	.000	.250	0
Minor L	eague Totals	.284	690	2640	428	749	143	13	87	430	3	25	54	221	11	534	78	27	69	.447	.348	32
	an League Totals	.258	143	414	57	107	20	1	16	55	0	3	5	33	0	113	3	4	9	.319	.408	2
	al League Totals	.293	203	353	48	91	17	2	16	48	0	4	5	40	3	97	6	3	12	.330	.453	3
	eague Totals	.258	346	767	105	198	37	3	32	103	0	7	10	73	3	210	9	7	21	.439	.328	5

¹⁻Selected by the New York Yankees in the first round (24th overall of the 1994 June Draft)...signed by Paul Faulk.



²⁻Acquired by the Minnesota Twins along with LHP Eric Milton, RHP Daniel Mota and INF Cristian Guzman in exchange for 2B Chuck Knoblauch on February 6, 1998.

³⁻Acquired by the San Diego Padres in exchange for SS Jason Bartlett on July 12, 2002.

⁴⁻ Signed by the Tampa Bay Devil Rays as a free agent on January 18, 2004.



Tim Right-Hande@itcher

orcoran

Timothy Hugh Corcoran Born: 4-15-78

Bats:R Throws:R

HT: 6'2"

WT: 205

Birthplace:Baton Rouge, LA

ResidenceSlaughter, LA

Acquired: Via the Rule V Draft (AAA Phase) from the Baltimore

Orioles on Dec. 15, 2003

Tenure: 0 Signing Scout: Bob Rossi

2004 Season

- Was a combined 3-4, 3.63 ERA with Durham (AAA) and Montgomery (AA) in his first season with the Tampa Bay organization.
- Closed out the year with 3 straight perfect outings and allowed just 3 ER over his final 9 appearances (10.1 IP).
- Allowed a solo home run in 3 consecutive games July 4-9...Had surrendered only 3 HR the entire year previous to that...Did not allow another homer the remainder of the season.
- Had his best month in June when he allowed just 6 ER in 20.0 IP, a 2.70 ERA, and held opponents to a .194 average (13-67).
- Tossed a career-high 5.0 innings of relief June 3 against Norfolk (Mets) 1 R/ER, 3 H, 4 BB, 2K.
- · Began the year with the Bulls allowing 4 runs in as many games...Transferred to Montgomery on May 5...Promoted back to Durham May 29.
- Appeared in 6 games, 2 starts, at Montgomery with a 2.76 ERA (16.1 IP, 5 ER).
- Made back-to-back starts May 15 and 20 with the Biscuits...Tossed 4.0 shutout innings in his first start (2 H, 3 K) then allowed 3 runs in 4.0 innings in the second start (BB, 5 K, 2 HR).

- Split the **2003** season between Frederick (A) and Bowie (AA) appearing in a career-high 48
- Was a combined 6-6 with a 4.95 ERA (IP-91.0, ER-50).
- Did not give up a run in his first 4 outings with the Double-A Baysox including a 4.0-inning shutout relief performance May 7 at Erie (Tigers).
- Made 3 starts with Frederick, his first action as a starter since 1999.
- Surrendered 7 hits and 6 runs in 1.1 innings of work in the 3rd inning Aug. 3 vs. New Britain (Twins)...The 14 runs and 13 hits allowed by Baysox pitching in the 3rd frame was a franchise high as well as the 26 total hits in the game by the visiting Rock Cats.
- Selected by Tampa Bay in the AAA Phase of the Rule V Draft on Dec. 15, 2003.
- ■Appeared in 35 games with Double-A Bowie during the **2002** season despite missing the entire month of June with a strained right biceps muscle.
- Returned from the injury July 2 and pitched to a 1.50 ERA (IP-24.0, ER-4) over his final 17 outings of the year including a streak of 10 straight games in which he did not allow an earned run July 2-Aug. 4 (18.1 IP, 3 R).
- Had allowed 16 earned runs in 18 games (5.76 ERA) before he landed on the DL.
- Made his debut with the Orioles organization in **2001** playing with Frederick (A) and Bowie (AA).
- Allowed just 4 hits and I run in 7 appearances (0.77 ERA) with Bowie before he was shut down on Aug. 20 for the remainder of the season due to right shoulder tendinitis.

- Began the season with Frederick and was second on the staff with 25 games finished and a career-high 6 saves at the time of his promotion on July 16.
- Compiled a 22.0-inning scoreless streak May 11-July 1...Struck out 13 and held opponents to a .159 average (11-69) over the 14-game stretch.
- Began the **2000** season on the DL with a strained groin.
- Returned to Capital City (A) of the South Atlantic League Apr 21...Allowed just 3 ER in his first 11 appearances (15.2 IP), a 1.72 ERA.
- Held left-handed hitters to a .169 average (11-56).
- Selected by the Baltimore Orioles in the minor league phase of the Rule V Draft on Dec. 11, 2000.
- Pitched to a career-best 0.44 ERA with Capital City (A) in 1999.
- Appeared in 40 games, 3 starts, with the Bombers and struck out a career-high 89 batters.
- Fanned at least one batter in 38 of 40 appearances and averaged 10.68 K/9.0 IP...Struck out a career-high 6 in 3.0 innings of relief July 31 at Cape Fear (Expos).
- Held opponents to a .225 average and was especially stingy to righties keeping them at a .199 batting average; opponents hit a mere .120 in April (3-25, 7 G).
- Began the **1998** season at Class-A St. Lucie before joining the Capital City Bombers (A) on June 4.
- Pitched to a 2.61 ERA (IP-48.1, ER-14) in 20 games with Cap City...Did not allow an earned run in six consecutive games July 21-Aug. 12 (18.1 IP, 13 H, 2 R, 6 BB, 14 SO), notching two wins and a pair of saves.
- Appeared in 4 games with the Mets of the Florida State League with no record and an 8.22 ERA before his promotion.
- Was a combined 5-0 with 3 saves in two leagues in his first professional season in **1997**.
- Made his debut with the Gulf Coast League Mets (R)...Did not allow a run in 9.1 innings, July 5-19...Promoted to Kingsport (R) in the Appalachian League on Aug. 4.
- Selected by the New York Mets in the 44th round of the 1996 June Draft.

Personal/Misc


- Graduated from Jackson (LA) High School.
- Played college ball at Gulf Coast CC in Panama City.

YR	CLUB	W - L	ERA	G	GS	CG	SHO	sv	IP	Н	R	ER	HR	НВ	ВВ	IB	so	WP	вк
1997	Mets (Rookie)	3 - 0	3.00	10	0	0	0	3	21.0	16	8	7	0	0	15	0	20	4	0
	Kingsport	2 - 0	4.24	7	0	0	0	0	17.0	12	10	8	2	3	8	2	14	2	1
1998	St. Lucie	0 - 0	8.22	4	0	0	0	0	7.2	10	7	7	1	0	2	0	8	0	0
	Capital City	2 - 3	2.61	20	1	0	0	4	48.1	43	21	14	4	5	15	0	38	3	0
1999	Capital City	0 - 3	4.44	40	3	0	0	3	75.0	62	43	37	5	9	41	0	89	8	1
2000	Capital City	3 - 5	4.05	31	0	0	0	1	53.1	46	28	24	7	4	27	2	58	11	0
2001	Frederick	6 - 5	2.68	33	0	0	0	6	50.1	37	16	15	4	2	19	3	42	5	0
	Bowie	1 - 0	0.77	7	0	0	0	0	11.2	4	1	1	0	0	3	0	13	1	0
2002	Bowie	0 - 5	3.67	35	0	0	0	1	49.0	61	31	20	5	4	29	3	48	6	0
2003	Frederick	2 - 5	5.74	22	3	0	0	0	47.0	57	38	30	3	0	27	2	41	6	0
	Bowie	4 - 1	4.09	26	2	0	0	3	44.0	37	22	20	1	2	19	2	33	1	0
2004	Durham	3 - 3	3.91	33	0	0	0	0	50.2	46	22	22	4	2	33	1	40	2	0
	Montgomery	0 - 1	2.76	6	2	0	0	0	16.1	14	5	5	2	1	3	0	12	0	0
Minor	League Totals	26 - 31	3.85	274	11	0	0	21	491.1	445	252	210	38	32	241	15	456	49	2

¹⁻Selected by the New York Mets in the 44th round of the 1996 June Draft...Signed by Bob Rossi.

²⁻Selected by the Baltimore Orioles in the Rule V Draft (minor league phase) from New York, Dec. 11, 2000.

³⁻Selected by the Tampa Bay Devil Rays in the Rule V Draft (minor league phase) from Baltimore, Dec. 15, 2003.



Marty

Outfielder

WT: 210

Cordova

Martin Keveen Cordova **Born:** 7-10-69

Bats: R Throws: R Birthplace:Las Vegas, NV ResidenceLas Vegas, NV

Acquired: 10 years

Tenure: Signed as a free agent on Jan. 12, 2005

HT: 6'0"

SigningScout:Vern Followell

24

2004 Season

 Missed the entire season recovering from ligament reconstruction "Tommy John" surgery on his right elbow in 2003 that ended his season.

- Was sidelined for most of the 2003 season, appearing in just 9 games for the Orioles, batting .233 with one home run and 4 RBI...Was placed on the 15-day disabled list on April 23 and had arthroscopic surgery the next day to remove bone chips from his right elbow...Was transferred to the 60-day DL on May 19...Attempted rehab with the team during the season before undergoing ligament reconstruction "Tommy John" surgery on his right elbow on August 27, ending his season.
- Played 131 games in 2002, his first season with the Orioles, after missing the first 8 games of the year with a strain of his right quadriceps...Hit safely in 19 of his first 22 games...Homered in consecutive games three times May 3-4 vs. KC, June 21-22 at SF and July 30-31 at TB.
- Made Cleveland's 2001 team after batting .442 with 2 home runs and 11 RBI in 26 spring training games as a non-roster invitee...Made 105 starts on the year, 75 in LF, 23 in RF and 7 at DH...Had a 22-game hitting streak—one shy of his career high Apr. 22-May 18, batting .393 (35-89) with 5 HR and 22 RBI...Was the 2nd longest streak in the American League in 2001 behind Seattle's Ichiro Suzuki's 23 gamer...Hit his 100th career homer on Aug. 31 at Chicago (AL) off Dan Wright.
- Spent the 2000 season with the Toronto Blue Jays after being released by the Boston Red Sox at the end of spring training...Hit his first career grand slam on July 16 against the New York Mets off Al Leiter...On the year, he made 52 starts, 21 in LF, 17 in RF and 14 as the DH...Was designated for assignment on Oct. 3 and elected free agency.
- Led the Twins in RBI (70) and hit-by-pitch (9) in **1999**, his final season in Minnesota...Was also 2nd on the club in doubles (28) and home runs (14) and tied for 2nd in runs (62)...Batted .310 with 12 homers vs. right-handers and .206 with 2 homers vs. left-handers...Was 5-for-14 (.357) as a pinch-hitter...Granted free agency Oct. 8 and signed with Boston as a non-roster invitee to spring training.
- Led Twins with 19 multi-RBI games in **1998**...Tied for 2nd in American League in batting with the bases loaded (.500; 5-10)...Was on the disabled list Apr. 29-May 12 with a strain in his neck...Batted .233 with 7 homers vs. right-handers and .330 with 3 homers vs. left-handers...Hit .365 (23-63) in 16 interleague games.
- Led Twins in home runs (15) and tied for 2nd in triples (4) in 1997...Spent 6 weeks, Apr. II-May 25, on disabled list with plantar fascitis in his left foot...Returned to roster on May 27 vs. Seattle and enjoyed the first of three 2-homer/4-RBI games on season (others July 29 at Kansas City and Sep 16 at Anaheim).

- Established career-highs in batting, games, at-bats, runs, hits, doubles, RBI and walks during the 1996 season...Set club record for doubles (46) and led team in home runs (16)...Missed 8 games with a strained rib cage muscle, Apr. 5-14...Led league with a career-high 23-game hit streak June 5-29, tied for 4th longest in Twins history, went 35-for-91 (.385) with 10-2B, 2-HR and 18-RBI...Collected his 100th RBI of the season on Sep 6 vs. California, joining Paul Molitor as first Twins teammates to have 100-plus RBI in same season since Rod Carew and Larry Hisle (1977).
- Was named the 1995 BBWAA American League Rookie of the Year, edging California's Garret Anderson (105-99 points)...Was named to Topps' Major League Rookie All-Star team and Baseball Digest's Rookie All-Star team...Won Bill Boni Award as Twins' Outstanding Rookie...Made his ML debut in season-opener Apr 26 at Boston...Homered in 5 consecutive games May 16-20, tying club record (Harmon Killebrew twice in 1970) and major league rookie record (Rudy York of Detroit in 1937, George Alusik of Kansas City in 1962 and Ron Kittle of Chicago White Sox in 1983)...Tied for 2nd in the AL in outfield assists (12).

Minor League Highlights

■Suffered a broken left wrist March 1, 1994, in spring training before spending the year at AAA Salt Lake City...Was 5-for-5 with 6 RBI, hitting for the cycle in his 2nd game on May 13 at Las Vegas...In 1993 tied for Southern League lead in extra-base hits (54) and tied for 4th in runs (83) and home runs (19)...Was 2nd in Minnesota organization in home runs and RBI...Led league outfielders in fielding percentage (.991)...Named California League Most Valuable Player in 1992...Named to Topps' and Baseball America's Class A All-Star teams...Won Sherry Robertson Award as Twins' Minor League Player of the Year...Led organization in batting, home runs, RBI, slugging percentage and total bases...Led league in home runs, RBI, total bases (302), slugging percentage (.589) and extra-base hits (65), was 2nd in batting (15 points from winning triple crown)...Led all minor leaguers with 131 RBI, establishing Twins' minor league record.

Personal/Misc

- Is a 1987 graduate of Bishop Gorman High School in Las Vegas where he played baseball, basketball and football
- Drafted by San Diego in the 8th round out of high school but instead attended the University of Nevada-Las Vegas before transferring to Orange Coast (CA) Junior College

Year	Club	AVG	G	AB	R	Н	2B	3B	HR	RBI	SH	SF	НВ	ВВ	IBB	SO	SB	CS	GDP	SLG	OBP	E
1989	Elizabethton	.284	38	148	32	42	2	3	8	29	0	0	3	14	1	29	2	1	7	.500	.358	4
1990	Kenosha	.216	81	269	35	58	7	5	7	25	0	1	5	28	0	73	6	3	5	.357	.300	5
1991	Visalia	.212	71	189	31	40	6	1	7	19	2	0	2	17	0	46	2	4	3	.365	.284	5
1992	Visalia	.341	134	513	103	175	31	6	28	131	3	5	9	76	5	99	13	5	20	.589	.431	3
1993	Nashville	.250	138	508	83	127	30	5	19	77	0	3	13	64	3	153	10	5	10	.441	.347	2
1994	Salt Lake	.358	103	385	69	138	25	4	19	66	0	2	8	39	0	63	17	6	9	.592	.426	8
1995	MINNESOTA	.277	137	512	81	142	27	4	24	84	0	5	10	52	1	111	20	7	10	.486	.352	5
1996	MINNESOTA	.309	145	569	97	176	46	1	16	111	0	9	8	53	4	96	11	5	18	.478	.371	2
1997	MINNESOTA	.246	103	378	44	93	18	4	15	51	0	2	3	30	2	92	5	3	13	.434	.305	2
	Salt Lake	.375	6	24	5	9	4	0	1	4	0	0	0	2	0	3	1	0	0	.667	.423	1
1998	MINNESOTA	.253	119	438	52	111	20	2	10	69	0	6	5	50	3	103	3	6	14	.377	.333	6
1999	MINNESOTA	.285	124	425	62	121	28	3	14	70	0	6	9	48	2	96	13	4	22	.464	.365	3
2000	TORONTO	.245	62	200	23	49	7	0	4	18	0	0	3	18	0	35	3	2	6	.340	.317	1
2001	CLEVELAND	.301	122	409	61	123	20	2	20	69	0	2	8	23	0	81	0	3	9	.506	.348	2
2002	BALTIMORE	.253	131	458	55	116	25	2	18	64	2	3	3	47	3	111	1	6	17	.434	.325	4
2003	BALTIMORE	.233	9	30	5	7	1	0	1	4	0	0	1	8	1	5	1	0	1	.367	.410	0
2004	BALTIMORE						D	id No	ot Pla	y - Injı	ıred											
Minor L	eague Totals	.289	571	2036	358	589	105	24	89	351	5	11	40	240	9	466	51	24	54	.496	.373	28
Major L	eague Totals	.274	952	3419	480	938	192	18	122	540	2	33	50	329	16	730	57	36	110	.448	.344	26

¹⁻Selected by Minnesota Twins in the 10th round of the 1989 June Draft...Signed by Vern Followell.

²⁻Signed by Boston Red Sox as a free agent, Jan. 19, 2000.

³⁻Signed by Toronto Blue Jays as a free agent, March 27, 2000.

⁴⁻Signed by Cleveland Indians as a free agent, Dec. 20, 2000.

⁵⁻Signed by Baltimore Orioles as a free agent, Dec. 4, 2001.

⁶⁻Signed by Tampa Bay Devil Rays as a free agent, Jan. 12, 2005.



Gerardo Right-Hande@itcher

Gerardo Geovanny Garcia Born: 2-13-80

Throws:R

HT: 6'0"

WT: 160

Birthplace: Monterrey, Mexico

ResidenceSan Nicholas de Los Garza, Mexico

Acquired: Signed as a non-drafted free agent on January 20, 1999

Signing Scout: |orge Calvo, |r.

2004 Season

• Missed the entire season after undergoing "Tommy John" surgery on April 2.

Career Highlights

- Went to Rays spring training camp in 2003 but was optioned to AAA Durham on March 24.
- Was marred by right elbow injuries most of the season and made just 10 appearances (9 starts) for Durham and AA Orlando...went a combined 2-2 with a 3.79 ERA.
- Opened the season on the disabled list and did not make his season debut until lune 9.
- Made six consecutive starts for Durham before heading back to the DL July 8.
- · Was transferred to Orlando Aug. I and made four appearances for the O-Rays before returning to the disabled list Aug. 10 for the remainder of the season.
- Was non-tendered on Dec. 20 and re-signed to a minor league deal on Jan. 16, 2004.
- Posted a 4-8 record and a 5.08 ERA in 25 games (19 starts) for Orlando (AA) and Durham in 2002...pitched a career-high 102.1 innings.
- Tossed the third no-hitter in organization history on May 22 for Orlando at Tennessee, 2-0...struck out 9 while walking just 2...was the Rays' second 9-inning no-hitter and first since Doug Waechter in August 2000, for Hudson Valley... Was one of seven minor league pitchers to throw a no-hitter on the year.
- Won his only postseason start for Durham, contributing to their Governor's Cup Championship.
- Reported to spring training on March 23 after contract was purchased from Mexico City on Feb. 20.
- From **1999-2001** he pitched for the Mexico City Tigers of the Mexican League... Posted a 2-2 record with 4.75 ERA in 15 appearances (1 start) for the Tigers in 2000 when they won the league championship.

YR	CLUB	W - L	ERA	G	GS	CG	SHO	SV	IP	Н	R	ER	HR	НВ	ВВ	IB	SO	WP	BK
2002	Orlando	2 - 1	2.79	10	4	1	1	0	38.2	24	14	12	4	2	12	0	28	2	0
	Durham	2 - 7	6.50	15	15	0	0	0	63.2	79	48	46	5	2	30	0	50	4	0
2003	Durham	2 - 2	4.13	6	6	0	0	0	28.1	28	15	13	4	2	10	0	15	3	0
	Orlando	0 - 0	3.00	4	3	0	0	0	12.0	13	4	4	0	0	3	0	8	1	0
2004							Di	d Not	Pitch - In	jured									
Minor	League Totals	6 - 10	5.32	35	28	1	1	0	142.2	144	81	75	13	6	55	0	101	10	0

¹⁻Signed by the Tampa Bay Devil Rays as a non-drafted free agent January 20, 1999...signed by Jorge Calvo, Jr.

ORGANIZATION NO-HITTERS

Jason Standridge- June 28, 1999 with Charleston (7.0 IP) Doug Waechter- August 10, 2000 with Hudson Valley (9.0 IP) Gerardo Garcia-May 22, 2002 with Orlando (9.0 IP)

Chad Gaudin- 15, 2003 with Orlando (7.0 IP) (Perfect Game)

²⁻Released by Tampa Bay June 21, 2000.

³⁻Re-signed by Tampa Bay on February 20, 2002.



Tom

Outfielder

Goodwin

Tom Jones Goodwin
Born: 7-27-68
Batsul Throws

Bats: L Throws: R Birthplace: Fresno. CA **HT:** 6'0" **WT:** 195

Residence: Grapevine, TX

Acquired: Signed as a free agent on February 8, 2005

Tenure: 11 years, 15 days Signing Scout: Deni Pacini

52

Career

- Owns a career fielding percentage of .991 (22 errors in 2402 total chances)...that is tied for best among active outfielders and tied for 5th-best all-time (min. 1000 games).
- Has a 75.5-percent success rate (364-482)...has 62 multiple-steal affairs including a 4-steal game June 7, 2000, at Seattle...has stolen home 3 times...has finished either 2nd or 3rd in the league in steals five times.
- Has gone to the postseason four times including his first career World Series appearance in 2002 with the Giants.

OF Fielding Percentage

All-Time (Min 1,000 games)

	.,,,
Darren Lewis	.994
Terry Puhl	.993
Brett Butler	.992
Tom Goodwin	.991
Pete Rose	991
1 ete 1703e	.771
Amos Otis	
	.991
Amos Otis	.991 .991
Amos Otis Doug Glanville	.991 .991 .991

Actives (Min 1,000 games)

Tom Goodwin	.991
Doug Glanville	.991
Iohnny Damon	.990
Garret Anderson	.989
Andruw Jones	.989
Bernie Williams	
Jim Edmonds	.988
Marquis Grissom	.988
Jose Cruz Jr	.987
Jim Edmonds Marquis Grissom Brian Jordan	.988 .988

2004 Season

 In his second season with the Cubs, he saw his most extensive action as a pinch-hitter, going 10-for-51 in that role...played in 14 games in LF (3 starts), 8 games in CF (7 starts) and 7 games in RF (1 start)...was on the disabled list May 24-June 11 with a right groin strain.

Highlights

- ■Was the Cubs' top pinch hitter in 2003, going 10-for-29 (.345) with 3 doubles and 4 RBI...Saw action in 27 games in centerfield (18 starts), 17 games in leftfield (6 starts) and 15 games in rightfield (8 starts)...From June 1 through the end of the regular season (56 games), he batted .339 (40-118)...On May 22 at Pittsburgh, he went 3-for-5 with his first homer as a Cub a game-winning, 9th-inning solo shot off Scott Sauerbeck in a 3-2 victory...it was his fourth career homer off a left-handed pitcher...Had his second career 5-hit game July 21 at Atlanta, going 5-for-6 with 4 runs scored...Was on the disabled list July 23-August 18 with a strained left hamstring...suffered the injury running the bases July 22 in Atlanta...Recorded his 1,000th career hit August 20 at Houston a single off southpaw Mike Gallo.
- POSTSEASON:Tom went to the postseason for the fourth time during his professional career,

- going 2-for-5 in 7 playoff games...drove in a pair of runs in the Division Series against Atlanta as a pinch hitter with a sacrifice fly off John Smoltz in Game 2 and a 9th-inning double off Will Cunnane in Game 5...also added a pinch-hit triple in Game 3 of the NLCS off Florida's Chad Fox.
- Tom played in 78 regular-season games for San Francisco in 2002...was utilized mostly as an extra outfielder, pinch hitter and pinch runner...committed I error in 53 outfield appearances seeing action in 28 games in leftfield (I1 starts), 22 games in centerfield (I3 starts) and 7 games in rightfield (7 starts)...had a club-high 7 pinch hits, going 7-for-18 with 4 RBI...hit his only homer of the campaign July 21 a 2-run 9th-inning shot off Los Angeles' Giovanni Carrara to give the Giants a 6-4 win.
- **POSTSEASON:** Saw action in 9 playoff games...made his first career trip to the World Series, appearing in 5 Fall Classic games against Anaheim.
- Stole a team-high 22 bases in **2001** for Los Angeles including a 3-steal performance June 5 at Arizona... appeared in 70 games in centerfield (69 starts) and 8 games in leftfield...had his first major league 5-hit game June 3 at Houston, going 5-for-5 with 3 runs scored and 2 stolen bases...hit his second lead-off homer April 5 off Arizona's Brian Anderson.
- ■Split the 2000 campaign between Colorado and Los Angeles, batting .263 in 147 games with 6 homers, 58 RBI, 94 runs scored, 9 triples and 55 stolen bases...went to the Dodgers in a July 31 deal...his steals total ranked 2nd in the National League, while his triples total was 5th...during his time with the Rockies, he scored 4 times in a 19-2 victory over Arizona June 18...hit his first 2 M.L. grand slams April 30 off New York's Dennis Cook and July 17 off Oakland's Mike Magnante...drove in a career-high 5 runs in the April 30 contest...hit his second career inside-the-park homer April 5 off Atlanta's Kevin Millwood...stole a career-high 4 bases June 7 in a 6-1 victory at Seattle including his third big league steal of home...for Los Angeles had a career-high 14-game hitting streak Aug. 30-Sept. 13, going 18-for-59 (.305).
- Was hampered by injuries in his final season with Texas in 1999...his steals total ranked 3rd in the AL...was on the disabled list June 12-27 with a strained left hip flexor...after returning to the active list, though, he played in just 1 game before re-injuring the hip and was out of action until Aug. 6...hit his first career lead-off homer May 7 at Toronto (off Pat Hentgen)...had a trio of 3-steal affairs.
- **POSTSEASON:**Went to the postseason for the second straight year, playing in 3 Division Series games against the Yankees.
- Batted .290 with a career-high 102 runs scored and 38 steals in **1998** for the Rangers...was 7th in the A.L. in stolen bases andranked 3rd in the league in singles (133)...grounded into just 2 double plays in 520 at-bats...opened the campaign by hitting .387 in his first 26 games (36-93).
- **POSTSEASON:** Saw his first postseason action, going 1-for-4 in 2 Division Series contest against the Yankees.
- Appeared in 150 total games for Kansas City and Texas in 1997, hitting .260 with 90 runs scored and 50 stolen bases...his steals total was 3rd in the league...led the A.L. with 36 infield hits...opened the year with the Royals, where he had 34 steals and a .272 average in 97 games...hit his first career inside-the-park homer July 19 at Seattle (off Bob Wolcott)...played in 53 games for Texas after being acquired in a July 26 trade...Went 4-for-5 with 3 runs scored August 3 vs. Cleveland...on Sept. 4 at Toronto, he went 3-for-4 with 2 doubles and 4 runs scored...stole home on Sept. 24 at Oakland.
- Finished 2nd in the A.L. with 66 stolen bases in 1996, batting .282 in 143 games for the Royals...his 21 sacrifice bunts led the league...was the league's toughest batter to double-up, grounding into only 3 double plays in 524 at-bats...had a 13-game hitting streak April 23-May 13, going 19-for-50 (.380)...over a 19-game stretch July 2-July 23, he batted .400 with 19 runs scored and 9 multi-hit efforts...recorded 3 consecutive 2-steal games July 20-July 22, going 8-for-12 with 5 runs scored...after the season (Oct. 16), he underwent arthroscopic surgery on his right shoulder to repair minor tearing in his rotator cuff and labrum.
- Spent his first full season in the majors in **1995**, batting .288 with his first 4 big league homers in 133 games...led the A.L. in sacrifice bunts (14) and ranked 2nd in steals (50)...hit his first M.L. homer June 16 off Oakland's Todd Stottlemyre...recorded his first career steal of home Sept. I at Texas.
- Opened 1994 with Kansas City, but played in just 2 games before being optioned to Omaha (AAA)...had an American Association-high 50 steals at Omaha...his .308 average was 6th in the league...was selected as the league's fastest baserunner and best defensive outfielder by Baseball America.

- Split the **1993** campaign between Los Angeles and the Dodgers' Albuquerque (AAA) affiliate, making three trips between the clubs…hit .294 in 30 big league games and .260 in 85 Triple-A affairs.
- ■Played in 139 total games for Los Angeles and Albuquerque (AAA) in 1992...earned Pacific Coast League all-star honors at Albuquerque, where he hit .301 in 82 contests with 27 steals...had three stints with the Dodgers, hitting .233 in 57 games...had his first 2 big league multi-hit affairs in back-to-back contests August 18-August 19 vs. New York, going 5-for-6.
- Saw his first big league action in September, 1991 after spending the minor league campaign at Albuquerque (AAA)...went I-for-7 in I6 games for the Dodgers...was recalled on September I and made his big league debut that day against the Cubs...in his first M.L. at-bat, he singled off Dave Smith...in I32 games for Albuquerque, he batted .273 with 48 stolen bases...his steals total ranked 2nd in the Pacific Coast League, as Baseball America rated him the best baserunner at the Triple-A level.
- Stole a combined 82 bases in 97 attempts for Bakersfield (A) and San Antonio (AA) in 1990...his steals total topped all minor league players... After a May II promotion to Double-A, he went on to garner Texas League All-Star honors... swiped a league-high 60 bases for San Antonio in 102 games.
- Began his pro career at Great Falls (Rookie) in ■989, where he stole a Pioneer League-record 60 steals...earned league All-Star honors...also was named to Baseball America's short-season all-star squad.

Personal/Misc

- Married Staycee...children Weslee and Winston.
- Is a 1986 graduate of Central High School in Fresno, CA, where he played baseball, football and basketball...was a two-time All-America selection at Fresno State University...also was named to The Sporting News' college All-America team in 1989...was a member of the 1988 Gold Medal-winning Team USA Olympic baseball team...his mother, Frances, was the first African-American school teacher in Fresno.

Year	Club	AVG	G	AB	R	Н	2B	3B	HR	RBI	SH	SF	НВ	ВВ	IBB	SO	SB	CS	GDP	SLG	OBP	Е
1989	Great Falls	.308	63	240	55	74	12	3	2	33	1	2	2	28	1	30	60	8	3	.408	.382	1
1990	Bakersfield	.291	32	134	24	39	6	2	0	13	1	0	0	11	0	22	22	4	0	.366	.345	0
	San Antonio	.278	102	428	76	119	15	4	0	28	8	3	1	38	2	72	60	11	3	.332	.336	3
1991	Albuquerque	.273	132	509	84	139	19	4	1	45	10	3	2	59	0	83	48	23	5	.332	.349	3
	Los Angeles	.143	16	7	3	1	0	0	0	0	0	0	0	0	0	0	1	1	0	.143	.143	0
1992	Albuquerque	.301	82	319	48	96	10	4	2	28	6	3	1	37	2	47	27	10	3	.376	.372	1
	Los Angeles	.233	57	73	15	17	1	1	0	3	0	0	0	6	0	10	7	3	0	.274	.291	0
1993	Los Angeles	.294	30	17	6	5	1	0	0	1	0	0	0	1	0	4	1	2	1	.353	.333	0
	Albuquerque	.260	85	289	48	75	5	5	1	28	5	4	2	30	2	51	21	6	1	.322	.329	2
1994	KANSAS CITY	.000	2	2	0	0	0	0	0	0	0	0	0	0	0	1	0	0	0	.000	.000	0
	Omaha	.308	113	429	67	132	17	7	2	34	5	3	4	23	0	60	50	20	1	.394	.346	2
1995	KANSAS CITY	.288	133	480	72	138	16	3	4	28	14	0	5	38	0	72	50	18	7	.358	.346	3
1996	KANSAS CITY	.282	143	524	80	148	14	4	1	35	21	1	2	39	0	79	66	22	3	.330	.334	5
1997	KANSAS CITY	.272	97	367	51	100	13	4	2	22	11	1	2	19	0	51	34	10	5	.346	.311	1
	TEXAS	.237	53	207	39	49	13	2	0	17	0	2	1	25	1	37	16	6	2	.319	.319	2
1998	TEXAS	.290	154	520	102	151	13	3	2	33	10	3	2	73	0	90	38	20	2	.338	.378	3
1999	TEXAS	.259	109	405	63	105	12	6	3	33	7	3	0	40	0	61	39	11	7	.341	.324	3
	Charlotte	.364	3	11	2	4	1	0	0	0	0	0	0	1	0	4	0	0	0	.455	.417	0
2000	COLORADO	.271	91	317	65	86	8	8	5	47	5	4	1	50	2	76	39	7	3	.394	.368	3
	LOS ANGELES	.251	56	211	29	53	3	1	1	11	0	0	0	18	0	41	16	3	4	.289	.310	0
2001	LOS ANGELES	.231	105	286	51	66	8	5	4	22	1	2	0	23	0	58	22	8	3	.336	.286	1
	Wilmington	.400	2	5	2	2	0	1	0	1	0	1	0	1	0	0	0	0	0	.800	.429	0
2002	Fresno	.226	17	62	11	14	3	1	0	7	1	0	0	8	0	8	3	2	1	.306	.314	0
	SAN FRANCISCO	.260	78	154	23	40	5	2	1	17	3	0	0	14	0	25	16	2	3	.338	.321	1
2003	CHICAGO	.287	87	171	26	49	10	0	1	12	1	1	0	11	0	33	19	5	3	.363	.328	0
2004	CHICAGO	.200	77	105	11	21	8	0	0	3	0	1	0	8	0	22	5	0	1	.276	.254	0
	eague Totals	.286	631	2426	417	694	88	31	8	217	37	19	12	236	7	377	291	84	17	.358	.350	12
Major L	eague Totals	.268	1288	3846	636	1029	125	39	24	284	73	18	13	365	3	660	369	118	44	.339	.332	22

¹⁻Selected by Los Angeles in 1st round (22nd player chosen) of the 1989 draft...Signed by Deni Pacini.

⁸⁻Signed by the Tampa Bay Devil Rays as a free agent on Feb. 8, 2005.



²⁻Claimed off waivers by Kansas City January 6, 1994. 3-Traded to Texas for IF Dean Palmer on July 26, 1997.

⁴⁻Signed by the Colorado Rockies as a free agent on Dec. 9, 1999.

⁵⁻Traded to Los Angeles for OF Todd Hollandsworth, OF Kevin Gibbs and P Randey Dorame on July 31, 2000.

⁶⁻Signed by the San Francisco Giants as a free agent on April 17, 2002.

⁷⁻Signed by the Chicago Cubs as a free agent on Jan. 16, 2003.



Mark Left-Hande@itcher

Guthrie

Mark Andrew Guthrie **Born:** 9-22-65

Bats:R Throws: L Birthplace: Buffalo, NY

HT: 6'4"

ResidenceSarasota, FL

Acquired: Signed as a free agent on January 19, 2005

Tenure: 14 years, 32 days Signing Scout: Marty Esposito 34

WT: 215

Career Highlights

- Has made 765 appearances in 15 major league seasons, 9th most among active pitchers and 3rd among active lefthanders behind John Franco and Mike Stanton...has worked in 50 or more games 11 seasons and 60 plus 6 times...pitched in a career-high 76 games in 2000 between Cubs (19), Devil Rays (34) and Blue Jays (23)...all but 43 outings in his career have been out of the bullpen.
- ■Did not pitch in **2004**...was released late in spring training (March 30) by the Pittsburgh Pirates...last pitched in **2003** with the Cubs...made three appearances with the Cubs in the postseason allowing 3 hits and 3 runs in 1.2

MostAppearances Active Pitchers

	Accide i lecitei 5	
1.	John Franco	.1,088
2.	Mike Jackson	.1,005
3.	Mike Stanton	968
4.	lose Mesa	832
5.	Roberto Hernandez	825
6.	Mike Timlin	812
7.	Steve Reed	803
8.	Paul Quantrill	791
9.	Mark Guthrie	765
10.	Todd Jones	744
	•	

- innings...suffered the 9-8 loss in Game One of the NLCS vs. Florida at Wrigley Field, charged with the 11th inning winning run... Last regular season appearance was Sep 28, 2003 vs. Pittsburgh (1,0-IP, 1-BB)...made 65 appearances for the Cubs that season, pitching less than 1.0 inning on 43 occasions...allowed just 14 of 50 inherited runners to score.
- Has pitched in the postseason five times, winning a World Series Ring with Minnesota in 1991...in addition to reaching the LCS with Cubs in '03, he also participated in the Division Series with Los Angeles in 1995 and '96 and with Oakland in 2001.
- Made his major league debut with Minnesota on July 25, 1989 vs. Baltimore (1.2-IP)...first start
 was July 29, 1989 at Detroit (6.1-IP, 2-ER)...earned first win on Aug. 27, 1989 vs. Seattle (6.1-IP,
 3-ER)...first save on July 20, 1991 at Boston...last save was May 16, 2002 at San Diego for the
 Mets.
- In 2002 for the Mets produced a club-record 33-game scoreless streak (covering 27.0 innings) from May 25-Aug. 3...allowed just 14 hits over that span.

Personal/Misc

Wife's name is Andrea...two sons: Kevin (6/14/93) and Dalton (12/23/95)...is a 1993 graduate
of Venice (FL) High School...attended Louisiana State University and majored in journalism...was named All-SEC in 1986 and the conference's All-Academic team in 1987...pitched for
Team USA in 1985.

YR	CLUB	W - L	ERA	G	GS	CG	SHO	SV	IP	Н	R	ER	HR	НВ	ВВ	IB	so	WP	BK
1987	Visalia	2 - 1	4.50	4	1	0	0	0	12.0	10	7	6	0	0	5	1	9	2	0
1988	Visalia	12 - 9	3.31	25	25	4	1	0	171.1	169	81	63	6	3	86	1	182	14	7
1989	Orlando	8 - 3	1.97	14	14	0	0	0	96.0	75	32	21	4	2	38	0	103	3	6
	Portland	3 - 4	3.65	7	7	1	0	0	44.1	45	21	18	4	0	16	0	35	2	0
	MINNESOTA	2 - 4	4.55	13	8	0	0	0	57.1	66	32	29	7	1	21	1	38	1	0
1990	Portland	1 - 3	2.98	9	8	1	0	0	42.1	47	19	14	1	2	12	0	39	0	1
	MINNESOTA	7 - 9	3.79	24	21	3	1	0	144.2	154	65	61	8	1	39	3	101	9	0
1991	MINNESOTA	7 - 5	4.32	41	12	0	0	2	98.0	116	52	47	1	1	41	2	72	7	0
1992	MINNESOTA	2 - 3	2.88	54	0	0	0	5	75.0	59	27	24	7	0	23	7	76	2	0
1993	MINNESOTA	2 - 1	4.71	22	0	0	0	0	21.0	20	11	11	2	0	16	2	15	1	3
1994	MINNESOTA	4 - 2	6.14	50	2	0	0	1	51.1	65	43	35	8	2	18	2	38	7	0
1995	MINNESOTA	5 - 3	4.46	36	0	0	0	0	42.1	47	22	21	5	1	16	3	48	3	1
	LOS ANGELES	0 - 2	3.66	24	0	0	0	0	19.2	19	11	8	1	1	9	2	19	2	0
1996	LOS ANGELES	2 - 3	2.22	66	0	0	0	1	73.0	65	21	18	3	1	22	2	56	1	0
1997	LOS ANGELES	1 - 4	5.32	62	0	0	0	1	69.1	71	44	41	12	0	30	6	42	2	1
1998	LOS ANGELES	2 - 1	3.50	53	0	0	0	0	54.0	56	26	21	3	2	24	1	45	2	0
1999	BOSTON	1 - 1	5.83	46	0	0	0	2	46.1	50	32	30	9	2	20	3	36	2	0
	Pawtucket	0 - 0	0.00	1	1	0	0	0	1.0	0	0	0	0	0	0	0	1	0	0
	CHICAGO-NL	0 - 2	3.65	11	0	0	0	0	12.1	7	6	5	1	0	4	2	9	1	0
2000	CHICAGO-NL	2 - 3	4.82	19	0	0	0	0	18.2	17	11	10	1	1	10	4	17	4	0
	TAMPA BAY	1 - 1	4.50	34	0	0	0	0	32.0	33	18	16	4	0	18	5	26	7	0
	TORONTO	0 - 2	4.79	23	0	0	0	0	20.2	20	12	11	3	1	9	0	20	2	0
2001	OAKLAND	6 - 2	4.47	54	0	0	0	1	52.1	49	29	26	7	4	20	1	52	3	0
2002	NEW YORK-NL	5 - 3	2.44	68	0	0	0	1	48.0	35	13	13	3	1	19	3	44	4	0
2003	CHICAGO-NL	2 - 3	2.74	65	0	0	0	0	42.2	40	14	13	6	3	22	4	24	3	0
2004								-	Did Not F	Pitch									
Minor	League Totals	26 - 20	2.99	60	56	6	1	0	367.0	346	160	122	15	7	157	3	369	21	14
Ameri	can League Totals	37 - 33	4.37	397	43	3	1	11	641.0	679	343	311	71	13	241	29	522	44	4
Nation	nal League Totals	14 - 21	3.44	368	0	0	0	3	337.2	310	146	129	30	9	140	24	256	19	1
Rays 1	Totals	1 - 1	4.50	34	0	0	0	0	32.0	33	18	16	4	0	18	5	26	7	0
Major	League Totals	54 - 54	4.05	765	43	3	1	14	978.2	989	489	440	101	22	381	53	778	63	5

¹⁻Selected by the Minnesota Twins in the 7th round of the 1987 June Draft...signed by Marty Esposito.

HOW TO FIGURE BASEBALLSTATISTICS

Earned RunAverage – (ERx9)/IPEarned runs multiplied by 9, then divided by innings pitched (0.1 innings = .333, 0.2 innings = .667).

BattingAverage - H/ABHits divided by at-bats.

Slugging Percentage – TB/AB:Total number of bases divided by at-bats (single = 1 base, double = 2 bases, triple = 3 bases, home run = 4 bases).

Fielding Averge – **(PO+A)/(PO+A+E)**Putouts plus assists divided by total chances (putouts plus assists plus errors).

On-BasePercentage – (H+BB+HBP)/(AB+BB+HBP+SF)tcs plus walks plus hit-by-pitch divided by at-bats plus walks plus hit-by-pitch plus sacrifice flies.

Win-LossPercentage: Number of games won divided by total games played.

Magic Numbers: Compute the number of games remaining, add one, then subtract the number of games ahead in the loss column of the standings of the closest opponent.



²⁻Acquired by the Los Angeles Dodgers from Minnesota on July 31, 1995 along with P Kevin Tapani in exchange for INF Ron Coomer, P Greg Hansell, P Jose Parra and a player to be named (acquired OF Chris Latham on Oct. 30, 1995).

³⁻Signed by the Boston Red Sox as a free agent on Dec. 19, 1998.

⁴⁻Acquired by the Chicago Cubs from Boston on Aug. 31, 1999 along wit ha player to be named in exchange for P Rod Beck (Cubs acquired INF Cole Liniak on Sep 1, 1999).

⁵⁻Acquired by the Tampa Bay Devil Rays from Chicago in exchange for OF Dave Martinez on May 12, 2000.

⁶⁻Acquired by the Toronto Blue Jays from Tampa Bay along with P Steve Trachsel in exchange for 2B Brent Abernathy and a player to be named on July 30, 2000.

⁷⁻Signed by the Oakland Athletics as a free agent on January 5, 2001.

⁸⁻Acquired by the New York Mets from Oakland along with P Tyler Yates in exchange for OF David Justice.

⁹⁻Signed by the Chicago Cubs as a free agent on January 20, 2003.

¹⁰⁻Signed by the Tampa Bay Devil Rays as a free agent on January 19, 2004.



Shane

Infielder

Halter

Shane David Halter Born: 11-8-69 Bats: R Throws: R

R **HT:** 6'0"

WT: 195

Birthplace:La Plata, MD Residence:Overland Park, KS

Acquired: Signed by the Devil Rays as a free agent, Jan. 20, 2005

Tenure: 6 years, 16 days Signing Scout: Terry Wetzel 18

X-Ray Report

On Oct. I, 2000, Shane became the fourth player in Major League history to play all nine positions in a single game...Became first position player to pitch for Tigers since Mark Koenig on Sept. 22, 1931...Has made two appearances as pitcher; July 17, 1998 vs. Seattle (I IP, I H) while with Kansas City and Oct. I, 2000 vs. Minnesota (0 IP, I BB) with Detroit...Has played at least 50 games at five positions throughout his career (1B, 2B, 3B, SS, OF).

2004 Season

- Appeared in 46 games with Anaheim batting .202 (23-for-114) with 5 doubles, 4 home runs and 13 RBI...Made 29 starts, 22 at third base.
- Posted his first HR as an Angel, May 8 vs.Tampa Bay (Trever Miller)...Was a pinch-hit grand slam highlighting a 5-run 7th inning ...Was the fifth Angel in club history to accomplish the feat, first since Mark Ryal (Sept. 10, 1987 vs.Texas)
- Landed on the disabled list June 14 with a dislocated second joint on his left ring finger...Made
 5 rehab starts with Rancho Cucamonga (A) and was activated from the DL July 6...Was designated for assignment July 21 and outrighted to Triple-A Salt Lake, July 23.
- Batted .275 (36-131) with seven doubles, one triple, six home runs and 18 RBI in 35 games with the Stingers before his contract was selected from Salt Lake, Sept. I.
- Signed one-year free agent contract with Angels, Jan. 14 after spending the previous four seasons with Detroit.

- Spent his fourth full major league season with the Detroit Tigers in **2003**, batting .217 (78-360) with five doubles, two triples, 12 home runs and 30 RBI in 114 games
- Equaled career-high in home runs (12) and appeared in over 100 games for fourth consecutive season
- Five of his 12 home runs either tied game or gave Tigers lead, including a pair of walk-off solo home runs, both in 11th inning (Sept. 3 vs. Cleveland, off Jose Santiago & Sept. 25 vs. Minnesota, off Brad Thomas).
- Tallied second inside-the-park home run of career, May 6 at Baltimore... Marked just the second inside-the-park home run at Camden Yards and first since 1993.
- Committed first error of season, May 17 vs. Seattle...Had gone 180 innings and 98 total chances without an error to begin the season.
- Hit .365 (19-52) with 3 doubles, I triple and I home run when putting the first pitch in play.
- In **2002**, opened season as the starting shortstop and made his first Opening Day start for Tigers.

- Batted .239 with 10 home runs and 39 RBI and ranked third on team with 122 games played.
- Started Tigers first 38 games, all at shortstop, prior to sitting May 17-18 versus Texas.
- Drove in game-winning run, June 3 versus Boston, with double in 10th inning...Entered game in eighth as pinch-runner for Randall Simon.
- Reached base in all five plate appearances, July 4 at Chicago, with two hits and career-high three walks
- Tripled on Aug. 10 versus Baltimore in 500th game of career... Tied for sixth in AL with six triples.
- Posted .424 batting average (25-59) when putting first pitch in play eighth-best among AL players.
- Best season as major leaguer game in 2001, establishing career-best numbers in batting average (.284), games (136), hits (128), doubles (32), triples (7), home runs (12) and RBI (65)...Led Tigers in doubles and tied for second in AL in triples.
- Earned Tigers Player of the Month honors for June, batting .338 (27-80) with six doubles, three triples, three home runs and 12 RBI.
- Belted first career grand slam, Aug. 8 at Texas, off Brandon Villafuerte...Drove in career-high five runs that game, all five coming in ninth inning as he first notched an RBI double and followed with grand slam in next at-bat that inning.
- Legged out inside-the-park home run, August 10 at Kansas City.
- Tied for team lead with 16 multi-RBI games.
- Hit .314 (37-118) with 10 doubles, four home runs and 51 RBI with runners in scoring position and AL-best .714 (5-7) in bases-loaded situations
- In **2000**, made 60 starts for Tigers, including 18 at first base, 28 at third base, one at second base, eight at shortstop, one in left, three in center and one in right.
- Became only fourth player in Major League history to play all nine positions in single game, October I against Minnesota...Texas' Scott Sheldon also accomplished feat, September 6, 2000, in addition to Cesar Tovar of the Twins on September 22, 1968 and Bert Campaneris of the A's on September 8, 1965...Started at first base before moving to third in second inning...Went to right field in third, center in fourth, left field in fifth, played at short in sixth, caught in seventh, and took mound to pitch in eighth, becoming the first position player to pitch for Tigers since Mark Koenig did so, Sept. 22, 1931...After walking Matt LeCroy (only batter he faced), moved to second base to complete nine-position feat...Also scored game-winning run to cap Tigers 12-11 victory, wrapping up three-game sweep of Twins.
- Was acquired by New York Mets from Kansas City Royals, March 22, **1999** in exchange for minor league outfielder Jonathan Guzman...Had contract purchased from Triple A Norfolk of International League, September 3...Appeared in seven games for Mets (five as a pinch-runner) with no plate appearances.
- With Triple-A Norfolk, led International League with 17 sacrifices (tied second among all minor leaguers) and 17 caught stealings ... Tied for sixth among all AAA shortstops with .274 batting average.
- Appeared in 86 games with Kansas City in **■998** while batting .221 (45-204).
- Became sixth position player in Kansas City's history to make pitching appearance, July 17 at Seattle...Worked one scoreless inning in 18-5 loss, surrendering one hit.
- Made his major league debut with Kansas City Royals in 1997.
- Had contract purchased on April 6 when Jose Offerman went on disabled list...Made major league debut that night at Minnesota...Singled off Randy Myers in bottom of 11th for his first major league hit April 9.
- Started against Randy Johnson in Seattle on July 18 and responded with first-inning home run, his first in majors.

■MINOR LEAGUE HIGHLIGHTS - Was loaned to Florida Marlins Triple-A affiliate in Charlotte, April 11-May 7, 1996...Returned to Omaha in May for remainder of season, hitting .258 in 93 games...Spent first full season at Triple-A level with Omaha in 1995 and appeared in 124 games, batting .230 with career-high eight home runs...Led all minor leaguers with 19 sacrifice bunts...In 1994, played in career-high 129 games at Double-A Memphis...Had career-high 23 doubles...Split the 1993 season between Single-A Wilmington and Memphis...Voted Carolina League's best defensive shortstop by league managers in Baseball America's "Tools of the Trade" survey...Scored an organization-high 94 runs...In 1992, saw action at Single-A Baseball City and Single-A Appleton...Led all Midwest League shortstops with 64 double plays...Played in Midwest League's All-Star game...Was selected by the Kansas City Royals in the 5th round of the 1991 June Draft and began his pro career at single-A Eugene.

Personal/Misc

- Attended University of Texas where he was named All-Southwest Conference in 1992...Batted .333 (72/213) with 43 runs, eight doubles, eight triples, two home runs, 42 RBI and nine stolen bases in 65 games...Graduated from Seminole (OK) Junior College in 1990.
- Lettered in baseball, basketball, football, track and golf at Hooks (TX) High, graduating in 1988.

Year	Club	AVG	G	AB	R	Н	2B	3B	HR	RBI	SH	SF	НВ	ВВ	IBB	SO	SB	CS	GDP	SLG	OBP	Ε
1991	Eugene	.233	64	236	41	55	9	1	1	18	2	1	3	49	0	60	12	6	3	.292	.370	21
1992	Appleton	.265	80	313	50	83	22	3	3	33	5	3	1	41	1	54	21	6	4	.383	.349	16
	Baseball City	.239	44	117	11	28	1	0	1	14	5	4	0	24	0	31	5	5	4	.274	.359	6
1993	Wilmington	.299	54	211	44	63	8	5	5	32	12	4	2	27	2	55	5	4	3	.455	.377	15
	Memphis	.258	81	306	50	79	7	0	4	20	10	3	2	30	1	74	4	7	3	.320	.326	16
1994	Memphis	.225	129	494	61	111	23	1	6	35	15	6	3	39	0	102	10	14	10	.312	.282	29
1995	Omaha	.230	124	392	42	90	19	3	8	39	19	1	0	40	0	97	2	3	6	.355	.300	19
1996	Omaha	.258	93	299	43	77	24	0	3	33	8	1	2	31	0	49	7	2	6	.368	.330	13
	Charlotte	.293	16	41	3	12	1	0	0	4	0	2	0	2	0	8	0	0	0	.317	.311	1
1997	Omaha	.265	14	49	10	13	1	1	2	9	0	2	1	6	0	10	0	0	1	.449	.345	2
	KANSAS CITY	.276	74	123	16	34	5	1	2	10	4	0	2	10	0	28	4	3	1	.382	.341	1
1998	KANSAS CITY	.221	86	204	17	45	12	0	2	13	7	2	1	12	0	38	2	5	3	.309	.265	10
	Omaha	.309	22	97	15	30	6	1	1	13	4	0	0	6	1	15	4	1	2	.423	.350	3
1999	Norfolk	.274	127	474	77	130	22	3	6	35	17	3	0	60	0	90	19	18	10	.371	.354	20
	NEW YORK(NL)	.000	7	0	0	0	0	0	0	0	0	0	0	0	0	0	0	0	0	0	0	0
2000	DETROIT	.261	105	238	26	62	12	2	3	27	10	2	1	14	0	49	5	2	5	.366	.302	8
2001	DETROT	.284	136	450	53	128	32	7	12	65	7	6	7	37	2	100	3	3	14	.467	.344	26
2002	DETROIT	.239	122	410	46	98	22	6	10	39	1	4	4	39	1	92	0	4	12	.395	.309	21
2003	DETROIT	.217	114	360	33	78	5	2	12	30	3	3	0	27	0	77	2	3	11	.342	.269	9
2004	ANAHEIM	.202	46	114	10	23	5	0	4	13	0	0	0	7	0	30	1	1	3	.351	.248	10
	Rancho Cucamonga	.211	5	19	4	4	1	0	0	1	0	0	1	2	0	4	2	0	1	.263	.318	0
	Salt Lake	.275	35	131	18	36	7	1	6	18	0	0	0	15	0	21	2	3	5	.481	.349	0
Minor I	League Totals	.255	888	3179	469	811	151	19	46	304	97	30	15	372	5	670	93	69	58	.358	.333	161
Americ	an League Totals	.246	683	1899	201	468	93	18	45	197	32	17	15	146	3	414	17	21	49	.385	.303	85
Nationa	al League Totals	.000	7	0	0	0	0	0	0	0	0	0	0	0	0	0	0	0	0	0	0	0
Major L	League Totals	.246	690	1899	201	468	93	18	45	197	32	17	15	146	3	414	17	21	49	.385	.303	85

¹⁻Selected by Royals in fifth round of 1991 draft, signed June 4, 1991...Signed by Terry Wetzel.

PLAYERS INVITEDTO SPRINGTRAINING

 1998: 73 players
 2002: 69 players

 1999: 76 players
 2003: 73 players

 2000: 69 players
 2004: 63 players

 2001: 69 players
 2005: 64 Players

²⁻Loaned by Royals to Marlins, April 11-May 7, 1996.

³⁻Traded by Royals to Mets for OF Jonathan Guzman, March 22, 1999.

⁴⁻Claimed on Waivers by Tigers from Mets, March 13, 2000.

⁵⁻Signed by the Anaheim Angels as a free agent on Jan. 14, 2004.

⁶⁻Signed by the Tampa Bay Devil Rays as a free agent on Jan. 20, 2005.



jimmy Right-Hande⊕itcher

Haynes Immy Wayne Haynes

Born: 9-5-72 Bats: R Throws: R

HT: 6'4" **WT:** 220

Birthplace:LaGrange, GA ResidenceŁaGrange, GA

Acquired: Signed by the Devil Rays as a free agent Dec. 14, 2004

Tenure: 7 years, 102 days Signing Scout: Lamar North **50**

Career

Jimmy averaged 31 starts a season over a five-year span from 1998-2002.

2004 Season

- Was released by the Reds on May 10 after going 0-3 with a 9.60 ERA in five games (four starts)...signed with the Tigers organization on May 15 and went 0-1, 8.78 ERA in five games (3 starts) with AAA Toledo before being released on June 20.
- Made his season debut on April 11 vs. Pittsburgh, his 200th career start...lost 4-3 (4.1-IP, 8-H, 4-ER, 2-BB, 2-K).
- April 30 at Houston made his first relief appearance since Sep 29, 2001, snapping a string of 56
 consecutive starts.
- Last start was May 4 vs. Milwaukee and suffered the 6-2 defeat (3-IP, 5-H, 6-R, 5-ER, 2-BB, 2-K)...
 allowed a grand slam to Lyle Overbay.
- Last win was July 12, 2003 at Milwaukee, 5-1 (7.0-IP, 4-H, I-R/ER, I-BB, 2-SO)...last AL win was July 18, 1999 vs. Colorado while with Oakland, 3-2 (6.I-IP, 5-H, 2-R/ER, 4-BB, 7-SO).
- His complete game ratio (2CG, 203 starts) is the lowest in major league history among pitchers who have started at least 150 games.

Highlights

- Reds 2003 Opening Day starter didn't pitch after Aug. 3 because of a bulging disc in his lower back...was on the disabled list twice with the injury (April 18-May 26, Aug. 4-end of season).
- Lost his first 4 starts of the season (0-4, 12.74) before he went on the DL the first time...became
 the first Reds pitcher to lose his first 4 starts of a season since RHP Joey Jay lost his first 5 starts
 in 1963.
- In 14 starts from May 27-Aug. 3 went 2-8, 4.81 with 1 CG before he returned to the DL a second time...when disabled had become the first Reds pitcher to begin a season 2-12 since Ewell Blackwell in 1952.
- In his 18 starts the Reds went 4-14...lost his first 5 decisions over 7 starts before his first victory, a complete-game 3-hitter in a 15-1 win vs the Phillies...the game was interrupted in the sixth inning by bench-clearing incident that began after Carlos Silva threw behind Adam Dunn...Silva, Dunn, Sean Casey, Jose Mesa and Phillies manager Larry Bowa were ejected...was his only complete game of the season and the second of his career.
- In his first career Opening Day start suffered the 10-1 loss vs Pit in the first regular-season game at new Great American Ball Park...in that start allowed 3 homers, all in the second inning (Sanders 2-run, Lofton 3-run, Kendall solo).
- Was disabled following a 16-3 loss at Chi on April 17 in which he allowed a career-high 10 runs.

HAYNES continued

- ■In his first season within Cincinnati in 2002 led the pitching staff in wins (15), starts (34), innings pitched (196.2) and strikeouts (126)... won the Johnny Vander Meer Award as the Reds' Most Outstanding Pitcher.
- His 34 starts were a career high and the most by a Reds pitcher since RHP Brett Tomko made 34 starts in 1998...his 15 victories were a career high and the most by a Reds pitcher since RHP Pete Harnisch went 16-10 in 1999.
- In his last 25 starts of the season went 12-5, 3.74, including a career-high 5-game winning streak from June 26-Aug. 3.
- Finished the first half with a 10-6 record to become the first Reds pitcher to earn 10 victories prior to the All-Star break since LHPTom Browning went 10-5 in 1991 and the first righthander to do it since Jack Armstrong went 11-3 in 1990...made 17 quality starts.
- Entered his last start with a season-low ERA of 3.99 but in the season finale, on Sep 29 at Mtl, allowed 5er in 5ip to raise ERA to season-ending 4.12.
- In the first inning on May 4 at SF allowed a solo HR to Bonds, his 576th career homer and 400th as a Giant.
- As a hitter led the pitching staff with 5 runs scored, 10 hits, 12 total bases and 6rbi and led all
 Reds batters with 10 sac bunts...on July 1 vs Hou had a career-high 3 hits, the first Reds pitcher
 with 3 hits in a game since Ron Villone on Sep 29, 2000 at StL...on Aug. 29 vs StL had 2 hits
 and a career-high 3rbi, the first Reds pitcher with 3rbi in a game since Mike Remlinger on Aug.
 15, 1997 at LA.
- In 2001 established Brewers National League records for losses (17) and consecutive scoreless innings pitched (23.1)...along with Pit's Jimmy Anderson ranked T2nd in the NL in losses (SD's Bobby Jones, 19)...tied the Brewers' National League record for decisions with 25...suffered his 17th loss in his final start, on Oct. 4 at StL.
- From Aug. 24-Sep 25 was on the 15-day disabled list with a strained left oblique muscle.
- ■In 2000 in established Brewers' NL records for innings pitched (199.1), runs allowed (128), earned runs allowed (118) and walks (100)...tied franchise NL marks with 12 victories and 33 starts...among National League pitching leaders ranked sixth in hits allowed (228), fifth in walks and T5th in runs allowed...with a career-high 13 losses ranked T8th in the NL...induced 29 double plays, third-most in the league.
- Led the Athletics in losses in **1999** and for the second consecutive season led the staff in walks allowed (80)...finished the season with a 5-game losing streak...began the season I-4, 5.34 to become the first A's pitcher to lose 4 decisions in April since Larry Sorensen went I-4 in April of 1984...his relief appearance on June 5 at SF snapped a string of 57 consecutive starts.
- ■Spent the entire **1998** season in Oak's starting rotation...established career highs with 33 starts and 134 strikeouts...led the staff with 229 hits allowed, which ranked ninth in the American league, and 88 walks allowed, which ranked T6th...also ranked among AL pitching leaders in doubles allowed (53, 2nd), wild pitches (6, T6th), runs allowed (124, T9th) and pickoffs (4, T10th).
- May 18 at CWS threw a 6-hitter for his first career complete game and shutout in a 14-0 victory...as a batter on June 25 vs SF drew the first walk by an Athletics pitcher since Ken Holtzman received a base on balls on Sep 24, 1973 vs Min.
- ■Began the **1997** season with the Orioles' Class AAA affiliate in Rochester before he was traded to Oak on June 27...at the time of the trade led the International League with 113 strike-outs...made 5 starts at Class AAA Edmonton before he was promoted to the Athletics on July 27...finished the season in Oak's starting rotation...his 4.42era was the lowest among all Athletics starters.
- Spent most of the **1996** season with the Orioles and went 3-6, 8.29 in 11 starts and 15 relief apps...also made 5 starts at Class AAA Rochester...began the season in the Orioles' starting rotation and lost his first 3 starts...earned his first victory on April 29 vs Tex, in relief...in the 12-8 victory on May 28 at Sea earned his first Major League save...was optioned to Rochester on

- July 31 and returned to Bal on Aug. 28...that night against the Mariners allowed 5 runs on 7 hits in 3.1-IP...made 2 more relief apps for the Orioles before he was sent to the instructional league.
- ■At Class AAA Rochester in **1995** led the International League with 140 strikeouts and tied for the IL lead with 12 victories...ranked fifth in the IL with a 3.29era and 167ip...was promoted to Bal following the International League playoffs...made his Major League debut on Sep 13 vs Bos and suffered the 2-0 loss (7ip, 3h, 1r)...earned his first ML victory in his second start, on Sep 18 at Det...his 11 strikeouts in that game remain his career high.
- ■At Class AA Bowie in **1994** led the Eastern League with 177 strikeouts and ranked second with a 2.90era...was selected to pitch in the Double-A All-Star Game but was promoted to Class AAA Rochester on June 27...on Sep I at Harrisburg had I6 strikeouts...received the Palmer Prize as the Orioles' top minor league pitcher...Was a Carollina League All-Star in **1993** at Class A Frederick...ranked third in the Carolina League in strikeouts (174), seventh in ERA (3.03) and T4th in victories (12)...in 10 starts from June 28-Aug. 18 went 8-0, 2.11...At Class A Kane County in **1992** ranked seventh in the Midwest League with a 2.56era...Ranked fourth in the Gulf Coast League in **1991** with a 1.60era and ranked T2nd with 67 strikeouts.

Personal/Misc

 Graduated from Troup (GA) High School, where he played baseball and basketball...established the Troup career strikeout record...in 1989 played in the Dixie Youth World Series.

YR	CLUB	W - L	ERA	G	GS	CG	SHO	sv	IP	Н	R	ER	HR	НВ	ВВ	IB	SO	WP	BK
1991	GCL-Orioles	3 - 2	1.60	14	8	1	0	2	62.0	44	27	11	0	0	21	0	67	7	1
1992	Kane County	7 - 11	2.56	24	24	4	0	0	144.0	131	66	41	2	4	45	0	141	12	7
1993	Frederick	12 - 8	3.03	27	27	2	1	0	172.1	139	73	58	13	1	61	1	174	20	4
1994	Bowie	13 - 8	2.90	25	25	5	1	0	173.2	154	67	56	16	3	46	1	177	8	3
	Rochester	1 - 0	6.75	3	3	0	0	0	13.1	20	12	10	3	1	6	0	14	0	0
1995	Rochester	12 - 8	3.29	26	25	3	1	0	167.0	162	77	61	16	0	49	0	140	6	1
	BALTIMORE	2 - 1	2.25	4	3	0	0	0	24.0	11	6	6	2	0	12	1	22	0	0
1996	BALTIMORE	3 - 6	8.29	26	11	0	0	1	89.0	122	84	82	14	2	58	1	65	5	0
	Rochester	1 - 1	5.65	5	5	0	0	0	28.2	31	19	18	5	0	18	0	24	2	1
1997	Rochester	5 - 4	3.44	16	16	2	1	0	102.0	89	49	39	9	1	55	0	113	8	1
	Edmonton	0 - 2	4.85	5	5	0	0	0	29.2	36	22	16	4	1	11	0	24	4	0
	OAKLAND	3 - 6	4.42	13	13	0	0	0	73.1	74	38	36	7	2	40	1	65	4	1
1998	OAKLAND	11 - 9	5.09	33	33	1	1	0	194.1	229	124	110	25	5	88	4	134	11	0
1999	OAKLAND	7 - 12	6.34	30	25	0	0	0	142.0	158	112	100	21	2	80	3	93	7	2
2000	MILWAUKEE	12 - 13	5.33	33	33	0	0	0	199.1	228	128	118	21	7	100	7	88	7	0
2001	MILWAUKEE	8 - 17	4.85	31	29	0	0	0	172.2	182	98	93	20	4	78	17	112	8	0
2002	CINCINNATI	15 - 10	4.12	34	34	0	0	0	196.2	210	97	90	21	3	81	4	126	6	0
2003	CINCINNATI	2 - 12	6.30	18	18	1	0	0	94.1	118	74	66	14	3	57	3	49	2	0
	Louisville	1 - 1	2.53	2	2	0	0	0	10.2	10	4	3	1	0	3	0	7	0	0
	Dayton	1 - 0	0.00	1	1	0	0	0	7.0	2	1	0	0	0	2	0	6	0	0
2004	CINCINNATI	0 - 3	9.60	5	4	0	0	0	15.0	26	17	16	3	2	7	0	8	1	0
	Toledo	0 - 1	8.78	5	3	0	0	0	13.1	19	13	13	0	0	6	0	9	0	0
Minor	League Totals	56 - 46	3.18	153	144	17	4	2	923.2	837	430	326	69	11	323	2	896	67	18
Ameri	can League Totals	26 - 34	5.76	106	85	1	1	1	522.2	594	364	334	69	11	278	10	379	27	3
Nation	al League Totals	37 - 55	5.08	121	118	1	0	0	678.0	764	414	383	79	19	323	31	383	24	0
Major	League Totals	63 - 89	5.37	227	203	2	1	1	1200.2	1358	778	717	148	30	601	41	762	51	3

¹⁻Was selected by the Orioles in the seventh round of the June 1991 free-agent draft...Signed by Lamar North.



²⁻Was acquired by the Athletics, along with a player to be named (Mark Seaver), in exchange for Geronimo Berroa, June 27, 1997.

³⁻Was acquired by the Brewers, along with Jamey Wright and Henry Blanco, from the Rockies in exchange for Jeff Cirillo and Scott Karl as part of a 9-player, 4-team trade, December 13, 1999.

⁴⁻Was signed by the Reds as a minor league free agent, January 11, 2002.

⁵⁻Signed by the Tampa Bay Devil Rays as a free agent on Dec. 14, 2004.



Damon

Outfielder

Hollins

Damon Jamall Hollins Born: 6-12-74 Bats: R Throws: L

HT: 5'11"

WT: 180

Birthplace:Fairfield, CA ResidenceFairfield, CA

Acquired: Signed as a free agent December 14, 2004

Tenure: 78 days

Signing Scout: David Wilder

63

2004 Season

- Returned to AAA Richmond (Braves) for a 7th season where he spent the bulk of the campaign...was promoted to Atlanta on April 28 when Eli Marrero was DL'd...appeared in 7 games, batting .364 with 5 RBI...was designated for assignment on May 8 when Chipper Jones was reinstated from the DL...started 4 games in left field, I in right field...had a career-high 3 RBI May 4 vs. SD.
- Finished at .301 for Richmond, this after hitting .208 (21-101) through the season's first two months...then batted at a .374 clip the rest of the way (86-230).
- Reached 20 home runs for the 3rd time in his 13-year professional career.
- Played 90 games in right field, 10 in center and one in left...Led league outfielders with 7 double plays.

Career Highlights

■ Placed on the disabled list July 8, **2003** with torn ligaments in his left thumb and missed the remainder of the season...was leading AAA Richmond in doubles (23), home runs (11) and RBI (45) at the time of the injury...led the R-Braves with 34 doubles in 2002, including 15 in June, tops in the International League...opened the 2001 season with AAA Edmonton (Twins)...was acquired by the Braves on July 22 and spent the reminder of the season with Richmond and reached base in 37 of the 43 games with them, including 26 straight from July 27-Aug. 22...spent the **2000** season with AAA Indianapolis (Brewers) helping them to the International League and Triple-A World Series titles...ranked 3rd among IL outfielders in ■ 999 with 14 assists at Indianapolis...opened the ■ 998 season at Richmond but was recalled by Atlanta on April 23 replacing Danny Bautista who was DL'd...recorded his first major league hit, singling off Arizona's Brian Anderson April 24 in his major league debut...optioned back to AAA on May 7...dealt to Los Angeles for INF Jose Pimental on Sep 9...joined the big club and appeared in 5 games for the Dodgers over the remainder of the season...singled home a pair of runs on Sep 19 at San Francisco for his first ML RBI...led Richmond with 20 home runs in 1997...had 2 HR May II at Pawtucket, including a grand slam...missed the majority of the **1996** season after undergoing surgery to repair a dislocated bone in his left wrist...led AA Greenville in HR (18) and RBI (77) in 1995...named Class A Durham's Player of the Year in 1994 and Carolina League All-Star...received Bill Lucas Award as the Atlanta Braves' minor league player who best exemplifies sportsmanship and character...Named rookie Danville's player of the year in **1993**...also named Appalachian League's top prospect by Baseball America...began his professional career with the Gulf Coast League Braves in **1992** after being selected in the 4th round of the June Draft.

Personal/Misc

 Graduated from Vallejo (CA) High School where he played football and baseball and earned All-State honors in baseball.

Year	Club	AVG	G	AB	R	Н	2B	3B	HR	RBI	SH	SF	НВ	ВВ	IBB	SO	SB	CS	GDP	SLG	OBP	Е
1992	GCL-Braves	.229	49	179	35	41	12	1	1	15	2	0	2	30	0	22	15	2	3	.324	.346	1
1993	Danville	.321	62	240	37	77	15	2	7	51	0	3	1	19	0	30	10	2	5	.488	.369	6
1994	Durham	.270	131	485	76	131	28	0	23	88	2	3	4	45	0	115	12	7	9	.470	.335	13
1995	Greenville	.247	129	466	64	115	26	2	18	77	0	6	4	44	6	120	6	6	7	.427	.313	8
1996	Richmond	.199	42	146	16	29	9	0	0	8	1	0	0	16	1	37	2	3	2	.260	.278	3
1997	Richmond	.265	134	498	73	132	31	3	20	63	6	1	3	45	4	84	7	2	18	.460	.329	8
1998	Richmond	.264	119	436	61	115	26	3	13	48	1	4	0	45	2	85	10	2	16	.427	.330	5
	ATLANTA	.167	3	6	0	1	0	0	0	0	0	0	0	0	0	1	0	0	0	.167	.167	0
	LOS ANGELES	.222	5	9	1	2	0	0	0	2	0	0	0	0	0	2	0	1	0	.222	.222	0
1999	Indianapolis	.262	106	328	58	86	19	0	9	43	1	0	1	31	1	44	11	2	13	.402	.328	4
2000	Indianapolis	.286	87	287	33	82	16	3	2	32	0	2	1	21	0	35	5	3	5	.383	.334	0
2001	Edmonton	.276	69	232	29	64	8	2	6	30	2	1	2	22	0	44	3	3	8	.405	.342	5
	Richmond	.263	43	160	27	42	10	2	5	24	0	2	0	14	2	34	2	2	7	.444	.318	2
2002	Richmond	.279	128	498	66	139	34	1	12	59	4	3	1	35	1	77	10	2	13	.424	.326	4
2003	Richmond	.274	91	307	39	84	23	4	11	45	2	2	2	22	0	62	7	2	10	.482	.324	4
2004	Richmond	.301	109	356	50	107	26	2	20	67	2	4	0	24	2	57	5	3	10	.553	.341	7
	ATLANTA	.364	7	22	3	8	2	0	0	5	1	0	0	0	0	4	0	0	0	.455	.364	0
Minor L	eague Totals	.269	1299	4618	664	1244	283	25	147	650	23	31	21	413	19	846	105	41	126	.437	.330	70
Major L	eague Totals	.297	15	37	4	11	2	0	0	7	1	0	0	0	0	7	0	1	0	.351	.297	0

¹⁻Selected by the Atlanta Braves in the 4th round of the 1992 June Draft...signed by David Wilder.

⁷⁻Signed by the Tampa Bay Devil Rays as a free agent on December 14, 2004.



Paul oover

HT: 6'1" WT: 200

Catcher

Paul Chester Hoover Born: 4-14-76

Bats:R Throws: R Birthplace: Columbus, OH

ResidenceSteubenville, OH

Acquired: Signed as a free agent Aug. 14, 2004...Originally selected by the Rays in the 23rd round of the 1997 June Draft Tenure: 65 days

SigningScout: Matt Kinzer

2004 Season

- · Signed with Montreal on Feb. 6 and was assigned to Edmonton (AAA)
- Hit .289 (56-194) with a homer with the Trappers before he was released on Aug. 11.
- Had a season-high 4 hits on May 28 against Sacramento and drove in a season-high 4 runs June 24 at Tuscon.
- Joined the Tampa Bay organization appearing in 16 games with Triple-A Durham (.296, 16-54) to close out the year.

- Appeared in 81 games with Triple-A Albuquerque in 2003.
- · Hit .270 with 22 doubles, numbers he had not achieved since 1998.
- Batted .364 (16-44) in August and collected a season-high 4 RBI Aug. 4 vs. Memphis.
- Hit .354 (28-79) with RIPS and .343 (12-35) with 2 outs in the same situation.
- Opened the 2002 season with Durham on April II coming off the DL after suffering a strained right quadriceps muscle in Spring Training



²⁻Acquired by the Los Angeles Dodgers from Atlanta in exchange for INF Jose Pimental on Sep 9, 1998.

³⁻Signed by the Cincinnati Reds as a free agent on December 15, 1998.

⁴⁻Signed by the Milwaukee Brewers as a free agent on December 1, 1999.

⁵⁻Signed by the Minnesota Twins as a free agent on November 28, 2000.

⁶⁻Acquired by the Atlanta Braves from Minnesota in exchange for future considerations on July 22, 2001.

HOOVER continued

- Made two stints with Tampa Bay hitting .176 (3-17) in 5 games.
- Appeared in 69 games with the Bulls hitting .220 with 5 home runs and 20 RBI.
- Was outrighted on Oct. 14, elected free agency and was signed by the Marlins Nov. 14.
- Selected by Tampa Bay on Aug. 8, **2001** after an injury sidelined John Flaherty.
- Made his major league debut that night with a pinch-hit single off Oakland's Luis Vizcaino.
- Made his lone start Sept. 23 at Toronto and caught a 1-0 shutout...He became the first catcher to catch the winning end of a 1-0 shutout in his first career start since California's John Orton, Aug. 20, 1998 vs. Cleveland and he and starter Joe Kennedy became the first rookie battery mates on the winning end of a 1-0 game since Montreal's Tony Armas Jr. and Brian Schneider did it Sept. 12, 2000.
- · Played at every position except pitcher and centerfield with Durham.
- Spent majority of the **2000** season with AA Orlando.
- Named to the Southern League annual All- Star team as the league's Best Utility Player.
- Played 7 different positions for the O-Rays (3B, LF, C, SS, IB, RF, 2B).
- Led Single-A St. Petersburg in SB (23), 3B (6) and HBP (16) in **1999**.
- Collected 20 RBI in July, more than double any other month.
- Named to the **1998** New York-Penn League All-Star team.
- Tied for 3rd in the league with 26 stolen bases...Touted as one of the league's Top 10 prospects by Baseball America.
- Made his debut with Princeton (R) in 1997.
- He batted .303 with 55 runs scored and 16 doubles in 66 games.

Personal/Misc

- Was originally drafted out of high school by the Houston Astros in the 64th round in 1994.
- Lettered in baseball three year at Kent State University...Majored in physical education at KSU
- Was All-State in baseball and basketball at Stuebenville (OH) HS.

Year	Club	AVG	G	AB	R	Н	2B	3B	HR	RBI	SH	SF	HBP	ВВ	IBB	SO	SB	CS	GDP	SLG	OBP	Е
1997	Princeton	.303	66	251	55	76	16	4	4	37	3	4	6	20	0	37	7	4	3	.446	.363	33
1998	Charleston	.290	40	124	24	36	10	1	3	19	0	0	5	22	1	29	2	1	0	.460	.417	8
	Hudson Valley	.283	73	269	51	76	20	1	4	37	0	6	11	39	3	44	26	3	5	.409	.388	5
1999	St. Pete	.272	118	408	66	111	13	6	8	54	0	4	16	54	3	81	23	7	13	.392	.376	5
2000	Orlando	.250	106	360	54	90	20	4	3	44	1	5	13	67	2	66	9	8	5	.353	.382	18
	Durham	.300	4	10	0	3	0	0	0	0	0	0	1	0	0	5	1	0	0	.300	.364	0
2001	Durham	.215	89	293	37	63	18	4	3	21	8	1	7	11	0	66	5	3	7	.334	.260	6
	TAMPA BAY	.250	3	4	1	1	0	0	0	0	0	0	0	0	0	1	0	0	0	.250	.250	0
2002	Durham	.220	69	227	27	50	12	3	5	20	5	1	3	18	0	67	3	3	2	.366	.285	5
	TAMPA BAY	.176	5	17	1	3	0	0	0	2	0	0	0	0	0	5	0	0	0	.176	.176	0
2003	Albuquerque	.270	81	256	35	69	22	2	5	40	2	1	2	18	1	62	10	3	7	.430	.321	6
2004	Edmonton	.289	69	194	27	56	14	1	1	20	0	2	3	20	0	46	4	0	5	.387	.361	2
	Durham	.296	16	54	9	16	1	0	1	8	0	1	1	4	0	15	0	0	2	.370	.350	0
Minor I	_eague Totals	.264	731	2446	385	646	146	26	37	300	19	25	68	273	10	518	90	32	49	.390	.351	86
Major L	eague Totals	.190	8	21	2	4	0	0	0	2	0	0	0	0	0	6	0	0	0	.190	.190	0

¹⁻Selected by the Tampa Bay Devil Rays in the 23rd round of the 1997 June Draft...Signed by Matt Kinzer.

²⁻Signed by the Florida Marlins as a free agent, Nov. 14, 2002.

³⁻Signed by the Montreal Expos as a free agent, Feb. 6, 2004.

⁴⁻Signed by the Tampa Bay Devil Rays as a free agent, Aug. 14, 2004.



Pete

Catcher

forest

Pierre Luc Laforest Born: 1-17-78

HT: 6'2" Bats:L Throws: R

Birthplace: Hull, PQ, Canada

Residence: Montebello, Quebec, Canada Acquired: Signed as a free agent on May 10, 1997

Tenure: 27 days

Signing Scout: Alex Agostina

WT: 208

X-Ray Report

- Pete is one of four Canadian born players in the Rays organization joining Eric Reece, an infielder from Point Clare, Quebec, catcher Graig Merritt from Maple Ridge, British Columbia, and newcomer right-handed pitcher Robert Findlay from Toronto, Ontario. Both Reece and Merritt played for Bakersfield (A) last season. Reece also played at Montgomery (AA).
- He played with Team Canada at last summer's Olympic Games in Athens, batting .308 (8-26) with 2 HR and 7 RBI in 8 games. Canada lost to Japan in the bronze medal game. He batted .292 (7-24) with 3 doubles, 3 home runs and 5 RBI at Olympic Qualifiers in November, 2003 in Panama City, Panama. He was 2-for-3 with a HR and 3 RBI in Canada's 11-1 win over Mexico that advanced them to Athens.
 - Played hockey as a youngster...had an ice rink in his backyard.

EARLY CAREER– Pete spoke only French when he signed his first pro contract at age 17.

- Was drafted in the 16th round of the 1995 draft by Montreal but after just two games with the GCL Expos his contract was voided when it was believed he had as many as five bulging discs.
- Went to Fort Scott Community College in Kansas because his brief pro experience made him ineligible for NCAA competition.
- He signed with the Rays after a year at Ft. Scott where he began learning English. He was signed by Rays scout Fernando Arango.

2004 Season

- Returned to AAA Durham as their everyday catcher...hit .222 with 7 HR and 31 RBI, the lowest totals of professional career (full season clubs), however he missed virtually the entire month of August at the Olympics.
- Was batting .321 on April 21 (9-28), then hit at a .157 clip (25-159) with one HR and 7 RBI over his next 47 games through July 3 dropping his avg. to a season-low .182...at one point went 39 games in between multi-hit games, 22 games without an RBI and 19 games without an extrabase hit...finished the season batting .307 (27-88) with 5 HR and 16 RBI over 26 games to end at .222...re-joined the Bulls from the Olympics on Aug. 29 and played in 5 games over the remainder of the season plus all 5 Bulls playoff games.
- Played in just one game for Mesa in the Arizona Fall League, that stint cut short due to a strained abdominal muscle.
- · Ranks 4th all-time among Rays minor leaguers with 80 home runs and 342 runs scored; 5th with 125 doubles; and 6th with 322 RBI.

Career Highlights

■25-year was old recalled Sept. 2, 2003 from AAA Durham...was the 12th Canadian-born player in the big leagues in 2003 (208th all-time)...became the 7th different catcher in club history.

LAFOREST continued

- Appeared in 18 games, 13 starts (10-DH, 3-C).
- Went 2-for-6 in his ML debut Sept. 2 in an 11-inning loss to the Mariners at home...became
 the 2nd Ray to collect 2 hits in his major league debut, joining Jared Sandberg (2001)...Jonny
 Gomes also did it later in the month.
- Went 6-for-43 (.140) the rest of the month.
- Collected the first pinch-hit of his career, Sept. 16 at Boston off Pedro Martinez.
- Did not play his first game of the season until May 15...was delayed with visa complications.
- Appeared in a combined 82 games for AA Orlando and Durham, batting .264 (72/273) with 22 2B, 17 HR, 53 RBI, 52 BB, 73 SO.
- Began the year at AA...promoted to AAA on June 9 and batted .269 with 14 2B, 14 HR and 38 RBI in 61 games.
- Hit 7 HR in his first 12 games for Durham.
- Played in the All-Star Future's Game at Chicago's U.S. Cellular Field and went 0-for-2 with a walk as the DH.
- In 2002, he led the Southern League in home runs with 20 despite missing 17 games, July 25-August 11, when he was called up to Durham after injuries struck the Bulls.
- Led the organization with 79 RBI and was 2nd in the organization with 23 home runs.
- Led the league in homers yet hit only one in the first 33 games thru May 18... Then hit 22 home
 runs in his next 78 games including 19 in 61 games at Orlando.
- In 7 games (4 with Orlando and 3 with Durham) between July 21-27, he hit 6 home runs and drove in 15 while hitting .464 (13-28).
- In his first game with Durham on July 25, he went 4-for-4 with a homer and 2 RBI to lead the
 Bulls to a 7-6 win over Pawtucket (Red Sox)...Doubled home a pair of runs in his 2nd game
 and hit a 3-run homer in his third game at Triple A...Finally, in his 6th game he hit a 3-run, pinchhit home run on July 30 to help Durham to a 8-5 win over Toledo (Tigers).
- Was up with Durham for the first round of the International League playoffs and went I-for-4 in two games against Toledo.
- Batted .342 in June with 7 home runs and 19 RBI and was named the Rays Minor League Player
 of the Month.
- Played for Grand Canyon of the Arizona Fall League following the season.
- Injured his knee playing winter ball in Australia and missed most of the **2001** season... Underwent two surgeries including one in April that ended his season.
- Converted from third base to catcher in 2000...had a solid season in the Florida State League leading the Rays in home runs (14), runs (85) and slugging (.447)...In 1999 he led the Charleston RiverDogs with 13 home runs, but charged with 37 errors at third base.


Year	Club	AVG	G	AB	R	Н	2B	3B	HR	RBI	SH	SF	HBP	ВВ	IBB	SO	SB	CS	GDP	SLG	OBP	Е
1995	GCL-Expos	.000	2	6	1	0	0	0	0	0	0	0	0	2	0	4	0	0	0	.000	.250	0
1996									Did	Not F	lay											
1997	GCL-Devil Rays	.262	34	107	21	28	7	2	3	21	0	1	1	10	0	18	4	3	1	.449	.328	7
1998	Princeton	.275	25	91	18	25	7	1	2	14	1	0	1	12	1	18	4	1	0	.440	.365	7
1999	Charleston	.256	125	445	64	114	21	3	13	53	6	3	5	55	6	97	9	3	11	.404	.343	37
2000	St. Petersburg	.270	129	474	85	128	28	7	14	70	1	5	6	56	4	108	2	4	4	.447	.351	10
2001	Orlando	.095	7	21	3	2	0	0	1	1	0	0	0	5	0	9	0	0	0	.238	.269	2
2002	Orlando	.270	106	359	57	97	18	1	20	64	0	4	2	60	3	94	9	6	4	.493	.374	13
	Durham	.258	17	66	7	17	3	0	3	15	0	0	0	3	0	28	0	1	1	.439	.290	5
2003	Orlando	.250	21	72	9	18	8	0	3	15	0	2	1	16	1	17	0	0	1	.486	.385	1
	Durham	.269	61	201	40	54	14	2	14	38	0	2	2	36	2	56	2	1	2	.567	.382	3
	TAMPA BAY	.167	19	48	0	8	2	0	0	6	0	1	1	1	0	14	0	0	1	.208	.196	0
2004	Durham	.222	84	275	37	61	19	0	7	31	2	1	0	35	5	64	1	1	6	.367	.309	8
Minor L	eague Totals	.257	611	2117	342	544	125	16	80	322	10	18	18	290	22	513	31	20	30	.444	.349	93
Major L	eague Totals	.167	19	48	0	8	2	0	0	6	0	1	1	1	0	14	0	0	1	.208	.196	0

¹⁻Drafted by the Montreal Expos in the 16th round of the 1995 draft...signed by Alex Agostina.

³⁻Signed as a free agent by the Tampa Bay Devil Rays on May 10, 1997.



²⁻Contract was voided by Montreal.



Tim Catcher

HT: 6'3"

Laker

Timothy John Laker Born: 11-27-69 Bats: R Throws

Bats: R Throws: R Birthplace: Encino. CA

ResidenceSimi Valley, CA

Acquired: Signed as a free agent on December 17, 2004

Tenure: 5 years, 138 days SigningScout: Kevin Malone 25

WT: 225

2004 Season

- Spent his second straight season as the Tribe's back-up catcher...Made 31 starts at catcher and appeared in 41 games at the catching position...Compiled a fielding % of .984 (258TC, 4E) over his appearances at catcher and tossed out 7 of 28 runners (25%)... Indians pitchers compiled an ERA of 4.31 (298.2IP, 306H, 143ER) with Tim behind home plate.
- Hit a 3-run HR in his first start of the year on April 6 vs. Minnesota off Carlos Pulido as he hit
 .227 (5-22) in 7 April games...Last hit came on August 21 as he appeared in only 3 games and
 received 1 at bat in Sept/Oct after the addition of Josh Bard.
- Busiest month came in August w/11 games played and 33 at bats (7-33, .212).
- Tossed 1.0 shutout inning (1.0IP, 1H, 0R, 1BB) on April 20 vs. Kansas City in a 15-5 Royals win...Got Rich Thompson to ground into a DP to end the inning...Was his 2nd career appearance at pitcher and now owns 2.0 shutout innings in the big leagues...Was the 20th non-pitcher in club history.
- Season-high 3 hits on June 25 vs. Colorado (tied career-high)...Hit in a new career-high 7 straight games from June 26 to July 24 (.429, 9-21).

- Tribe back-up catcher spent just his second full season at the big league level in 2003 and his first since 1995... Made 42 starts and appeared in 50 games at catcher for Cleveland and also made I start at the DH spot on Sept. 9 at Kansas City.
- Tossed out 8 of the 31 baserunners (25.8%) that attempted to steal off him and made 5 errors in 289 total chances at catcher (.983 fielding %) behind Bard and Martinez...Tribe pitchers recorded an ERA of 4.01 (401.2IP, 404H, 179ER) while he was behind the plate.
- Hit his first major league home run since Oct. 4, 2001, on May 11 at Texas off closer Ugueth Urbina...Rafael Palemeiro hit HR #500 in that game ...Collected a season-high 3RBI on May 28 at Detroit...Hit just .189 (7-37) w/3 RBI over his last 13 games of the season from August 1 thru the end of the season and was limited to just 3 games and 7 at bats in September as the Indians carried three catchers.
- ■2002 season was set back due to an off-season hospital stay after developing an infection in his pancreas and liver in December...was hospitalized before Christmas and spent a month in UCLA Medical Center after surgery was performed on the liver to remove the infected portion of the organ...Did not report to spring training in mid-February and was taken off the 40-man roster on March 5 and re-signed to a minor league contract...Lost over 50 pounds during his illness...Reported to extended spring in late April in Winter Haven, FL, and began rehabbing back into baseball shape...Began a rehab stint at A Columbus on May 23 and DH'd and caught every other game for I I games before being activated off the DL at AAA Buffalo on June 3...Appeared in 31 games at catcher for Buffalo, 20 games at first base and I I games at DH.

LAKER continued

- ■Spent most of the 2001 season in AAA Buffalo and was a solid reserve in two stints in Cleveland...Began the year in Buffalo and spent the first two and a half months with the Bisons before being promoted to Cleveland on June 19 when Eddie Taubensee went on the DL with a viral infection...Was with the Tribe from June 19-July 27, appearing in 7 games (4-20, .200, IRBI)...Made his Indians debut on June 24 @ KC and caught John Rocker's first outing as an Indian...Was designated for assignment on July 27 when Taubensee was activated and outrighted to Buffalo on Aug. I, where he spent the next month with the Bisons...Was purchased for a 2nd and final time on Sep I and spent the five weeks with Cleveland...On the year with the Tribe he appeared in 14 games at catcher, making 8 starts (Tribe was 3-5 in his starts)...He tossed out 2 of his 17 (11.8%) of his baserunners...Pitched a scoreless 8th inning on Sept. 2 @CWS (1.0IP, 2H, 0R, IBB, ISO), the first non-pitcher for the Indians since July 31, 1998 @OAK (Mark Whiten)...Game was 19-10 in favor of the White Sox when he shut them down (only Indians pitcher not to allow a run)...Was on the Tribe's 25-man division series roster vs. Seattle, but did not appear in a game...His 20 HR at Buffalo ranked 2nd on the club.
- ■Spent the entire 2000 season at AAA Nashville in the Pittsburgh Pirates Organization...Appeared in 121 of the 140 games for the Sounds, which finished tied for the team lead...His 28 doubles led the club and his 75 RBI finished 2nd on the squad...Appeared in 67 games at catcher, 31 games at first base and 4 games at third base.
- ■Went to spring training with the Dodgers as a non-roster invitee in ■999...Was acquired by Pittsburgh on March 26 in a deal for a player to be named later and was assigned to Nashville (AAA)...Made 95 appearances behind the plate for the Sounds, I5 at first base, two at third base and four as the designated hitter...Had contract purchased by Pittsburgh on Sep 6...Made first appearance as a pinch hitter on Sep I3 at Arizona...Singled as a pinch hitter in his next appearance on Sep 24 at Chicago (NL)...Made lone start (catcher) on Sep 29 at Milwaukee (game two)...Made two appearances behind the plate and went 2-for-5 as a pinch hitter...Swiped last major league base on June I3, 1993 at St. Louis.
- Attended Rays inaugural spring training camp in **1998** as a non-roster invitee...Assigned to minor league camp on March 25 and began season with Durham (AAA)...Went 2-4 with two solo homers in his first game on April 9 at Norfolk...Hit .289 (13-45) with four homers, 10 RBI and 15 runs scored in his first 12 games, but just .213 (19-89) in final 28 contests...Contract was purchased by Tampa Bay on May 26 when John Flaherty was Dl'd with a dislocated thumb...Made one start behind the plate on May 31 vs. Seattle...Designated for assignment on June 20 when Flaherty returned and was outrighted to Durham on June 25...Elected free agency on 6/26...Signed minor league contract with Pittsburgh on July 9...Started behind the plate on July 11 vs. New Orleans in his first action with Nashville and went 3 for 4 with two doubles and a grand slam...Went 5 for 5 with four doubles and three RBI on 8/30 vs. New Orleans...Made 30 appearances behind the plate and 14 at first base with Nashville...Contract was purchased by Pittsburgh on Sep 4...Made first of four starts at first base on Sep 12 at Philadelphia his first-ever, big-league appearance there... Homered as a pinch hitter on Sep 14 at St. Louis his fourth career home run and first in the majors since Aug. 13, 1995...Hit safely in all four of his starts (5-15, .333) and went 4-for-9 as a pinch hitter.
- ■Began spring training with Montreal in <u>1997</u>...Claimed off waivers by Baltimore on March 25 and was outrighted to Rochester (AAA) on March 31...Contract purchased by Baltimore on June 16 ...Drove in only run of the season in his first appearance on June 24 at Milwaukee...Designated for assignment on July 18 and outrighted to Rochester...Appeared in seven games (four starts) with Baltimore.
- Missed entire 1996 season due to elbow injury...After successful Tommy John operation on Nov.21, 1995 on his right elbow, had arthroscopic debridement and loosening of adhesions performed on the elbow on April 2...Underwent closed manipulation of the elbow to further loosen scar tissue and received an injection for arthrofibrosis on May 21...Remaining scar tissue removed on June 13.

- ■In 1995 spent first full season in majors, with Montreal and platooned with Darrin Fletcher...Hit .159 (7-44) in his first 21 contests...Hit first major league homer off Norm Charlton on May 11 at Philadelphia...Tied career high with three RBI on May 26 vs. Los Angeles...Hit .348 (16-46) with two homers and six RBI in 16 games between July 16 and Aug. 13, raising average from .171 to .241...Set career high with three hits on Aug. 9 at Houston...Connected for a game-winning homer off Ricky Bottalico on Aug. 13 at Philadelphia...Had successful ligament transplant surgery (the Tommy John procedure) performed by Dr. Frank Jobe on Nov. 21 in Los Angeles.
- Spent entire **1994** season at Ottawa (AAA)...Set minor league career highs in average, runs, hits, doubles, RBI and walks...Ranked fifth in the International League in hitting at .309...Named to the International League All-Star squad...Was the starting catcher for the N.L. team in the Triple-A All-Star Game in Nashville on July 13.
- ■Was Montreal's opening day catcher in 1993 and went 2 for 3 with his first major league triple off Cincinnati's Jose Rijo...Optioned to Ottawa on April 15 after starting the campaign 3-for-17...Recalled from Ottawa on May 24...Established career high with three RBI off Steve Cooke on July 1 vs. Pittsburgh....Optioned to Ottawa again on July 11...Recalled from Ottawa for the final time on Aug. 6 and optioned back on Aug. 16...Made 43 appearances (26 starts) with Montreal...Played for Ponce in the Puerto Rican Winter League
- ■Began <u>1992</u> season at Harrisburg (AA)...Went 3-for-5 with two homers and six RBI on June 15 at London...Garnered Expos' organization July Player-of-the-Month honors, hitting .328 with three home runs and 23 RBI...Recalled from Harrisburg on Aug. 18 and made major league debut as a defensive replacement that night vs.Atlanta...Made first start on Aug. 19 vs. Atlanta and singled to right field on the first pitch he saw from starter Tom Glavine...Went 2 for 4 on Sep 7 vs. St. Louis, but collected three passed balls...Pinch ran for Gary Carter on Sep 27 vs. Chicago (NL) after Carter doubled in his last appearance in Montreal...Appeared in 28 games (11 starts) behind the plate with the Expos...Tied for seventh in the Eastern League in home runs with 15...Deemed the fifth-best prospect in the circuit by Baseball America.

Personal/Misc

- Married, wife's name is Ginger... The couple has one son, Brando (5/13/91)...Resides in Simi Valley, CA.
- Is a 1987 graduate of Simi Valley High School where he played baseball and was a high school teammate of Scott Radinsky...Also attended Oxnard (CA) Community College the following year before being selected in 6th round by Montreal in the 1988 Amateur Draft.

QUALIFYINGNUMBERS

To qualifyfor the battingchampionshipa player must have a minimum of 502 plate appearances or 3.1 plate appearances per number of his team's games.

To qualifyfor the ERA title, a pitcher must have at least 162.0 innings pitched.

To qualifyfor the fieldingchampionship aplayer must have the highest fielding average at his position and

- (I) a catcher must have played in at least 81 games.
- (2) an infielder or outfielder must have played in at least 108 games.
- (3) a pitcher must have at least 162.0 innings pitched.

Year	Club	AVG	G	AB	R	Н	2B	3B	HR	RBI	SH	SF	НВ	ВВ	IBB	SO	SB	CS	GDP	SLG	OBP	Ε
1988	Jamestown	.224	47	152	14	34	9	0	0	17	2	1	0	8	0	30	2	1	4	.283	.261	2
1989	Rockford	.229	14	48	4	11	1	1	0	4	0	0	0	3	0	6	1	0	1	.292	.275	4
	Jamestown	.222	58	216	25	48	9	1	2	24	0	3	2	16	1	40	8	4	4	.301	.278	8
1990	Rockford	.221	120	425	46	94	18	3	7	57	1	8	1	32	1	83	7	2	9	.327	.273	18
	West Palm Bch	.000	2	3	0	0	0	0	0	0	0	0	0	0	0	1	0	0	0	.000	.000	0
1991	West Palm Bch	.231	100	333	35	77	15	2	5	33	0	4	2	22	0	51	10	3	8	.333	.280	14
	Harrisburg	.286	11	35	4	10	1	0	1	5	0	0	1	2	0	5	0	1	1	.400	.342	3
1992	Harrisburg	.242	117	409	55	99	19	3	15	68	0	5	5	39	2	89	3	1	10	.413	.312	14
	MONTREAL	.217	28	46	8	10	3	0	0	4	0	0	0	2	0	14	1	1	1	.283	.250	1
1993	MONTREAL	.198	43	86	3	17	2	1	0	7	3	1	1	2	0	16	2	0	2	.244	.222	2
	Ottawa	.230	56	204	26	47	10	0	4	23	0	1	1	21	0	41	3	2	10	.338	.304	11
1994	Ottawa	.309	118	424	68	131	32	2	12	71	2	1	3	47	2	96	11	6	10	.479	.381	11
1995	MONTREAL	.234	64	141	17	33	8	1	3	20	1	1	1	14	4	38	0	1	5	.369	.306	7
1996									Did no	t Plav	- Inju	red										
1997	Rochester	.259	79	290	45	75	11	1	11	37	0	4	5	34	1	49	1	2	4	.417	.342	6
	BALTIMORE	.000	7	14	0	0	0	0	0	1	1	1	0	2	0	9	0	0	0	.000	.118	1
1998	Durham	.239	40	134	36	32	7	0	11	26	0	1	1	28	1	32	1	1	4	.537	.372	2
	TAMPA BAY	.200	3	5	1	1	0	0	0	0	0	0	0	1	0	1	0	1	0	.200	.333	0
	Nashville	.355	44	152	30	54	16	1	11	34	0	1	3	21	0	26	1	0	6	.691	.441	4
	PITTSBURGH	.375	14	24	2	9	1	0	1	2	0	1	0	1	0	3	0	0	1	.542	.385	0
1999	Nashville	.269	112	405	48	109	29	3	12	65	0	3	4	29	2	68	3	0	10	.444	.322	15
	PITTSBURGH	.333	6	9	0	3	0	0	0	0	0	0	0	0	0	2	0	0	0	.333	.333	0
2000	Nashville	.247	121	421	70	104	28	4	19	75	0	8	1	54	1	73	5	0	9	.468	.329	2
2001	Buffalo	.247	86	320	45	79	13	0	20	57	0	2	4	28	2	53	2	1	10	.475	.314	6
200.	CLEVELAND	.182	16	33	5	6	0	0	1	5	1	0	0	-6	0	8	0	0	1	.273	.308	1
2002	Columbus	.289	11	38	5	11	1	0	2	13	0	1	1	10	0	6	0	0	0	.474	.440	0
2002	Buffalo	.227	62	216	23	49	10	0	4	28	0	1	3	21	0	52	2	0	9	.329	.303	3
2003	CLEVELAND	.241	52	162	17	39	11	0	3	21	5	0	0	9	1	38	2	2	4	.364	.281	5
2003	CLEVELAND	.214	44	117	12	25	2	0	3	17	2	1	1	7	1	28	0	0	5	.308	.262	4
Minor L	eague Totals	.252	1198	4225	579	1064	229	21	136	637	5	44	37	415	13	801	60	24	109	.413	.321	133
	an League Totals		122	331	35	71	13	0	7	44	9	2	1	25	3	84	2	3	9	.287	.270	11
	al League Totals	.235	155	306	30	72	14	2	4	33	4	3	2	19	4	73	3	2	10	.333	.282	10
Rays T		.200	3	5	1	1	0	0	0	0	0	0	0	1	0	1	0	1	0	.200	.333	0
•	eague Totals	.224	277	637	65	143	27	2	11	77	13	5	3	44	•	157	5	5	19	.325	.276	21

¹⁻Selected by the Montreal Expos in the 6th round of the 1988 June Draft...signed by Kevin Malone.

DEVIL RAY	SATTEN	DANCE RECORDS
Largest Crowd (Home)	45,369	March 31, 1998 vs. Detroit
` ,		(Inaugural Game)
Largest Crowd (Road)	55,771	April 5, 2002 at New York Yankees
Largest 3-Date Series (Home)	122,896	June 30-July 2, 1998 vs. Atlanta
Largest 4-Date Series (Home)	166,711	july 9-12, 1998 vs. New York
, ,		Yankees
Largest 3-Date Series (Road)	135,307	September 3-5, 2001 at Seattle
		May 15-18, 1998 at Baltimore

²⁻Claimed on waivers by the Baltimore Orioles from Montreal on March 25, 1997.

³⁻Signed by the Tampa Bay Devil Rays as a free agent on Dec. 19, 1997. 4-Signed by the Pittsburgh Pirates as a free agent on July 9, 1998.

⁵⁻Signed by the Los Angeles Dodgers as a free agent on January 6, 1999. 6-Acquired by the Pittsburgh Pirates from the Dodgers in exchange for a player to be named on March 26, 1999.

⁷⁻Signed with the Cleveland Indians as a free agent on Dec. 20, 1999.

⁸⁻Signed with the Tampa Bay Devil Rays as a free agent on Dec. 17, 2004.



Brandon

Infielder

Larson

Brandon John Larson Born: 12-6-77 Bats: R Throws: R

HT: 6'0" **WT:** 210

Birthplace:San Angelo, TX ResidenceSan Angelo, TX

Acquired: Signed as a free agent December 17, 2004

Tenure: 2 years, 11 days Signing Scout: Bob Filotei 62

2004 Season

- Missed 80 games during 3 stints on the disabled list with turf toe (March 30-April 25), a strained left quadriceps muscle (May 9-June 3) and a strained left hamstring (July 19-Aug. 31).
- Appeared in 40 games for the Reds, including 33 starts at 3rd base...also played in 34 games on rehabilitation assignment between AAA Louisville and AA Chattanooga.

- At Class AAA Louisville holds the franchise record for HR (70), RBI (227), grand slams (4), 2-homer games (5) and extra-base hits (148)...his 26-game hitting streak (.368) from May 15-June 21, 2003 is the longest in Louisville history...is the only player to have played in Louisville all 5 seasons of its affiliation with Cincinnati.
- Appeared in 32 games during 3 stints with the Reds in **2003** (Opening Day-April 19, July 17-25, Aug. 6-16)...did not play after Aug. 16...on Sep 2 had arthroscopic surgery on his left shoulder (Dr.Timothy Kremchek).
- Began the season as the Reds' starting third baseman, with Aaron Boone playing 2B...started 15 of the club's first 18g at 3B but went 4-for-48 (.083, 0hr, 5rbi) before he was optioned to Louisville on April 19.
- Made 25 starts for the Reds, including 22 starts at 3B and 3 starts in LF (last,Aug. 10 at SD)...on Aug. 4 at LA struck out 4 times for the only time in his career...hit his only homer of the season on Aug. 7 at LA, a solo shot off Hideo Nomo.
- Produced his second consecutive All-Star season at Class AAA Louisville...his 20 homers there, in just 72 games, tied for the most by any Reds minor leaguer...also was selected to play in the Triple-A All-Star Game...on June 19 at Columbus produced a grand slam and 6rbi.
- In 2002, led all Reds minor leaguers in hitting and homers and was the organization's minor league player of the year...although he played only half a season in the minors, he led the Bats and ranked third in the IL in homers.
- Was promoted on July 11, following the acquisition of RHP Ryan Dempster from the Florida Marlins...spent the second half of the season with the Reds but was limited to 23 apps, including 12 starts, because of a pair of disabling injuries.
- From Aug. 16-30 was on the 15-day disabled list with a broken big toe on his right foot suffered when he was hit by a Randy Johnson pitch (Aug, 15 vs Ari)...was reinstated from the DL on Aug. 31 and made 2 more apps, both as a pinch hitter, before his season was cut short by a broken left hand...on Sep 4 at StL, while sitting in the dugout during the fourth inning of the Reds' 10-5 loss, he was hit behind the right ear by Todd Walker's line drive foul ball and suffered the hand injury while falling to the dugout floor...didn't play again the rest of the season.
- For the Reds made 7 starts in LF and 5 starts at 3B...as defensive replacements also made his first 2 career apps at 1B (July 21 vs NYM, July 31 vs LA)...on July 21 vs Mets recorded his first

career home run, a solo shot off Bobby M. Jones...the next night vs Pit recorded his first career 2-hit game and his first career stolen base...on July 24 vs Pit produced a career-high 3rbi on a 3-run HR off Joe Beimel...homered in his first career plate appearance vs Randy Johnson Aug. 15, walked in his second plate appearance and then produced his second RBI when he was hit by Johnson's pitch with the bases loaded...played another inning after the HBP, but the next day went on the DL with the broken toe.

- Appeared in 80g at Louisville, including 3 rehab apps from Aug. 28-30 ...at the Triple-A All-Star Game in Oklahoma City won the Old Navy Home Run Derby by hitting 18hr...became the first player in Louisville history to hit 3 grand slams in a season, hitting all 3 slams in a 25-day span.
- Spent most of the **2001** season at Louisville but in his Major League debut appeared in 14g during 2 stints with the Reds (May 4, May 16-30), including 8 starts at 3B.
- Was recalled on May 4, after Barry Larkin and Aaron Boone both suffered injuries the night before...that night vs SD made his Major League debut (PH vs Jay Witasick, fouled out) and returned to Louisville following the game, when RHP Rob Bell was recalled...re-joined the Reds on May 16, following Boone's hand surgery, and appeared in 13 more games before he returned to Louisville on May 31...spent the rest of the season with the RiverBats.
- From May 17-28 started 8 of the Reds' IIg (3-30, .100, Irbi)...on May 17 vs Ari made his first Major League start (0-3)...on May 18 at Hou recorded his first career hit in his ninth at-bat, an RBI-single in the ninth inning off Nelson Cruz that gave the Reds a 7-4 lead in their 7-4 win...following that single went 0-for-15 (May 19-27) until an infield single off Darryl Kile on May 27 vs StL...on May 28 vs Cubs recorded his first Major League extra-base hit, a double off Julian Tavarez...the next day pinch hit vs Chi's Felix Heredia and doubled again.
- For the RiverBats his 123 strikeouts were the third-most in Louisville franchise history.
- Had an All-Star season in **2000** at Class AA Chattanooga...led the club with 20 homers and ranked T4th in the Southern League...homered an average of once every 21.25 at bats, fourth-best ratio in the league...ln **1999** at Chattanooga and Class A Rockford combined to hit .294 with 25hr and 94rbi in 112g during his first full professional season...his 25 homers and 94rbi were the second-highest totals among Reds minor leaguers...Appeared in only 18g in **1998** because of a knee injury suffered on May 6 while sliding into home plate...had reconstructive surgery on his left knee...Following his **1997** campaign, his first season as a professional was rated by *Baseball America* as the organization's ninth-best prospect.

Personal/Misc

- In 1994 graduated from Oliver Wendell Holmes High School in San Antonio, TX, where he established the Brandon Larson Scholarship Fund.
- Attended Blinn Junior College in Brenham, TX, where in 1995 he hit .304 with 41rbi and in 1996 earned junior college All-America honors after hitting .421 with 10hr and 75rbi.
- Received a degree in information systems and decision sciences at Louisana State
 University...in 1997 was a first-team All-American after establishing LSU and Southeastern
 Conference single-season records with 40hr and 118rbi...was named SEC Player of the Year
 after leading the league in homers, RBI and total bases...also established an LSU record with
 110 hits...was named 1997 College World Series MVP after leading the Tigers to their second
 consecutive national championship (.368, 3hr, 8rbi).
- Also in 1997 was named first-team All-American by the ABCA, Baseball America, NCBWA and The Sporting News and was a finalist for the Golden Spikes Award, given annually to the nation's best amateur player.

Year	Club	AVG	G	AB	R	Н	2B	3B	HR	RBI	SH	SF	ΗВ	ВВ	IBB	SO	SB	CS	GDP	SLG	OBP	E
1997	Chattanooga	.268	11	41	4	11	5	1	0	6 0		1	0	1	0	10	0	0	1	.439	.279	5
1998	Burlington	.221	18	68	5	15	3	0	2	9	0	0	0	4	0	16	2	1	1	.353	.264	0
1999	Rockford	.300	69	250	38	75	18	1	13	52	0	3	3	25	1	67	12	2	7	.536	.367	18
	Chattanooga	.285	43	172	28	49	10	0	12	42	0	2	3	10	1	51	4	5	3	.552	.332	15
2000	Chattanooga	.272	111	427	61	116	26	0	20	64	0	3	8	31	5	122	15	5	8	.473	.330	24
	Louisville	.286	17	63	11	18	7	1	2	4	0	0	0	4	0	16	0	0	1	.524	.328	4
2001	Louisville	.255	115	424	61	108	22	2	14	55	0	2	12	24	1	123	5	6	15	.415	.312	20
	CINCINNATI	.121	14	33	2	4	2	0	0	1	0	0	0	2	0	10	0	0	1	.182	.171	2
2002	Louisville	.340	80	297	47	101	20	1	25	69	1	2	3	24	2	70	1	1	5	.667	.393	17
	CINCINNATI	.275	23	51	8	14	2	0	4	13	0	0	1	6	1	10	1	0	1	.549	.362	0
2003	CINCINNATI	.101	32	89	6	9	1	0	1	9	0	2	0	13	0	31	2	2	2	.146	.212	4
	Louisville	.323	72	282	51	91	19	2	20	74	0	3	2	28	1	70	3	0	7	.617	.384	16
2004	Louisville	.282	32	117	14	33	5	0	9	25	0	1	1	5	1	39	0	0	4	.556	.315	7
	CINCINNATI	.212	40	118	13	25	6	0	3	14	0	1	2	14	0	35	1	0	2	.339	.304	5
	Chattanooga	.286	2	7	1	2	1	0	1	1	0	0	0	0	0	4	0	0	0	.857	.286	0
Minor I	League Totals	.288	570	2148	321	619	136	8	118	401	1	17	32	156	12	588	42	20	52	.524	.343	119
Major I	League Totals	.179	109	291	29	52	11	0	8	37	0	3	3	35	1	86	4	2	6	.299	.271	11

¹⁻Selected by the Reds in the first round (14th overall) of the June 1997 free-agent draft...Signed by Bob Filotei.

²⁻Signed by the Tampa Bay Devil Rays as a free agent on Dec. 17, 2004.



Dan Catcher Massiatte

HT: 5'11"

WT: 186

Daniel Massiatte Born: 7-25-78 Bats: R Thr

Bats: R Throws: R Birthplace: Houston, TX

Residence:Houston,TX
Acquired: Selected in the 6th round of the 2000 June Draft

Tenure: 0

SigningScout: Mac Siebert

2004 Season

- Split year between AAA Durham and AA Montgomery batting a career-low .185 (27-146) combined.
- Season was cut short on July 24 when he suffered a left hamstring strain that sidelined him for the remainder of the year.

- Played the **2003** season with AA Orlando.
- Rated as the best defensive catcher in the Rays organization by Baseball America.
- Enjoyed his first career 4-hit game Aug. 3 at Tennessee (HR, 2-2B, 3-R, 3 RBI).
- Returned for his second straight season with Bakersfield (A) in **2002**, making 64 appearances behind the plate.
- Missed time May 15-June 22 with a right wrist sprain...hit in 8 straight games (.500, 11-22) upon his return from the DL.
- Spent the **200** season with Bakersfield of the California League.
- Turned the most double plays by a catcher in the league (10).
- Made his pro debut with Single-A Charleston in 2000 batting .308 in just 9 games with the RiverDogs.

Personal/Misc

 Played ball at the University of Louisiana Lafayette ... Appeared in the 2000 College World Series with the Ragin' Cajuns and batted .333 (5-for-15) in four games with a HR, 2 RBI and 2 runs scored.

Year	Club	AVG	G	AB	R	Н	2B	3B	HR	RBI	SH	SF	НВ	ВВ	IBB	SO	SB	CS	GDP	SLG	OBP	Е
2000	Charleston	.308	9	26	5	8	1	0	0	4	0	0	1	6	0	6	3	0	1	.346	.455	1
2001	Bakersfield	.212	96	330	37	70	20	2	4	29	6	4	6	26	0	84	1	2	9	.321	.279	9
2002	Bakersfield	.242	68	227	22	55	6	0	3	25	0	0	3	32	1	54	1	4	10	.308	.344	7
2003	Orlando	.213	58	169	18	36	7	0	2	14	6	2	1	16	0	37	0	1	5	.290	.282	4
2004	Durham	.146	32	89	6	13	4	1	0	5	8	2	1	10	0	30	0	0	2	.213	.235	2
	Montgomery	.246	20	57	6	14	4	0	2	10	2	0	2	6	0	15	1	0	0	.421	.338	3
Minor	League Totals	.218	283	898	94	196	42	3	11	87	22	8	14	96	1	226	6	7	27	.308	.301	26

1-Selected by the Tampa Bay Devil Rays in the sixth round of the 2000 June Draft...Signed by Mac Siebert.



Denny Left-Handeditcher

Dennis Edward Neagle, Jr. **Born:**9-13-68

Bats:L Throws:L HT: 6'3" WT: 223

Birthplace:Annapolis, MD **Residence:**Morrison, CO

Acquired: Signed as a free agent on February 7, 2005_

Tenure: 13 years, 72 days Signing Scout: Angelo Giuliane 5

SURGERIES– Has not pitched since July 20, 2003 following surgeries to his elbow and shoulder...underwent arthroscopic "Tommy John" surgery on his left elbow to repair the Ulnar Collateral Ligament (UCL) as well as a nerve transposition on July 30, 2003... the surgery was performed in Cincinnati by Reds Medical Director Dr.Timothy Kremchek at the Beacon Orthopedic and Sports Medicine Clinic...he then underwent left shoulder surgery on July 2, 2004...the procedure was performed by Dr. Kremchek and involved shoulder rotator cuff debridement and the repair of a posterior/superior labral tear.

Career

- With a career record of 124-92, Denny ranks 9th among active lefthanders in winning percentage at .574...he is tied with Terry Mulholland for 10th most victories among active southpaws and ranks 11th with 286 starts.
- Has won 15 or more games in four different seasons, including a 20-win campaign with the Braves in 1997.
- A two-time All-Star (1995, '97), Neagle has been a part of five postseason teams, including the 2000 World Champion Yankees...also with Pittsburgh (1992) and Atlanta (1996, '97, '98).

Highlights

■ Projected as Colorado's Opening Day starter in 2003, Neagle would end up missing 132 of the club's 162 games due to a lingering left elbow injury...sat out the first 71 games and the final 61, with only 35 days on the active roster in between...he began feeling tightness in his left elbow near the end of spring training as his innings increased...was placed on the 15-day disabled list March 29 (retro to March 27) and opened the year at extended spring in Tucson...made just four rehab starts

before experiencing more discomfort in the elbow...he was then taken off the rehab assignment, transferred to the 60-day DL (May 23) and sent back to Denver...began his second rehab assignment June 7 and after two starts was activated by the Rockies on June 17...unfortunately, Denny's stay in the majors lasted just over a month before he was placed back on the 15-day DL July 22 (retro to July 21), where he remained until opting for season-ending surgery.

- In seven big league starts, Neagle was 2-4 with a 7.90 ERA in 35.1 innings of work (31 er)...allowed 47 hits, 12 of which were home runs...worked 6.0plus innings in each of his first three starts but only once in his final four.
- Made his 2003 debut on June 17 vs. San Diego...gave up 3 homers, 2 by Ryan Klesko, accounting for all 4 San Diego runs in a 4-3 loss...came back and earned a solid 5-3 victory over the Tigers on June 22 at Coors...allowed 3 runs on 6 hits over a season-high 6.1 innings in what was his first victory since Sept. 4, 2002...won his second game in as many starts with a 5-4 victory at Pittsburgh on June 28...Denny in the back-to-back wins allowed only I walk while striking out II...but those turned out to be his only two victories of the season, as he went 0-3 with an 11.65 ERA over his final three outings (17.0 ip, 22 er)...made his seventh and final start in a losing effort July 20 at Pac Bell...was placed on the disabled list two days later and underwent season-ending surgery 10 days later.
- ■Began the **2002** season as the Rockies' no. 2 starter...compiled an 8-II record in 35 games, 28 starts, marking his first losing campaign since 1994...ranked second on the team with III strikeouts.
- Tossed the club's only complete game, Aug. 30 at San Diego, as the Rockies tied the major league record for fewest CG in a single season.
- At the plate, hit a career-best .267 (12-for-45), the fourth highest average among major league pitchers (min. 40 AB).
- Earned the victory in his first outing, April 3 at St. Louis...it was his 12th career win against St. Louis, his most against any club...then got the start in Colorado's home opener April 8 vs. Houston, a losing decision in which he yielded 3 home runs.
- Tossed 8.0 scoreless innings in a 6-0 combined shutout vs. the Pirates on May 1...that, coupled with a 10-0 victory the night before, gave the Rockies consecutive shutouts at home for the first time in franchise history.
- Was briefly moved to the bullpen after allowing a career-high 10 runs (in 2.0 IP) July 2 vs. SF...re-inserted into the rotation after John Thomson was dealt to the Mets.
- Tossed 7.0 scoreless innings in a 2-0 victory over the Cubs on Aug. 9 in Denver...that 2-0 final tied for the lowest scoring game in Coors Field history...duplicated that with another 7.0 shutout innings on Aug. 14 at Florida, setting a new franchise record for consecutive scoreless innings by a starting pitcher, breaking Darryl Kile's record of 17.2 ip set in 1999...Denny's scoreless streak ended at 20.0 innings on Aug. 20 vs. Montreal...only Gabe White (29.1 in 2000) and Curtis Leskanic (21.2 ip in 1998) own better scoreless streaks in club history.

_

Definy Neagle	3 / 4
Jamie Moyer	570
Starts	
Tom Glavine	570
Randy Johnson	479
lamie Moyer	453
Jamie Moyer David Wells	417
Kenny Rogers	

Kenny Rogers

Mike Hampton

Al Leiter Terry Mulholland

Kirk Reuter

NEAGLE continued

- Tossed the club's one and only complete game despite a 2-0 defeat on Aug. 30 at Qualcomm...it was Colorado's first CG in 134 games, a new single-season NL record for consecutive incomplete games.
- Underwent postseason arthroscopic surgery to remove floating bone chips in his throwing arm on Oct. 2 at the Steadman-Hawkins Clinic in Englewood, Colo....the procedure was performed by Dr. Richard Hawkins and Dr. Thomas Noonan.
- ■In 2001, his first season in Colorado he finished second to Mike Hampton on the staff for wins (9), starts (30), innings pitched (170.2) and led the club in strikeouts (139)...averaged 7.3 strikeouts per 9.0 innings pitched, his best strikeout to inning ratio since 1994 when he posted 8.0 strikeouts per 9.0 innings...the 139 K's were the fifth most in franchise history.
- Worked at least 5.0 innings in 27 of his 30 starting assignments and allowed 3 or fewer earned runs in 19 of his 30 starts...was also solid with the bat, hitting at a .196 clip with a pair of homers, including the only grand slam by a major league pitcher during the 2001 season...Rockies were 16-14 in the 30 games that Neagle started.
- At Qualcomm Stadium on April 19, Denny combined with three relief pitchers to blank the Padres 4-0...it was Neagle's second win of 2001 and the 100th of his National League career...the win April 19 in San Diego was not only a milestone for Denny, but with Hampton and Kane Davis combining on a shutout the previous day, it gave the Rockies consecutive shutouts for the first time in club history.
- On Sept. 29 vs. the Brewers, became the first Rockies hurler to belt a grand slam...the fourth inning blast off Milwaukee's Jimmy Haynes traveled 392 feet to the Rockies bullpen in rightfield, and gave Colorado a 13-6 lead...it was Neagle's second career slam, his first since 1995.
- Neagle won 10 of his 12 decisions for the Reds in 2000, then went to the Yankees in a July 12 deal and earned his first World Series ring...combined with Cincinnati and New York, Denny went 15-9 with a 4.52 ERA and 146 strikeouts in 34 games, 33 starts...at the time of his trade, the lefty was tied for fourth in the NL with an .800 winning percentage (8-2) and ninth in ERA (3.52)...won a career-high 11 consecutive decisions from Aug. 30, 1999 to June 3, 2000...won his last six decisions, and his first five in 2000, all five at Cinergy Field...during the 20 appearances (19 starts) over the streak, he compiled a 2.93 ERA (95.1 IP, 31 ER).
- On April 20 at Cinergy, he embarked on a scoreless streak that would reach 21.0 innings, second best in his career to a 26.2 scoreless streak in 1997.
- Got his I,000th career strikeout, April 4 vs. Milwaukee...won in his New York debut, July 18 vs. the Phillies...posted his 100th career victory on July 23 vs. Tampa Bay, a 4-hit complete game (1 run).
- On Sept. 17 vs. Cleveland, the Indians handed Denny his first September loss since Sept. 28, 1997...the
 September winning streak covered 11 consecutive starts...over the last 15 years, only Randy
 Johnson owns a longer September streak, 19 straight decisions from 1993-99, the modern record.
- **POSTSEASON:** Denny with the Yankees made his second career World Series appearance...in the Fall Classic vs. the Mets, he pitched in one contest, a Game 4 start at Shea in a no decision (4.2 IP, 2 H, 2 R, 2 ER, 2 BB, 3 K)...in the championship series vs. the Mariners, he started Games I and 5...in Game I at Yankee Stadium, he allowed only 2 runs and 3 hits, including an Alex Rodriguez homer in a 2-0 loss...in Game 5, he left after 4.2 innings leading 2-I, but 2 more runs were charged to him in a 6-2 loss...it marked his 10th career championship series game...for the fourth time in his career; Neagle did not pitch in his club's division series.
- ■Began the **1999** season on the DL with a strained left quad and left shoulder weakness...made his Reds debut April 21 vs. the Mets...returned to the DL May 20 with left shoulder tendinitis...after one rehab start, was activated July 30...over his final 13 starts after the second stint on the DL, he was 9-2 with a 3.11 ERA (84.0 IP, 29 ER)...over his last seven starts, he was 6-0 with a 2.20 ERA (49.0 IP, 12 ER)...in September, Neagle was named NL Pitcher of the Month for the first time in his career (5-0, 2.00 ERA).
- POSTSEASON: Made a relief appearance in the one-game playoff loss to the Mets (2.1 IP, 2 H, I R, I ER, 3 BB, 2 K).

- The lefty was 16-11 with a 3.55 ERA, 5 complete games, and 2 shutouts for the NL East Champions in 1998...helped Atlanta become the second team ever with five 16-game winners (Glavine 20, Maddux 18, Smoltz 17, Millwood 17), joining the 1902 Pirates.
- **POSTSEASON:** Did not pitch in the NLDS sweep of the Cubs...in the NLCS, he earned Atlanta's first win in the series, 8-3, in Game 4.
- ■Set career highs with 20 wins, a 2.97 ERA, 34 starts, 4 shutouts, 233.1 innings and 172 strike-outs in **1997**...Neagle, whose 20 wins led the league, finished third in the NL Cy Young voting and earned Braves MVP honors by the Atlanta BBWAA...he also made his second trip to the all-star game...ranked among NL leaders with an .800 winning pct. (second), 4 shutouts (tied, second) and 1.9 BB/9 IP (third)...from July 28-Aug. 12, he built a career-long 26.2 scoreless innings streak.
- POSTSEASON: Neagle fired 12.0 scoreless innings in two NLCS games...in Game 4 at Florida, he tossed a 4-hit shutout (1 BB, 7 K).
- After Steve Avery went on the DL, the Braves dealt for Neagle Aug. 28, **1996** ...his 16 combined wins tied Al Leiter for most by an NL lefthander...tossed a complete game for his first win as a Brave, Sept. 16 at Shea Stadium.
- **POSTSEASON:**In Game 2 of the NLCS, he threw 1.0 scoreless inning of relief...got a no decision in a Game 4 start (6.2 IP, 2 H, 2 ER)...in Game 1 of the World Series, he pitched another 1.0 scoreless IP in relief...started Game 4 of the Fall Classic, a no decision (5 IP, 5 H, 3 R, 2 ER).
- ■The first-time All-Star tied for the NL lead with 31 starts and 209.2 ip in 1995...registered the NL's third-best walks-per-nine innings ratio (1.9)...on June 23 vs. Montreal, he hurled a 2-hitter for his first major league shutout...on June 27 at Chicago, he hit a grand slam off Jim Bullinger, his second career HR.
- ■Was 9-10 in <u>1994</u> with 2 complete games for the Pirates...on April 6 at Candlestick, he nohit the Giants over the first 5.0 ip, but sustained a 4-2 loss...recorded his first complete game on June 8 vs. the Giants...on May 22 vs. Montreal, he singled off Pedro Martinez for his first bigleague hit...belted his first home run off Willie Banks on July 25 vs. the Cubs.
- Opened the <u>1993</u> season in relief and made seven appearances before his first start, June 3 at San Francisco...notched wins in each of his first two starts...optioned to Buffalo July 26, he spent a week at Triple A before Pittsburgh recalled him Aug. 3...the next day at Wrigley, he earned his season's only save.
- Obtained by the Pirates March 17, **1992** he pitched two relief games, then made his first start on April 21 at Montreal...earned his first major league win on May 2 at Houston...on June 9 at the Vet, he picked up his first big-league save.
- POSTSEASON: In the NLCS vs. Atlanta, he appeared twice, both in relief.
- ■Made his major league debut as a starter on July 27, **1991** vs. Milwaukee…left after Candy Maldonado's fourth-inning line drive shot off his elbow…went on the disabled list July 31-Aug. 12…pitched his first career relief game Aug. 13… recalled again by the Twins Sept. 7.
- ■The Twins' Minor League Player of the Year in **1990**, he was a combined 20-3 with a 2.10 ERA…became the second Twins minor leaguer to win 20 games, joining Jim Ollom in 1966… ranked fifth among all minor league pitchers with 186 strikeouts.

Amateur

- At the University of Minnesota, he helped the Golden Gophers to a Big Ten title in 1988...at UM he played with major leaguers Dan Wilson, Brent Gates, and Brian Raabe.
- A 1986 graduate of Arundel High School (Gambrills, Md.), he played baseball, basketball, football
 and golf...voted Man of the Year by the Boys and Girls Clubs of Maryland, he was presented
 the award by the governor.

Personal/Misc

• He and his wife, Jennifer, have a son, Trey (1/6/00) and recently became parents to twins on Sept. 17, 2004 (daughter Avery, son Chase).

YR	CLUB	W - L	ERA	G	GS	CG	SHO	sv	IP	Н	R	ER	HR	НВ	ВВ	IB	SO	WP	вк
1989	Elizabethton	1 - 2	4.50	6	3	0	0	1	22.0	20	11	11	1	1	8	0	32	1	1
	Kenosha	2 - 1	1.65	6	6	1	1	0	43.2	25	9	8	3	1	16	0	40	1	0
1990	Visalia	8 - 0	1.43	10	10	0	0	0	63.0	39	13	10	2	0	16	0	92	0	2
	Orlando	12 - 3	2.45	17	17	4	1	0	121.1	94	40	33	11	5	31	0	94	2	0
1991	Portland	9 - 4	3.27	19	17	1	1	0	104.2	101	41	38	6	2	32	1	94	4	0
	MINNESOTA	0 - 1	4.05	7	3	0	0	0	20.0	28	9	9	3	0	7	2	14	1	0
1992	PITTSBURGH	4 - 6	4.48	55	6	0	0	2	86.1	81	46	43	9	2	43	8	77	3	2
1993	PITTSBURGH	3 - 5	5.31	50	7	0	0	1	81.1	82	49	48	10	3	37	0	73	5	0
	Buffalo	0 - 0	0.00	3	0	0	0	0	3.1	3	0	0	0	0	2	0	6	0	0
1994	PITTSBURGH	9 - 10	5.12	24	24	2	0	0	137.0	135	80	78	18	3	49	3	122	2	0
1995	PITTSBURGH	13 - 8	3.43	31	31	5	1	0	209.2	221	91	80	20	3	45	3	150	6	0
1996	PITTSBURGH	14 - 6	3.05	27	27	1	0	0	182.2	186	67	62	21	3	34	2	131	2	1
	ATLANTA	2 - 3	5.59	6	6	1	0	0	38.2	40	26	24	5	0	14	0	18	1	0
1997	ATLANTA	20 - 5	2.97	34	34	4	4	0	233.1	204	87	77	18	6	49	5	172	3	0
1998	ATLANTA	16 - 11	3.55	32	31	5	2	0	210.1	196	91	83	25	6	60	3	165	6	1
1999	Indianapolis	2 - 0	4.67	3	3	0	0	0	17.1	11	9	9	2	1	2	0	9	0	0
	CINCINNATI	9 - 5	4.27	20	19	0	0	0	111.2	95	54	53	23	4	40	3	76	4	0
2000	CINCINNATI	8 - 2	3.52	18	18	0	0	0	117.2	111	48	46	15	3	50	3	88	3	0
	NEW YORK-AL	7 - 7	5.81	16	15	1	0	0	91.1	99	61	59	16	2	31	1	58	4	1
2001	COLORADO	9 - 8	5.38	30	30	0	0	0	170.2	192	107	102	29	7	60	3	139	2	0
2002	COLORADO	8 - 11	5.26	35	28	1	0	0	164.1	170	101	96	26	10	63	5	111	4	1
2003	Visalia	1 - 0	0.00	2	2	0	0	0	10.0	4	0	0	0	1	2	0	13	1	0
	Colorado Springs	3 - 0	3.38	4	4	0	0	0	24.0	28	10	9	2	0	4	0	16	0	0
	COLORADO	2 - 4	7.90	7	7	0	0	0	35.1	47	31	31	12	1	12	0	21	1	0
2004	COLORADO							D	id Not Pi	tch - Inj	ured								
Minor	League Totals	38 - 10	2.59	70	62	6	3	1	409.1	325	133	118	27	11	113	1	396	9	3
Ameri	can League Totals	7 - 8	5.50	23	18	1	0	0	111.1	127	70	68	19	2	38	3	72	5	1
Nation	al League Totals	117 - 84	4.16	369	268	19	7	3	1779.0	1760	878	823	231	51	556	38	1343	42	5
Major	League Totals	124 - 92	4.24	392	286	20	7	3	1890.1	1887	948	891	250	53	594	41	1415	47	6

- 1-Selected by the Minnesota Twins in the third round of the 1989 June Draft...signed by Angelo Giuliane.
- 2-Acquired by the Pittsburgh Pirates along with OF Midre Cummings in exchange for LHP John Smiley March 17, 1992.
- 3-Acquired by the Atlanta Braves from Pittsburgh in exchange for 1B Ron Wright and a player to be named on Aug. 28, 1996 (RHP Jason Schmidt Aug. 30, 1996).
- 4-Acquired by the Cincinnati Reds from Atlanta along with OF Michael Tucker and RHP Rob Bell in exchange for 2B Bret Boone and LHP Mike Remlinger on Nov. 10, 1998.
- 5-Acquired by the New York Yankees from Cincinnati along with OF Mike Frank in exchange for INF Drew Henson, OF Jackson Melian, RHP Brian Reith and LHP Ed Yarnell on July 12, 2000.
- 6-Signed by the Colorado Rockies as a free agent (5-year deal) on Dec. 4, 2000.
- 7-Signed by the Tampa Bay Devil Rays as a free agent on February 7, 2005.

TONY SAUNDERS COURAGE AWARD

The Tony Saunders Courage Award, created in 2000, is given annually to a local student/athlete who best exemplifies the courage, character, competitive desire and fighting spirit of the former Rays pitcher.

Student/athletes who have either demonstrated extraordinary effort or excelled in their sport while overcoming any form of adversity merit consideration.

The winner receives a \$2,500 scholarship from the Rays of Hope Foundation, the charitable foundation of the Tampa Bay Devil Rays.

Saunders, who pitched for the Rays in 1998 and 1999, broke the humerus bone in his pitching arm on May 26, 1999 while throwing a pitch for the Rays against the Texas Rangers at Tropicana Field. He made a valiant comeback attempt in 2000, but his courageous effort ended August 24 when the 26-year-old suffered a fracture of the same bone while pitching on a rehabilitation assignment for the Class A Florida State League St. Petersburg Devil Rays.

Past winners include: Josh Freemyer (Olympia HS)-2004, Beth Taylor (Seminole HS) - 2003, Justin Losh (Wesley Chapel HS) 2002, John Clewis (Wharton HS)-2001.



Hideo Right-Hande@itcher

Hideo Nomo Born:8-31-68

Bats:R Throws:R HT: 6'2" Birthplace:Osaka, Japan

WT: 235

Residence:Tokyo, Japan

Acquired: Signed as a free agent on January 27, 2005

Tenure: 9 years, 130 days



Career

- In 1995, became the first Japanese-born player to join a Major League team after playing professionally in Japan's Central or Pacific Leagues...Of the 343 games that have been won by Japanese pitchers in the major leagues all-time, he's won 1/3 of them (118)...Next is the Mariners' Shigetoshi Hasegawa with 44.
- · Has averaged 8.93 strikeouts per nine innings pitched in his Major League career, 6th best alltime among pitchers with 1,000 or more innings and 4th best among active pitchers behind Randy Johnson (11.12), Kerry Wood (10.43) and Pedro Martinez (10.40)...Six times during his career he has finished in the top 4 in his league in strikeouts per 9 innings.
- Has won 12 or more games seven times in his career including a career best 16 three times, all with the Dodgers.
- · Is one of four pitchers in Major League history to toss a no-hitter in both the National and American League, joining Cy Young, Jim Bunning and Nolan Ryan...Is the only pitcher to ever throw a no-hitter at Colorado's Coors Field having done so on Sep 17, 1996...ls one of only 26 pitchers all-time to throw 2 or more no-hitters... Also has a pair of one-hitters.
- Has allowed 7.84 hits per 9 innings, 7th best among active pitchers (min. 1,000 IP)...Has almost the same career numbers as Hall of Famer Whitey Ford (7.85 hits per 9 innings).
- His .551 winning percentage as a Dodger (81-66) is 13th best all-time among Dodgers' starting pitchers (minimum 100 starts)...Ranks just behind Don Drysdale (.552) and just ahead of Fernando Valenzuela (.549).
- Is one of six pitchers all-time to win AL and NL strikeouts crowns joining Cy Young, Jim Bunning, Rube Waddell, Nolan Ryan and Randy Johnson...Led the NL as a rookie in 1995 with LA and with the Red Sox in 2001...only 4 other rookies have led their league since 1969: Dwight Gooden (1984), Mark Langston (1984) and Fernando Valenzuela (1981).
- · Also is one of 12 pitchers in Major League history to register 200+ strikeouts in a season in both leagues...Has had 4 seasons of 200+ strikeouts...Among active pitchers only Roger Clemens (12), Randy Johnson (11), Pedro Martinez (8) and Curt Schilling (5) have had more.
- Ranks 6th in the majors with 1,856 strikeouts over the last 10 seasons (since entering the league in 1995)...Prior to 2004, he had fanned the 5th most batters in the majors between 1995 and 2003, his first nine years in the league...Only Randy Johnson (2,541), Pedro Martinez (2,157), Curt Schilling (2,0-38) and Roger Clemens (1,898) had more than Nomo's 1,802 during that span.
- Has struck out 10 or more batters in a game a total of 31 times...Last time was Aug 27, 2002 when he fanned 10 in a no decision vs. Arizona.

All-Time Career Leaders, Strikeouts/9 IP	Strikeout Leaders, Last 10 Years, 1995-2004	Active Career Leaders, Hits/9 IP (minimum 1,000 IP)
1. Randy Johnson	1. Randy Johnson2831 2. Pedro Martinez2384 3. Curt Schilling	1. Pedro Martinez
10. Lee Smith8.73	10. Chuck Finley1436	10. Chan Ho Park8.01

2004 Season

- For the 2nd consecutive season was the Dodgers' opening day starter, but was placed on the
 disabled list twice and went 4-11 in 18 starts...Had been 24 games over .500 in his career
 entering the season...It was only his 3rd losing season.
- Suffered a split nail on his right index finger and was inactive May 20-June 7 and was disabled, July 1- Aug 31 with an inflamed right shoulder.
- His 8.25 ERA was the 4th highest since 1900 by a pitcher with 80 or more innings pitched and the highest ever by a pitcher with 15 or more decisions...Among pitchers with 80 or more innings only Steve Blass in 1973 (9.81, IP-89), Todd Van Poppel (9.06, IP-99.1) and Jimmy Haynes (8.29, IP-89) both in 1996, have been higher.
- Allowed more hits than innings pitched for only the 2nd season in his 10-year career (also 2000)...Opponents had batted only .231 off him prior to 2004, but hit .312 off him in 2004.
- Allowed 18 home runs in 84 innings...Only 8 other pitchers all-time have allowed 18 or more home runs in a season while pitching that few innings...Included is the Rays' Doug Waechter last season (20 HRs in 70.1 IP).
- Posted a 10.87 ERA in day games and was 0-6...The previous season his 0.83 ERA during day games was the lowest in baseball since 1960.
- Lost his opening day start 8-2 to San Diego (IP-5, H-7, ER-7), the first of six starts in which he
 would give up six or more earned runs.
- After the loss in the opener, he won three straight starts improving to 3-1 with a 9-4 win at Colorado on April 21 (IP-6, H-9, ER-4)...Went 1-10 over his last 14 starts of the season sandwiched around two stints on the DL...Suffered a career-worst 10-game losing streak from April 27-Sept. 1...Snapped the slide with an 8-2 win over Arizona on Sep 7 (IP-6, H-5, ER-2, BB-2, SO-6), his first win since April 21.
- Had 3 starts where he lasted exactly 1.1 innings including a loss at Philadelphia on May 19 when
 he was forced to leave the game in the second with a split finger nail on his right index finger.
- Lost 6-2 to the Yankees on June 19...allowed four runs on four hits in 7.0 innings...the big blow
 was a three-run home run to Hideki Matsui in the first...Nomo also hit his fourth career home
 run in the game.

Highlights

■ The righthander led the 2003 Dodger staff and tied for fifth in the National League with 16 victories, equaling his career high (1996, 2002)...his 3.09 ERA was sixth-best in the NL as were his 218.1 innings...Was 9th in the NL in strikeouts (177)...Allowed three earned runs or less in 24 of his 33 starts...the Dodgers scored just 13 total runs in his 13 losses...Pitched a complete-game 8-0 shutout (IP-4, BB-1, SO-7) at Arizona on March 31, beating Randy Johnson....It was the first complete-game shutout by a Dodger pitcher on Opening Day since Fernando Valenzuela accomplished the feat against Houston on April 19, 1981, and only the fourth in L.A. Dodger history (also Sandy Koufax in 1964 and Don Sutton in 1974).

- On April 20 vs. San Franciso he defeated the Giants 16-4 for his 100th career victory....Did not pitch from Sept. 2-14 due to inflammation in his right rotator cuff.
- Returned to the Dodgers in 2002, posting a team-leading 16 victories...won his last seven decisions and did not lose after July 16 vs. St. Louis, a span of 14 starts...the club won 22 of his last 26 starts, while Nomo went 14-1 with a 3.24 ERA (62 ER/172.0 IP) over that span...the Dodgers scored a total of seven runs in his six losses, being shut out three times... combined with Paul Quantrill and Eric Gagne to shut out Randy Johnson and the Arizona Diamondbacks 4-0 on July 1 in Phoenix.
- Pitched a 3-0 no-hitter in his first start of the 2001 season and in his Boston debut on April 4 at Baltimore, the earliest a no-hitter has been thrown in a major league season...allowed three walks and struck out 11 in the 110-pitch masterpiece...it was the first no-hitter by a Red Sox pitcher since Dave Morehead on Sept. 16, 1965...it was also the first time a pitcher had tossed a no-hitter in his first start for a team since former Devil Ray Wilson Alvarez of the Chicago White Sox at Baltimore on Aug. 11, 1991... Led the AL with 220 strikeouts...won 2-0 on April 26 vs. Minnesota, allowing one hit in seven innings, taking a no-hitter into the seventh inning until surrendering a single to Torii Hunter....pitched a one-hitter on May 25 vs. Toronto, striking out a season-high 14 batters and retiring 27 of 28 batters faced...struck out seven consecutive batters from the sixth to eighth innings, one shy of the AL record of eight, set by Roger Clemens, Ron Davis and Nolan Ryan...became the first Major League pitcher to hurl a no-hitter and one-hitter in the same season since Kevin Brown did it for the Florida Marlins in 1997.
- Signed as a free agent with Detroit in **2000** and pitched the entire season with the Tigers, striking out a team-high 181 batters...named the Tigers' Opening Day starter and defeated Baltimore 7-4 on April 3 to become the first Japanese pitcher to start an Opening Day game.
- Signed to a minor league contract in 999 by Milwaukee on April 29 and went on to lead the Brewers with 12 wins and 161 strikeouts...had gone to spring training with the New York Mets, but was released on March 26...signed a minor league contract with the Chicago Cubs on April 2...made three starts for Triple-A lowa before being granted his release on April 23...His strikeout of Jay Bell vs. Arizona on Sept. 8 was the 1,000th of his career...the milestone came in his 147th game, making him the third fastest Major Leaguer to reach the 1,000-strikeout plateau behind Roger Clemens (143 games) and Dwight Gooden (145 games).
- Split the **1998** season pitching for the Dodgers and Mets, following offseason arthroscopic surgery on his right elbow.
- ■Led Dodger pitchers in **1997** with 233 strikeouts, 207.1 innings pitched and tied Chan Ho Park for the team lead in wins (16)... became the fastest pitcher in Major League history to record 500 strikeouts when he accomplished the feat in 444.2 innings with a strikeout of Luis Castillo on April 25 at Florida...broke Dwight Gooden's previous mark of 500 strikeouts in 445.1 innings...it took Nomo 66 games to reach the mark and Gooden only 61.
- Made Major League history in his start on June 18 vs. Anaheim when he and Angels' reliever Shigetoshi Hasegawa became the first players born in Japan to appear in the same game...neither pitcher had a decision in the Dodgers' 7-5 victory... Reached the 200 strikeout plateau for the third straight season, matching Dwight Gooden of the New York Mets (1984-86) as the only pitchers in the modern era to fan 200 or more in their first three Major League seasons....underwent arthroscopic surgery on Oct. 7 to remove calcium deposits near his right elbow...the surgery was performed by Dr. Frank Jobe at Centinela Hospital Medical Center.
- Finished fourth in the 1996 NL Cy Young Award voting behind Atlanta's John Smoltz, Florida's Kevin Brown and St. Louis' Andy Benes...pitched the 20th no-hitter in Dodger franchise history and seventh in Los Angeles Dodger history on Sept. 17 at Colorado...became the first and only Major League pitcher to toss a no-hitter in hitter-friendly Coors Field...was forced to pitch from a stretch from the third inning on after a two-hour rain delay made the mound slippery...walked four and struck out eight...became the first Dodger pitcher to record 200 or more strikeouts in each of his first two seasons and the first Dodger pitcher to register 200 or more strikeouts in back-to-back seasons since Don Sutton in 1972-73...pitched a three-hit 1-0 shutout in Dodgers' home opener on April 8 vs. Atlanta...it was the first com-

plete-game shutout by a Dodger pitcher in the home opener since Fernando Valenzuela accomplished the feat in 1981 vs. Houston...struck out a career-high 17 batters in his next start on April 13 vs. Florida, a complete-game 3-1 victory...became the 25th pitcher in Major League history to strike out 17 or more batters in a game.

- ■Won 1995 NL Rookie of the Year...led the Majors with a .182 opponent's batting average and was first in the NL with 236 strikeouts and three shutouts...finished second to Atlanta's Greg Maddux (1.63) in ERA...narrowly won the NL Rookie of the Year Award by defeating Atlanta's Chipper Jones by 14 votes...allowed just 124 hits over 191.1 innings for an average of 5.83 hits per nine innings, second all time behind Sandy Koufax with a 5.59 average in 1965...Earned a no-decision after allowing no runs in 5.0 innings in his Major League debut on May 2 at San Francisco, which the Giants won 4-3 in 15 innings...collected no-decisions in his next four starts, tying him with the New York Mets' Bob Moorehead in 1962 and Oakland's Dave Otto in 1988 for most consecutive no decisions as a starter when beginning a career.
- Earned his first Major League win, a 2-1 victory vs. the New York Mets on June 2, by allowing
 one run on two hits in 8.0 innings...set a Dodger franchise rookie record by striking out 16
 Pittsburgh Pirates on June 14 at Dodger Stadium...also set the Dodgers' rookie record for
 most strikeouts in a season with 236, passing Don Sutton's total of 209 in 1966...set a Dodger
 record by striking out a total of 50 batters in four consecutive starts from June 14-29, passing
 Sandy Koufax' 39 strikeouts in a four-game stretch.
- Struck out 13 or more batters five times and 10 or more 11 times in his 28 starts...recorded his first Major League complete game shutout on June 24 vs. San Francisco, 7-0.
- Named the NL Player of the Month for June as he went 6-0 with a 0.89 ERA...became the first
 rookie to win six games in a month since Cincinnati's Tom Browning in 1985 and Detroit's Mark
 Fidrych in 1976.
- Started for the NL and fanned three over 2.0 scoreless innings at the All-Star Game at Texas, becoming the first player born in Japan to be selected to the Midsummer Classic...became the first ML rookie to start the All-Star Game since Fernando Valenzuela in 1981.
- Won seven straight decisions from June 2-July 15, the first Dodger to win seven consecutive games since Orel Hershiser won 11 straight and Fernando Valenzuela and Bob Welch each won eight straight in 1985.
- Collected his first career hit on July 15 vs. Florida off former Devil Ray Bobby Witt...did not bat in
 Japan's Pacific League because of the designated hitter rule...pitched a one-hitter and struck out 11
 on Aug. 5 at San Francisco in the Dodgers' 3-0 win...had a perfect game until he surrendered an infield
 single to Royce Clayton with one out in the eighth inning...allowed one earned run and fanned 11 to
 pick up the win on Sept. 30 at San Diego to clinch the NL West Division for the Dodgers.

Japan Career

- Signed by the Dodgers as a free agent on Feb. 13, 1995, after retiring from Japanese professional baseball following the 994 season…became the first Japanese-born player to join a Major League team after playing professionally in Japan's Central or Pacific Leagues…was a five-time all-star for the Kintetsu Buffaloes and led the league in strikeouts and wins in four of the five seasons.
- In his final season pitching for Kintetsu in the Japanese Pacific League, went 8-7 with a 3.63 ERA
 before his season was cut short with tendinitis in his right shoulder...finished his Japanese career
 with 1,204 strikeouts in 1,051.1 innings, registering more strikeouts than innings pitched in all five
 seasons pitching for Kintetsu...pitched six complete games in his 17 starts and 80 in 134 career
 starts in Japan (60 percent).
- In <u>1993</u>, led the Japanese Pacific League in wins and strikeouts (276)...reached the 1,000 strikeout plateau in his career faster than any other player in the history of professional baseball in Japan...set a Pacific League record after striking out 10 or more batters in five consecutive starts.
- In **1992**, led the league with a career-best 18 wins and with 238 strikeouts...threw 17 complete games and a career-best five shutouts...went 0-1 in three games against the Major League All-Star

team that toured Japan in October and November, allowing six runs while fanning 11 in eight innings.

■ First season in the majors with Kintetsu in **1990** following four seasons pitching for Shin-Nitte Tsu in the Industrial League...went 18-8 with a 2.91 ERA for the Buffaloes and led the league in wins, ERA and strikeouts (287)...won the Pacific League's Most Valuable Player Award, Sawamura Award (Japan's Cy Young Award), Rookie of the Year Award and Prime Minister Award...tied a Japanese record for most strikeouts in a game when he fanned 17 on April 29, 1990...was 1-1 in three relief outings against the Major League All-Star team that visited Japan.

Personal

- He and his wife, Kikuko, have two children, Takahiro and Yoshitaka.
- · Graduated from Seijyo Kogyo High School in 1986.
- Was a member of Japan's national baseball team that won a silver medal at the 1988 Olympics in Seoul, Korea.
- · Nicknamed "The Tornado" because of his distinctive pitching delivery.
- Was extremely popular in Japan during his rookie season in 1995 as NHK-TV televised his games on giant big-screen televisions on streets and buildings in high-traffic areas in 13 Japanese cities...a 12-hour TV special on Nomo ran on New Year's Eve in Japan...was greeted by an estimated 1,000 fans at Narita Airport outside of Tokyo when he returned to Japan following his rookie season...on Dec. 1, 1995 he became just the second athlete to receive the honorable Kikuchi Award, given to individuals who are instrumental in introducing the Japanese culture to other countries.
- Appeared on stage with the Eagles at a concert at the Tokyo Dome on Nov. 15, 1995.
- Was selected as the top sports story of 1995 in Japan by Kyodo News Service and The Daily Yomiuri...also selected as the third-biggest news event in 1995.
- Has appeared in commercials for Jive Coffee, Nike, Toyota and Sumitomo Life Insurance.

YR	CLUB	W - L	ERA	G	GS	CG	SHO	sv	IP	Н	R	ER	HR	НВ	ВВ	ΙB	SO	WP	ВК
1990	*Kintetsu	18 - 8	2.91	29	27	21	2	0	235.0	-	-	76	-	-	109	-	287	-	-
1991	*Kintetsu	17 - 11	3.05	31	29	22	4	1	242.1	-	-	93	-	-	128	-	287	-	-
1992	*Kintetsu	18 - 8	2.66	30	29	17	5	0	216.2	-	-	64	-	-	117	-	228	-	-
1993	*Kintetsu	17 - 2	3.70	32	32	14	2	0	243.1	-	-	100	-	-	148	-	276	-	-
1994	*Kintetsu	8 - 7	3.63	17	17	6	0	0	114.0	-	-	46	-	-	86	-	126	-	-
1995	Bakersfield	0 - 1	3.38	1	1	0	0	0	5.1	6	2	2	0	1	1	0	6	1	0
	LOS ANGELES	13 - 6	2.54	28	28	4	3	0	191.1	124	63	54	14	5	78	2	236	19	5
1996	LOS ANGELES	16 - 11	3.19	33	33	3	2	0	228.1	180	93	81	23	2	85	6	234	11	3
1997	LOS ANGELES	14 - 12	4.25	33	33	1	0	0	207.1	193	104	98	23	9	92	2	233	10	4
1998	LOS ANGELES	2 - 7	5.05	12	12	2	0	0	67.2	57	39	38	8	3	38	0	73	4	1
	NEW YORK (NL)	4 - 5	4.82	17	16	1	0	0	89.2	73	49	48	11	1	56	2	94	9	3
1999	Iowa	1 - 1	3.71	3	3	0	0	0	17.0	12	7	7	1	0	12	0	18	3	0
	Huntsville	1 - 0	0.00	1	1	0	0	0	7.0	5	0	0	0	0	1	0	7	0	0
	MILWAUKEE	12 - 8	4.54	28	28	0	0	0	176.1	173	96	89	27	3	78	2	161	10	1
2000	DETROIT	8 - 12	4.74	32	31	1	0	0	190.0	191	102	100	31	3	89	1	181	16	0
2001	BOSTON	13 - 10	4.50	33	33	2	2	0	198.0	171	105	99	26	3	96	2	220	6	0
2002	LOS ANGELES	16 - 6	3.39	34	34	0	0	0	220.1	189	92	83	26	2	101	5	193	6	0
2003	LOS ANGELES	16 - 13	3.09	33	33	2	2	0	218.1	175	82	75	24	1	98	6	177	11	0
2004	LOS ANGELES	4 - 11	8.25	18	18	0	0	0	84.0	105	77	77	19	4	42	1	54	3	0
	Las Vegas	1 - 1	5.71	4	4	0	0	0	17.1	22	11	11	4	0	8	0	25	1	0
Minor	League Totals	2 - 2	2.76	5	5	0	0	0	29.1	23	9	9	1	1	0	14	31	4	0
American League Totals		21 - 22	4.62	65	64	3	2	0	388.0	362	207	199	57	6	185	3	401	22	0
Nation	nal League Totals	97 - 79	3.90	236	235	13	7	0	1483.1	1269	695	643	175	30	668	26	1455	83	17
Major	League Totals	118 - 101	4.05	301	299	16	9	0	1871.1	1631	902	842	232	36	853	29	1856	105	17

*Not included in totals

¹⁻Signed as a free agent by the Los Angeles Dodgers, Feb. 13, 1995.

²⁻Acquired by the New York Mets along with RHP Brad Clontz from the Dodgers in exchange for RHP Dave Milcki and RHP Greg McMichael, June 4, 1998.

³⁻Signed as a free agent by the Chicago Cubs, April 2, 1999.

⁴⁻Signed as a free agent by the Milwaukee Brewers, April 29, 1999.

⁵⁻Signed as a free agent by the Detroit Tigers, Jan. 21, 2000.

⁶⁻Signed as a free agent by the Boston Red Sox, Dec. 15, 2000.

⁷⁻Signed as a free agent by the Los Angeles Dodgers, Dec. 20, 2001.

⁸⁻Signed as a free agent by the Tampa Bay Devil Rays, Jan. 27, 2005.



Luis

Infielder

Ordaz

Luis Javier Ordaz Born: 8-12-75 Bats: R Throw

Throws: R **HT:** 5'11" **WT:** 170

Birthplace:Maracaibo, VZ Residence:Maracaibo, VZ

Acquired: Signed as a free agent on Feb. 9, 2004

Tenure: 3 years, 23 days Signing Scout: Miguel Nava 6

X-Ray Report

Luis became the 100th Venezuelan-born player to appear in the majors when he debuted with St. Louis in 1997.

2004 Season

- Hit .255 in 103 games for Triple-A Durham in his debut season with the Devil Rays' organization...Had just 11 walks in 386 plate appearances...Did not draw a walk from July 20-Sept. 2, a span of 39 games.
- Hit safely in 10 of his first 12 games (.362, 17-47) with 7 doubles.
- Carried a .303 average in 41 games as a shortstop compared to a .145 mark as a third baseman (25 G) and .277 as a second baseman (36 G).
- Went 3-for-4 stroking three doubles on July 27 vs. Charlotte...Was part of a brief 5-game hit streak (.555, 10-18) in which he scored a run in 5 straight games July 22-28 (8 runs scored total).
- Batted .400 (6-15) with a double and a RBI for the Bulls in 5 postseason games.

- Appeared in just 49 games for Triple-A Omaha in **2003** after missing over two months with injuries.
- Played in the season's first two games before a left hand strain landed him on the disabled list Apr. 6-June 9...Returned for 2 games then went back on the DL for a week with a left heel contusion June 15.
- Was 0-for-4 in his first game back then hit in the next 7 straight (.333, 11-33).
- Finished the year with a .242 average (43-178) appearing in games at shortstop (23), second base (21) and third base (8).
- ■Went to Spring Training with the Chicago Cubs in 2002 and played 61 games for Iowa (AAA) before being released on July 1.
- Was signed by the Royals the same day and assigned to Omaha (AAA)...Hit .309 (42-136) in 35 games with 19 RBI.
- Had his contract purchased by Kansas City on Aug. 13...Played in 33 games for KC and hit .223.
- ■Appeared in 28 games for KC in 2001 hitting .250 (14-56) with 3 doubles and 4 RBI...Spent most of the 1st half of the season on the DL with a strained left quadriceps muscle.
- Made the Royals Opening Day roster...went on the DL on May 18 and returned to the active roster July 1 after a 14-game injury rehab stint at Omaha (AAA).
- Was designated for assignment Aug. 23 and outrighted to Omaha, but did not play in any additional Triple-A contests.
- ■Was a member of Arizona's Opening Day 25-man roster in **2000** but was designated for assignment following the season's 1st game.

- Claimed by Kansas City off waivers from the Arizona Diamondbacks on April 5.
- Made 27 starts for the Royals 12 at shortstop and 15 at second base...committed just 1 error (Sept. 20 at SS).
- Knocked in a career-high 3 runs at Oakland on June 24.
- Delivered the game-winning single to score Johnny Damon in the bottom of the 9th for a 7-6 win over the Tigers on Sept. 26.
- Made his first major league Opening Day roster with the Cardinals in 1999.
- Played in 10 games with St. Louis with his lone hit and RBIs occurring in the season opener against Milwaukee, knocking in a pair of runs with a single.
- Optioned to Memphis April 19...Hit .285 with the Triple-A Redbirds, ranking 3rd among all Triple-A shortstops.
- · Acquired by Arizona on Dec. 15 in exchange for outfielder Dante Powell.
- Saw his most extensive duty in the majors during the **1998** season, playing 57 games with the Cardinals.
- Batted .203 (31-153) with 5 doubles and 8 RBI over 3 stints with St. Louis (May 27-June 9, June 24-July 17 and Aug. 2 through season's end).
- Hit safely in 11 of his last 14 games with the Cardinals for a .349 clip (15-for-43), featuring a career-high 8-game hitting streak from Sept. 13-20.
- Batted .290 in 59 games at Memphis after beginning the year on the DL with a strained back.
- Made the jump from Double-A to the majors in September 1997, his 1st taste of big league action.
- Was recalled from Arkansas (AA) on Sept. 1...ML debut came on Sept. 3 vs. the White Sox, but
 did not collect his 1st hit until Sept. 20 (5th game), when he picked up 3 hits, including a double plus a stolen base against the Pirates.
- Batted .287 (112-390) for the Travelers of the Texas League...Ranked 5th in the league with a 10.98 K/TPA ratio...Fanned just 41 times in 450 total plate appearances
- Finished 3rd on the St. Pete club (A) with a .272 average in his 1st season in the Cardinals chain in 1996.
- Collected a season-high four hits July 22 at Dunedin kicking off a 10-game hitting streak through Aug. I...Batted .415 (17-41) and drove in 8 runs during the streak.
- Played at Charleston, WV, in **1995** finishing 2nd among South Atlantic League shortstops with a .954 fielding percentage...Committed 14 fewer errors (22) than any other shortstop with at least 110 games played.
- Was part of a 3-team trade on Dec. 4, 1995, going to the Cardinals for outfielder Andre King, while St. Louis also received outfielder Miguel Mejia from the Royals and Kansas City received Mike Remlinger from the Reds.
- Played just 9 games with Single-A Charleston in 1994 before becoming the full-time shortstop at Princeton (R).
- Led the Appy League with 173 assists and 277 total chances and was named to the league's All-Star team.
- Signed as a non-drafted free agent by Cincinnati on Jan. 27, 1993 at age 17.
- Finished 2nd in the Appalachian League with 7 triples with Princeton (R).

Personal/Misc

Graduated from Santa Maria Gorette High School (Maracaibo, Venezuela) in 1992.

Year	Club	AVG	G	AB	R	Н	2B	3B	HR	RBI	SH	SF	НВ	ВВ	IBB	SO	SB	CS	GDP	SLG	OBP	Е
1993	Princeton	.300	57	217	28	65	9	7	2	39	0	5	2	7	2	32	3	1	2	.433	.320	13
1994	Charleston-WV	.226	9	31	3	7	0	0	0	0	1	0	1	1	0	4	1	0	1	.226	.273	7
	Princeton	.246	60	211	33	52	12	3	0	12	5	1	2	10	1	27	7	5	2	.332	.286	24
1995	Charleston-WV	.231	112	359	43	83	14	7	2	42	8	4	6	13	1	47	12	5	10	.326	.267	22
1996	St. Pete	.272	126	423	46	115	13	3	3	49	7	6	1	30	0	53	10	5	10	.338	.317	21
1997	Arkansas	.287	115	390	44	112	20	6	4	58	7	6	2	22	1	39	11	10	19	.400	.324	33
	St. Louis	.273	12	22	3	6	1	0	0	1	0	0	0	1	0	2	3	0	0	.318	.304	1
1998	Memphis	.290	59	214	29	62	9	2	6	35	4	1	1	16	0	20	3	3	6	.435	.341	14
	ST. LOUIS	.203	57	153	9	31	5	0	0	8	4	0	0	12	1	18	2	0	3	.235	.261	12
1999	St. LOUIS	.111	10	9	3	1	0	0	0	2	1	0	0	1	0	2	1	0	0	.111	.200	3
	Memphis	.285	107	362	31	103	25	4	1	45	3	9	4	24	2	40	3	4	12	.384	.328	23
2000	KANSAS CITY	.221	65	104	17	23	2	0	0	11	4	3	1	5	0	10	4	2	6	.240	.257	1
2001	KANSAS CITY	.250	28	56	8	14	3	0	0	4	2	1	1	3	0	8	0	0	1	.304	.295	3
	Omaha	.308	14	52	5	16	1	0	1	4	2	0	3	2	0	10	3	0	2	.385	.368	2
2002	Iowa	.273	61	194	22	53	10	0	1	14	4	0	1	9	1	21	5	2	2	.340	.309	12
	Omaha	.309	35	136	25	42	11	4	2	19	2	2	1	9	0	16	4	1	6	.493	.351	3
	KANSAS CITY	.223	33	94	11	21	2	0	0	4	4	1	0	12	0	13	2	3	2	.245	.308	2
2003	Omaha	.242	49	178	15	43	13	0	0	21	3	4	1	11	0	19	3	0	8	.315	.284	5
2004	Durham	.255	103	361	39	92	27	6	3	34	8	4	2	11	0	51	1	4	11	.388	.278	14
	eague Totals	.270	907	3128	363	845	164	42	25	372	54	42	27	165	8	379	66	40	91	.373		194
Major L	eague Totals	.219	205	438	51	96	13	0	0	30	15	5	2	34	1	53	12	5	12	.249	.276	22

¹⁻Signed as a non-drafted free agent by the Cincinnati Reds, Dec. 17, 1992...signed by Miguel Nava.

⁷⁻Signed as a free agent by the Tampa Bay Devil Rays, Feb. 9, 2004.



Chad Right-Hande Pitcher Orvella

HT: 5'11"

Chad Robert Orvella
Born: 10-1-80

Bats:R Throws:R

Birthplace:Renton, WA ResidenceSammamish. WA

Acquired: Selected in the 13th round of the 2003 June Draft

Tenure: Signed through 2005 **Signing Scout:** Hank King

74

WT: 190

2004 Season

- Tampa Bay's Minor League Pitcher of the Year appeared in 45 games making stops in Charleston (A), Bakersfield (A), Montgomery (AA) and Durham (AAA).
- Was a combined 1-1 with a 1.71 ERA converting 12 of 13 save opportunities...His ERA never reached higher than the 1.92 mark he hit on Aug. 3.
- Led all minor league relievers with 116 strikeouts over 73.2 innings while walking just 10...His
 14.17 strikeouts/9 IP ratio was the 6th highest in all of minor league baseball...Recorded at least
 one strikeout in all but four appearances and struck out more batters than he allowed hits in
 36 games, never throwing more than 3.0 innings.
- Held opponents to a .159 batting average (42-for-264)...Opposing hitters managed just a .100 (4-for-40) BA in the month of August.

²⁻Acquired by the St. Louis Cardinals in a three-team deal in which the Cardinals.

sent outfielder Andre King to Reds, the Reds sent LHP Mike Remlinger to Royals and the Royals sent OF Miguel Mejia to St. Louis, Dec. 4, 1995. 3-Acquired by the Arizona Diamondbacks in exchange for outfielder Dante Powell, Dec. 15, 1999.

⁴⁻Claimed on waivers by the Kansas City Royals from the Diamondbacks, April 5, 2000.

⁵⁻Signed as a free agent by the Chicago Cubs, Jan. 20, 2002

⁶⁻Signed as a free agent by the Kansas City Royals, July 1, 2002

- Allowed the first run of his career Apr. 17 at Ashville in his third appearance of the season ending his scoreless streak at 18.0 innings to start his professional career (threw 12.1 scoreless innings at Hudson Valley in 2003).
- Finished the season with Triple-A Durham...Allowed I run, via solo HR, over his 2 appearances with the Bulls...In fact, 7 of the I7 runs he allowed all year came via the home run.
- Threw 7.0 shutout, no-hit innings in six games with Double-A Montgomery where he fanned 14 of the 22 batters he faced, notching four saves.
- Incurred his only professional loss July 13 with Bakersfield (A) after giving up a career-high 3 earned runs against High Desert (Brewers)...Was 0-1, 4 saves with the Blaze (3.06 ERA, 24 K, 4 BB).
- Began the season with Single-A Charleston where he was I-0 with 4 saves and a I.33 ERA (IP-47.1, ER-7)...Allowed just 4 ER over his final 25.0 IP (I4 G) before being promoted.
- Fanned a career-most 7 batters in 2.2 IP June 5 vs. Rome (Braves).
- · Selected as a SAL midseason All-Star...Earned the save in the game with a perfect 9th inning.
- Named the organization's pitcher of the month for May after working to a 0.60 ERA (I-ER, 15.0-IP)...Did not allow a run May 10-29 (6-G, I1.0-IP).

Career Highlights

- Played in 10 games with Hudson Valley (A) in **2003** before his season ended prematurely due to a partially torn meniscus in his left knee.
- Did not allow a run in 12.1 innings of work...Struck out 15 batters while walking just 1 and held opponents to a .140 average (6-for-43).
- · Led the Renegades with 8 saves.
- · Never allowed more than I hit in any appearance.

Personal/Misc

- Drafted out of North Carolina State University where he was the Wolfpack's starting shortstop.
- Also attended Columbia Basin College in Spokane, Wash...Led his team to the 2001 Northwest Athletic Association of Community Colleges conference title.
- Played ball at Eastlake (WA) HS.

YR	CLUB	W - L	ERA	G	GS	CG	SHO	SV	IP	Н	R	ER	HR	НВ	ВВ	IB	so	WP	вк
2003	Hudson Valley	0 - 0	0.00	10	0	0	0	8	12.1	6	0	0	0	0	1	0	15	0	0
2004	Charleston	1 - 0	1.33	22	0	0	0	4	47.1	28	9	7	4	1	5	0	76	0	0
	Bakersfield	0 - 1	3.06	15	0	0	0	4	17.2	13	7	6	2	1	4	1	24	1	0
	Montgomery	0 - 0	0.00	6	0	0	0	4	7.0	0	0	0	0	1	0	0	14	0	0
	Durham	0 - 0	5.40	2	0	0	0	0	1.2	1	1	1	1	1	1	0	2	1	0
Minor	League Totals	1 - 1	1.47	55	0	0	0	20	86.0	48	17	14	7	4	11	1	131	2	0

1-Selected by the Tampa Bay Devil Rays in the 13th round of the 2003 June Draft...Signed by Hank King.

CIGAR BAR

Thousands have come through the doors of Tropicana Field's Cuesta Rey Cigar Bar, the only one in the major leagues. Sponsored by J.C. Newman, America's oldest national cigar company, this 1,500 square foot plush lounge can seat over 70 people. Its luxurious setting provides a great atmosphere of both fun and relaxation for every sports enthusiast. The Cuesta-Rey Cigar Bar features a special Devil Ray cigar handmade in the Dominican Republic.



Chris Outfielder Singleton

Christopher Verdell Singleton

Born:8-15-72

Bats:L Throws:L HT: 6'2" WT: 220

Birthplace: Martinez, CA

Residence Atlanta, GA

Acquired: Signed as a free agent, January 21, 2005

Tenure: 5 years

SigningScout: Doug McMillian

10

2004 Season

Went to spring training with the Pittsburgh Pirates as a non-roster invite...Contract was terminated after he failed to complete his physical.

- Spent the entire **2003** season with Oakland appearing in 120 games at all three outfield positions.
- Hit .328 (44-134) over the season's first 47 games through June 3...Batted just .180 (31-172) over the remainder of the year.
- Appeared in just 9 spring training games due to a right hamstring injury and surgery to remove
 a cyst from his thyroid...Also missed time Sept. 9-20 due to an aggravated back.
- Led the Orioles and tied for sixth in the American League with 6 triples and tied for second on the club with 30 doubles in **2002**.
- His 20 stolen bases were second on the team to Jerry Hairston's 21... His 90.9% success rate
 in steals was second in the AL only to Derek Jeter's 91.4% among runners with 20 or more
 steals...Had 7 steals of third base, the fourth highest total in the AL.
- Compiled a career-long 15-game hit streak May 6-26 (.407, 24-59, 12 R, 11 RBI).
- Average fell just shy of .300 (.298) in **200** I in his final season with the White Sox.
- Hit .357 (45-126) over the season's final 2 months, including a .417 mark (20-48, 3 HR, 12 RBI) in August.
- Recorded 8 outfield assists and compiled a .991 fielding percentage committing just 3 errors in 321 total chances.
- · Ranked third in the AL with 14 sacrifice bunts.
- Batted in every position in the lineup with his best average coming in the number two slot (.319, 45-126).
- Made his first Opening Day start with the White Sox in **2000**.
- Scored 50.0 percent (83-166) of the time he reached base, the second best ratio in the American League behind teammate Carlos Lee (50.2%)...Sox were 50-15 when he scored a run.
- Was second on the team with 22 steals and was doubled up just once every 85.2 plate appearances, 7th best ratio in the league.
- Collected 9 outfield assists and ranked third among AL centerfielders with a .992 fielding percentage.
- Finished sixth in the American League Rookie-of-the-Year balloting in **1999** after ranking among the top four AL rookies in 13 of 14 offensive categories.
- Led all major league rookies with a .300 average and tops among AL rooks with a .490 slugging percentage.
- Became the first Sox rookie and fourth player in franchise history to hit for the cycle when he
 accomplished the feat July 6 vs. KC (5-for-6, 4 RBI).

- Named to both the Topps and Baseball Digest Rookie All-Star teams and listed as Baseball America's second best rookie position player.
- Batted .345 with runners in scoring position and .435 with RISP and 2 outs...Hit .408 (31-76) against lefthanders.
- Recorded 9 outfield assists and ranked fourth in fielding percentage (.989) among AL centerfielders.
- Made his major league debut April 10 vs. Kansas City and collected his first ML hit the following night in his first career start against KC...Belted his first ML home run May 2 at Anaheim.
- from the New York Yankees in exchange for a player to be named later (RHP Rich Pratt)...Spent the season with Triple-A Columbus...Collected 10 triples, 3rd in the International League and 4th among all minor leaguers...Traded with RHP Alberto Castillo from the San Francisco Giants to the New York Yankees for 3B Charlie Hayes and cash on November 11, 1997...Played with Double-A Shreveport and set minor league bests in average (.317), runs (85), triples (10) and home runs (9)...Split the 1996 season between Shreveport and Triple-A Phoenix...Selected as a Texas League midseason All-Star and named Giants minor league April player of the month...Stole a minor league high 33 bases in 1995 with San Jose (A)...Received a spring training invite as a non-roster player to San Francisco's camp in 1994...Played 113 games with San Jose... Selected by the Giants in the 2nd round of the 1993 June Draft...Made his pro debut with Everett (R) and was voted the number five prospect in the Northwest League by opposing managers.

Personal/Misc

- Is married La Shunda...Has two daughters, Sydney Grace (5/14/99) and Savannah (7/6/03)...He and his wife serve as associate pastors at Hope and Life Church in Atlanta.
- He made monthly visits to Children's Memorial Hospital and Hope Children's Hospital in Chicago in 2001 and worked with Chicago's Inner City Little League in 1999.
- Was drafted out of high school by Houston in the 30th round of the 1990 June Draft but did not sign.
- Is a 1990 graduate of Pinole Valley (CA) High School where he was selected to All-Conference teams as a baseball and football player and All-Bay Area player his senior year...Attended the University of Reno-Nevada, where he played baseball and football...Won three conference football championships as a receiver and batted .300 during his college career.

Year	Club	AVG	G	AB	R	Н	2B	3B	HR	RBI	SH	SF	НВ	ВВ	IBB	SO	SB	CS	GDP	SLG	OBP	Е
1993	Everett	.265	58	219	39	58	14	4	3	18	5	1	1	18	0	46	14	3	3	.406	.322	3
1994	San Jose	.249	113	425	51	106	17	5	2	49	5	3	3	27	0	42	19	6	9	.327	.297	13
1995	San Jose	.277	94	405	55	112	13	5	2	31	5	1	5	17	1	49	33	13	5	.348	.313	7
1996	Shreveport	.298	129	500	68	149	31	9	5	72	3	8	6	24	2	58	27	12	12	.426	.333	4
	Phoenix	.125	9	32	3	4	0	0	0	0	1	0	0	1	0	2	0	0	0	.125	.152	0
1997	Shreveport	.317	126	464	85	147	26	10	9	61	2	9	1	22	4	50	27	11	7	.474	.343	7
1998	Columbus	254	121	413	55	105	17	10	6	45	7	4	4	27	0	78	9	3	7	.387	.304	7
1999	CHICAGO-AL	.300	133	496	72	149	31	6	17	72	4	6	1	22	1	45	20	5	10	.490	.328	4
2000	CHICAGO-AL	.254	147	511	83	130	22	5	11	62	12	4	1	35	2	85	22	7	6	.382	.301	3
2001	CHICAGO-AL	.298	140	392	57	117	21	5	7	45	14	4	1	20	2	61	12	11	5	.431	.331	3
2002	BALTIMORE	.262	136	466	67	122	30	6	9	50	6	5	4	21	0	83	20	2	8	.410	.296	4
2003	OAKLAND	.245	120	306	38	75	24	1	1	36	2	6	1	26	4	55	7	2	2	.340	.301	6
2004								D	id No	t Play	/											
Minor I	_eague Totals	.277	650	2458	356	681	118	43	27	276	28	26	20	136	7	345	129	48	43	.393	.317	41
Major L	eague Totals	.273	676	2171	317	593	128	23	45	265	38	25	8	124	9	329	81	27	31	.415	.311	20

¹⁻Selected by the San Francisco Giants in the second round of the 1993 June Draft...Signed by Doug McMillian.

²⁻Acquired by the New York Yankees from San Francisco along with Alberto Castillo in exchange for Charlie Hayes and cash considerations, Dec. 12, 1997.

³⁻ Acquired by the Chicago White Sox from New York in exchange for a player to be named (Rich Pratt), Dec. 8, 1999.

⁴⁻Acquired by the Baltimore Orioles from Chicago in exchange for Willie Harris, Jan. 29, 2002.

⁵⁻Signed by the Oakland Athletics as a free agent, Dec. 23, 2002.

⁶⁻Signed by the Pittsburgh Pirates as a free agent, Jan. 30, 2004...Contract was voided.

⁷⁻Signed by the Tampa Bay Devil Rays as a free agent, Jan. 21, 2005.



Earl

Bats:R

Infielder

Snyder

Earl Clifford Snyder **Born:** 5-6-76

HT: 6'0"

WT: 200

Birthplace: New Britain, CT

Throws: R

Residence: New Britain, CT

Acquired: Signed as a free agent December 14, 2004

Tenure: 48 days

SigningScout: Bob Lavallee

64

2004 Season

- Was an International League All-Star last season at AAA Pawtucket (Boston)...led the league with 36 home runs and 104 RBI and ranked third with 43 doubles and fourth with 85 runs scored.
- Named Red Sox Minor League Player of the Year by the Boston BBWAA.
- He set Pawtucket's single-season record for RBI and tied the mark for home runs...He also set a franchise mark for doubles, eclipsing Wade Boggs, who had 41 in 1981.
- He was promoted to Boston on Aug. 17 when Kevin Youkilis and David McCarty were DL'd...appeared in one game, Aug. 18 vs. Toronto, going 1-for-4 and starting at 3rd base...was optioned back to Triple A on Aug. 20 when Mark Bellhorn was reinstated from the D.L.
- On three occasions hit two home runs: May 14 at Charlotte (White Sox), May 28 vs. Indianapolis (Brewers) and June 28 at Norfolk (Mets)...had a stretch of homering in 9 of 15 games (9 total) from April 23 to May 8...tallied 23 RBI over that stretch.
- Collected 80 extra-base hits, tops in the IL and third most in minor league baseball.
- Played 94 games at 3rd base, 30 at 1st base, 11 at shortstop and 8 in left field.

Career Highlights

■Led all Red Sox minor leaguers with 22 home runs in 2003 at Pawtucket (3rd in International League)...tied for 4th with 71 RBI...had the 3rd-best HR ratio in the IL (1/21.23)...Spent the majority of the 2002 season at AAA Buffalo but did have 3 stints with the Indians...made his major league debut April 28 at Texas and collected his first ML hit, a pinch-hit off Hideki Irabu...with the Tribe started 10 games at first base, 2 at 3rd base and 1 at DH...his lone ML multi-hit game was a 3-for-4, 2-RBI effort July 24 vs. NYY...belted his lone major league HR in his last appearance of that season, Sep 29 vs. KC off lefty Darrell May...led Buffalo in home runs and RBI...had an 8-RBI game (4-5, 2B, 2-HR) June 13 at Syracuse...was the Mets' organization player of the year in 2001 as he hit .290 between AA Binghamton and AAA Norfolk with 38 doubles, 20 HR and 78 RBI...named to the Florida State League All-Star team in 2000 at Class A St. Lucie... also received the Doubleday award as St. Lucie's player of the year...finished 2nd in the league in extra-base hits (61), doubles (36) and total bases (256); 3rd in HR (25) and RBI (93)...also won Doubleday Award at Captial City (A) in 1999 as he led the South Atlantic League in home runs (28) while finishing 2nd in RBI (97)...led all Mets short-season players with 11 home runs in 1998.

Personal/Misc

 Graduated from Plainville (CT) High School...was a 3-time All-Conference and All-New England selection at the university of Hartford...hit .451 in 1998 at the University of Hartford...holds nine offensive records at Hartford.

Year	Club	AVG	G	AB	R	Н	2B	3B	HR	RBI	SH	SF	НВ	ВВ	IBB	SO	SB	CS	GDP	SLG	OBP	Ε
1998	Pittsfield	.252	71	262	39	66	8	1	11	40	0	1	2	23	0	60	0	1	6	.416	.316	5
1999	Columbia	.267	136	486	73	130	25	4	28	97	0	9	2	55	0	117	2	2	5	.508	.339	13
2000	St. Lucie	.282	134	514	84	145	36	0	25	93	0	8	8	57	6	127	4	4	8	.498	.358	15
2001	Binghamton	.281	114	405	69	114	35	2	20	75	0	3	4	58	5	111	4	2	5	.526	.374	9
	Norfolk	.474	6	19	5	9	3	0	0	3	0	0	1	3	0	1	0	1	0	.632	.565	1
2002	Buffalo	.263	110	400	69	105	29	1	19	66	1	3	6	43	2	96	0	2	6	.483	.341	19
	CLEVELAND	.200	18	55	5	11	2	0	1	4	1	0	0	6	0	21	0	0	1	.291	.279	2
2003	Pawtucket	.255	130	467	61	119	25	1	22	71	2	6	8	24	2	113	0	0	6	.454	.299	11
2004	Pawtucket	.273	136	538	85	147	43	1	36	104	0	6	7	35	3	128	1	1	14	.558	.323	15
	BOSTON	.250	1	4	0	1	0	0	0	0	0	0	0	0	0	1	0	0	1	.250	.250	0
Minor I	League Totals	.270	837	3091	485	835	204	10	161	549	3	36	38	298	18	753	11	13	50	.499	.338	88
Major I	_eague Totals	.203	19	59	5	12	2	0	1	4	1	0	0	6	0	22	0	0	2	.288	.277	2

¹⁻Selected by the New York Mets in the 36th round of the 1998 June Draft...signed by Bob Lavallee.

⁴⁻Signed by the Tampa Bay Devil Rays as a free agent on Dec. 14, 2004.



Brian Right-Handeditcher Sweeney Brian Edward Sweeney

HT: 6'2"

Born: 6-13-74
Bats: R Throws: R

Birthplace:Yonkers, NY

Residence: Yonkers, NY
Acquired: Signed as a free agent on January 19, 2005

Tenure: 73 days

SigningScout:Tom McNamara

69

WT: 202

2004 Season

- Started the year with Triple-A Portland and joined the Padres on three different occasions... spent the previous seven seasons in the Seattle organization...had his contract purchased on May 27, but did not appear in a game before being optioned back to Portland on May 31...was later recalled on June 16 and tallied his first Major League win, defeating Randy Johnson and the Arizona Diamondbacks on June 29...before being optioned back to Portland, Sweeney went 1-0 with a 3.68 ERA (3 ER/7.1 IP) in three games (one start) with the Padres...was recalled for the third time on September 13 and appeared in four contests, including his second start October 2 vs. Arizona's Randy Johnson, he was not figured in the decision.
- Posted an 11-4 record over 24 games at Portland...named to the All-Pacific Coast League team as the top right-handed starter in the league, Portland's lone entry on the 12-man team...his 11 wins ranked tied for fourth in the league while his 3.83 ERA ranked tied for eighth...along with teammates Dennis Tankersley (3.15) and Justin Germano (3.38), Sweeney's 3.83 ERA helped lead the Portland Beavers to the PCL's ERA title with a 3.86 mark...his 110 strikeouts were the 10th best in the PCL, averaging just under five strikeouts an outing...led the club in wins, innings, starts and strikeouts.

Career Highlights

Owns 31 Triple-A wins over the last 3 seasons (2002-2003-2004), more than any other player...
with back-to-back 11 win seasons, his total of 22 are tied with Chris Gissell for second most in
AAA behind Nelson Figueroa (24).

²⁻Was acquired by the Cleveland Indians from New York along with OF Matt Lawton, OF Alex Escobar, RHP Jerrod Riggan and LHP Billy Traber in exchange for 2B Roberto Alomar, LHP Mike Bacsik and 1B Danny Peoples on Dec. 11, 2001.

³⁻Claimed off waivers by the Boston Red Sox from Cleveland on January 17, 2003.

SWEENEY continued

- ■Went 0-0 with a 1.93 ERA (2 ER/9.1 IP) in five games (all in relief) with the Seattle Mariners in 2003...had his contract purchased from the Mariners' Triple-A Tacoma affiliate August 15 and made his Major League debut against the Boston Red Sox the following afternoon...tossed 3.1 innings of one-hit relief in a 5-1 loss...was outrighted back to Tacoma August 19...had his contract purchased for the second time September 2 and was with the Mariners for the remainder of the season.
- ■Was named Tacoma's Most Valuable Pitcher in 2002 by the Mariners' organization after going 9-5 with a 3.80 ERA in 30 games (23 starts)...his ERA ranked eighth among PCL leaders...had two saves and a 1.04 ERA in seven relief appearances and went 9-5 with a 3.98 ERA (59 ER/133.1 IP) in 23 starts...tossed his first career shutout, fanning a season-high 10, in the first game of a June 20 doubleheader at Colorado Springs.
- ■In 2001 went 7-4 with a 3.80 ERA in 37 games (nine starts) with Seattle's Double-A San Antonio affiliate...was 4-2 with a 4.44 ERA as a starter and 3-2 with a save and a 3.19 ERA in 28 relief appearances...struck out 25 against two walks in 26.2 innings during August.
- ■Began the 2000 season at Seattle's Double-A New Haven affiliate before going on the disabled list April 16-May 21 with a right hamstring strain...was promoted to Tacoma June 23...made one relief appearance before landing on the DL again with a right quad strain June 26-July 5...was transferred back to New Haven August 1...allowed just one earned run over his final 18.1 innings.
- Pitched at three different levels in 1999, but spent the majority of the season with New Haven...his final 16 outings came as a starter...Went a perfect 6-0 for Lancaster in 1998...won all four of his starts before suffering a right shoulder strain that kept him out from June 21-September 22...was the recipient of the John Ellis Award, recognizing charitable involvement in the Lancaster community...spent the summer of 1996 pitching for Lafayette of the Independent Heartland Baseball League.

Personal/Misc

• Is a 1996 graduate of Mercy College (NY).

YR	CLUB	W - L	ERA	G	GS	CG	SHO	sv	IP	Н	R	ER	HR	НВ	ВВ	IB	so	WP	BK
1996	Lafayette	6 - 0	2.20	9	5	3	0	0	49.0	32	13	12	4	1	13	1	52	1	0
1997	Lancaster	6 - 3	3.80	40	0	0	0	1	85.1	83	39	36	11	2	21	1	73	8	0
1998	Lancaster	6 - 0	3.63	17	4	0	0	0	52.0	41	26	21	6	1	21	1	48	2	1
1999	Lancaster	0 - 0	6.75	5	0	0	0	0	9.1	14	7	7	4	0	3	0	14	1	0
	New Haven	4 - 6	4.69	23	18	0	0	1	111.1	25	65	58	18	4	31	1	83	4	0
	Tacoma	0 - 2	6.75	5	1	0	0	0	16.0	26	17	12	5	0	2	0	10	1	0
2000	New Haven	4 - 3	3.40	19	7	0	0	1	47.2	49	20	18	3	2	19	0	27	5	0
	Tacoma	0 - 1	6.00	2	1	0	0	0	6.0	9	4	4	2	0	1	0	1	1	0
2001	San Antonio	7 - 4	3.80	37	9	0	0	1	104.1	17	47	44	8	5	23	1	96	7	0
2002	Tacoma	9 - 5	3.80	30	23	1	1	2	142.0	157	67	60	16	3	28	0	113	5	0
2003	Tacoma	11 - 10	4.28	29	21	0	0	0	141.0	165	80	67	17	2	32	0	115	4	0
	SEATTLE	0 - 0	1.93	5	0	0	0	0	9.1	7	2	2	0	1	1	0	7	0	0
2004	Portland	11 - 4	3.83	24	23	0	0	0	138.2	130	65	59	16	1	42	1	110	6	0
	SAN DIEGO	1 - 0	5.65	7	2	0	0	0	14.1	20	9	9	1	0	2	0	10	1	0
Minor	League Totals	64 - 38	3.97	240	112	4	1	6	902.2	948	450	398	110	21	236	6	742	45	1
Ameri	can League Totals	0 - 0	1.93	5	0	0	0	0	9.1	7	2	2	0	1	1	0	7	0	0
Nation	nal League Totals	1 - 0	5.65	7	2	0	0	0	14.1	20	9	9	1	0	2	0	10	1	0
Major	League Totals	1 - 0	4.18	12	2	0	0	0	23.2	27	11	11	1	1	3	0	17	1	0

¹⁻Signed with the Seattle Mariners as a free agent on September 17, 1996...signed by Tom McNamara.

²⁻Acquired by the San Diego Padres along with INF Jeff Cirillo and cash considerations in exchange for RHP Kevin Jarvis, INF Dave Hansen, C Wiki Gonzalez and OF Vince Faison on January 6, 2004.

³⁻Signed with the Tampa Bay Devil Rays as a free agent on January 19, 2005.



John Right-Hande Pitcher

Webb

John Floyd Webb, Jr. **Born:** 5-23-79

Bats:R Throws:R HT: 6'3"

Birthplace:Pensacola, FL Residence:Phoenix, AZ

Acquired: Claimed off waivers from the Chicago Cubs on Feb. 24, 2004

Tenure: 25 days

Signing Scout: Harry Von Suskil

53

WT: 220

X-Ray Report

■ John began the 2004 season on the disabled list after breaking his leg Feb. 15 while chasing his dog down a flight of stairs and did not make his season debut until June 17.

2004 Season

- Joined the Rays July 31 thru Aug. 4 and then again Sept. 14 thru the end of the year following the completion of Durham's season.
- Appeared in 4 games for Tampa Bay: 0-0, 7.00 ERA.
- Made his Major League debut Aug. 2 at home against Boston...entered in the 5th and worked
 1.1 scoreless (2-H, 1-BB, 2-K)...hit his very first batter faced (Kevin Millar)...optioned to AAA
 following that outing.
- Faced the Sox again in his first appearance upon returning and worked 1.1 Sep 16 at Fenway, but this time allowed 5 runs on a pair of home runs: Kevin Millar and Johnny Damon.
- Threw a career-high 4.0 innings of shutout relief to close out a 7-3 Rays loss on Sept. 23 at New York allowing just 2 hits and 2 walks while fanning 2.
- Was I-I, 5.31 ERA in 8 games, 2 starts at AA Montgomery and I-3, 3.27 in 6 starts at AAA Durham, his first action at the Triple-A level.
- Started Game #4 of the International League semi-final playoffs, Sep 11 vs. Buffalo (CLE)...Lost 1-0, pitching a season-high 8.0 innings (7-H, 1-R, 1-BB, 1-SO).
- Including the playoff game pitched to a 2.64 ERA in 10 starts (58-IP, 17-ER).
- Has allowed just 32 home runs in 519 career minor league innings.
- Was claimed by the Rays off waivers Feb. 24 from the Cubs...was originally the Cubs' 19th round pick in 1999.
- Was limited to just 2 appearances in the Arizona Fall League after suffering a left oblique strain.
- Was designated for assignment on Jan. 25, 2005, when Jeff Niemann was added to the 40-man roster...outrighted to Durham on Jan. 28.

Career Highlights

■Was added to the Cubs major league roster in **2003** and appeared in 30 games (22 starts) at West Tenn. (AA) in the Southern League (AA)...went 4-0, 2.14 in the 2003 Arizona Fall League...returned to the mound in **2002** following 2001 right elbow surgery and made 21 starts for Daytona (A) and West Tenn after returning to the active list in May...after being activated off the disabled list May 12, he started that day vs. Brevard County and went the distance in a 2-0 win, allowing just one hit and one walk...missed most of the **2001** season after injuring his right elbow...opened the season on the disabled list with a strained right elbow...was on the active roster from May 5-29 and appeared in 5 games (4 starts)...returned to the DL May 30 and underwent ulnar collateral ligament reconstructive surgery in June (Dr. Michael

Schafer)...in **2000**, ranked 3rd in the Midwest League with a 2.47 ERA at Lansing...named to the midseason All-Star team...his combined 2.73 season ERA placed 3rd among all Cubs minor leaguers ...pitched exclusively out of the bullpen in 1999 for Mesa (Rookie) and Eugene (A) during his first professional season.

Personal/Misc

- Wife's name is Megan...children: Alexander and Jaxon.
- Graduated from Pensacola (FL) HS in 1997, where he lettered in both baseball and basketball.
- Attended both the University of West Florida and Manatee Community College in Bradenton, FL...earned all-conference recognition in 1999.

YR	CLUB	W - L	ERA	G	GS	CG	SHO	sv	IP	Н	R	ER	HR	НВ	ВВ	IB	so	WP	ВК
1999	Cubs-Rookie	0 - 0	3.58	18	0	0	0	3	32.2	33	20	13	0	3	8	0	39	2	2
	Eugene	1 - 0	0.00	2	0	0	0	1	4.0	1	0	0	0	0	1	0	3	0	0
2000	Lansing	7 - 6	2.47	21	21	1	1	0	134.2	125	53	37	4	8	40	0	108	9	1
	Daytona	1 - 1	4.76	4	2	0	0	1	17.0	17	11	9	1	0	3	0	18	2	0
2001	Daytona	1 - 1	5.40	5	4	0	0	0	20.0	23	13	12	0	2	7	1	20	2	1
2002	Daytona	5 - 3	3.43	10	10	1	1	0	57.2	43	23	22	3	5	23	0	65	4	1
	West Tenn	4 - 5	4.52	11	11	0	0	0	61.2	52	33	31	5	5	22	0	45	3	1
2003	West Tenn	5 - 8	4.50	30	22	0	0	1	132.0	135	74	66	11	10	52	1	85	4	1
2004	Montgomery	2 - 1	4.10	9	3	0	0	0	26.1	26	12	12	3	3	8	0	12	1	0
	TAMPA BAY	0 - 0	7.00	4	0	0	0	0	9.0	12	7	7	2	1	7	0	9	1	0
	Durham	1 - 3	3.27	6	6	0	0	0	33.0	31	19	12	5	4	14	0	22	3	0
Minor	League Totals	27 - 28	3.71	116	79	2	2	6	519.0	486	258	214	32	40	178	2	417	30	7
Major	League Totals	0 - 0	7.00	4	0	0	0	0	9.0	12	7	7	2	1	7	0	9	1	0

¹⁻Selected by the Chicago Cubs in the 19th round of the 1999 June Draft...Signed by Harry Von Suskil.

ROBERTO CLEMENTEAWARD, PRESENTEDBY JOHN HANCOCK

Since 1971, Major League Baseball has annually presented an award that recognizes a player who best exemplifies the game of baseball through sportsmanship, community involvement and positive contributions to his team.

In 1973, following the tragic death of Roberto Clemente, the award was named to honor the man whose spirit and goodwill will always be remembered. The 12-time All-Star and Hall of Famer was killed in a plane crash in 1972 delivering food and medical supplies to earthquake victims of Nicaragua. The award, sponsored by John Hancock Financial Services, recognizes those individuals who truly understand the value of helping others.

A panel of baseball dignitaries, including Vera Clemente and Commissioner Allan H. (Bud) Selig, annually selects the winner from a list of 30 candidates, one from each Major League Baseball Club. These local winners are announced in September during Roberto Clemente Day. The winner of the national Roberto Clemente Award is announced during a pre game ceremony at the World Series. Past winners include Edgar Martinez; Jamie Moyer; Jim Thome; Curt Schilling; Al Leiter; Tony Gwynn, Willie Mays, Ozzie Smith, and Cal Ripken, Jr. Toby Hall was the Rays 2004 nominee.

John Hancock Financial Services, a company that has long recognized its obligation to the community, is a proud sponsor of Major League Baseball and the Roberto Clemente Award.

²⁻Claimed off waivers by the Tampa Bay Devil Rays from the Cubs February 24, 2004.

2004TAMPA BAY DEVIL RAYS SEASON SUMMAR

The Rays won a club record 70 games and their 40-38 record at Tropicana Field was the first ever winning season at home...In Manager Lou Piniella's first two seasons, the Rays have gone from 55 wins to 63 to 70...They are one of five major league teams who have increased their win total in each of the past two seasons and the only team to improve +7 games each season. Those teams are listed below. Likewise, the team ERA has decreased each year under Piniella going from 5.25 in 2002 to 4.93 in 2003 to this year's mark of 4.81.

On February 3, 2004 at a Rays off-season caravan stop at the Tampa Chamber of Commerce, Piniella predicted the Rays would not finish in last place, something they had done in the previous six seasons. The Rays finished fourth, three games ahead of Toronto.

DAYS IN EACH POSITION— First Place (9)...Second Place (6)...Third Place (64)...Fourth Place (64)...Fifth Place (42).

RAYS YOUNGSTERS SCORE HIGHWITH BASEBALLAMERICA — In their November 7, 2004 edition, Baseball America ranked three Rays as the best in their age group. Selected the best 18-year-old in the country was Rays' prospect Delmon Young. The best 19-year-old was Rays shortstop BJ Upton and the best 22-year-old in the majors in 2004 was Rays outfielder Carl Crawford.

ATTENDANCE,TV RATINGS UP — The Rays' average home attendance at Tropicana Field went from 13,070 in 2003 to 15,130 in 2004, an increase of nearly 10%...The Rays drew 106,325 more fans in 2004 than in 2003 despite playing 4 fewer home dates. The Rays had only 77 home dates, losing two to the hurricanes and two home dates that were played in Japan. In addition, the Rays had two sellouts, their first sellouts since 1998...TV ratings, too, reflected a jump. The team's local over-the-air ratings increased 33% from the year before, the 3rd greatest improvement in the majors behind Texas (38%) and Detroit (37%).

UNIQUENESS— On June 26, the Rays became the first team in history to climb over .500 after being 18 or more games under .500...The Rays were 10-28 on May 19, but went 26-7 in their next 33 games to get to 36-35...They reached a season high 2 games over .500 on July 3 at 40-38, but went 30-53 starting on Fireworks Day...Since 1999, 14 teams have had runs of 26-7 or better and all but one

(Tampa Bay) made it to postseason.

IM	PROVING	G TEAMS	
Tampa Bay	55 wins	63 wins	70 wins
Boston	93	95	98
Baltimore	67	71	78
Houston	84	87	92
Chicago-NL	67	88	89

- Thru the first 7 weeks of the season (thru May 19), the Rays had the worst record in the majors (10-28), over the next 7 weeks (May 20-July 7), they had the best record in baseball at 32-13...They went 28-50 the rest of the way.
- The Rays, who won 12 consecutive games, June 9-22, tied with Houston for the longest win streak in the majors this season, also lost 12 straight, Aug 27-Sep 10, becoming only the 2nd team in major league history to win 12+ in a row and lose 12+ in a row in the same season...The 1987 Milwaukee Brewers also did it.
- The Rays became the 7th team to win 12 or more consecutive games and still finish with a losing record...The others: 1905 NY Highlanders (Yankees) won 12 straight and went 71-78; 1942 Indians won 13 straight and went 75-79; 1980 Twins won 12 straight and went 77-84; 1991 Phillies won 13 straight games and went 78-84; 1999 Padres won 14 straight and went 74-88 and the same year the Orioles won 13 straight and went 78-84.
- Between May 20 and July 3, the Rays went 30-10 becoming the third team in modern major league history to have a stretch of 30-10 or better and still finish below .500...The others: 1998 Orioles went 30-10 and finished 79-83 and the 1993 Red Sox went 31-9 and finished 80-82.

AL's Best Months	sLast I	0Years
Oakland, Aug, 2002	24-4	.857
New York, Sep, 1995	22-6	.786
Oakland, Sep, 2001	23-4	.852
Tampa Bay, June 2004	20-6	.769
Seattle, Apr, 200 I	20-5	.800
New York, Apr, 2003	20-6	.769
Anaheim, June 1998	22-6	.786

■The Rays became only the 11th team all-time, the 7th team since 1900 and only the 3rd team in the last 72 years to go 40 or more games into the season before winning back-to-back games...The Rays did it in their 40th game, a 5-3 win over Cleveland...The only other teams since 1932 who did it were the 1988 Orioles (54-107) and the 1999 Marlins (64-98) who both failed to win back-to-back

games until their 42nd game.

- ■The Rays posted a 15-3 record in Interleague play, equaling the 2nd most IL wins ever, tying the 2002 Braves and trailing only the 2002 Oakland A's who won 16...In 2003, the Rays were 3-15 in IL play, the most IL losses by one team...The Rays won 13 straight IL games at one point, matching the Yankees for the longest in IL history.
- ■The Rays were 0-10 at Yankee Stadium in 2004 becoming the first team to go 0-10 or worse in a road park in one season since the 1961 Cubs went 0-11 at Sportsmen's Park (St. Louis)...They are the first AL team since 1960 when the Red Sox went 0-11 at Comiskey Park...It is the first time a team has gone 0-10 or worse at Yankee Stadium since the 1957 Kansas City A's went 0-11.
- While the Rays were only 29-52 on the road, they were 8-1 in NL parks and they defeated Randy Johnson, Curt Schilling, Pedro Martinez, Carl Pavano and Johan Santana in their home parks.
- The Rays opened the season in Japan and defeated the Yankees, 8-3, extending their opening day win streak to 5 straight, longest current opening day win streak.
- The Rays had three games postponed or cancelled due to Hurricanes Frances and Jeanne, but survived the busiest hurricane season in the state's history.
- The Rays franchise best 20-6 (.769) record in June was the best month by an American League team in 2004...It was the 2nd highest win pct. for one month in Lou Piniella's managerial career behind the 20-5 (.800) record his Mariners posted in April of 2001...The Rays scored 148 runs in June, their 2nd greatest scoring month ever behind May of 1999 (157)...Rays 4.07 ERA was their lowest for one month since Sep-Oct, 2001 (3.73)...Rays batted .281 for the month tied for 4th in the AL.
- **TEAMTOPICS** At the time the major league rosters expanded on September 1, the Rays had the youngest team in the American League with an average age of 28.32...The Rays used 12 rookies for the season and three made quite a mark.
- On August 17, BJ Upton became the first teenager to hit a home run in the big leagues since LA's Adrian Beltre in 1999 and on September 9 he homered off the Yankees' Brad Halsey becoming the youngest player to hit a home run at Yankee Stadium since Ken Griffey Jr. in 1989.
- On Sept. 14, Scott Kazmir (20 years, 8 months, 21 days) became the youngest left-handed pitcher to beat the Red Sox at Fenway since Hal Newhouser did it for the Tigers on Aug 3, 1941 at the age of 20 years, 2 months, 13 days. Kazmir defeated Pedro Martinez, 5-2. Two weeks later on Sept. 29, fellow rookie Doug Waechter also defeated Pedro as the two became just the 11th and 12th rookies to beat the 3-time Cy Young Award winner. In his short stint with the Rays, Kazmir averaged 11.07 strikeouts per 9 innings.
- Jorge Cantu finished 3rd in batting among AL rookies with 150 or more plate appearances with a .301 average. He finished with 20 doubles in only 173 at-bats...Only one player in major league history finished a season with 20 or more doubles in so few at-bats: Earle Brucker with the 1938 Philadelphia A's had 21 doubles in 171 at-bats.
- **GO YOUNG** The Rays had two of the four youngest players in the majors this season in Upton and Kazmir...Over the last 25 years, we were able to find 12 instances of teammates who were 20 years of age (or younger).

20-Year-Old Teammates, Or Younger (Since 1980)

Youngest in the Majors in 2004

06/11/83

04/19/83

Age: 21

Age: 21

P Mike Hampton (20) and OF Marc Newfield (20), Seattle, 1993

C Ivan Rodriguez (20) and P Hector Fajardo (20), Texas, 1992

P Brent Knackert (20) and OF Ken Griffey, Jr, (20), Seattle, 1990

INF Jerry Browne (20), OF R. Sierra (20), P Edwin Correa (20), Tex 1986

P loel Davis (20) and P Edwin Correa (19), Chicago-AL, 1985

P Dwight Gooden (19) and INF Jose Oquendo (20), NY Mets, 1984

P Jose Rijo (19) and OF Stan Javier (20), NY Yankees, 1984

P Sid Fernandez (20), C Gil Reyes (19), OF Cecil Espy (20), LA, 1983

C Orlando Mercado (20) and P Edwin Nunez (19), Seattle, 1982

P Mike Witt(20) and OF Tom Brunansky (20), California, 1981

OF Orlando Isales (20) and P Mark Davis (19), Phillies, 1980

OF Lloyd Moseby (20) and OF Tom Hodgson (20), Toronto, 1980

SS **B.I. Upton** TB 08/21/84 Age: 19 SS Andres Blanco KC 04/11/84 Age: 20 Dioner Navarro NYY 02/09/84 Age: 20 P Scott Kazmir TB 01/24/84 Age: 20 SS Jose Lopez SEA 11/24/83 Age: 20 Zack Greinke KC 10/21/83 Age: 20 Edwin lackson LA 09/09/83 Age: 21 C Rene Rivera SEA 07/31/83 Age: 21

NYM

MIN

CRAWDELLI - Twenty-three year-old teammates Carl Crawford and Rocco Baldelli finished the season with 429 and 329 career hits respectively. Starting with Boston's Ted Williams and Bobby Doerr in 1941, we have found only 9 teammates each with that many hits at 23 years of age or younger, none since Alan Trammell and Lou Whitaker in 1980.

1941 Boston's Ted Williams (22) - 749 hits and Bobby Doerr (23) - 661 hits

1942 Brooklyn's Pee Wee Reese (23) - 365 hits and Pete Reiser (23) - 399 hits

1950 Philadelphia's Granny Hamner (23) - 491 hits and Richie Ashburn (23) - 522 hits

1958 Pitttsburgh's Roberto Clemente (23) - 554 hits and Bill Mazeroski (21) - 367 hits

1967 Houston's Joe Morgan (23) - 433 hits and Rusty Staub (23) - 620 hits

1977 Montreal's Larry Parrish (23) - 385 hits and Gary Carter (23) - 363 hits

1977 Milwaukee's Sixto Lezcano (23) - 374 hits and Robin Yount (21) - 570 hits

1979 Milwaukee's Robin Yount (23) - 871 hits and Paul Molitor (23) - 378 hits

1980 Detroit's Alan Trammell (22) - 524 hits and Lou Whitaker (23) - 378 hits

RANKINGS—The Rays finished in the bottom three in the AL in nine different offensive categories – batting average (14th), runs (13th), hits (14th), total bases (13th), home runs (12th), walks (12th), and on-base pct. (14th), but were 2nd in triples with a club record 46, 2nd in stolen bases and fanned only 944 times, fewest in club history and the 2nd fewest in the AL behind Anaheim (942).

DH — Rays designated hitters batted only .222 (127-571), the lowest average by a team's DH's since 2001 when the Angels DH's batted .212 and the Yankees, yes, the Yankees batted .218...Rays DHs were hitting .191 as late as August 3.

2B

lose Reyes

Joe Mauer

IT'SA HIT!— Rays pitchers led the AL in hit batters for the third consecutive year and the 6th time in their 7 years and

Mosthit batterssind	e I 900
Devil Rays, 2003	95
NY Giants, 1900	94
Devil Rays, 2002	94
Devil Rays, 2004	93
Red Sox, 2001	93

led the majors for the fifth time plunking 93 batters, 2 shy of their major league record of 95 set in 2003.

BULLPEN — The Rays bullpen had the 3rd best ERA in the AL, 3.90 (IP-549.1, ER-238) and posted a 23-20 record... They converted 35 of 45 save opportunities, a pct. of .777, 4th best in the majors behind Los Angeles (.850, 51 of 60), Texas (.787, 52 of 66) and St. Louis (.781, 57 of 73)...Rays starters had the 3rd worst ERA among major league starting pitchers with a 5.40 mark ahead of only Kansas City (5.50) and Colorado (5.54).

FIELDING—The Rays allowed 55 unearned runs after the All-Star Break, most in the majors...They allowed only 28 unearned runs before the Break...On August 4 thru the first 2/3 of the season (107 games), the Rays were tied for 3rd in the AL in fielding with a .984 mark making only 64 errors, but over their final 54 games they committed 55 errors and dropped to a season-ending 12th in the league in fielding (.980).

In May, the Rays tied the club record for most consecutive games (8) without an error and in September they set the club mark for most consecutive games with an error (11).

HEALTHY CHOICE — The Rays lost a combined number of 315 days to players on the disabled list, fewest in the majors. The Rays had 7 players on the DL in 2004, only two teams had fewer: Milwaukee Brewers and Houston Astros.

TEAM ERA — After the Rays handed Curt Schilling his only home loss of the season on August 9, the overall team ERA was at 4.37, lowest it had ever been on that date...The Rays were 54-58 at that point...However, the club posted a 5.81 ERA (IP- 427.1, ER-276) in 50 games (17-33) the rest of the way...Starters over that span worked to a 6.86 ERA (IP-242.2, ER-185)...AND, Rays pitchers had held opponents to a .256 batting average up to that point, lowest in the American League. Over those final 50 games, opponents hit nearly 30 points higher (.285).

		BULLPE	NANALYS	IS
	SV/OPP	IR/SCORED	IST BATTER	LONGEST OUTING
BAEZ	30/33	26/5	14-59 (.237)	3.0, Sept. 28 vs. BOS
CARTER	0/1	3 4 /12	16-53 (.302)	4.1, Sept. 19 @ TOR
COLOME	3/4	25/5	3-28 (.107)	3.0, June 6 @ BAL
FORTUNATO	-	5/1	2-3 (.667)	3.0, July 1 vs.TOR
GAUDIN	0/1	26/7	8-19 (.421)	5.0, June 27 vs. FLA
D GONZALEZ	-	7/ 4	2-3 (.667)	2.2, 2x-last May 6 @ ANA
HALAMA	-	19/10	13-50 (.260)	5.1, 2x-last May 12 vs.TEX
HARPER	0/1	44 /13	9-43 (.209)	4.0, June 22 @ TOR
MILLER	1/3	67/18	17-55 (.309)	3.0, May 21 vs. CLE
NUNEZ	0/1	9/6	2-5 (.400)	3.0,Aug. 18 vs.ANA
SEAY	-	18/11	7-20 (.350)	2.1, 2x-last Aug. 10 @ BOS
SOSA	1/1	25/4	5-28 (.179)	3.0, 3x-last July 11 @ NYY
WEBB	-	5/0	0-3 (.000)	4.0, Sept. 23 @ NYY

RAYS BY THE NUMBERS

Longest Win Streak: 12, 6/9-22 Home/Road: 41-39/29-52 Day/Night: 20-30/50-61 Grass/Turf: 23-43/47-48 vs. East: 26-49 vs. Central: 19-17 vs. West: 10-22 vs. National League: 15-3

vs. RH/LH starters: 45-70/25-21

Record when commit error: 36-53 Longest Losing Streak: 12,8/27-9/10 Ahead after 6-7-8: 54-6/61-4/63-1 Behind after 6-7-8: 10-77/3-82/2-85 Tied after 6-7-8: 6-8/6-5/5-5 I-run games: 17-19 2-run games: 13-18 Extra-innings: 6-7 Win in last at-bat: 12 Come from behind wins: 32 Opp. come from behind wins: 42

Record when homer: 49-48 Homer with men on: 36-25 Hit multiple homers: 21-15 Score first: 50-35 Score 4 or more: 61-34 Score less than 4: 9-57 Outhit opponents: 56-17 Outhit by opponents: 8-63 Collect 10+ hits: 39-25 Opp. 10+ hits: 15-52

RUNS BY INNING

	I	2	3	4	5	6	7	8	9	X	Total
Орр	110 99	86	105	112	103	84	105	66	56	14	842
ΤĖ	99	59	82	72	72	107	74	82	59	8	714

GAME-TYING/GO-AHEARBI — Huff-36, Baldelli-30, Cruz-25, Lugo-24, Martinez-20, Crawford-16, Hall-14, Blum-10, Fick-7, Cantu-7, Upton-7, McGriff-6, Perez-5, Sanchez-5, Fordyce-2, Rolls-1, Romano-1

CATCHER'S EFFICIENCY — Fordyce (5-27, .185, 1-PB, 3-E), Hall (17-60, .283, 7-PB, 6-E) OF ASSISTS — Baldelli-11, Cruz-8, Crawford-5, Romano-1, Rolls-1, Blum-1

INFIELD HITS (151) — Baldelli-34, Crawford-33, Lugo-22, Cruz-9, Huff-8, Blum-6, Upton-6, Sanchez-5, Gathright-5, Martinez-4, Cantu-4, Fordyce-3, Hall-2, McGriff-2, Rolls-2, Cummings-2, Bautista-1, Fick-1, Perez-1, Diaz-1

BUNT SINGLES — Lugo-8, Baldelli-4, Crawford-2, Cruz-2, Bautista-1, Gathright-1 **EJECTIONS (8)** — Doug Waechter (4/30 vs. OAK), Robert Fick (5/18 vs. BOS), Julio Lugo (5/30 vs. NYY), Lou Piniella-3 (7/9 @ NYY; 9/22 vs. KC; 9/27 vs. BOS), BJ Upton (8/29 @ OAK), Scott Kazmir (9/27 vs. BOS)

HOME RUNS (145)

Solos (79): Huff-19, Cruz-11, Baldelli-9, Martinez-9, Crawford-8, Blum-6, Fick-3, Hall-3, Lugo-3, Upton-3, Fordyce-I, Sanchez-I, Cantu-I, Diaz-I, Cummings-I

2-Run(45): Martinez-10, Huff-7, Cruz-6, Hall-4, Baldelli-4, Lugo-3, Fick-3, McGriff-2, Perez-I, Crawford-I, Blum-I, Cantu-I, Cummings-I, Fordyce-I

3-Run(19): Cruz-4, Martinez-4, Huff-3, Baldelli-2, Crawford-2, Lugo-1, Sanchez-1, Blum-I, Upton-I

Grand Slams (2): Baldelli-1 (7/22 @ MIN off Rincon), Hall-1 (8/4 vs. BOS off Arroyo) Inside-the-Ark Home Run(I):Sanchez-I (6/II vs. COL)

Walk-ofHR(I): Sanchez-I (6/II vs. COL)

Pinch-HitHR (1): Fick-1 (4/9 vs. BAL)

LeadoffHR (4): Crawford-4 (last 9/14 @ BOS)

Back-to-Back (4): Baldelli/Huff-2 (4/30 vs. OAK & 7/5-G2 @ BAL), Hall/Martinez (6/12 vs. COL), Huff /Cruz (8/29 @ OAK)

2-HRGames (4): Huff-2 (5/30 vs. NYY; 8/31 vs. BAL), Martinez-1 (5/4 @ TEX), Blum-I (5/4 @ TEX)

	НС	ME	RO	AD	TOTAL		
	2004	All-Time	2004	All-Time	2004	All-Time	
Season	41 - 39	246 - 314	29 - 52	205 - 366	70 - 91	451 - 680	
Day Games	13-9	70 - 90	7 - 22	63-112	20-31	143 - 201	
Night Games	28 - 30	176 - 224	22 - 30	142-254	50 - 60	308 - 479	
Vs. RHP	27 - 28	196 - 241	18 - 42	160-270	45 - 70	356-511	
Vs. LHP	14-11	50 - 73	11 - 10	45 - 96	25 - 21	95 - 169	
One-Run Games	11-7	88 - 63	6 - 12	54-97	17 - 19	142 - 160	
Extra-Innings	5-4	30 - 20	1-3	14 -30	6-7	44 - 50	
Shutouts	4-7	19 - 31	I - 6	22 - 47	5 - 13	41 - 78	
Doubleheaders	0-0-1	0-0-1	0-1-0	0-3-5	0-1-1	0-3-6	
Before All-Star Break	23 - 18	126 - 169	19 - 27	110-206	42 - 45	236-375	
After All-Star Break	18-21	120 - 145	10 - 25	95 - 160	28 - 46	215-305	

W-L RECORD BY POSITION (STARTS)

	С	ΙB	2B	3B	SS	LF `	CF	ŔF	DH
		10	20	30	33	LI		IXI	
Baldelli							49-71		6-5
Bautista						3-0			
Blum		0-1	15-25	15-25		3-4			
Cantu			8-23	5-6	0-1				3-0
Crawford						50-66	14-11		2-2
Cruz, Jr.							0-1	65-82	
Cummings						1-1			3-7
Diaz						2-1		0-1	1-2
Fick		3-6				7-4		4-3	10-20
Fordyce	19-27								
Gathright						I-I	5-6	0-I	
Gomes									3-I
Hall	51-64								
Huff		15-15		38-47		0-7		0-1	12-20
Lugo			3-5		63-79				2-3
Martinez		50-60							6-12
McGriff		2-4							6-6
E.Perez		0-5				1-1		0- I	2-0
Rolls			1-0	7-7		1-5	2-2	1-2	
Romano			1-0			0-1			
Sanchez			42-38		1-1	V 1			
Simon			12.30		1-1				1-4
Upton				5-6	6-10	1-0			5-8
Оргон				550	0-10	120			J-0

W-L RECORD BY BATTING ORDER (STARTS)

	lst	2nd	3rd	4th	5th	6th	7th	8th	9th
Baldelli	0-2	13-29	28-23	10-17	1-4	3-0			0-1
Bautista							1-0	1-0	1-0
Blum		3-3			0-1	1-2	12-16	11-11	6-22
Cantu		1-1			1-1	5-8	6-10	1-5	2-5
Crawford	66-78	0-1							
Cruz, Jr.		12-14		8-10	37-38	7-16	1-4		0-1
Cummings			0-1		3-I	1-5	0-1		
Diaz					0-1		3-2	0- I	
Fick		4-2	1-4	0-5	5-8		12-14	2-0	
Fordyce								12-17	7-10
Gathright	0-1	2-2							4-5
Gomes								3-I	
Hall					2-0	2-2	11-8	35-51	1-3
Huff			37-59	28-28	0-I	0-2			
Lugo	4-9	21-21		0-2	3-8	31-33	9-13		0-1
Martinez			0-3	22-26	14-22	18-16	2-5		
McGriff				0-1	4-1	1-1	3-7		
E.Perez				2-1	0-4	0-2	1-0		
Rolls	0-1	9-5				0-2	0-1	0-2	3-5
Romano							0-1		1-0
Sanchez		0-2					5-2	5-3	33-32
Simon			1-0	0-I	0-I	0- I	0-1		
Upton		5-11	3-I			1-1	4-6		4-5

2004 RAYS ON THE DISABLED LIST (Games Missed): NF/OF Eduardo Perez (131), RH Seth McClung (105), RH Doug Waechter (79), RH Jason Standridge (37), INF/OF Damian Rolls (34), RH Jesus Colome (20), OF Rocco Baldelli (15)

PLAYERS USED IN 2004 - (48)

PITCHERS (24)RH Paul Abbott, RH Danys Baez, RH Rob Bell, RH
Dewon Brazelton, RH Lance Carter, RH Jesus Colome,
RH Bartolome Fortunato, RH Chad Gaudin, RH Dicky
Gonzalez, RH Jeremi Gonzalez, LH John Halama, RH
Travis Harper, LH Mark Hendrickson, LH Scott Kazmir,
LH Trever Miller, LH Damian Moss, RH Franklin Nuñez,
RH Todd Ritchie, LH Bobby Seay, RH Jorge Sosa, RH
Jason Standridge, RH Doug Waechter, RH John Webb,

RH Victor Zambrano

Gomes, Éduardo Perez

CATCHERS (2)Brook Fordyce, Toby Hall

INFIELDERS (12)Jose Bautistá, Geoff Blum, Jorge Cantu, Charles Gipson, Aubrey Huff, Julio Lugo, Tino Martinez, Fred McGriff, Damian Rolls, Jason Romano, Rey Sanchez, Randall Simon, B.J. Upton

OUTFIELDERS (10).........Rocco Baldelli, Carl Crawford, Jose Cruz, Midre
Cummings, Matt Diaz, Robert Fick, Joey Gathright, Jonny

PLAYERS USED INTEAMHISTORY - (175)

Catchers (8)DiFelice, Flaherty, Fordyce, Hall, Hoover, LaForest, Laker, Valentin

Infielders (44)......Abernathy, Anderson, Bautista, Blum, Boggs, Brewer,
Cantu, Cairo, Castilla, Cox, Easley, Escalona, Franco,
Gipson, Gomez, Graffanino, O Guillen, Huff, R Johnson,
Lamb, Ledesma, Lee, Liefer, Lugo, F Martinez, T Martinez,
McClain, McGriff, Ordoñez, A. Perez, Perry, Rolls,
Romano, Sanchez, Sandberg, Sheets, Shumpert, Silvestri,
Simon, B.Smith, J.Smith, Stocker, Truby, Upton

Outfielders (33)......Baldelli, Butler, Canseco, Clyburn, Conti, Crawford, Cruz,
Cummings, Diaz, Fick, Gathright, Gomes, Grieve, J

Guillen, K Kelly, M Kelly, Lombard, Lowery, Martin, D Martinez, McCarty, McCracken, E. Perez, Piatt, Robinson, Sorrento, Timmons, Trammell, Tyner, Vaughn, Walton,

Williams, Winn

Pitchers (90)Abbott, Aldred, Alvarez, Arrojo, Backe, Baez, Bell,
Bierbrodt, Brazelton, Callaway, Carlson, Carter,
Charlton, Colome, Creek, De Los Santos, Duvall, Eiland,

Enders, Fiore, Fortunato, Gaillard, Gardner, Gaudin, Gooden, D. Gonzalez, J. Gonzalez, Gorecki, Guthrie, Guzman, Halama, Harper, Hendrickson, Hernandez, Hill, James, Jimenez, J Johnson, Judd, Kazmir, Kennedy, Kent, Levine, Lidle, Lopez, Martin, McClung, Meacham, Mecir, Miller, Morris, Moss, Newman, Nuñez, Parque, Parris, Pennington, Phelps, Prieto, Reichert, Rekar, Reyes, Ritchie, Rocker, Rose, Ruebel, Rupe, Santana, Saunders, Seay, Sosa, Sparks, Springer, Standridge, Sturtze, Switzer, Tatis, Taylor, Trachsel, Venafro, Wade, Waechter, Wallace, Webb, Wheeler, White, Wilson, Witt, Yan, Zambrano

2004 DAY-BYDAY

No.	Date	D/N	H/R W/L	Score/Opp	Winning Pitcher	Losing Pitcher	Rec.	Pos. GA/GB	Att.	Home Cum.	Road Cum.
I	3-30	H/N	W	8-3/NYY (Tokyo)	Zambranol-0	Mussina 0-1	1-0	1/	55,000	55,000	
2	3-31	H/N	L	I-12/NYY (Tokyo)	Brown I-0	Gonzalez0-I	1-1	TI/	55,000	110,000	
	4/1-4/.	5		(10kyo)	Spring Training		1-1	2/0.5			
3	4/6	H/N	W	9-4/NYY	Zambrano2-0	Mussina 0-2	2-1	1/	41,755	151,755	
4	4/7	H/D	L	2-3/NYY	Brown 2-0	Abbott0-I	2-2	T2/0.5	31,669	183,424	
	4/8				OFF			T2/0.5		,	
5	4/9	H/N	W	4-3/BAL (10)	Baez I - 0	Parrish 0-1	3-2	1/	12,123	195,547	
6	4/10	H/N	L	3-11/BAL`	Bauer I-0	Gonzalez0-2	3-3	TI/	14,093	209,640	
7	4/11	H/D	W	10-1/BAL	Zambrano3-0	Dubose 0-1	4-3	TI/	10,269	219,909	
	4/12				OFF			TI/			
	4/13	R/N		/NYY	POSTPONED (RA			TI/			
8	4/14	R/D	L	I-5/NYY	Brown 3-0	Hendrickson0-	4-4	T2/0.5	37,914		37,914
_	4/15				OFF			T2/0.5			
9	4/16	H/N	W	3-0/CWS	Abbott I - I	Wright 0-2	5-4	TI/	12,108	232,017	
10	4/17	H/N	Ļ.	I-4/CWS	Schoeneweis I-I	Zambrano 3-		2/1.0	14,302	246,319	
Ш	4/18	H/D	L	0-5/CWS	Loaiza 3-0	Gonzalez0-3	5-6	4/2.0	12,072	258,391	
12	4/19	D/h!		1 0/D A 1	OFF	Hamalul -1	AF 7	T3/2.0	21.002		F0.017
12	4/20	R/N	L	I-9/BAL	Ponson 2-0	Hendrickson0-		4/3.0	21,902		59,816
13	4/21	R/N	W	7-3/BAL	Abbott2-I	Riley I-I	6-7	4/2.5	20,781		80,597
14	4/22	R/N	Ļ	6-7/BAL	Parrish I-I	Gaudin0-I	6-8	4/3.0	19,250		99,847
15	4/23	R/N	L W	2-3/CWS (10)		Baez 0- I	6-9	4/4.0 T3/3.5	12,049		111,896
16 17	4/24 4/25	R/D R/D	L	4-1/CWS 5-6/CWS	Waechter I - 0	Wright 0-3 Miller0-1	7-9 7-10	T3/4.5	17,062 17,497		128,958
17	4/26	ND		3-0/CVV3	Adkins 2-0 OFF	Millero-1	7-10	T3/4.5	17,477		146,455
	4/27	R/N		/BOS	POSTPONED (RA	INI\		4/4.5			
18	4/28	R/N	L	0-6/BOS	Schilling 3-1	Abbott2-2	7-11	4/5.5	35,120		181,575
19	4/29	R/D	È	0-4/BOS	Kim I-0	Zambrano3-2		4/6.5	35,614		217,189
20	4/29	R/N	È	3-7/BOS	Lowe 3-I	Moss0-I	7-13	4/7.5	35.441		252,630
21	4/30	H/N	È	2-4/OAK	Redman 2-1	Waechter I - I		4/8.0	10,226	268,617	232,030
=	.,		_	2 1/ 0/ 11					. 0,220	200,0.7	
						10ME:5-6;RO					
22	5/1	H/N	L	5-6/OAK	Hammond 2-1	Carter 0-1	7-15	5/7.5	11,109	279,726	
23	5/2	H/D	W	8-2/OAK	Hendrickson -2		8-15	4/6.5	10,177	289,903	
24	5/3	R/N	L	0-9/TEX	Rogers 4-1	Abbott2-3	8-16	4/6.5	18,116		270,746
25	5/4	R/N	W	5-4/TEX	Carter I-I	Nelson 0-2	9-16	4/5.5	20,228		290,974
26	5/5	R/N	Ļ.	I-6/TEX	Drese 2-0	Waechter I - 2		5/5.5	21,082		312,056
27	5/6	R/N	Ļ	3-7/ANA	Sele 1-0	Gonzalez0-4		5/6.5	34,538		346,564
28	5/7	R/N	Ļ	0-1/ANA	Lackey 3-3	Hendrickson -		5/7.5	43,674		390,238
29 30	5/8	R/N	Ļ	2-7/ANA	Colon 4-2	Abbott2-4	9-20	5/8.5	43,465		433,703
30	5/9 5/10	R/D	<u>L</u>	4-8/ANA	Washburn 6-1 OFF	Zambrano3-3	7-21	5/9.5 5/9.0	41,410		475,113
31	5/11	H/N	L	4-5/TEX	Ramirez 2-2	Waechter I - 3	9_22	5/10.0	10,389	300,292	
32	5/12	H/N	t	8-9/TEX	Park 2-3	Halama0-I	9-23	5/10.0	10,367	310,494	
33	5/13	H/D	W	6-3/TEX	Hendrickson2-3		10-23	5/9.5	10.234	320,728	
34	5/14	R/N	Ľ	7-8/CLE (10)	White I-0	Carter I-2	10-24	5/10.5	19,796	2-0,7 20	494,909
35	5/15	R/D	È	7-9/CLE	Westbrook 3-I	Zambrano3-4		5/11.0	18.040		512,949
36	5/16	R/D	ī	0-10/CLE	Sabathia 2-1	Waechter I - 4		5/11.5	19,499		532,448
	5/17				OFF			5/11.5	.,		
37	5/18	H/N	L	3-7/BOS	Wakefield 3-2	Hendrickson2-4	110-27	5/12.0	12,836	333,564	
38	5/19	H/N	Ĺ	I-4/BOS	Schilling 5-3	Bell 0- I	10-28	5/13.0	13,960	347,524	
39	5/20	H/N	W	9-6/BOS	Sosa I - 0	Lowe 3-4	11-28	5/12.5	12,401	359,925	
40	5/21	H/N	W	5-3/CLE	Miller I - I	Sabathia 2-2	12-28	5/12.0	10,213	370,138	
41	5/22	H/N	W	6-3/CLE	Waechter2-4	Westbrook 3-2	13-28	5/12.0	12,008	382,146	
42	5/23	H/D	W	5-4/CLE (10)	Harper I - 0	Riske 0-1	14-28	5/12.0	10,555	392,701	
-10	5/24			4 1 10 410 1	OFF			5/12.0		101.075	
43	5/25	H/N	W	6-I/MIN	Zambrano 4-4		15-28	5/12.0	8,571	401,272	
44	5/26	H/N	L	2-4/MIN	Greisinger 2-3	Bell 0-2	15-29	5/13.0	9,107	410,379	
	5/27	H/D	W	5-4/MIN	Halama I - I	Silva 5-3	16-29	5/12.0	10,570	420,949	
46	5/28	H/N	Ļ	5-7/NYY	Vazquez 5-4	Waechter2-5		5/13.0	20,627	441,576	
	5/29	H/N	L	3-5/NYY	Brown 6-1	Hendrickson2-5		5/13.5	25,692	467,268	
47								5/12/1			
48	5/30	H/D	W	7-6/NYY	Zambrano5-4	Lieber 4-2	17-31	5/13.0	26.098	493,366	EE7/20
	5/30 5/31	R/D	W	7-6/N11 7-3/MIN	Bell I-2	Greisinger 2-4	18-31	5/12.0	25,191	473,300	557,639

MAY: 11-17(HOME:9-8;ROAD:2-9)

			H/R		Winning	Losing		Pos.		Home	Road
	Date	D/N	W/L		Pitcher	Pitcher	Rec.	GA/GB	Att.	Cum.	Cum.
50	6/1	R/N	L \\/	4-16/MIN	Silva 6-3 Waechter3-5	Abbott2-5	18-32	5/13.0	13,928		571,567
51 52	6/2	R/N R/D	W	4-2/MIN 5-2/MIN	Hendrickson3-	Radke 4-3	19-32 20-32	5/13.0 5/13.0	16,706		586,506 603,212
53	6/4	R/N	W		Carter 2-2	Delean 0-5	21-32	5/13.0	32,139		635,351
	6/5	R/N		/BAL	POSTPONED (RA			5/12.5	,		,
54	6/6	R/D	L	4-5/BAL	Lopez 5-2	Bell I -3	21-33	5/13.5	46,044		681,395
	6/7	1.1/6.1		3.7/05	OFF 5 4	147	21.24	5/13.5	12.275	F0/ //I	
55 56	6/8	H/N H/N	L W	3-7/SF	Williams 5-4 Baez 2- I	Walker 4-1	22-34	5/14.5 5/14.5	13,275 25,395	506,641 532,036	
57	6/10	H/N	W	4-3/SF (10) 5-2/SF	Zambrano6-4	Rueter 2-6	23-34	5/14.5	10,630	542,666	
58	6/11	H/N	w	8-7/COL (10)		Chacon 0-3	24-34	5/13.5	9,280	551,946	
59	6/12	H/N	W	10-7/COL	Halama2-I	Harikkala I-I	25-34	5/13.5	11,299	563,245	
60	6/13	H/D	W	3-2/COL	Colome I -0	Chacon 0-4	26-34	5/13.5	11,227	574,472	
	6/14				OFF			5/13.5			
61	6/15	R/N	W	5-2/SD	Hendricksor4-		27-34	4/13.5	28,933		710,328
62 63	6/16	R/N R/N	W	9-6/SD 4-1/SD	Zambrano7-4 Gaudin I - I	Eaton 3-7	28-34 29-34	3/13.5 3/12.5	26,645 28,321		736,673 764,994
64	6/18	R/N	W	6-2/ARZ	Halama3-I	Johnson 9-5	30-34	3/11.5	27,995		792,989
65	6/19	R/N	W	II-4/ARZ	Bell 2-3	Cormier 0-1	31-34	3/11.5	29,440		822,429
66	6/20	R/D	W	2-I/ARZ	Hendricksor5-		32-34	3/10.5	36,037		858,466
	6/21				OFF			3/10.5			
67	6/22	R/N	W	5-I/TOR	Harper2-0	Hentgen 2-7	33-34	3/10.5	15,646		874,112
68	6/23	R/N	L	1-2/TOR (10)		Colome I - I	33-35	3/10.5	14,713		888,825
69	6/24	R/D	W	19-13/TOR	Halama4-I	Lilly 6-4	34-35	3/10.5	14,876	E00 / 20	903,701
70 71	6/25	H/N H/N	W	2-0/FLA 6-4/FLA	Brazelton I - 0 Sosa 2 - 0	Burnett 0-3 Manzanillo 0-1	35-35 36-35	3/10.0 3/9.0	25,157 28,361	599,629 627,990	
72	6/27	H/D	L	4-11/FLA	Pavano 9-2	Gaudin I -2	36-36	3/10.5	23,442	651,432	
73	6/28	H/N	W	10-2/TOR	Zambrano8-4	Halladay 6-5	37-36	3/10.0	11,218	662,650	
74	6/29	H/N	L	0-4/TOR	Lilly 7-4	Halama4-2	37-37	3/11.0	11,640	674,290	
75	6/30	H/N	W	6-2/TOR	Brazelton2-0	Towers 2-3	38-37	3/11.0	10,560	684,850	
					JUNE:20-6(H	IOME:9-3;ROA	D: I I -	3)			
76	7/1	H/D	L	0-14/TOR	Batista 7-5	Hendricksorb-	6 38-38	3/12.0	14,417	699,267	
77	7/2	R/N	W	4-2/FLA	Colome 2-I	Pavano 9-3	39-38	3/11.0	15,079		918,780
78	7/3	R/N	W	6-1/FLA	Zambrano9-4	Penny 7-7	40-38	3/10.0	30,124		948,904
79 80	7/4 7/5	R/D R/D	<u> </u>	3-4/FLA 2-4/BAL	Burnett I-3	Halama4-3 Brazelton2-1	40-39	3/10.0	15,310		964,214
81	7/5	R/N	L	2-4/BAL 2-8/BAL	Ryan 3-2 Borkowski 1-0	JGonzalez0-5		3/10.5	31,438 26,727		995,652 1,022,379
82	7/6	R/N	W	3-I/BAL	Hendricksor6-		41-41	3/10.5	22,192		1,044,571
83	7/7	R/N	W	13-3/BAL	Bell 3-3	Parrish 5-3	42-41	3/9.5	28,081		1,072,652
84	7/8	R/N	L	I-7/NYY	Contreras 6-3	Zambrano9-5	42-42	3/10.5	40,378		1,130,030
85	7/9	R/N	<u>L</u>	4-5/NYY	Vazquez 10-5	Colome 2-2	42-43	3/11.5	47,700		1,177,730
86	7/10	R/D	Ļ_	3-6/NYY	Lieber 7-5	Brazelton2-2		3/12.5	54,680		1,232,410
87	7/11	R/D	L	3-10/NYY	Hernandez I-0	Hendricksor6-7		3/13.5	53,383		1,285,793
••	7/12				All-StarBreak(•			
88	7/15	H/N	L W	4-5/BAL 2-0/BAL	Cabrera 7-3 Halama5-3	Harper2-I	42-46	3/14.5	16,185	715,452	
89 90	7/16 7/17	H/D H/N	L	2-0/BAL 2-3/BAL	R. Lopez 7-6	Bedard 3-4 Brazelton2-3	43-46	3/13.5 3/14.5	18,571	736,412 754,983	
91	7/18	H/D	W	7-2/BAL	Hendrickson -		44-47	3/13.5	13,656	768,639	
92	7/19	H/N	W	9-7/NYY	Carter 3-2	Sturtze 3-2	45-47	3/12.5	41,755	810,394	
93	7/20	H/D	L	2-4/NYY	Contreras 8-3	Zambrano9-6		3/13.5	27,613	838,007	
94	7/21	R/N	L	2-12/MIN	Radke 6-6	Halama5-4	45-49	3/14.5	21,095		1,306,888
95	7/22	R/D	Ļ.	5-7/MIN	Romero 5-1	Harper2-2	45-50	3/15.5	26,454		1,333,342
96	7/23	R/N	<u> </u>	4-7/TOR	Batista 9-6	Hendrickson7-8		3/16.5	16,633		1,349,975
	7/24 7/25	R/D R/D	L	2-4/TOR 3-5/TOR	Towers 5-3 Bush 1-1	Bell 3-4 Zambrano9-7	45-52	3/16.5 3/16.5	18,841 15,784		1,368,816
70	7/26	ייי		3-3/ TOIN	OFF	=aiiibi aii07=7	13-33	3/17.0	13,707		1,704,000
99	7/27	H/N	W	6-2/KC	Brazelton3-3	May 7-11	46-53	3/17.0	10,854	848,861	
100	7/28	H/N	W	10-1/KC	Hendricksor8-8		47-53	3/16.0	10,555	859,416	
	7/29	H/N	W	2-0/KC	Bell4-4	Wood I-3	48-53	3/15.0	10.084	869,500	
	7/30	H/N	L	0-3/TOR	Towers 6-3	Halama5-5	48-54	3/16.0	10,531	880,031	
103	7/31	H/N	W	6-5/TOR	Sosa 3-0	Bush I-2	49-54	3/16.0	17,418	897,449	
_					-	IOME:7-5;ROA					
	8/1	H/N	W	5-3/TOR	Brazelton4-3	Douglass 0-1	50-54	3/16.0	10,750	908,199	
	8/2	H/N	Ļ	3-6/BOS	Wakefield 7-6	Hendricksor8-9		3/16.5	21,835	930,034	
106	8/3	H/N	L	2-5/BOS	Schilling 13-5	Bell 4-5	50-56	3/16.5	20,882	950,916	



2004 D	ay-By-l	Day i	continued							
No. Date	D/N	H/R W/L	Score/Opp	Winning Pitcher	Losing Pitcher	Rec.	Pos. GA/GB	Att.	Home Cum.	Road Cum.
107 8/4	H/N	W	5-4/BOS	Harper3-2	Arroyo 4-8	51-56	3/16.5	18,133	969.049	
108 8/5	H/N	L	2-4/SEA (11)	Atchison I-0	Baez 3-2	51-57	3/17.5	10,442	979,491	
109 8/6	H/N	W	2-1/SEA (10)	Harper4-2	Nageotte 1-6	52-57	3/17.5	10,452	989,943	
110 8/7	H/N	L	2-5/SEA `	Villone 4-2	Hendricksor8-1	0 52-58	T3/18.5	21,000	1,010,943	
111 8/8	H/D	W	5-I/SEA	Bell 5-5	Moyer 6-8	53-58		13,780	1,024,723	
112 8/9	R/N	W	8-3/BOS	Halama6-5	Schilling 13-6	54-58		35,172		1,437,772
113 8/10	R/N	L	4-8/BOS	Arroyo 5-8	Sosa 3-1	54-59	4/17.5	35,191		1,472,963
114 8/11	R/N	L	4-14/BOS	Lowe 10-10	Brazelton4-4		4/18.5	35,091		1,508,054
115 8/12	R/D	L	0-6/BOS	Martinez 13-4	Hendricksor8-I		4/19.5	34,804		1,542,858
116 8/13	R/N	L_	3-5/TEX	Rogers 14-5	Bell 5-6	54-62	4/20.5	30,266		1,573,124
117 8/14	R/N	L	5-6/TEX	Brocail 2-1	Nunez0-I	54-63	4/21.5	38,620		1,611,744
118 8/15	R/D	L	2-6/TEX	Drese 10-6	Sosa 3-2	54-64	4/21.5	23,051		1,634,795
8/16	1.1/6.1	\ A /	0.2/4514	OFF	F 1 70	FF / 4	4/21.5	0.537	1024270	
119 8/17	H/N	W	8-3/ANA	Brazelton5-4	Escobar 7-9	55-64	4/20.5	9,537	1,034,260	
120 8/18	H/N	Ļ.	4-6/ANA	Colon 12-9	Hendricksor8-12		4/20.5	10,731	1,044,991	
121 8/19	H/D	<u> </u>	7-10/ANA	Lackey 10-10	Bell 5-7	55-66	4/21.5	9,720	1,054,711	
122 8/20	H/N	Ļ.	5-9/OAK	Harden 8-5	Sosa 3-3	55-67	4/21.5	10,643	1,065,354	
123 8/21	H/N	L	0-5/OAK	Zito 9-9	Halama6-6	55-68	4/21.5	25,123	1,090,477	
124 8/22	H/D	W	2-1/OAK	Brazelton6-4	Redman 9-10	56-68	4/20.5	17,599	1,108,076	1770142
125 8/23	R/N	W	9-0/SEA	Kazmir I - 0	Madritsch 3-1	57-68	4/20.5	34,348		1,669,143
126 8/24	R/N	W	6-5/SEA	Bell 6-7	Franklin 3-13	58-68		28,467		1,697,610
127 8/25 8/26	R/N	٧٧	6-5/SEA	Harper5-2 OFF	Atchison I-2	59-68	3/19.5 3/20.0	33,495		1,731,105
128 8/27	R/N	L	7-8/OAK	Duchscherer 5-4	Hendricksor8-1	DEO 40	3/21.0	20,713		1,751,818
129 8/28	R/N	t	4-5/OAK	Hudson 10-4	Brazelton6-5		3/21.0	48,099		1,799,917
130 8/29	R/D	t	6-9/OAK	Dotel 4-5	Baez 3-3	59-71	3/22.0	30,538		1,830,455
8/30	IVD		0-7/O/AIX	OFF	Dack J-J	37-71	3/22.0	30,330		1,030,733
131 8/31	H/N	L	6-10/BAL (12)		Carter 3-3	59-72	4/22.0	8,620	1,116,696	
				AUGUST: 10-18	(HOME:6-9;R	OAD:4	I-9)			
132 9/1	H/N	L	0-8/BAL	Cabrera 10-7	Hendricksor8-1	459_73	4/23.0	8,988	1,125,684	
133 9/2	H/D	Ĺ	2-13/BAL	Bedard 6-9	Brazelton6-6		4/24.0	9,019	1,134,703	
134 9/3	H/N	ī	2-4/DET	Bonderman 8-11	Kazmir I - I	59-75	4/24.0	11,631	1,146,334	
9/4	H/N		/DET	POSTPONED (Hu		37 73	4/23.5	11,001	1,1 10,55 1	
9/5	H/D		/DET	POSTPONED (Hu			4/24.0			
135 9/6	R/N	L	4-7/NYY	Hernandez 7-0	Waechter3-7	59-76	4/25.0	44,422		1,874,877
136 9/7	R/N	L	2-11/NYY	Lieber 11-8	Sosa 3-4	59-77	4/26.0	33,518		1,908,395
9/8	R/D		/NYY	POSTPONED (Rai	in)			4/26.0		
9/8	R/N		/NYY	POSTPONED (Rai	in)			4/26.0		
137 9/9	R/D	L	I-9/NYY	Mussina 10-9	Brazelton6-7	59-78	4/28.0			
138 9/9	R/N	L	5-10/NYY	Sturtze 6-2	Bell 6-8	59-79	4/29.0	41,230		1,949,625
139 9/10	R/N	L	5-8/KC	Reyes 4-8	Nunez0-2	59-80	4/29.0	17,746		1,967,371
140 9/11	R/N	W	8-6/KC	Bell7-8	Serrano I-2	60-80	4/29.0	17,496		1,984,867
141 9/12	R/D	W	7-2/KC	Sosa4-4	Bautista 0-2	61-80	4/28.0	14,015		1,998,882
9/13				OFF			4/27.5			
142 9/14	R/N	W	5-2/BOS	Kazmir2-I	Martinez 16-6	62-80	4/27.5	35,118		2,034,000
143 9/15	R/N	Ļ	6-8/BOS	Myers 5-1	Nunez0-3	62-81	4/28.5	35,105		2,069,105
144 9/16	R/N	L	4-11/BOS	Schilling 20-6	Hendricksor8-15		4/29.0	35,048		2,104,153
145 9/17	R/N	W	11-4/TOR	Waechter4-7	Towers 9-6	63-82	4/28.0	25,987		2,130,140
146 9/18	R/D	Ļ.	2-4/TOR	Bush 4-4	Ritchie0-I	63-83	4/29.0	33,432		2,163,572
147 9/19	R/D	<u> </u>	7-9/TOR	Chulk 1-3	Kazmir2-2	63-84	4/30.0	30,714	1.154.440	2,194,286
148 9/20	H/N	L \\/	3-6/KC 7-4/KC	Anderson 5-11	Sosa4-5	63-85	4/30.0	8,315 8,588	1,154,649	
149 9/21 150 9/22	H/N H/D	L		Hendrickson9-15		64-85 64-86	4/30.0 4/30.0	8,392	1,163,237	
		÷	6-7/KC (10)	McDougal I-I	Sosa 4-6 Ritchie0-2	64-87			1,171,027	2,194,286
151 9/23 152 9/24	R/D H/N	W	3-7/NYY 4-2/TOR	Lieber 13-8 Hendrickson 0-15	I titelines Z	65-87	4/31.0 4/31.0	13,003	1,184,632	2,174,200
153 9/25	H/N	W	6-5/TOR	Baez4-3	Batista 10-13	66-87	4/30.0	20,978	1,205,610	
9/26	H/D	7 7	/TOR	CANCELLED (Hu		50-07	4/29.5	20,770	1,203,010	
154 9/27	H/N	L	3-7/BOS	Arroyo 10-9	Sosa 4-7	66-88	4/30.0	17,602	1,223,212	
155 9/28	H/N	ī	8-10/BOS (10)		Baez 4-4	66-89	4/31.5	20,116	1,243,328	
156 9/29	H/N	W	9-4/BOS	Waechter5-7	Martinez 16-9	67-89	4/31.0	21,274	1,264,602	
157 9/30	H/D	Ľ	0-8/DET	Bonderman II-I3			4/32.0		.,201,002	
158 9/30	H/D	W	6-4/DET	Harper6-2	Dingman 2-2	68-90	4/31.5	10,309	1,274,911	
				EPTEMBER9-18						
159 10/1	R/N	W	4-I/DET	Bell8-8	Maroth II-I3	69-90	4/30.5	20,612		2,214,898
160 10/2	R/N	Ľ	I-5/DET	Knotts 7-6	Kazmir 2-3	69-91	4/30.5	20,029		2,234,927
161 10/3	R/D	W	7-4/DET	Halama7-6	Robertson 12-10		4/30.5	22,471		2,257,398

2004TRANSACTIONS

February 17	Outfielder Josh Hamilton suspended by major league baseball; eligible for reinstatement on March 19; placed on restricted list Feb. 29.
February 23	Placed RHP Seth McClung on the 60-day disabled list (recovering from
,	2003 "Tommy John" surgery).
March 4	RHP MattWhite to remain in minor league camp.
March 11	Optioned OF Jonny Gomes, INF AntonioPerez, LHP Jon Switzer to
	AAA Durham; optioned RHP Carlos Hines and RHP John Webb to AA
	Montgomery; optioned OF DelmonYoung to A Charleston; reassigned
	RHP Gerardo Garica, RHP Willie Glen, RHP Dicky Gonzalez,
	RHP Carlos Reyes, RHP AI Reyes, RHP Alan Mills LH Mike Holtz,
	C MitchMelusley, INF Jared Sandberg OF Anton French,
	OF Joey Gathright and SS BJ Upton to minor league camp.
March 13	RHP BartolomeFortunatooptioned to AAA Durham.
March 17	Reassigned to minor league camp RHP Rob Bell, RHP Ken Cloude and
	INF Jason Maxwell; returned RHP Alec Zumwaltto AAA Richmond
	(Atlanta Braves).
March 24	Placed JasonStandridg on the 15-day disabled list (recovering from right
	shoulder surgery); released INF Deivi Cruz , RHP Todd Jones
	INF FernandoTatis and RHP Mile Williams Reassigned to minor league
	camp C Edwards Guzman, IB Fred McGriffand RHP Todd Ritchie
	optioned RHP Dewon Brazelton RHP Jesus Colome
	RHP Travis Harper and C Pete Laforest to AAA Durham.
March 26	LHP Bobby Seay outrighted to AAA Durham.
• • • • • • • • • • • • •	2004 OPENING DAY ROSTER
Pitchers(12)	RH Paul Abbott, RH Danys Baez, RH Lance Carter, RH Chad
()	Gaudin, RH Jeremi Gonzalez, LH John Halama, LH Mark
	Hendrickson, RH Seth McClung (DL), LH Trever Miller, LH Damian
	Moss, RH Jorge Sosa, RH Jason Standridge (DL), RH Doug
	Waechter, RH Victor Zambrano
Catchers(2)	Brook Fordyce, Toby Hall
Infielders(7)	
	Damian Rolls, Rey Sanchez
Outfielders(4)	Rocco Baldelli, Carl Crawford, Jose Cruz, Jr., Aubrey Huff
March 30	Selected INF/OF CharlesGipson from AAA Durham; optioned
	RHP DougWaechter to AAA Durham.
April 3	Acquired INF/OF JasonRomano from the Los Angeles Dodgers in
A	exchange for INF AntonioPerez . Added INF JasonRomano to the roster; designated
April 5	Added INF JasonRomano to the roster; designated
4 4 00	INF/OF Charles Gipson for assignment.
	Recalled RHP Travis Harper designated OF JasonRomano for assignment.
April 22	Claimed OF JasonRomano off waivers by the Cincinnati Reds.
April 24	Recalled RHP DougWaechter from AAA Durham; optioned
A :1.20	RHP Jorge Sosa to Durham. Selected RHP DickyGonzalezfrom AAA Durham; designated
April 30	
M 4	LHP Damian Moss for assignment.
	Outrighted LHP Damian Moss to AAA Durham.
1 1ay 5	Selected OF Midre Cummings from AAA Durham; optioned
M II	INF Damian Rolls to Durham.
11ay 11	Placed OF Eduardo Perez on the 15-day DL (torn left Achilles); recalled
M 12	INF/OF Damian Rolls from AAA Durham.
May 13	Recalled RHP Jorge Sosa from AAA Durham; designated
	RHP DickyGonzalez for assignment.



May 18	Recalled OF Jonny Gomes from AAA Durhamdesignated
	OF Midre Cummings for assignment.
May 19	Selected RHP Rob Bell from AAA Durham; returned
	RHP JasonStandridg from his rehabilitation assignment and reinstated
	him from the 15-Day DL; optioned RHP Chad Gaudin and
	RHP Jeremi Gonzalezto Durham; outrighted RHP DickyGonzalezand
	OF Midre Cummingsto Durham.
May 25	Placed INF/OF Damian Rolls on the 15-day DL (chest contusion), retroac-
	tive to May 24; selected INF/OF CharlesGipson from Durham.
May 28	Selected INF Fred McGrifffrom AAA Durham; optioned
	OF Jonny Gomes to Durham.
June 2	Recalled RHP Dewon Brazeltonand RHP Jesus Colome from AAA
	Durham; released RHP Paul Abbott and designated
1 4	RHP JasonStandridg for assignment.
June 4	Claimed INF Jose Bautista off waivers from the Baltimore Orioles; designat-
. 7	ed INF/OF Charles Gipson for assignment.
	Outrighted INF/OF CharlesGipson to AAA Durham.
June 9	Outrighted RHP JasonStandride to AAA Durham.
June 11	Placed RHP DougWaechter on the 15-day DL, retroactive to June 9, with a
	strained tendon in his right middle finger; recalled RHP Chad Gaudin from
. 25	AAA Durham.
June 25	Selected OF Joey Gathrightfrom AAA Durham; designated
luna 20	INF/OF Jose Bautista for assignmentRecalled RHP BartolomeFortunato from AAA Durham; optioned
June 26	RHP Chad Gaudinto Durham; traded INF/OF Jose Bautistato the
luk 2	Kansas City Royals in exchange for cash considerationsReturned INF/OF Damian Rolls from his rehabilitation assignment and rein-
July 2	stated him from the 15-day DL; optioned OF Joey Gathright to Durham.
luk 5	Recalled RHP Jeremi Gonzalez from AAA Durham; optioned
July 3	RHP BartolomeFortunatoto Durham.
luly Q	Recalled LHP Bobby Seay from AAA Durham; optioned
July 0	RHP Jeremi Gonzalezto Durham.
luly 17	Recalled OF Joey Gathrightand selected INF Jorge Cantu from AAA
July 17	Durham; designated INF/DH Fred McGriff for assignment and optioned
	INF/OF Damian Rolls to Durham.
luly 26	Released IB Fred McGriff
July 30	Traded RHP VictorZambranoand RHP BartolomeFortunatoto the
, ,	NY Mets in exchange for LHP Scott Kazmir and RHP Jose Diaz
July 31	Recalled RHP JohnWebb from AA Montgomery.
August I	Selected SS B.J. Uptonand recalled INF/OF Damian Rolls from AAA
-	Durham; optioned INF Jorge Cantuand OF Joey Gathright to Durham.
August 3	Returned RHP Seth McClung from his rehabilitation assignment, reinstated
	from the 60-day DL and optioned to AAA Durham.
August 4	Recalled RHP Jeremi Gonzalez from AAA Durham; optioned
	RHP John Webb to Durham.
August 13	Recalled INF Jorge Cantuand selected RHP FranklinNuñezfrom AAA
	Durham; released INF/OF Robert Fick and optioned
	RHP Jeremi Gonzalez to Durham.
August 14	Placed CF Rocco Baldelli on the 15-day DL with a strained right quadri-
	ceps; recalled CF Joey Gathright from AAA Durham.
	Signed IB/DH RandallSimon
August 20	Added Simon to the 25-man roster; optioned OF Joey Gathright to AAA
	Durham.
August 23	Recalled LHP Scott Kazmir from AA Montgomery; optioned RHP Franklin
	Nuñezto AAA Druham.

Sept I	Reinstated OF Rocco Baldelli from the DL;Transferred OF Eduardo Perez from the 15-day to the 60-day disabled list; selected OF MattDiaz from AAA
	Durham; recalled RHP Chad Gaudin from Durham.
Sept 3	Recalled RHP FranklinNuñez from AAA Durham.
Sept 5	Reinstated RHP DougWaechter from the DL.
Sept 8	Released IB/DH RandallSimon selected OF Midre Cummingsfrom
	AAA Durham.
Sept. 14	Placed RHP Jesus Colome on the 60-day DL (right shoulder tendinitis);
	Recalled RHP JohnWebb and selected RHP Todd Ritchie from AAA
	Durham.
Nov. 19	Released INF GeoffBlum, RHP Jeremi Gonzalezand
	INF/OF DamianRolls added to the 40-man roster RHP JasonHammel
	RHP Brian Stoles and LHP Chris Seddon
Dec. 12	Acquired C Keyin Cash from Toronto Blue Jays in exchange for
	RHP Chad Gaudin
Dec. 13	Acquired RHP Angel Garcia from the Arizona Diamondbacks in exchange
	for cash considerationswas the first player selected by Arizona in the
	Rule 5 Draft.
Dec. 22	Signed IB Josh Phelps to a one-year deal.

Devil Rays and the RuleV Draft

Minor league players who have played three seasons (if they were signed when they were 20) or four seasons (if they were signed when they were 19) that are not on a 40-man major league roster, are eligible to be drafted by other major league clubs in the Rule V Draft held each year at baseball's winter meetings. When a player is drafted, he must remain on the 40-man roster of the team that selects him until the season ends and must spend at last 90 days on the 25-man roster before he can be optioned to the minors without going through waivers. The team from which he as drafted can reclaim him for half of the draft price (\$50,000) if he is placed on waivers.

The Devil Rays have been active in the Rule Draft in five of the six drafts during their existence. In 2002, the Rays became the first team since the 1968 Chicago Cubs to have three Rule 5 players on their opening day roster and the first team since the 1981 Minnesota Twins to have three rule 5 players on their roster at any given time during the season. Below are the Rays Rule V players.

Year	Player	OriginalClub	StatusWith the Rays
1998	David Lamb, INF	Baltimore	Claimed by Mets on waivers, February 7, 2000.
1999	Chad Ogea, RHP	Detroit	Released in spring training, March 29, 2000.
	Chris Reitsma, RHP	Boston	Offered back to Boston (accepted March 28, 2000).
	Damian Rolls, INF-OF*	Los Angeles	Released November 19, 2004
2000	No Selection		
2001	Kevin McGlinchey, RHP	Atlanta	DL'd all of 2002 and 2003. Released.
	Steve Kent, LHP+	Seattle	Active all of 2002. Released. Re-signed with Seattle.
	Felix Escalona, INF [^]	Houston	Claimed by Orioles on waivers May 19, 2003.
	Jorge Sosa, RHP#	Seattle	Currently on Rays 40-man roster.
2002	Hector Luna, 2B	Cleveland	Offered back to Cleveland (accepted March 29, 2003).
2003	Alec Zumwalt, RHP	Atlanta	Offered back to Atlanta (accepted March 17, 2003)
2004	Angel Garcia, RHP**	Minnesota	Currently on Rays 40-man roster.

*Acquired from KC for cash **Via trade from Arizona +Acquired from Anaheim for cash ^Claimed off waivers from San Francisco #Claimed off waivers from Milwaukee

How the Rays Were Built Players invited to Major League Camp

ACQUIRED INTRADE(7)

•	\ /	
DATE	NAME	HOW ACQUIRED
July 28,2000	Jesus Colome	Acquired from the Oakland Athletics along with cash considerations for RHP Jim Mecir and LHP Todd Belitz
December I 4, 2003	Mark Hendrickson	Acquired from the Colorado Rockies for LHP Joe Kennedy
July 30,2004	Jose Diaz Scott Kazmir	Acquired from the New York Mets for RHP Victor Zambrano and RHP Bartolome Fortunato
December I 2,2004	Kevin Cash	Acquired from the Toronto Blue Jays for RHP Chad Gaudin
December I 3, 2004	Angel Garcia	Acquired from the Arizona Diamondbacks for cash considerationswas the first player selected by the Diamondbacks in the Rule 5 Draft December 13, 2004
February 6, 2005	Casey Fossum	Acquired from the Arizona Diamondbacks for Jose Cruz, Jr. and cash considerations.

SIGNEDAS FREEAGENT (9)

		-
DATE	NAME	HOW ACQUIRED
May 15,2003	Julio Lugo	Signed as a free agent from the Houston Astros
December 10,2003	Eduardo Perez	Signed as a free agent from the St. Louis Cardinals
January 6, 2004	Danys Baez	Signed as a free agent from the Cleveland Indians
	Trever Miller	Signed as a free agent from the Toronto Blue Jays
December 22, 2004	Josh Phelps	Signed as a free gent from the Toronto Blue Jays
January 5, 2005	Alex S. Gonzalez	Signed as a free agent from the San Diego Padres
January 13,2005	Danny Bautista	Signed as a free agent from the Arizona Diamondbacks
January 17,2005	Roberto Alomar	Signed as a free agent from the Arizona Diamondbacks
February 6, 2005	Travis Lee	Signed as a free agent from the New York Yankees

JUNEFREEAGENT DRAFT SELECTIONS (17)

NAME	HOW ACQUIRED
Toby Hall	Selected in the ninth round
	Selected in the fifth round
	Selected in the second round
	Selected in the 3rd round
	Selected in the fifth round
•	Selected in the first round
Dan Massiatte	Selected in the 6th round
Dewon Brazelton	Selected in the first round
on Switzer	Selected in the second round
Chris Seddon	Selected in the 5th round
	Selected in the 32nd round
BI Úpton	Selected in the first round
	Selected in the 8th round
	Selected in the 10th round
•	Selected in the first round
	Selected in the 13th round
leff Niemann	Selected in the 1st round
	Toby Hall

MajorLeagu 2004 Seasor Statistics

CLAIMEDOFF WAIVERS(2)

DATE	NAME	HOW ACQUIRED
March 18,2002	Jorge Sosa	Claimed from the Milwaukee Brewers
February 24,2004		Claimed from the Chicago Cubs

SIGNEDTO MINORLEAGUE CONTRACT (29)

SIGNED TO MINORL	EAGUE CONTRACT (29)	
DATE	NAME	
November 8, 1996	Bobby Seay	
May 10, 1997	Pete Laforest	
June 29, 1998	Travis Harper	
January 20, 1999		
June 20,200 I	Carlos Hines	
January 1,2002	Lance Carter	
March 17,2003	Rob Bell	
July 2, 1998	Jorge Cantu	
October 2, 1998	Brian Stokes	
February 4, 2004	Franklin Nunez	
February 9, 2004	Luis Ordaz	
August 14,2004	Paul Hoover	
December I 4, 2004	Joe Beimel	
	Tim Corcoran	
	Jimmy Haynes	
	Damon Hollins	
	Earl Snyder	
December 17, 2004	Tim Laker	
	Brandon Larson	
January 19,2005	Dee Brown	
	Brian Buchanan	
	Marty Cordova	
	Mark Guthrie	
	Shane Halter	
	Brian Sweeney	
January 21,2005	Chris Singleton	
January 27,2005		
February 7, 2005	Denny Neagle	
February 8, 2005	Tom Goodwin	

NEW LOOK FOR '05 SEASON

The Devil Rays will introduce two new uniforms in 2005. Tampa Bay will feature their white sleeveless (vest) jersey as their everyday home uniform with the addition of a solid green uniform top as an alternate that can also be worn on the road. Another new road jersey this season is an alternate gray sleeveless (vest) jersey in addition to the Rays' standard gray away uniforms.

The road jerseys also feature an updated, easier to read version of the "Tampa Bay" logotype; all uniforms have integrated the team's blue to the piping.

2004TAMPA BAY DEVIL RAYS FINAL STATISTICS

PLAYER	AVG	G	AB	R	н	ТВ	2B	3B F	IR RI	3I SI	H SI	HP	ВВ	IBB	so	SB	cs	DP	Е	SLG	OBP			H HIT - HR RBI
Baldelli,R	.280	136	518	79	145	226	27	3 1	6 7	1 3	6	8	30	2	88	17	4	12	8	.436	.326	T	0	0 0
+Bautista,J	.167	12	12	1	2	2	0	0	0	1 0	0	0	3	0	7	0	-1	0	0	.167	.333	0	0	0 0
Bell,R	.200	24	5	- 1		2	-1	0	0 (, ,		0	0	0	2	0	0	0	1	.400	.200	0	0	0 0
Blum,G	.215	112	339	38	73	118	21	-	8 3		-	0	24	I	58	2	3	4	10	.348	.266	8	0	0 0
Brazelton,D +Cantu,J	.000	<u>22</u> 50	173	25	0 52	80	20	0	0 (2 I			2	9	0	44	0	0	5	8	.000	.000	0 	0	0 0
Colome,	.000	33	1/3	0	0	0	0		0 (0	0	0	77	0	0	0	0	.000	.000	0	0	0 0
Crawford,C	.296	152	626	104	185	282	26		1 5			Ĭ	35	2	81	59	15	2	2	.450	.331	4	0	0 0
Cruz Jr,J	.242	153	545	76	132	236	25	8 2	1 78	3 5	8	2	76	8	117	П	6	6	10	.433	.333	2	0	0 0
Cummings,M	.278	22	54	10	15	25	4	0	2	_		2	5	0	12	- 1	0	0	0	.463	.361	9	4	0 2
+Diaz,M	.190	10	21	3	4	10	Ī	I]]			2		0	6	0	0	0	0	.476	.292	3	0	0 0
Fick,R	.201	76 54	214 151	12 14	43 31	70 43	5 6	2	6 20 2 °			2	20 9	2	32 34	0	0	2	3	.327	.273	15 2	5	I 4
Fordyce,B +Gathright,J	.250	19	52	14	13	13	0	0	0		-	3	2	0	14	6	ı	2	0	.250	.257	2	0	0 0
+Gaudin,C	.000	28	ا	0	0	0	0	0	0 (0	0	0	0	0	0	0	i	.000	.000	0	0	0 0
Gipson Jr,C	.500	5	4	ĭ	2	2	0	0	0 (_	0	0	0	Ť	ī	0	0	0	.500	.500	0	0	0 0
+Gomes,J	.071	5	14	0	- 1	- 1	0	0	0	1 0	0	0	-	0	6	0	0	0	0	.071	.133	- 1	0	0 0
Halama,J	.000	34	3	0	0	0	0	0	0 (, ,		0	0	0	- 1	0	0		0	.000	.000	0	0	0 0
Hall,T	.255	119	404	35	103	148	21		8 60		•	5	24	I	41	0	2	20	6	.366	.300	0	0	0 0
Hendrickson,M Huff,A	.200	32 157	600	92	178	296	27	2 2	9 10			6	56	6	74	<u>0</u>	0	9	13	.200	.333	2	0	0 0 0 I
Huff,A Lugo,J	.275	157	581	83	160	230	41	4	7 7:			5	56 54		106	21	5	8	26	.396	.360	2	0	0 0
Martinez,T	.262	138	458	63	120	211	20	-	, ,. 3 7			9	66	9	72	3	Ĭ	10	3	.461	.362	5	2	0 2
McGriff,F	.181	27	72	7	13	22	3	0	2	7 0	0	0	9	2	19	0	0	İ	0	.306	.272	9	4	0 2
Perez,E	.211	13	38	2	8	13	2	0		7 0		0	4	0	9	0	0	- 1	0	.342	.286		- 1	0 I
Rolls,D	.162	53	117	12	19	24	5		0 9	_		I	10	0	36	2	I	4	2	.205	.231	6	0	0 0
Romano,J	.125	4	8	0	70	١	0 14	0	0		-	0	0	0	2	0	0	0	ا 5	.125	.125	4	0	0 0
Sanchez,R Simon,R	.246	91 8	285 17	23	70 2	96 2	0	3	2 20		-	3 I	12	0	28	0	0	6	0	.337	.281	3	0	0 0
+Upton,B	.258	45	159	19	41	65	8	2	4 I			i	15	0	46	4	ĭ	i	9	.409	.324	3	2	0 0
											- 1	- 1					^	0	- 1					
∠ambrano,V	.200	23	5	- 1	- 1	2	- 1	0	0	1 0	0 (0	0	0	- 1	0	0	U	-	.400	.200	0	0	0 0
Zambrano,V PITCHERS	.143	161	21	2	3	5	2	0	0 0	_		0	0 I	0	9	0	0	I	10	.400	.182	0	0	0 0
PITCHERS DH	.143 .222	161 161	21 571	2 61	3 127	5 209	2 22	0 3 I	0 8 7	9 4	2 0	0	61	0	9	0	0	9	10	.238 .366	.182	0 24	0	0 0 0 6
PITCHERS DH TAMPA BAY	.143 .222 .258	161 161 161	21 571 5483	2 61 714	3 127 1416	209 2221	2 22 278	0 3 I 46 I 4	0 8 79 1 5 68	1 2 9 4 5 3 5	5 5 56	0 8 55	61 469	0 6 33	9 112 944	0 4 132	0 0 42	9 97	10 0	.238 .366 .405	.182 .304	0 24 86	0 4 18	0 0 0 6 I 12
PITCHERS DH	.143 .222 .258	161 161 161	21 571	2 61 714	3 127 1416	209 2221	2 22 278	0 3 I 46 I 4	0 8 79 1 5 68	1 2 9 4 5 3 5	5 5 56	0 8 55	61 469	0 6 33	9	0	0 0 42	9	10	.238 .366	.182	0 24 86	0	0 0 0 6
PITCHERS DH TAMPA BAY OPPONENTS	.143 .222 .258 .265	161 161 161 161	21 571 5483 5506	2 61 714 842	3 127 1416 1459	5 209 2221 2413	2 22 278 324	0 3 46 27	0 8 7 15 68 12 79	1 2 9 4 5 35 4 30	0 5 5 5 5 5 5 5 5 5	0 8 55 93	61 469 580	0 6 33 35	9 112 944 923	0 4 132 67	0 0 42 32	9 97 124	10 0 119 96	.238 .366 .405 .438	.182 .304 .320 .342	0 24 86 61	0 4 18 17	0 0 0 6 1 12 4 19
PITCHERS DH TAMPA BAY OPPONENTS PITCHER	.143 .222 .258 .265	161 161 161 161	21 571 5483 5506	2 61 714 842	3 127 1416 1459	5 209 2221 2413 G	2 22 278 324	0 3 46 27 CG	0 8 79 15 68 12 79 GF S	1 2 9 4 5 35 4 30	0 5 56 5 52 SV	0 8 55 93	61 469 580	0 6 33 35	9 112 944 923	0 4 132 67	0 0 42 32 HR	9 97 124 HB	10 0 119 96	.238 .366 .405 .438	.182 .304 .320 .342	0 24 86 61	0 4 18 17	0 0 0 6 I I2 4 I9
PITCHERS DH TAMPA BAY OPPONENTS PITCHER Abbott,P	.143 .222 .258 .265	161 161 161 161	21 571 5483 5506 <i>N</i> L	2 61 714 842 ERA	3 127 1416 1459	5 209 2221 2413 G	2 22 278 324 GS	0 3 1 46 14 27 19	0 8 79 15 68 92 79 GF S	HO	0 5 5 5 5 5 5 5 5 5	0 8 55 93 IP	61 469 580 H	0 6 33 35	9 112 944 923 R 1	0 4 132 67 ER	0 0 42 32 HR	9 97 124	10 0 119 96 BB	.238 .366 .405 .438	.182 .304 .320 .342 SO	0 24 86 61 WP	0 4 18 17	0 0 0 6 1 12 4 19 OPP AVG
PITCHERS DH TAMPA BAY OPPONENTS PITCHER	.143 .222 .258 .265	161 161 161 161	21 571 5483 5506 N L	2 61 714 842	3 127 1416 1459	5 209 2221 2413 G	2 22 278 324	0 3 46 27 CG	0 8 79 15 68 92 79 GF S	1 2 9 4 5 35 4 30	SV 0	0 8 55 93	61 469 580 H	0 6 33 35	9 112 944 923	0 4 132 67	0 0 42 32 HR	9 97 124 HB	10 0 119 96	.238 .366 .405 .438	.182 .304 .320 .342	0 24 86 61	0 4 18 17 BK	0 0 0 6 I I2 4 I9
PITCHERS DH TAMPA BAY OPPONENTS PITCHER Abbott,P Baez,D	.143 .222 .258 .265	161 161 161 161 161	21 571 5483 5506 N L	2 61 714 842 ERA 6.7 3.5	3 127 1416 1459	5 209 2221 2413 G 10 62 24	2 22 278 324 GS	0 3 46 27 CG 0 0	0 8 79 15 68 12 79 GF S 0 59	HO 0 0	SV 0 30	0 8 55 93 IP 47.0 68.0	61 469 580 H	0 6 33 35 8 9 3 0 3 1 7	9 112 944 923 R I	0 4 132 67 ER 35 27	0 0 42 32 HR 8 6	9 97 124 HB	10 0 119 96 BB 27 29	.238 .366 .405 .438 IB	.182 .304 .320 .342 SO 25 52	0 24 86 61 WP	0 4 18 17 BK	0 0 0 6 I 12 4 19 OPP AVG
PITCHERS DH TAMPA BAY OPPONENTS PITCHER Abbott,P Baez,D Bell,R	.143 .222 .258 .265	161 161 161 161 161 161	21 571 5483 5506 N L	2 61 714 842 ERA 6.7 3.5 4.4	3 127 1416 1459	5 209 2221 2413 G 10 62 24	2 22 278 324 GS 9 0	0 3 46 4 27 9 CG	0 8 79 15 68 12 79 GF S 0 59 3	HO 0 0	SV 0 30 0	0 8 55 93 IP 47.0 68.0 123.0	H 469 580 H 49 60	0 6 33 35 8 9 3 1 7	9 112 944 923 R I	0 4 132 67 ER 35 27 61	0 0 42 32 HR 8 6	9 97 124 HB 3 7 5	10 0 119 96 BB 27 29 41	.238 .366 .405 .438 IB 0 4 0	.182 .304 .320 .342 SO 25 52 57	0 24 86 61 WP 3 3	0 4 18 17 BK 0 1	0 0 0 6 I 12 4 19 OPP AVG .257 .237 .253
PITCHERS DH TAMPA BAY OPPONENTS PITCHER Abbott,P Baez,D Bell,R Brazelton,D	.143 .222 .258 .265	161 161 161 161 161 18 2 3 3 3	21 571 5483 5506 N L 2 5 4 4 3 8 5 8 3 3 2 2	2 61 714 842 ERA 6.7 3.5 4.4 4.7 3.4	3 127 1416 1459 0 7 6 7 7	5 209 2221 2413 G 10 62 24 22 56	2 22 278 324 GS 9 0 19 21 0 0	0 3 46 4 27 19 CG 0 0 1 0 0	0 8 7 ⁴ 15 68 92 79 GF S 0 59 3 0 27	HO 0 0 0 0	SV 0 30 0 0 3	0 8 55 93 IP 47.0 68.0 123.0 120.2 80.1 41.1	H 469 580 H 49 60 12 12 77	0 6 33 35 F 9 33 1 7 7 3 3 3 1	9 112 944 923 R 1 9 : :	0 4 132 67 ER 35 27 61 64 31	0 0 42 32 HR 8 6 16 12 12	9 97 124 HB 3 7 5 11	BB 27 29 41 53 23	.238 .366 .405 .438 IB 0 4 0 2 2	.182 .304 .320 .342 SO 25 52 57 64 36 40	0 24 86 61 WP 3 3 10 2 1	0 4 18 17 BK 0 1 0 1	0 0 0 6 I 12 4 19 OPP AVG .257 .237 .260 .252 .193
PITCHERS DH TAMPA BAY OPPONENTS PITCHER Abbott,P Baez,D Bell,R Brazelton,D Carter,L Colome,J +Fortunato,B	.143 .222 .258 .265	161	21 571 5483 5506 N L 2 5 4 4 8 8 8 8 8 3 2 2 0 0	2 61 714 842 ERA 6.7 3.5 4.4 4.7 3.4 3.2 3.6	3 127 1416 1459	5 209 2221 2413 G I I I I I I I I I I I I I I I I I I	2 22 278 324 GS 9 0 19 21 0 0	0 3 46 4 27 19 CG 0 0 0 1 0 0	0 8 7' 15 68 12 79 GF S 0 59 3 0 27 9	HO 0 0 0 0 0	SV 0 30 0 0 3 0	0 8 55 93 IP 47.0 68.0 123.0 120.2 80.1 41.1 7.1	1 61 469 580 H 49 60 12 12 77 28	0 6 33 35 F F 9 3 3 1 7 7 3 3 3 1 7 7 3 3 3 3 1 7 7 3 3 3 3	9 112 944 923 R 1 9 :	0 4 132 67 ER 35 27 61 64 31	0 0 42 32 HR 8 6 16 12 12 4	9 97 124 HB 3 7 5 11 1	0 119 96 BB 27 29 41 53 23 18 2	.238 .366 .405 .438 IB 0 4 0 2 2 1 0	.182 .304 .320 .342 SO 25 52 57 64 36 40 5	0 24 86 61 WP 3 3 10 2 1	0 4 18 17 BK 0 1 0 1 0	0 0 0 6 I 12 4 19 OPP AVG .257 .237 .253 .260 .252 .193 .357
PITCHERS DH TAMPA BAY OPPONENTS PITCHER Abbott,P Baez,D Bell,R Brazelton,D Carter,L Colome,J +Fortunato,B +Gaudin,C	.143 .222 .258 .265	161	21 571 5483 5506 N L 2 5 4 4 8 8 8 8 8 8 3 3 2 2 2 0 0 1 2	ERA 6.7/ 3.5 4.4 4.7 3.2 3.6 4.8	3 127 1416 1459 0 0 7 7 1 8 8 5	209 2221 2413 G 10 62 224 222 556 33 3	2 22 278 324 GS 9 0 19 21 0 0 0 4	0 3 I 46 I 27 I 9 0 0 0 0 0	0 8 7' 15 68 12 79 GF S 0 59 3 0 27 9 1 5	HO 0 0 0 0 0 0	SV 0 30 0 0 0 0 0 0 0 0 0 0 0 0 0 0 0 0 0	0 8 55 93 IP 47.0 68.0 123.0 120.2 80.1 41.1 7.1 42.2	1 61 469 580 H 49 60 12 12 77 28	0 6 33 35 8 9 3' 3' 3 1 7 7 3 3 1 7 7 3 3 3 3 1 7 7 7 3 3 3 1 3 1	9 1112 944 923 R 1 9 11 11 11 11 11 11 11 11 11 11 11 11	0 4 132 67 ER 35 227 61 64 31 15 3	0 0 42 32 HR 8 6 16 12 12 4 1	9 97 124 HB 3 7 5 11 1	BB 27 29 41 53 23 18 2	.238 .366 .405 .438 IB 0 4 0 2 2 2	.182 .304 .320 .342 SO 25 57 64 36 40 5 30	0 24 86 61 WP 3 3 10 2 1	0 4 18 17 BK 0 1 0 0 1 0 0	0 0 0 6 I 12 4 19 OPP AVG .257 .237 .253 .260 .252 .193 .357 .337
PITCHERS DH TAMPA BAY OPPONENTS PITCHER Abbott,P Baez,D Bell,R Brazelton,D Carter,L Colome,J +Fortunato,B +Gaudin,C Gonzalez,D	.143 .222 .258 R	161 161 161 161 161 161	21 571 5483 5506 N L 2 5 4 4 8 8 8 8 3 3 2 2 0 0 0 0	ERA 6.7/ 3.5 4.4 4.7 3.2 3.6 4.8 6.1	3 127 1416 1459 0 0 7 7 6 6 7 7 7 8 8 5 5	5 209 2221 2413 G I I I I I I I I I I I I I I I I I I	2 22 278 324 GS 9 0 19 21 0 0 4 0	0 3 1 46 4 27 9 0 0 0 0 0 0 0	0 8 7' 15 68 12 79 GF S 0 59 3 0 27 9 1 5	HO 0 0 0 0 0 0 0	SV 0 30 0 0 0 0 0 0 0 0 0 0 0 0 0 0 0 0 0	0 8 55 93 IP 47.0 68.0 123.0 120.2 80.1 41.1 7.1 42.2 7.1	H 49 60 12 12 77 28 10 59	0 6 33 35 8 9 3' 1 7 7 33 8 10 9 2' 5	9 1112 944 923 R I 9 11 11 11 12 2	0 4 132 67 ER 35 27 61 64 31 15 3 23 5	0 0 42 32 HR 8 6 16 12 12 4 1	9 97 124 HB 3 7 5 11 1 0 4 0	BB 27 29 41 53 23 18 2 16 2	.238 .366 .405 .438 IB 0 4 0 2 2 2	.182 .304 .320 .342 SO 25 52 57 64 36 40 5 30 7	0 24 86 61 WP 3 3 10 2 1	0 4 18 17 BK 0 1 0 0 1 0 0 0 0	0 0 0 6 I 12 4 19 OPP AVG .257 .237 .253 .260 .252 .193 .357 .310
PITCHERS DH TAMPA BAY OPPONENTS PITCHER Abbott,P Baez,D Bell,R Brazelton,D Carter,L Colome,J +Fortunato,B +Gaudin,C Gonzalez,D Gonzalez,J	.143 .222 .258 R	161 161 161 161 161 161	21 571 5483 5506 W L 2 5 4 4 3 8 6 8 3 3 2 2 2 0 0 0 0 5	ERA 6.7, 3.5 4.4 4.7 3.6 4.8 6.1 6.9	3 127 1416 1459 0 0 7 7 7 8 8 5 5 4 4 7	5 209 2221 2413 G G 10 662 224 222 556 333 3 226 4 111	2 22 278 324 324 GS 9 0 19 21 0 0 0 4 0 8	0 3 1 46 4 27 9 0 0 0 0 0 0 0 0	0 8 7' 15 68 12 79 GF S 0 59 3 0 27 9 1 5	HO 0 0 0 0 0 0 0 0	SV 0 30 0 0 0 0 0 0 0 0 0 0 0 0 0 0 0 0 0	0 8 55 93 IP 47.0 68.0 123.0 120.2 80.1 41.1 7.1 42.2 7.1 50.1	H 469 580 H 49 60 12 12 77 28 10 59 72	0 6 33 35 9 3 1 7 7 3 3 1 7 7 3 3 3 1 7 5 5 5 2 4	9 1112 944 923 R I 9 11 11 11 11 11 11 11 11 11 11 11 11 11	0 4 132 67 ER 35 227 61 64 31 15 3 23 5 39	0 0 42 32 HR 8 6 16 12 12 4 1 4 1	997 124 HB 3 7 5 1 1 0 4 0 3	BB 27 29 41 53 23 18 2 16 2	.238 .366 .405 .438 IB 0 4 0 2 2 1 0 4 0 0	.182 .304 .320 .342 SO 25 57 64 36 40 5 30 7 22	0 24 86 61 WP 3 3 10 2 1 1 0 2 4	0 4 18 17 BK 0 1 0 0 1 0 0 0 0	0 0 0 6 I 12 4 19 OPP AVG .257 .253 .260 .252 .193 .357 .310 .346
PITCHERS DH TAMPA BAY OPPONENTS PITCHER Abbott,P Baeez,D Bell,R Brazelton,D Carter,L Colome,J +Fortunato,B +Gaudin,C Gonzalez,D Gonzalez,J Halama,J	.143 .222 .258 R	161 161 161 161 161 161 161	21 571 5483 5506 NV L 2 5 4 4 4 8 8 8 8 8 8 8 8 8 9 0 0 9 0 0 9 0 5 7 6	ERA 6.7714 842 ERA 6.77 3.5 4.4 4.7 3.4 3.2 3.6 4.8 6.1 6.9 4.7	3 127 1416 1459	5 209 2221 2413 G G IIO 662 224 222 556 333 3 26 4 III	22 22 278 324 324 GS 9 0 19 21 0 0 4 0 8 14	0 3 1 46 4 27 19 0 0 0 0 0 0 0 0	0 8 7 ⁴ 15 68 12 79 GF S 0 59 3 0 27 9 1 5 1	HO 0 0 0 0 0 0 0	SV 0 30 0 0 0 0 0 0 0 0 0 0 0 0 0 0 0 0 0	0 8 55 93 IP 47.0 68.0 123.0 120.2 80.1 41.1 7.1 42.2 7.1 50.1	H 49 580 12 12 77 28 10 55 9 72	0 6 33 35 35 35 3 1 1 7 7 3 3 3 1 1 7 7 3 3 3 3 3 3 3 3	9 112 944 923 R I 9 11 11 12 22 6 6 8 7 7 7 8	0 4 132 67 ER 35 227 61 64 331 15 3 23 5 339 62	0 0 42 32 HR 8 6 16 12 12 4 1 4 1 9	997 124 HB 375 11 1 0 4 0 3 10	BB 27 29 41 53 23 18 2 16 2 20	.238 .366 .405 .438 IB 0 4 0 2 2 1 0 4 0 0 0 3	.182 .304 .320 .342 SO 25 52 57 64 36 40 5 30 7 22 59	0 24 86 86 61 WP 3 3 10 2 1	0 4 18 17 BK 0 1 0 0 0 0 0 0	0 0 0 6 I 12 4 19 OPP AVG .257 .237 .260 .252 .193 .357 .310 .346 .284
PITCHERS DH TAMPA BAY OPPONENTS PITCHER Abbott,P Baez,D Bell,R Brazelton,D Carter,L Colome,J +Fortunato,B +Gaudin,C Gonzalez,D Gonzalez,J Halama,J Harper,T	.143 .222 .258 R	161	21 571 5483 5506 W L 2 5 4 4 4 8 8 8 8 3 3 2 2 0 0 0 0 5 5 7 6 6 5 2	ERA 6.7714 842 ERA 6.773.5 4.447 3.24 3.66 4.8 6.16 6.9 4.77 3.8	3 127 1416 1459 0 0 7 7 7 8 8 5 5 4 4 7 0	5 209 2221 2413 G G I I I I I I I I I I I I I I I I I	22 22 278 324 324 GS 9 0 19 21 0 0 4 0 8 14 0	0 3 I 46 I4 27 I 9 0 0 0 0 0 0 0 0 0	0 8 7 ⁴ 15 68 12 79 GF S 0 59 3 0 27 9 1 5 1 1	HO 0 0 0 0 0 0 0 0	SV 0 30 0 0 0 0 0 0 0 0 0 0 0 0 0 0 0 0 0	0 8 55 93 IP 47.0 68.0 123.0 120.2 80.1 41.1 7.1 42.2 7.1 50.1 118.2 78.2	H 49 60 12 12 77 28 10 59 72	0 6 33 35 35 35 35 33 35 33 35 33 35 33 35 35	9 112 944 923 R I 9 11 11 12 22 13 13 14 15 15 15 15 15 15 15 15 15 15 15 15 15	0 4 132 67 ER 35 227 61 64 331 15 3 23 5 39 62 34	0 0 42 32 HR 8 6 16 12 12 4 1 4 1 9	997 124 HB 3 7 5 1 1 0 4 0 3 10 7	BB 27 29 41 53 23 18 2 16 2 20 27 23	.238 .366 .405 .438 IB 0 4 0 2 2 2 I 0 4 0 0 3 3 3	.182 .304 .320 .342 SO 25 52 57 64 36 40 5 30 7 22 59 59	0 24 86 61 WP 3 3 10 2 1 1 0 2 4 1 3	0 4 18 17 BK 0 1 0 0 0 0 0 0 0	0 0 0 6 I 12 4 19 OPP AVG .257 .237 .253 .260 .252 .193 .357 .310 .346 .284 .234
PITCHERS DH TAMPA BAY OPPONENTS PITCHER Abbott,P Baeez,D Bell,R Brazelton,D Carter,L Colome,J +Fortunato,B +Gaudin,C Gonzalez,D Gonzalez,J Halama,J	.143 .222 .258 R	161 161 161 161 161 161 161 161 161 161	21 571 5483 5506 N L 2 5 4 4 3 8 8 8 3 3 2 2 0 0 0 0 5 5 6 6 2 0 15	ERA 6.7714 842 ERA 6.77 3.5 4.4 4.7 3.4 3.2 3.6 4.8 6.1 6.9 4.7	3 127 1416 1459 0 0 77 7 8 8 5 5 4 4 7 0	5 209 2221 2413 G G I I I I I I I I I I I I I I I I I	22 22 278 324 324 GS 9 0 19 21 0 0 4 0 8 14	0 3 1 46 4 27 19 0 0 0 0 0 0 0 0	0 8 7 ⁴ 15 68 12 79 GF S 0 59 3 0 27 9 1 5 1	HO 0 0 0 0 0 0 0	SV 0 30 0 0 0 0 0 0 0 0 0 0 0 0 0 0 0 0 0	0 8 55 93 IP 47.0 68.0 123.0 120.2 80.1 41.1 7.1 42.2 7.1 50.1	H 49 580 12 12 77 28 10 55 9 72	0 6 33 35 35 1 7 7 33 3 1 7 7 33 3 1 7 4 66 9 3	9 1112 944 923 R I 9 11 11 11 11 11 11 11 11 11 11 11 11 11	0 4 132 67 ER 35 227 61 64 331 15 3 23 5 339 62	0 0 42 32 HR 8 6 16 12 12 4 1 4 1 9	997 124 HB 3 7 5 11 1 0 4 0 3 10	BB 27 29 41 53 23 18 2 16 2 20	.238 .366 .405 .438 IB 0 4 0 2 2 1 0 4 0 0 0 3	.182 .304 .320 .342 SO 25 52 57 64 36 40 5 30 7 22 59	0 24 86 86 61 WP 3 3 10 2 1	0 4 18 17 BK 0 1 0 0 1 0 0 0 0	0 0 0 0 6 1 12 4 19 OPP AVG -257 -237 -253 -260 -252 -193 -337 -337 -3310 -346 -284 -234 -224
PITCHERS DH TAMPA BAY OPPONENTS PITCHER Abbott,P Baez,D Bell,R Brazelton,D Carter,L Colome,J +Fortunato,B +Gaudin,C Gonzalez,D Gonzalez,D Halama,J Harper,T Hendrickson,I	.143 .222 .258 R	161 161 161 161 161 161 161 161 161 161	21 571 5483 5506 N L 2 5 4 4 3 8 8 8 3 3 2 2 2 0 0 0 5 5 6 5 2 0 15 2 3	ERA 6.7'14 842 ERA 6.7'3.5 4.4 4.7'3.4 3.2'3.6 4.8'6.1'6.9'4.7'3.8'4.8'4.8'4.8'4.8'4.8'4.8'4.8'4.8'4.8'4	3 127 1416 1459 0 0 77 7 8 8 5 5 4 4 7 7	5 209 2221 2413 6 10 662 224 222 556 333 3 26 4 4 111 34 552 332	2 22 278 324 GS 9 0 19 21 0 0 0 4 0 8 14 0 330	0 3 I 46 I4 27 I 9 0 0 0 0 0 0 0 0 0 0 0	0 8 7 ⁴ 15 68 12 79 GF S 0 59 3 0 27 9 1 5 1 1	HO 0 0 0 0 0 0 0 0 0	SV 0 30 0 0 0 0 0 0 0 0 0 0 0 0 0 0 0 0 0	0 8 55 93 IP 47.0 68.0 123.0 120.2 80.1 41.1 7.1 42.2 7.1 50.1 118.2 78.2 183.1	H 49 60 12 12 77 28 10 59 72 13 69 21	0 6 33 35 35 1 7 7 3: 3 1 1 7 7 3: 5 5 5 2 4 4 6 6 9 3 3 1 1 1 1 1 1 1 1 1 1 1 1 1 1 1 1 1	9 112 944 923 R I 1 1 1 1 1 1 1 1 1 1 1 1 1 1 1 1 1 1	0 4 132 67 ER 35 227 661 664 331 15 3 23 5 339 62 334 998	0 0 42 32 HR 8 6 16 12 12 4 1 4 1 9	997 124 HB 3 7 5 11 1 0 4 0 3 10 7 7	BB 27 29 41 53 23 18 2 20 27 23 46	.238 .366 .405 .438 IB 0 4 0 2 2 2 I 0 4 0 0 3 3 5	.182 .304 .320 .342 SO 25 52 57 64 36 40 5 30 7 22 59 59 87	0 24 86 61 WP 3 3 10 2 1 1 0 2 4 1 3 5	0 4 18 17 BK 0 1 0 0 0 0 0 0 0 0 0 0 0 0 0 0 0 0 0	0 0 0 6 I 12 4 19 OPP AVG .257 .237 .253 .260 .252 .193 .357 .310 .346 .284 .234
PITCHERS DH TAMPA BAY OPPONENTS PITCHER Abbott, P Baez, D Bell, R Brazelton, D Carter, L Colome, J +Fortunato, B +Gaudin, C Gonzalez, D Gonzalez, D Halama, J Harper, T Hendrickson, I +Kazmir, S	.143 .222 .258 R	161 161 161 161 161 161 161 161 161 161	2 57 5483 5506 2 5 6 6 2 0 0 0 5 7 6 6 2 2 0 0 15 2 3 1 1 1 1 1 1 1 1 1	ERA 6.7714 842 ERA 6.773.5 4.44 4.773.4 3.223.6 6.106.9 4.773.8 4.8 5.6	3 127 1416 1459 0 0 7 7 7 8 8 5 4 4 7 0 0 9 1	5 209 2221 2413 G II 662 224 222 556 333 3 26 4 111 34 552 332 8	2 22 278 324 GS 9 0 19 21 0 0 4 0 8 14 0 330 7	0 3 1 46 14 27 19 0 0 0 0 0 0 0 0 0 0 0 0	0 8 7 ⁴ 15 68 12 79 GF S 0 59 3 0 227 9 1 5 1 1	HO 0 0 0 0 0 0 0 0 0 0 0 0 0 0 0 0 0 0 0	SV 0 30 0 0 0 0 0 0 0 0 0 0 0 0 0 0 0 0 0	0 8 55 93 IP 47.0 68.0 123.0 120.2 80.1 41.1 7.1 42.2 7.1 50.1 118.2 78.2 183.1 33.1	H 449 580 H 499 600 122 122 777 288 100 599 727 133 695 211 333	0 6 33 35 35 35 35 35 35 35 35 35 35 35 35	9 112 944 923 R I 9 1 1 1 1 1 1 2 2 1 8 7 1 3 2 1	0 4 132 67 ER 35 27 61 64 33 1 15 3 23 5 39 62 34 98 21	0 0 42 32 HR 8 6 16 12 12 4 1 4 1 9	9 97 124 HB 3 7 5 11 1 0 4 0 0 3 10 7 7 2	BB 27 29 41 53 23 18 2 16 2 20 27 23 46 21	.238 .366 .405 .438 IB 0 4 0 2 2 1 0 4 0 0 3 3 5 0	.182 .304 .320 .342 \$0 25 52 57 64 36 40 5 30 7 22 59 59 87 41	0 24 86 61 WP 3 3 10 2 1 1 0 2 4 1 3 5 3	0 4 18 17 8 8 0 1 0 0 0 0 0 0 0 0 0 0 0 0 0 0 0 0	0 0 0 6 1 12 4 19 OPP AVG 257 253 357 330 346 284 285 255 255 255 255 255 255 255 255 255
PITCHERS DH TAMPA BAY OPPONENTS PITCHER Abbott,P Baeez,D Bell,R Brazelton,D Carter,L Colome,J +Fortunato,B +Gaudin,C Gonzalez,D Gonzalez,J Halama,J Harper,T Hendrickson,I +Kazmir,S Miller,T	.143 .222 .258 R F F F F F F F F F F F F F F F F F F F	161 161 161 161 161 161 161 161 161 161	2 57 5483 5506 N L 2 5 4 4 4 8 8 8 8 8 3 3 2 2 2 0 0 5 5 6 6 2 0 0 5 5 2 3 1 1 0 1	ERA 6.7 3.5 4.4 4.7 3.2 3.6 4.8 6.1 6.9 4.7 3.8 4.8 5.6 3.1	3 127 1416 1459 0 0 7 7 7 8 8 5 4 4 7 0 0 9 9 1	5 209 2221 2413 G G 10 62 224 222 556 33 3 26 4 11 11 34 52 8 8 60	2 22 278 324 GS 9 0 0 0 0 4 0 0 8 14 0 7 0	0 3 1 46 14 27 19 0 0 0 0 0 0 0 0 0 0 0 0 0 0 0 0 0 0 0	0 8 7 ⁴ 15 68 12 79 0 59 3 0 27 9 1 5 1 1 7 11 1 0 15	HO 0 0 0 0 0 0 0 0 0 0 0 0 0 0 0 0 0 0 0	SV 0 30 0 0 0 0 0 0 0 0 0 0 0 0 0 0 0 0 0	0 8 55 93 IP 47.0 68.0 123.0 120.2 80.1 41.1 7.1 42.2 7.1 50.1 118.2 78.2 183.1 33.1 49.0	H 469 580 H 49 60 12 12 77 28 10 59 72 13 69 21 33 48	0 6 33 35 35 35 35 35 35 35 35 35 35 35 35	9 112 9944 9923 R 1 1 1 1 1 1 1 1 1 1 1 1 1 1 1 1 1 1	0 4 132 67 ER 35 27 61 64 31 15 3 3 23 5 39 62 34 98 21 17	0 0 42 32 HR 8 6 16 12 12 4 1 4 1 9 17 8 21 4 3	9 97 124 HB 3 7 5 11 1 0 4 0 3 10 7 7 2 3	BB 27 29 41 53 23 18 2 16 2 20 27 23 46 21 15	.238 .366 .405 .438 IB 0 4 0 2 2 1 0 4 0 0 3 3 5 0 4	.182 .304 .320 .342 SO 25 52 57 64 36 40 5 30 7 22 59 59 87 41 43	0 24 86 61 WP 3 3 10 2 1 1 1 0 2 4 1 3 5 3 2 2	0 4 18 17 8 8 0 1 0 0 0 0 0 0 1 0 0 0 0 0 0 0 0 0	0 0 0 6 1 12 4 19 OPP AVG
PITCHERS DH TAMPA BAY OPPONENTS PITCHER Abbott,P Baez,D Bell,R Brazelton,D Carter,L Colome,J +Fortunato,B +Gaudin,C Gonzalez,D Halama,J Harper,T Hendrickson,I +Kazmir,S Miller,T Moss,D	.143 .222 .258 R F F F F F F F F F F F F F F F F F F F	161	2 57 5483 5506	ERA 61,714 842 6.7 3.5 4.4 4.7 3.2 3.6 4.8 4.8 4.8 4.8 5.6 3.1 16.8 5.9 9.0	3 127 1416 1459	5 209 2221 2413 G I I I I I I I I I I I I I I I I I I	2 22 278 324 324 6GS 9 0 19 221 0 0 0 4 0 8 14 0 30 7 0 2	0 3 1 46 14 27 15 0 0 0 0 0 0 0 0 0 0 0 0 0 0 0 0 0 0 0	0 8 7 ⁴ 15 68 12 79 GF S 0 59 3 0 27 9 1 5 1 1 7 11 1 0 0 15	HO 0 0 0 0 0 0 0 0 0 0 0 0 0 0 0 0 0 0	SV 0 30 0 0 0 0 0 0 0 0 0 0 0 0 0 0 0 0 0	0 8 55 93 1P 47.0 68.0 123.0 120.2 80.1 41.1 7.1 42.2 7.1 50.1 1182.2 183.1 49.0 8.0 10.2 8.0	1 61 469 580 H 49 60 12 12 12 12 13 33 48 13 11 12	0 6 33 35 35 35 35 35 35 35 35 35 35 35 35	9 112 944 923 8 1 1 1 1 1 1 1 1 1 1 1 1 1 1 1 1 1 1	0 4 132 67 ER 35 27 66 64 31 15 3 23 5 39 62 34 98 21 17	0 0 42 32 HR 8 6 16 12 12 4 1 4 1 9 17 8 21 4 3 2	9 97 124 HB 3 7 5 11 1 0 4 0 3 10 7 7 7 2 3 1	BB 27 29 41 53 23 18 2 16 6 2 20 27 23 466 21 15 5 7 6	.238 .366 .405 .438 IB 0 4 0 2 2 1 0 4 0 0 0 3 3 5 0 4 0	.182 .304 .320 .342 SO 25 52 57 64 36 40 5 30 7 22 59 87 41 43 6 14 4	0 24 86 61 WP 3 3 10 2 1 1 1 0 2 4 1 3 5 3 2 1	0 4 18 17 8 8 0 1 0 0 0 0 0 0 0 0 0 0 0 0 0 0 0 0	0 0 0 0 6 1 12 4 19 OPP AVG 257 237 253 357 3310 346 284 285 256 257 351 351 351 351 351 351 351 351 351 351
PITCHERS DH TAMPA BAY OPPONENTS PITCHER Abbott,P Baeez,D Bell,R Brazelton,D Carter,L Colome,J +Fortunato,B +Gaudin,C Gonzalez,D Halama,J Harper,T Hendrickson,I +Kazmir,S Miller,T Moss,D +Nunez,F Ritchie, T Seay,R	.143 .222 .258 R	161 161 161 161 161 161 161 161 161 161	21 571 5483 5506 W L 2 5 4 4 4 8 8 8 8 8 8 8 8 8 8 2 2 2 0 0 0 5 5 7 6 2 2 0 15 5 2 1 1 1 0 0 1 3 0 0 2 0 0 0	ERA 6.714 842 6.773,4 4.773,4 4.73,6 4.873,6 4.873,6 4.873,6 5.663,3 116.885,9 9.002,3	3 127 1416 1459 0 0 77 166 177 77 88 55 44 77 77 19 19 19 19 19 19 19 19 19 19 19 19 19	5 209 2221 2413 G 10 662 224 222 556 4 111 334 552 332 8 600 5 8 4 4 21	2 22 278 324 324 6S 9 0 0 0 0 4 0 0 8 14 0 30 7 0 2 0 2 0 0	0 3 1 46 14 27 15 0 0 0 0 0 0 0 0 0 0 0 0 0 0 0 0 0 0 0	0 8 7 9 15 68 10 7 9 1 5 1 1 1 0 15 2 0 2 6	HO 0 0 0 0 0 0 0 0 0 0 0 0 0 0 0 0 0 0 0	SV 0 30 0 0 0 0 0 0 0 0 0 0 0 0 0 0 0 0 0	0 8 55 93 47.0 68.0 123.0 120.2 80.1 41.1 7.1 42.2 7.1 50.1 118.2 78.2 183.1 33.1 49.0 8.0 0 22.2	1 61 469 580 H 49 60 122 122 123 33 48 13 111 122 1	0 6 33 35 35 35 35 35 35 35 35 35 35 35 35	9 112 944 923 8 1 1 1 1 1 1 1 1 1 1 1 1 1 1 1 1 1 1	0 4 132 67 ER 335 227 61 664 331 115 33 223 55 339 62 117 115 7 8 6	0 0 42 32 HR 8 6 16 12 12 4 1 4 1 9 17 8 21 4 3 2 1 4 2	9 97 124 HB 3 7 5 11 1 0 4 0 3 10 7 7 7 2 3 1 2	BB 27 29 41 53 23 18 2 16 2 20 27 23 46 21 15 5 7 6 5	.238 .366 .405 .438 IB 0 4 0 0 2 2 1 0 4 0 0 0 3 3 5 0 4 0 0 0 1 0 0 0 0 0 0 0 0 0 0 0 0 0	.182 .304 .320 .342 .342 .342 .304 .320 .342 .57 .64 .36 .40 .5 .30 .7 .22 .57 .64 .36 .40 .5 .9 .9 .9 .9 .9 .9 .9 .9 .9 .9 .9 .9 .9	0 24 86 61 WP 3 3 10 2 1 1 1 0 2 4 1 3 5 3 2 1 2 0 1	0 4 18 17 8 8 0 1 0 0 0 0 0 0 0 0 0 0 0 0 0 0 0 0	0 0 0 6 1 12 12 4 19 OPP AVG -257 .237 .253 .350 .346 .284 .234 .235 .255 .255 .257 .351 .268 .343 .239
PITCHERS DH TAMPA BAY OPPONENTS PITCHER Abbott, P Baez, D Bell, R Brazelton, D Carter, L Colome, J +Fortunato, B +Gaudin, C Gonzalez, D Gonzalez, D Halama, J Harper, T Hendrickson, I +Kazmir, S Miller, T Moss, D +Nunez, F Ritchie, T	.143 .222 .258 R	161 161 161 161 161 161 161 161 161 161	21 571 5483 5506 W L 2 5 4 4 8 8 8 8 8 8 8 8 8 8 8 8 8 8 8 8 8	ERA 6.714 842 6.773.4 4.773.4 3.66.9 4.773.8 4.884.8 5.663.1 16.885.9 9.00 2.335.5	3 127 1416 1459 0 0 7 7 7 7 8 8 5 5 4 4 7 7 7 8 8 1 1 0 0 8 8 1 1 1 7 7 7 7 7 8 8 8 8 8 8 8 8 8 8	5 209 2221 2413 G II0 662 224 222 556 333 3 26 4 111 34 552 332 8 60 5 8 8 4 4 21 43	2 22 278 324 324 6 6 9 0 0 0 0 4 0 8 14 0 30 7 0 2 0 2 0 0 2 0 0 0 0 0 0 0 0 0 0 0	0 3 1 46 14 27 19 0 0 0 0 0 0 0 0 0 0 0 0 0 0 0 0 0 0 0	0 8 7' 15 68 7' 15 68 7' 15 68 7' 15 68 7' 15 68 7' 15 68 7' 15 68 7' 15 7 7 11 1 1 1 1 1 1 1 1 1 1 1 1 1 1 1	HO 0 0 0 0 0 0 0 0 0 0 0 0 0 0 0 0 0 0 0	SV 0 30 0 0 0 0 0 0 0 0 0 0 0 0 0 0 0 0 0	0 8 555 93 IP 47.0 68.0 123.0 120.2 80.1 41.1 7.1 42.2 78.2 183.1 33.1 49.0 8.0 8.0 10.2 8.0 10.2 9.1 10.2 10.2 10.2 10.2 10.2 10.2 10.2 10	H 469 580 H 499 600 122 177 288 100 599 722 133 697 211 333 488 111 122 110	0 6 33 35 35 3 3 3 1 3 3 3 1 3 3 3 3 3 3 3	9 112 944 923 8 1 1 1 1 1 2 2 6 6 8 7 7 1 3 1 3 1 3 1 3 1 3 1 3 1 3 1 3 1 3	0 4 132 67 67 61 64 61 62 88 66 61	0 0 42 32 8 6 16 12 12 4 1 4 1 9 17 8 21 4 3 2 1 4 2 1 1	HB 3 7 5 11 1 0 4 0 0 3 10 7 7 2 3 1 2 1	BB 27 29 41 53 23 18 2 16 2 20 27 23 46 21 15 5 5 7 6 5 5 5	.238 .366 .405 .438 IB 0 4 0 0 2 2 1 0 0 0 0 0 0 0 1 3 3 5 0 0 0 0 0 0 0 0 0 0 0 0 0 0 0 0 0	.182 .304 .320 .342 .342 .342 .304 .320 .342 .57 .64 .36 .40 .5 .30 .7 .22 .57 .64 .43 .6 .6 .6 .6 .6 .6 .6 .6 .6 .6 .6 .6 .6	0 24 86 61 WP 3 3 10 2 1 1 1 0 2 4 1 3 5 3 2 1 2 0 1 2 2	0 4 18 17 BK 0 1 0 0 0 0 0 0 0 0 0 0 0 0 0 0 0 0 0	0 0 0 6 1 12 12 4 19 OPP AVG -257 .237 .253 .357 .337 .337 .3346 .284 .234 .285 .255 .258 .343 .329 .259
PITCHERS DH TAMPA BAY OPPONENTS PITCHER Abbott,P Baez,D Bell,R Brazelton,D Carter,L Colome,J +Fortunato,B +Gaudin,C Gonzalez,D Gonzalez,D Halama,J Harper,T Hendrickson,I +Kazmir,S Miller,T Moss,D +Nunez,F Ritchie,T Seay,R Sosa,J Standridge,J	.143 .222 .258 R	161 161 161 161 161 161 161 161 161 161	21 571 5483 5506 W L 2 5 4 4 8 8 8 8 8 8 8 8 8 8 8 8 8 8 8 8 8	ERA 61,714 842 6.7,3.5 4.4 4.7,3.4 3.2,3.6 4.8 4.8,4.8 5.6,6.9 16.8 5.9,9.0 2.3,5.5	3 127 1416 1459 0 0 0 77 1 1 8 8 1 1 0 0 8 1 1 1 1 1 1 1 1 1 1 1	5 209 2221 2413 G 10 662 224 222 225 56 333 3 3 4 111 334 552 8 8 60 5 8 8 4 4 111 3 8 8 8 8 8 8 8 8 8 8 8 8 8 8 8 8 8	2 22 278 324 GS 9 0 0 0 0 4 0 8 8 14 0 2 0 0 2 0 0 2 0 0 0 1 0 0 0 0 0 0 0 0	0 3 1 46 14 27 19 0 0 0 0 0 0 0 0 0 0 0 0 0 0 0 0 0 0 0	0 8 7 9 15 68 12 79 1 5 1 1 7 1 1 1 0 0 15 2 6 6 6 1	HO 0 0 0 0 0 0 0 0 0 0 0 0 0 0 0 0 0 0 0	SV 0 30 0 0 0 0 0 0 0 0 0 0 0 0 0 0 0 0 0	0 8 555 93 IP 47.0 68.0 123.0 120.2 80.1 41.1 7.1 42.2 78.2 183.1 33.1 49.0 8.0 10.2 8.0 10.2 99.1	H 469 580 H 499 600 122 127 77 28 100 599 722 133 699 211 333 48 111 122 110	0 6 33 35 35 35 35 35 35 35 35 35 35 35 35	9 112 944 923 R I 9 11 12 2 6 6 8 7 7 13 13 15 15 15 15 15 15 15 16 16 17 17 18 18 18 18 18 18 18 18 18 18 18 18 18	0 4 132 67 67 61 64 31 15 3 23 5 39 62 34 98 21 17 15 7 8 6 6 6 1 10	0 0 42 32 HR 8 6 16 12 12 4 1 4 1 9 17 8 21 4 3 2 1 4 2 17 5	HB 3 7 5 11 1 1 0 4 0 0 3 1 0 7 7 2 3 1 2 1 0 0	BBB 27 29 41 53 23 18 2 20 27 23 466 21 15 5 7 6 5 5 54 4	.238 .366 .405 .438 IB 0 4 0 0 2 2 1 0 0 0 0 0 0 0 1 3 3 5 0 0 0 0 0 0 0 0 0 0 0 0 0 0 0 0 0	.182 .304 .320 .342 \$SO 25 552 57 64 36 7 22 59 87 41 43 6 14 4 17 94 7	0 24 86 61 WP 3 3 10 2 1 1 1 0 2 4 1 3 5 3 2 1 2 0 1 2 1 1	0 4 18 17 BK 0 0 0 0 0 0 0 0 0 0 0 0 0 0 0 0 0 0	0 0 0 0 6 1 12 4 19 OPP AVG 257 237 253 260 252 1.93 337 3310 346 284 285 256 252 253 268 343 268 343 269 259 259 259 259 259 259 259 259 259 25
PITCHERS DH TAMPA BAY OPPONENTS PITCHER Abbott,P Baez,D Bell,R Brazelton,D Carter,L Colome,J +Fortunato,B +Gaudin,C Gonzalez,D Gonzalez,J Halama,J Harper,T Hendrickson,I +Kazmir,S Miller,T Moss,D +Nunez,F Ritchie,T Seay,R Sosa,J Standridge,J +Waechter,D	.143 .222 .258 R R F F F F F F F F F F F F F F F F F	161 161	21 571 5483 55506 W L 2 5 4 4 8 8 8 8 8 8 8 8 8 8 8 8 8 8 8 8 8	ERA 61,714 842 6.7,3.5 4.4 4.8 6.1,6.9 4.7,3.8 5.6 3.1,1 16.8 5.9 9.0 2.3,3.5 5.5 9.0 6.0	3 127 1416 1459 0 0 0 7 7 7 8 8 5 4 4 7 7 7 7 8 8 1 0 0 0 0 0 0 0 0 0 0 0 0 0 0 0 0 0	5 209 2221 2413 G 10 662 24 22 24 33 3 3 4 4 11 34 552 332 8 60 5 8 8 4 4 21 43 3 14	2 22 278 324 9 0 0 0 4 0 8 14 0 30 7 0 2 0 0 2 1 0 0 1 1 1 1 1 1 1 1 1 1 1 1	CG 0 0 0 0 0 0 0 0 0 0 0 0 0 0 0 0 0 0 0	0 8 7'8 15 68 12 79 GF S 0 59 3 0 27 9 1 5 1 1 0 15 2 0 2 6 6 6	HO 0 0 0 0 0 0 0 0 0 0 0 0 0 0 0 0 0 0 0	SV 0 30 0 0 0 0 0 0 0 0 0 0 0 0 0 0 0 0 0	0 8 55 93 IP 47.0 68.00 123.0 123.0 123.0 124.1 7.1 42.2 7.1 50.1 183.1 33.1 49.0 8.0 10.2 8.0 10.2 9.1 10.0 10.0 10.0 10.0 10.0 10.0 10.0	H 49 60 12 12 77 77 78 13 65 21 33 48 13 11 12 10 14 68 68 14 68 68 14 68 68 68 68 68 68 68 6	0 6 33 35 35 35 35 35 35 35 35 35 35 35 35	9 112 944 923 8 1 9 1 1 1 1 1 1 1 1 1 1 1 1 1 1 1 1 1	0 4 132 67 67 61 664 331 15 3 323 5 5 39 62 34 98 21 17 15 7 8 6 661 10 47	0 0 42 32 HR 8 6 16 12 12 4 1 4 1 9 17 8 21 4 3 2 1 4 2 17 5 2 17 5 17 17 17 17 17 17 17 17 17 17 17 17 17	1 9 97 124 HB 3 7 5 1 1 0 4 0 3 1 3 1 2 1 0 4 0 4 0 4 0 0 4 0 0	BB 27 29 41 53 23 18 2 16 2 20 27 23 46 21 15 5 7 6 5 54 4 33	.238 .366 .405 .438 IB 0 4 0 0 2 2 1 0 4 0 0 0 4 0 0 0 4 0 0 0 1 0 0 1 0 0 0 0 0 0 0 0 0 0 0 0 0	.182 .304 .320 .342 .342 .342 .342 .342 .342 .342 .342	0 24 86 61 WP 3 3 10 2 1 1 1 0 2 4 1 3 5 3 2 1 2 0 1 2 1 1 1	0 4 18 17 0 0 1 0 0 0 0 0 0 0 0 0 0 0 0 0 0 0	0 0 0 0 0 0 0 0 0 0 0 0 0 0 0 0 0 0 0
PITCHERS DH TAMPA BAY OPPONENTS PITCHER Abbott,P Baez,D Bell,R Brazelton,D Carter,L Colome,J +Fortunato,B +Gaudin,C Gonzalez,D Gonzalez,D Halama,J Harper,T Hendrickson,I +Kazmir,S Miller,T Moss,D +Nunez,F Ritchie,T Seay,R Sosa,J Standridge,J	.143 .222 .258 R	161	21 571 5483 5506 W L 2 5 4 4 4 8 8 8 8 3 3 2 2 0 0 0 5 5 7 6 6 6 2 5 1 1 0 0 3 2 0 0 0 6 7 7 6 7 0 0 0 0 0 0 0 0 0 0 0 0	ERA 61,714 842 6.7,3.5 4.4 4.7,3.4 3.2,3.6 4.8 4.8,4.8 5.6,6.9 16.8 5.9,9.0 2.3,5.5	3 127 1416 1459 0 0 0 7 7 7 8 8 5 5 4 4 7 7 7 7 8 8 1 0 0 0 0 0 0 0 0 0 0 0 0 0 0 0 0 0	5 209 2221 2413 G 10 662 224 222 556 333 3 226 4 4 111 34 552 332 8 660 5 8 4 4 4 3 1 4 3 4 4 4 3 4 4 4 4 4 4 4 4 4	2 22 278 324 GS 9 0 0 0 0 4 0 8 8 14 0 2 0 0 2 0 0 2 0 0 0 1 0 0 0 0 0 0 0 0	0 3 1 46 14 27 19 0 0 0 0 0 0 0 0 0 0 0 0 0 0 0 0 0 0 0	0 8 7 9 15 68 12 79 1 5 1 1 7 1 1 1 0 0 15 2 6 6 6 1	HO 0 0 0 0 0 0 0 0 0 0 0 0 0 0 0 0 0 0 0	SV 0 30 0 0 0 0 0 0 0 0 0 0 0 0 0 0 0 0 0	0 8 555 93 IP 47.0 68.0 123.0 120.2 80.1 41.1 7.1 42.2 78.2 183.1 33.1 49.0 8.0 10.2 8.0 10.2 99.1	H 469 580 H 499 600 122 127 77 28 100 599 722 133 699 211 333 48 111 122 110	0 6 33 35 35 35 35 35 35 35 35 35 35 35 35	9 112 944 923 8 1 9 1 1 1 1 1 1 1 1 1 1 1 1 1 1 1 1 1	0 4 132 67 67 61 64 31 15 3 23 5 39 62 34 98 21 17 15 7 8 6 6 6 1 10	0 0 42 32 HR 8 6 16 12 12 4 1 4 1 9 17 8 21 4 3 2 1 4 2 17 5	HB 3 7 5 11 1 1 0 4 0 0 3 1 0 7 7 2 3 1 2 1 0 0	BBB 27 29 41 53 23 18 2 20 27 23 466 21 15 5 7 6 5 5 54 4	.238 .366 .405 .438 IB 0 4 0 0 2 2 1 0 0 0 0 0 0 0 1 3 3 5 0 0 0 0 0 0 0 0 0 0 0 0 0 0 0 0 0	.182 .304 .320 .342 \$SO 25 552 57 64 36 7 22 59 87 41 43 6 14 4 17 94 7	0 24 86 61 WP 3 3 10 2 1 1 1 0 2 4 1 3 5 3 2 1 2 0 1 2 1 1	0 4 18 17 BK 0 0 0 0 0 0 0 0 0 0 0 0 0 0 0 0 0 0	0 0 0 0 6 1 12 4 19 OPP AVG 257 237 253 260 252 1.93 337 3310 346 284 285 256 252 253 268 343 268 343 269 259 259 259 259 259 259 259 259 259 25

2005 Rays Media Guide

OPPONENTS

4.81

RAYS CLUB STATISTICS

VS. BALTIMORE VS. BOSTON VS. NEW YORK VS. TORONTO TOTALS VS. EAST	3 6	W 4 2 0 3 3	DAD <u>L</u> 5 8 10 6 29	TOT W 8 5 4 9 26	TALS L 11 14 15 9 49	DOUBLE PLAYS TRIPLE PLAYS LEFT ON BASE GRAND SLAM HR HOME RUNS - HOME HOME RUNS - ROAD	TB 139 0 1096 2 74 71	OPP. 130 0 1168 6 94 98	
VS. CLEVELAND VS. CHICAGO VS. DETROIT VS. KANSAS CITY VS. MINNESOTA TOTALS VS. CENTRAL	1 2 4 2 2	0 0 2 1 2 2 2 2 1 3 7 8	3 2 1 1 3 10	3 2 3 6 5	3 4 3 3 4 17	HOPIE KUNS - KOAD	71	70	
VS. ANAHEIM VS. OAKLAND VS. SEATTLE VS. TEXAS TOTALS VS. WEST TOTALS VS. A.L.	2 4		4 3 0 5 12	1 2 5 2 10 55	6 7 2 7 22 88	SHUTOUTS SHO - INDIVIDUAL EXTRA INNINGS ONE-RUN DECISIONS TWO-RUN DECISIONS VS. LH STARTERS VS. RH STARTERS GRASS FIELDS ARTIFICIAL FIELDS DAY GAMES NIGHT GAMES	HOMI W L 4 7 0 2 5 4 12 7 9 9 14 11 27 28 0 0 41 39 13 9 28 30	W L 1 6 2 0 3 4 1 3 7 5 12 9 4 9 11 10 8 18 42 9 23 43 9 6 9 9 7 22	5 13 6 0 5 6 7 1 17 19 1 13 18 1 25 21 2 45 70 2 23 43 2 47 48 2 20 31
VS.ARIZONA VS. COLORADO VS. FLORIDA VS. SAN DIEGO VS. SAN FRANCISCO	3 (3 0 0 1 2 0 3 1 0	0 0 1 0	3 3 4 3 2	0 0 2 0 1				
TOTALS VS. N.L. OVERALL TOTALS	7 2 41 39	2 8 9 29	1 52	15 70	3 91				
DOUBLEHEADERS (HO DOUBLEHEADERS (RO.		WON (OST 0 OST I	SPLIT I SPLIT 0	START		WON LO	<u>0ST</u>

ATTENDANCE		STARTERS	47	71
HOME 1,275,011 (79 DATES)	16,139 AVG	RELIEVERS	23	20
ROAD 2,262,229 (80 DATES)	28,278 AVG	STREAKS	12	12

					RA	YS 1	(E/	٩R-	·Bì	YI	EAI	RC(ОМ	IPA	RISC	NC				
	W-L	Pos	Pct.	GB	BA	AB	R	Н	2B	3B	HR	SB	SLG	ERA	IP	R	HR	BA	BB	HBP
1998	63-99	5th	.389	51.0	.261	5555	620	1450	267	43	Ш	127	.385	4.35	1443.0	751	171	.261	643	81
1999	69-93	5th	.426	29.0	.274	5586	772	1531	272	29	145	73	.411	5.06	1433.0	913	172	.286	695	79
2000	69-92	5th	.429	18.0	.257	5505	733	1414	253	22	162	90	.399	4.86	1431.1	842	198	.278	533	66
2001	62-100	5th	.383	34.0	.258	5524	672	1426	311	21	121	115	.388	4.94	1423.2	887	207	.273	569	75
2002	55-106	5th	.342	48.0	.253	5566	665	1406	291	35	132	102	.389	5.25	1432.1	907	214	.278	620	94
2003	63-99	5th	.389	38.0	.265	5654	715	1501	298	38	137	142	.404	4.93	1436.2	852	196	.264	639	95
2004	70-91	4th	.435	30.5	.258	5483	714	1416	278	46	145	132	.405	4.81	1417.0	842	192	.265	580	93



2004 STAT SPLITS

Batting

	AVG	AB	R	н	2B	3B	HR	RBI	SB	CS	TBB	SO	OBP	SLG
Total	.258 #Pit	5483 #P/ ♠	714 GB	1416 FB	278 G/F	46 IBB	145 HBP	685 SH	132 SF	42 GDP	469	944	.320	.405
Miscellaneous	22149 AVG	3.63 AB	2053 R	1707 H	1.20 2B	33 3B	55 HR	35 RBI	56 SB	97 CS	ТВВ	so	ОВР	SLG
vs. Left vs. Right	.280 .251	1456 4027		407 1009	82 196	11 35	40 105	199 486	17 115	15 27	142 327	252 692	.346 .311	.433 .395
Home Away	.254	2664 2819	356 358	677 739	130 148	25 21	74 71	336 349	77 55	21	248 221	448 496	.321	.405 .405
None on	.252	3112		783	158	22	79	79	0	0	243	541	.311	.393
Runners on March	.267	2371 70	9	633	120 5	24	66	606	132	42	226	403	.331	.421 .457
April May June July August September October	.237 .252 .281 .254 .253 .266	939 907 944 964 936 102	63 124 148 110 122 126 12	147 237 255 240 244 249 23	15 56 41 49 52 55	12 11 3 7	15 25 27 21 28 26 1	57 117 145 104 120 121	16 28 20 23 12 29 2	9 9 9 6 5 3 0	61 70 103 81 80 67 4	108 145 141 165 176 178 21	.329 .308 .307 .358 .315 .313 .321 .259	.437 .346 .407 .442 .396 .400 .423 .343
None on/out Scoring Posn ScPos/2 Out	.277 .262 .243	1379 1388 641		382 364 156	83 74 40	10 16 4	37 43 21	37 532 205	0 38 17	0 10 5	97 171 92	210 232 105	.329 .339 .347	.432 .432 .417
Close & Late Bases Loaded	.243 .218	746 110		181 24	32 3	8	22 2	90 73	20 0	7 0	85 1	152 21	.320 .211	.395 .300
Batting #1 Batting #2 Batting #3 Batting #4 Batting #6 Batting #6 Batting #7 Batting #8 Batting #9	.298 .257 .285 .276 .226 .254 .249 .232 .234	691 653 646 623 588 563 574 582 563	116 95 98 86 66 80 60 50 63	206 168 184 172 133 143 143 135 132	29 39 36 26 22 37 27 29 33	20 7 1 3 6 3 4 0 2	11 17 29 23 19 17 13 10 6	59 87 109 89 82 70 71 73 45	60 12 12 9 6 18 5 0	15 4 3 1 6 4 1 3 5	43 50 49 65 74 81 44 30 33	89 144 91 99 112 107 99 104 99	.338 .315 .338 .350 .315 .351 .306 .275 .281	.446 .417 .478 .438 .381 .421 .378 .333 .332
As ph for dh As p As c As 1b As 2b As 3b As 3b As 3s As if As cf As cf As dh (not ph) As ph (not dh) As pr All DH All PH	.167 .143 .242 .268 .230 .279 .278 .289 .273 .241 .269 .225 .226	24 21 554 582 574 613 608 662 651 585 1898 547 62 0 571	0 2 49 81 62 82 87 112 95 77 284 61 5 1 61	4 3 134 156 132 171 169 191 178 141 510 123 14 0 127	3 2 27 28 33 41 41 25 30 26 81 19 3 0 22 6	0 0 1 4 2 5 17 5 9 31 3 0 0 3 0	0 0 10 29 9 21 8 11 17 21 49 18 1 0 18	6 1 69 88 52 93 74 65 78 80 223 73 6 0 79	0 0 0 4 2 9 21 50 31 11 92 3 0 1 4	0 0 2 2 4 2 4 13 7 6 26 0 0 0	1 1 32 75 27 49 56 44 33 84 161 60 7 0 61 8	5 9 75 86 93 95 115 100 119 127 346 107 13 0 112 18	.200 .182 .288 .360 .269 .333 .340 .333 .313 .327 .308 .304 .277	.292 .238 .345 .469 .348 .455 .401 .427 .413 .424 .421 .369 .323
0-0 count After (0-1) After (1-0) Two strikes	.306 .232 .272 .194	844 2621 2018 2454	 	258 609 549 476	50 110 118 89	12 19 15 14	33 50 62 41	140 273 272 213	 	 	0 119 350 200	0 644 300 944	.310 .271 .380 .259	.511 .346 .438 .292
Grass Turf	.262 .256	2302 3181	277 437	602 814	127 151	18 28	51 94	272 413	45 87	15 27	166 303	412 532	.314 .325	.399 .410
Day Night	.270 .253	1668 3815	207 507	451 965	77 201	16 30	36 109	195 490	43 89	14 28	125 344	299 645	.323 .319	.400 .407
Inning 1-6 Inning 7+	.264 .245	3728 1755	491 223	986 430	183 95	33 13	104 41	473 212	97 35	30 12	285 184	590 354	.321 .318	.415 .384

	AVG	AB	R	н	2B	3B	HR	RBI	SB	CS	TBB	SO	OBP	SLG
vs.Ana	.223	233	28	52	14	0	5	28	4	0	18	46	.284	.348
vs.Ari	.276	105	19	29	6	4	2	19	1	3	9	18	.345	.467
vs.Bal	.251	662	86	166	25	6	18	79	9	5	86	118	.337	.388
vs.Bos	.243	653	77	159	35	4	14	74	24	3	44	128	.294	.374
vs.CWS	.231	195	15	45	3	1	4	13	8	4	16	35	.296	.318
vs.Cle	.260	204	30	53	19	2	5	28	4	3	19	33	.327	.446
vs.Col	.308	104	21	32	5	2	5	20	2	1	14	8	.393	.538
vs.Det	.213	197	20	42	10	4	1	20	3	1	10	43	.257	.320
vs.Fla	.255	196	25	50	13	0	3	25	10	1	19	36	.324	.367
vs.KC	.330	324	54	107	26	4	11	52	9	2	18	56	.366	.537
vs.Min	.256	297	40	76	6	2	10	40	8	6	22	48	.312	.391
vs.NYY	.270	655	73	177	35	4	15	72	14	4	38	107	.311	.405
vs.Oak	.256	309	39	79	14	3	11	35	4	1	25	51	.313	.427
vs.SD	.296	108	18	32	4	4	3	18	3	0	7	14	.342	.491
vs.SF	.230	100	12	23	6	1	2	12	2	1	17	22	.347	.370
vs.Sea	.269	238	32	64	13	0	5	31	1	1	22	34	.327	.387
vs.Tex	.250	300	34	75	16	2	9	32	7	3	25	46	.317	.407
vs.Tor	.257	603	91	155	28	3	22	87	19	3	60	101	.332	.423
Pre-All Star	.259	2949	388	763	136	25	77	370	74	30	276	479	.325	.400
Post-All Star	.258	2534	326	653	142	21	68	315	58	12	193	465	.314	.411

Pitching

	ERA	W	L	Sv	SvOp	GS	CG	IP	Н	R	ER	HR	TBB	SO
Total	4.81 #Pit	70 #P/IP	91 GB	35 FB	45 G/F	161 IR	3 IS	1417.0 RA	1459 WP	842 Bk	757 SH	192 SF	580 ShO HB	923 Hld
Miscellaneous	23710	16.73	1884	1852	1.02	325	106	401	55	7	30	52	5 93	46
	ERA	W	L	Sv	SvOp	GS	CG	IP	Н	R	ER	HR	TBB	SO
ST	5.40	47	71	0	0	161	3	867.2	943	577	521	127	370	505
REL	3.87	23	20	35	45	0	0	549.1	516	265	236	65	210	418
Home	4.26	41	39	22	28	80 81	2	733.0	704	381	347	94	279	485
Away	5.39	29	52	13	17		1	684.0	755	461	410	98	301	438
March April	7.50 4.49	1 6	1 13	0	0 4	2 19	0	18.0 166.1	18 158	15 86	15 83	5 21	11 69	10 105
May	5.03	11	17	7	8	28	0	245.0	242	151	137	44	111	160
June	4.07	20	6	9	12	26	Õ	236.1	235	115	107	22	108	134
July	4.31	11	17	6	7	28	2	240.0	242	132	115	29	94	158
August	4.87	10	18	5	5	28	0	249.1	261	153	135	37	79	161
September October	5.95 3.12	9	18 1	6 0	9	27 3	0	236.0 26.0	281 22	180 10	156 9	30 4	106 2	183 12
	5.38		43	11	15	66		556.2	630	370	333	73	226	362
Grass Turf	5.38 4.44	23 47	43 48	24	30	95	1 2	860.1	829	370 472	333 424	119	226 354	362 561
Day	4.97	20	29	11	13	49	1	424.0	453	262	234	55	177	286
Night	4.74	50	62	24	32	112	2	993.0	1006	580	523	137	403	637
vs.Ana	5.49	1	6	0	0	7	0	59.0	68	42	36	9	22	30
vs.Ari	2.33	3	0	1	1	3	0	27.0	27	7	7	0	5	13
vs.Bal vs.Bos	4.81 6.33	8 5	11 14	3	4	19 19	1	172.0 165.0	187 192	103 122	92 116	13 25	62 72	95 135
vs.CWS	2.82	2	4	2	3	6	0	54.1	44	19	17	6	24	36
vs.Cle	5.09	2	3	2	2	6	ő	53.0	55	37	30	7	32	28
vs.Col	4.82	3	0	0	2	3	0	28.0	32	16	15	2	8	25
vs.Det	4.25	3	3	1	2	6	1	53.0	53	26	25	7	18	37
vs.Fla	3.74	4	2	3	4	6	0	53.0	48	22	22	5	22 27	31
vs.KC vs.Min	3.44 5.65	6 5	3 4	3	4	9	1	81.0 78.0	72 71	36 51	31 49	5 16	36	55 48
vs.NYY	6.48	4	15	2	2	19	0	161.0	187	128	116	30	87	110
vs.Oak	5.40	2	7	1	2	9	Õ	78.1	83	49	47	19	20	46
vs.SD	3.00	3	0	2	2	3	0	27.0	28	9	9	3	7	20
vs.SF	3.21	2	1	1	2	3	0	28.0	26	12	10	2	18	14
vs.Sea vs.Tex	1.50 6.16	5 2	2 7	2	2	7 9	0	66.0 76.0	52 74	21 53	11 52	2 21	20 32	56 47
vs. Tor	4.12	9	9	3	4	18	0	157.1	160	53 89	72	20	32 68	97
Pre-All Star	4.72 4.91	42 28	45 46	20	27 18	87	0	766.2	776	432 410	402 355	104 88	338 242	475
Post-All Star	4.91	28	40	15	18	74	3	650.1	683	410	ააა	88	242	448

Battersvs.Pitcher

	AVG	AB	R	Н	2B	3B	HR	RBI	SB	CS	TBB	SO	OBP	SLG
Total	.265	5506	842	1459	324	27	192	794	67	32	580	923	.342	.438
vs. Left	.270	2316		625	140	9	92	378	22	14	297	373	.358	.457
vs. Right	.261	3190		834	184	18	100	416	45	18	283	550	.331	.424
ST	.275	3423	577	943	217	17	127	483	48	22	370	505	.353	.460
REL	.248	2083	265	516	107	10	65	311	19	10	210	418	.325	.402
Home	.251	2803	381	704	154	12	94	362	36	20	279	485	.328	.415
Away	.279	2703	461	755	170	15	98	432	31	12	301	438	.357	.462
None on	.256	3035		776	184	15	107	107	0	0	296	525	.330	.432
Runners on	.276	2471		683	140	12	85	687	67	32	284	398	.357	.446
None on/out	.277	1359		377	89	5	57	57	0	0	126	203	.347	.476
Scoring Posn	.274	1454		398	92	7	46	587	15	6	189	231	.358	.442
1st IP	.250	1919		479	106	9	56	306	24	10	210	362	.331	.402
Inning 1-6	.270	3763	597	1015	229	18	136	561	50	27	410	598	.348	.449
Inning 7+ Close & Late	.255 .237	1743 684	245	444 162	95 38	9	56 17	233 87	17 9	5 3	170 75	325 120	.329 .319	.416 .373
Bases Loaded	.317	142		45	13	1	6	139	0	0	10	21	.341	.549
vs 1st Batr	.278	352		98	23	4	11	71	2	2	32	58	.353	.460
0-0 count	.361	682		246	50	4	31	163			0	0	.378	.582
After (0-1)	.230	2562		589	122	10	62	292			146	617	.281	.358
After (1-0)	.276	2262		624	152	13	99	339			434	306	.395	.486
Two strikés	.186	2469		459	96	8	56	245			249	923	.268	.299
Pitch 1-15	.261	1540		402	88	7	41	208	18	9	147	260	.334	.407
Pitch 16-30	.240	1207		290	54	7	45	173	12	4	127	244	.318	.408
Pitch 31-45	.279	780		218	44	5	27	111	7	6	90	135	.361	.453
Pitch 46-60	.275	630		173	42	1	29	109	5	4	68	99	.353	.483
Pitch 61-75	.282	542 442		153 118	35 32	4	21 17	79 65	8	3	57 45	76 56	.357	.478
Pitch 76-90 Pitch 91-105	.285	442 260		74	32 20	2	9	32	9 5	4	45 33	36	.345 .372	.459 .481
Pitch 91-105 Pitch 106-20	.283	260 92		74 26	20 8	0	3	32 16	3	1	33 9	36 14	.372	.467
Pitch 121-35	.385	13		5	1	0	0	10	0	0	4	3	.529	.462
Pre-All Star	.262	2959	432	776	168	12	104	408	35	17	338	475	.346	.433
Post-All Star	.268	2547	410	683	156	15	88	386	32	15	242	448	.338	.445

НОМЕ	RUNSVS.TAMI	PA BAY
Toronto	Anaheim	San Diego
	Philadelphia10 ANA FIELD HOI	ME RUNS
Tampa Bay	Chicago (AL) 32 Cleveland 32 Detroit 31 Anaheim 31 Kansas City 25 Atlanta 16 Florida 16 Montreal 7 Philadelphia 7	New York (NL) 6 Sand Diego 6 Cincinnati 5 Los Angeles 3 San Francisco 2 Colorado 2 Pittsburgh 1

RAYS AT HOME

CLUB	AVG	G	AB	R	н	2B	38	3 HR	RBI	SH	SF	HP	ВВ	so	SB	cs	GI DP	E
Baldelli.R	.273	65	238	41	65	14	0	6	29	3	2	4	22	37	8	2	4	2
Bautista,J	.250	4	4	0	1	0	0		0	0	0	0	1	3	0	0	0	0
Blum,G	.195	53	149	12	29	6	0		13	3	1	0	10	28	2	1	1	5
Cantu.J	.324	22	74	9	24	12	1	_	9	0	1	0	6	18	0	0	0	2
Crawford.C	.326	76	304	57	99	13	13	-	33	2	6	0	19	37	38	8	2	1
	.257	78	276	40	71	13	- 6		43	2	2	1	39	56	9	4	2	3
Cruz Jr,J	.237	9	276	8	7	0	0		43	0	0	2	3	56 7	1	0	0	0
Cummings,M	.182	4	11	2	2	1	0		1	0	0	1	1	3	0	0	0	0
Diaz,M Fick.R	.168	37	101	7	17	2	1		12	0	1	2	12	ა 15	0	0	1	0
Fordyce,B	.108	29	81	9	16	2	0	-	5	1	0	1	6	15	0	0	2	3
Gathright,J	.250	12	36	10	9	0	0		1	0	0	2	2	12	4	0	0	0
Gipson Jr,C	.500	3	2	0	1	0	0		0	0	0	0	0	1	1	0	0	0
Gomes,J	.071	5	14	0	1	0	0	-	1	0	0	0	1	6	0	0	0	0
Hall,T	.271	58	192	20	52	10	0		31	0	1	2	13	16	0	0	6	5
Huff,A	.290	79	303	48	88	12	1		57	0	1	2	29	40	2	1	3	7
Lugo,J	.234	79	282	30	66	16	1		37	4	6	2	28	47	8	4	2	12
Martinez,T	.253	70	233	32	59	12	0		33	0	3	5	34	40	1	0	4	1
McGriff,F	.138	9	29	2	4	2	0		1	0	0	0	1	9	0	0	1	0
Perez,E	.150	6	20	2	3	1	0		6	0	0	0	2	5	0	0	0	0
Rolls,D	.161	27	62	6	10	3	0		4	2	1	1	8	18	2	1	2	2
Romano,J	.125	4	8	0	1	0	0		1	0	0	0	0	2	0	0	0	1
Sanchez,R	.252	48	139	13	35	7	1	_	11	2	1	2	6	9	0	0	5	4
Simon,R	.333	2	3	0	1	0	0	-	0	0	0	0	1	1	0	0	0	0
Upton,B	.216	20	74	8	16	4	1	_	5	0	0	1	4	23	1	0	1	5
PITCHERS	.000	80	0	0	0	0	0		0	0	0	0	0	0	0	0	0	1
TOTALS	.254	80	2664	356	677	130	25	74	336	19	26	28 2	248	448	77	21	36	54
																		OPP
PITCHER	ERA	W	L G	GS	CG :	SHO	sv	IP	AB	н	R	ER	HR	НВ	ВВ	so	WP	OPP AVG
PITCHER Abbott,P	ERA 2.45	1	1 4	3	0	0	0	18.1	69	13	5	5	0	1	9	13	0	AVG .188
					_	0								1 5				AVG
Abbott,P	2.45 2.76 4.89	1 4 2	1 4 2 36 4 12	3 0 10	0 0 0	0 0	0 18 0	18.1 42.1 57.0	69 154 229	13 33 61	5 16 33	5 13 31	0 2 7	1 5 3	9 14 25	13 31 31	0 1 4	.188 .214 .266
Abbott,P Baez,D	2.45 2.76	1 4 2 6	1 4 2 36 4 12 3 14	3	0 0 0 0	0 0	0 18 0 0	18.1 42.1 57.0 87.0	69 154 229 322	13 33 61 71	5 16 33 32	5 13 31 28	0 2 7 6	1 5 3 6	9 14 25 37	13 31 31 45	0 1 4 1	.188 .214 .266 .220
Abbott,P Baez,D Bell,R	2.45 2.76 4.89	1 4 2	1 4 2 36 4 12	3 0 10	0 0 0	0 0	0 18 0	18.1 42.1 57.0	69 154 229	13 33 61	5 16 33	5 13 31	0 2 7	1 5 3	9 14 25	13 31 31	0 1 4	.188 .214 .266
Abbott,P Baez,D Bell,R Brazelton,D	2.45 2.76 4.89 2.90	1 4 2 6	1 4 2 36 4 12 3 14	3 0 10 13	0 0 0 0	0 0	0 18 0 0	18.1 42.1 57.0 87.0	69 154 229 322	13 33 61 71	5 16 33 32	5 13 31 28	0 2 7 6	1 5 3 6	9 14 25 37	13 31 31 45	0 1 4 1	.188 .214 .266 .220
Abbott,P Baez,D Bell,R Brazelton,D Carter,L	2.45 2.76 4.89 2.90 4.42	1 4 2 6 1	1 4 2 36 4 12 3 14 2 27	3 0 10 13 0	0 0 0 0	0 0 0 0	0 18 0 0	18.1 42.1 57.0 87.0 36.2	69 154 229 322 144	13 33 61 71 39	5 16 33 32 18	5 13 31 28 18	0 2 7 6 8	1 5 3 6 0	9 14 25 37 8	13 31 31 45 15	0 1 4 1 0	.188 .214 .266 .220 .271
Abbott,P Baez,D Bell,R Brazelton,D Carter,L Colome,J	2.45 2.76 4.89 2.90 4.42 2.70	1 4 2 6 1	1 4 2 36 4 12 3 14 2 27 0 17 0 2 1 10	3 0 10 13 0	0 0 0 0 0	0 0 0 0 0	0 18 0 0 0	18.1 42.1 57.0 87.0 36.2 23.1	69 154 229 322 144 85	13 33 61 71 39	5 16 33 32 18 7 2	5 13 31 28 18 7 2 13	0 2 7 6 8	1 5 3 6 0	9 14 25 37 8	13 31 31 45 15 25 5 13	0 1 4 1 0	.188 .214 .266 .220 .271
Abbott,P Baez,D Bell,R Brazelton,D Carter,L Colome,J Fortunato,B	2.45 2.76 4.89 2.90 4.42 2.70 3.38	1 4 2 6 1	1 4 2 36 4 12 3 14 2 27 0 17 0 2 1 10 0 2	3 0 10 13 0 0 0 2	0 0 0 0 0	0 0 0 0 0	0 18 0 0 0 2 0 0	18.1 42.1 57.0 87.0 36.2 23.1 5.1 21.1 2.0	69 154 229 322 144 85 22 89 9	13 33 61 71 39 17 8 33 4	5 16 33 32 18 7 2 13 3	5 13 31 28 18 7 2 13 3	0 2 7 6 8 2 0 1	1 5 3 6 0 1 0 2	9 14 25 37 8 7 1 3 0	13 31 31 45 15 25 5 13 1	0 1 4 1 0 1 1 0 0	.188 .214 .266 .220 .271 .200 .364 .371 .444
Abbott,P Baez,D Bell,R Brazelton,D Carter,L Colome,J Fortunato,B Gaudin,C	2.45 2.76 4.89 2.90 4.42 2.70 3.38 5.48	1 4 2 6 1 1 0	1 4 2 36 4 12 3 14 2 27 0 17 0 2 1 10	3 0 10 13 0 0 0 2	0 0 0 0 0	0 0 0 0 0	0 18 0 0 0 2 0	18.1 42.1 57.0 87.0 36.2 23.1 5.1 21.1	69 154 229 322 144 85 22 89	13 33 61 71 39 17 8 33	5 16 33 32 18 7 2	5 13 31 28 18 7 2 13	0 2 7 6 8 2 0	1 5 3 6 0 1 0 2	9 14 25 37 8 7 1 3	13 31 31 45 15 25 5 13	0 1 4 1 0	.188 .214 .266 .220 .271 .200 .364 .371
Abbott,P Baez,D Bell,R Brazelton,D Carter,L Colome,J Fortunato,B Gaudin,C Gonzalez,D	2.45 2.76 4.89 2.90 4.42 2.70 3.38 5.48 13.50	1 4 2 6 1 1 0 0	1 4 2 36 4 12 3 14 2 27 0 17 0 2 1 10 0 2	3 0 10 13 0 0 0 2	0 0 0 0 0	0 0 0 0 0	0 18 0 0 0 2 0 0	18.1 42.1 57.0 87.0 36.2 23.1 5.1 21.1 2.0	69 154 229 322 144 85 22 89 9	13 33 61 71 39 17 8 33 4	5 16 33 32 18 7 2 13 3	5 13 31 28 18 7 2 13 3	0 2 7 6 8 2 0 1	1 5 3 6 0 1 0 2	9 14 25 37 8 7 1 3 0	13 31 31 45 15 25 5 13 1	0 1 4 1 0 1 1 0 0	.188 .214 .266 .220 .271 .200 .364 .371 .444
Abbott,P Baez,D Bell,R Brazelton,D Carter,L Colome,J Fortunato,B Gaudin,C Gonzalez,D Gonzalez,J	2.45 2.76 4.89 2.90 4.42 2.70 3.38 5.48 13.50 6.75	1 4 2 6 1 1 0 0 0	1 4 2 36 4 12 3 14 2 27 0 17 0 2 1 10 0 2 3 7	3 0 10 13 0 0 0 2 0 5	0 0 0 0 0 0	0 0 0 0 0 0 0	0 18 0 0 0 2 0 0 0	18.1 42.1 57.0 87.0 36.2 23.1 5.1 21.1 2.0 28.0	69 154 229 322 144 85 22 89 9 112	13 33 61 71 39 17 8 33 4 36	5 16 33 32 18 7 2 13 3 21	5 13 31 28 18 7 2 13 3 21	0 2 7 6 8 2 0 1 0 8	1 5 3 6 0 1 0 2 0 2	9 14 25 37 8 7 1 3 0 11	13 31 45 15 25 5 13 1 16	0 1 4 1 0 1 1 0 0 4	.188 .214 .266 .220 .271 .200 .364 .371 .444 .321
Abbott,P Baez,D Bell,R Brazelton,D Carter,L Colome,J Fortunato,B Gaudin,C Gonzalez,D Gonzalez,J Halama,J	2.45 2.76 4.89 2.90 4.42 2.70 3.38 5.48 13.50 6.75 3.70	1 4 2 6 1 1 0 0 0	1 4 2 36 4 12 3 14 2 27 0 17 0 2 1 10 0 2 3 7	3 0 10 13 0 0 0 2 0 5	0 0 0 0 0 0 0	0 0 0 0 0 0 0 0 0	0 18 0 0 0 2 0 0 0 0	18.1 42.1 57.0 87.0 36.2 23.1 5.1 21.1 2.0 28.0	69 154 229 322 144 85 22 89 9 112 218	13 33 61 71 39 17 8 33 4 36	5 16 33 32 18 7 2 13 3 21	5 13 31 28 18 7 2 13 3 21	0 2 7 6 8 2 0 1 0 8	1 5 3 6 0 1 0 2 0 2	9 14 25 37 8 7 1 3 0 11	13 31 31 45 15 25 5 13 1 16	0 1 4 1 0 1 1 0 0 4	.188 .214 .266 .220 .271 .200 .364 .371 .444 .321
Abbott,P Baez,D Bell,R Brazelton,D Carter,L Colome,J Fortunato,B Gaudin,C Gonzalez,D Gonzalez,J Halama,J Harper,T	2.45 2.76 4.89 2.90 4.42 2.70 3.38 5.48 13.50 6.75 3.70 4.70	1 4 2 6 1 1 0 0 0 0	1 4 2 36 4 12 3 14 2 27 0 17 0 2 1 10 0 2 3 7 4 14 1 25	3 0 10 13 0 0 0 2 0 5	0 0 0 0 0 0 0 0	0 0 0 0 0 0 0 0 0	0 18 0 0 0 2 0 0 0 0	18.1 42.1 57.0 87.0 36.2 23.1 5.1 21.1 2.0 28.0 58.1 38.1	69 154 229 322 144 85 22 89 9 112 218 146	13 33 61 71 39 17 8 33 4 36 53 37	5 16 33 32 18 7 2 13 3 21 30 20	5 13 31 28 18 7 2 13 3 21 24 20	0 2 7 6 8 2 0 1 0 8	1 5 3 6 0 1 0 2 0 2 5 2	9 14 25 37 8 7 1 3 0 11	13 31 45 15 25 5 13 1 16 30 33	0 1 4 1 0 1 1 0 0 4	AVG .188 .214 .266 .220 .271 .200 .364 .371 .444 .321 .243 .253
Abbott,P Baez,D Bell,R Brazelton,D Carter,L Colome,J Fortunato,B Gaudin,C Gonzalez,D Gonzalez,J Halama,J Harper,T Hendrickson,M	2.45 2.76 4.89 2.90 4.42 2.70 3.38 5.48 13.50 6.75 3.70 4.70 4.56	1 4 2 6 1 1 0 0 0 0 0	1 4 2 36 4 12 3 14 2 27 0 17 0 2 1 10 0 2 3 7 4 14 1 25 7 18	3 0 10 13 0 0 0 2 0 5	0 0 0 0 0 0 0 0 0 0	0 0 0 0 0 0 0 0 0	0 118 0 0 0 0 0 0 0 0 0	18.1 42.1 57.0 87.0 36.2 23.1 5.1 21.1 2.0 28.0 58.1 38.1 106.2	69 154 229 322 144 85 22 89 9 112 218 146 420	13 33 61 71 39 17 8 33 4 36 53 37 112	5 16 33 32 18 7 2 13 3 21 30 20 63	5 13 31 28 18 7 2 13 3 21 24 20 54	0 2 7 6 8 2 0 1 0 8	1 5 3 6 0 1 0 2 0 2 5 2 6	9 14 25 37 8 7 1 3 0 11 15 10 29	13 31 45 15 25 5 13 1 16 30 33 47	0 1 4 1 0 1 1 0 0 4 0 2 5	AVG .188 .214 .266 .220 .271 .200 .364 .371 .444 .321 .243 .253 .267
Abbott,P Baez,D Bell,R Brazelton,D Carter,L Colome,J Fortunato,B Gaudin,C Gonzalez,D Gonzalez,J Halama,J Harper,T Hendrickson,M Kazmir,S Miller,T	2.45 2.76 4.89 2.90 4.42 2.70 3.38 5.48 13.50 6.75 3.70 4.56 4.32 4.84	1 4 2 6 1 1 0 0 0 0 3 4 6 0 1	1 4 2 36 4 12 3 14 2 27 0 17 0 2 1 10 0 2 3 7 4 14 1 25 7 18 1 2 0 28	3 0 10 13 0 0 0 2 0 5 6 0 17 2 0	0 0 0 0 0 0 0 0 0 0 0 0 0 0 0	0 0 0 0 0 0 0 0 0 0 0	0 118 0 0 0 0 0 0 0 0 0 0 0 0	18.1 42.1 57.0 87.0 36.2 23.1 5.1 21.1 2.0 28.0 58.1 38.1 106.2 8.1	69 154 229 322 144 85 22 89 9 112 218 146 420 92	13 33 61 71 39 17 8 33 4 36 53 37 112 4 28	5 16 33 32 18 7 2 13 3 21 30 20 63 4	5 13 31 28 18 7 2 13 3 21 24 20 54 4	0 2 7 6 8 2 0 1 0 8 9 4 11 1 2	1 5 3 6 0 1 0 2 0 2 5 2 6 2 2	9 14 25 37 8 7 1 3 0 11 15 10 29 7 5	13 31 45 15 25 5 13 1 16 30 33 47 13 25	0 1 4 1 0 1 1 1 0 0 4 0 2 5 0 0	AVG .188 .214 .266 .220 .271 .200 .364 .371 .444 .321 .243 .253 .267 .138 .304
Abbott,P Baez,D Bell,R Brazelton,D Carter,L Colome,J Fortunato,B Gaudin,C Gonzalez,D Gonzalez,J Halama,J Harper,T Hendrickson,M Kazmir,S	2.45 2.76 4.89 2.90 4.42 2.70 3.38 5.48 13.50 6.75 3.70 4.70 4.56 4.32	1 4 2 6 1 1 0 0 0 0 0 3 4 6 0	1 4 2 36 4 12 3 14 2 27 0 17 0 2 1 10 0 2 3 7 4 14 1 25 7 18 1 2	3 0 10 13 0 0 0 2 0 5 6 0 17 2	0 0 0 0 0 0 0 0 0 0	0 0 0 0 0 0 0 0 0	0 118 0 0 0 0 0 0 0 0 0 0 0 0 0 0 0 0 0	18.1 42.1 57.0 87.0 36.2 23.1 5.1 21.1 2.0 28.0 58.1 38.1 106.2 8.1 22.1	69 154 229 322 144 85 22 89 9 112 218 146 420 29 92	13 33 61 71 39 17 8 33 4 36 53 37 112 4	5 16 33 32 18 7 2 13 3 21 30 20 63 4 16	513331288 772213333211244200544412	0 2 7 6 8 2 0 1 0 8 9 4 11 1	1 5 3 6 0 1 0 2 0 2 2 5 2 6 2 2 1 1	9 14 25 37 8 7 1 3 0 11 15 10 29 7	13 31 45 15 25 5 13 1 16 30 33 47 13 25 25	0 1 4 1 0 1 1 0 0 4 0 2 5 0	AVG .188 .214 .266 .220 .271 .200 .364 .371 .444 .321 .243 .253 .267 .138
Abbott,P Baez,D Bell,R Brazelton,D Carter,L Colome,J Fortunato,B Gaudin,C Gonzalez,D Gonzalez,J Halama,J Harper,T Hendrickson,M Kazmir,S Miller,T Moss,D	2.45 2.76 4.89 2.90 4.42 2.70 3.38 5.48 13.50 6.75 3.70 4.56 4.32 4.84	1 4 2 6 1 1 0 0 0 0 0 0 1 0 0	1 4 2 36 4 12 3 14 2 27 0 17 0 2 1 10 0 2 3 7 4 14 1 25 7 18 1 2 0 28 0 3	3 0 10 13 0 0 0 2 0 5 6 0 17 2 0	0 0 0 0 0 0 0 0 0 0 0 0 0 0 0 0 0 0 0	0 0 0 0 0 0 0 0 0 0 0	0 118 0 0 0 0 0 0 0 0 0 0 0 0	18.1 42.1 57.0 87.0 36.2 23.1 5.1 21.1 2.0 28.0 58.1 38.1 106.2 8.1 22.1	69 154 229 322 144 85 22 89 9 112 218 146 420 92	13 33 61 71 39 17 8 33 4 36 53 37 112 4 28	5 16 33 32 18 7 2 13 3 21 30 20 63 4 16	5 13 31 28 18 7 2 13 3 21 24 20 54 4 12 4	0 2 7 6 8 2 0 1 0 8 9 4 11 1 2 1	1 5 3 6 0 1 0 2 0 2 5 2 6 2 2	9 14 25 37 8 7 1 3 0 11 15 10 29 7 5	13 31 45 15 25 5 13 1 16 30 33 47 13 25	0 1 4 1 0 1 1 1 0 0 4 0 2 5 0 0	AVG .188 .214 .266 .220 .271 .200 .364 .371 .444 .321 .243 .253 .267 .138 .304 .200
Abbott,P Baez,D Bell,R Brazelton,D Carter,L Colome,J Fortunato,B Gaudin,C Gonzalez,D Gonzalez,J Halama,J Harper,T Hendrickson,M Kazmir,S Miller,T Moss,D Nunez,F Ritchie,T	2.45 2.76 4.89 2.90 4.42 2.70 3.38 5.48 13.50 6.75 3.70 4.70 4.56 4.32 4.84 9.00 0.00	1 4 2 6 1 1 0 0 0 0 0 0 1 0 0 0 0	1 4 2 36 4 12 3 14 2 27 0 17 0 2 1 10 0 2 3 7 4 14 1 25 7 18 1 2 0 28 0 3 0 2	3 0 10 13 0 0 0 5 5 6 0 17 2 0 0 0 0	0 0 0 0 0 0 0 0 0 0 0 0 0 0 0 0 0 0 0	0 0 0 0 0 0 0 0 0 0 0 0 0 0 0 0 0 0 0	0 118 0 0 0 2 0 0 0 0 0 0 0 0 0	18.1 42.1 57.0 87.0 36.2 23.1 5.1 21.1 20 28.0 58.1 38.1 1106.2 8.1 22.1 4.0 5.0	69 154 229 322 144 85 22 89 9 112 218 420 29 92	13 33 61 71 39 17 8 33 4 36 53 37 112 4 28	5 16 33 32 18 7 2 13 3 21 30 20 63 4 16	5 13 31 28 18 7 2 2 133 3 21 244 20 54 4 12 4 0	0 2 7 6 8 2 0 1 0 8 9 4 11 1 1 2	1 5 3 6 0 1 0 2 0 2 5 2 6 6 2 2 1 1 2 1 2 1 2 1 2 1 2 1 2 1 2	9 14 25 37 8 7 1 3 0 11 15 10 29 7 5	13 31 31 45 15 25 5 13 1 16 30 33 47 13 25 25	0 1 4 1 0 1 1 1 0 0 4 0 2 5 0 0 0	AVG .188 .214 .266 .220 .271 .200 .364 .371 .444 .321 .243 .253 .267 .138 .304 .200 .133
Abbott,P Baez,D Bell,R Brazelton,D Carter,L Colome,J Fortunato,B Gaudin,C Gonzalez,D Gonzalez,J Halama,J Harper,T Hendrickson,M Kazmir,S Miller,T Moss,D Nunez,F	2.45 2.76 4.89 2.90 4.42 2.70 3.38 5.48 13.50 6.75 3.70 4.70 4.56 4.32 4.84 9.00 0.00 0.00	1 4 2 6 1 1 0 0 0 0 0 3 4 6 0 0 1	1 4 2 36 4 12 3 14 2 27 0 17 0 2 1 20 0 2 3 7 4 14 1 25 7 18 1 2 0 28 0 3 0 2	3 0 10 13 0 0 0 5 5 6 0 17 2 0 0 0 0 0	0 0 0 0 0 0 0 0 0 0 0 0 0 0 0 0 0 0 0	0 0 0 0 0 0 0 0 0 0 0 0 0 0 0 0 0 0 0	0 118 0 0 0 0 0 0 0 0 0 0 0 0 0 0 0 0 0	18.1 42.1 57.0 87.0 36.2 23.1 5.1 20.0 28.0 58.1 38.1 106.2 8.1 22.1 4.0 5.0	69 154 229 322 144 85 22 89 9 112 218 146 420 29 92 15 14	13 33 61 71 39 17 8 33 4 36 53 37 112 4 28	5 16 33 32 18 7 2 13 3 21 30 20 63 4 16 4 0 0	5 13 31 28 18 7 2 13 3 3 21 24 20 54 4 4 12 4 0 0	0 2 7 6 8 2 0 1 0 8 9 4 11 1 1 2	1 5 3 6 0 1 0 2 0 2 5 2 6 6 2 2 1 1 2 0	9 14 25 37 8 7 1 3 0 11 15 10 29 7 5	13 31 31 45 15 25 5 13 1 16 30 33 47 13 25 25	0 1 4 1 0 1 1 1 0 0 4 0 2 5 0 0 0	AVG .188 .214 .266 .220 .271 .200 .364 .371 .444 .321 .243 .253 .267 .138 .304 .200 .133 .250
Abbott,P Baez,D Bell,R Brazelton,D Carter,L Colome,J Fortunato,B Gaudin,C Gonzalez,D Gonzalez,J Halama,J Harper,T Hendrickson,M Kazmir,S Miller,T Moss,D Nunez,F Ritchie,T Seay,R Sosa,J	2.45 2.76 4.89 2.90 4.42 2.70 3.38 5.48 13.50 6.75 3.70 4.70 4.56 4.32 4.84 9.00 0.00 0.00	1 4 2 6 1 1 0 0 0 0 0 0 1 0 0 0 0 0 0 0 0 0 0	1 4 2 36 4 12 3 14 2 27 0 17 0 2 1 10 0 2 3 7 4 14 1 25 7 18 1 2 0 28 0 2 0 2 0 2 0 2 0 2 0 2 0 2 0 2 0 2 0 2	3 0 10 13 0 0 0 2 0 5 6 0 17 2 0 0 0 0 0 0 0 0 0 0 0 0 0 0 0 0 0 0	0 0 0 0 0 0 0 0 0 0 0 0 0 0 0 0 0 0 0	0 0 0 0 0 0 0 0 0 0 0 0 0 0 0 0 0 0 0	0 18 0 0 0 0 0 0 0 0 0 0 0 0 0 0 0 0 0 0	18.1 42.1 57.0 87.0 36.2 23.1 5.1 21.1 2.0 28.0 58.1 38.1 106.2 8.1 22.1 4.0 5.0 1.0	69 154 229 322 144 85 22 89 9 112 218 146 420 29 92 15 14 33	13 33 61 71 39 17 8 33 4 36 53 37 112 4 28 3 2	5 16 33 32 18 7 2 13 3 21 30 63 4 16 4 0 0	5 13 31 28 18 7 2 13 3 3 21 24 20 54 4 4 12 4 0 0 0 0 0	0 2 7 6 8 2 0 1 1 0 8 8 9 4 11 1 2 0 0 0 0 0 0 0 0 0 0 0 0 0 0 0 0	1 5 3 6 0 1 0 2 2 0 2 2 5 2 6 2 2 2 1 2 1 1 2 1 1 2 1 1 2 1 1 1 2 1	9 14 25 37 8 7 1 3 0 11 15 10 29 7 5	13 31 45 15 25 5 13 1 16 30 33 47 13 25 5 0 7	0 1 4 1 0 1 1 1 0 0 4 0 2 5 0 0 0 0 0 0 0 0	AVG .188 .214 .266 .220 .271 .200 .364 .371 .444 .321 .243 .253 .267 .138 .200 .133 .250 .121
Abbott,P Baez,D Bell,R Brazelton,D Carter,L Colome,J Fortunato,B Gaudin,C Gonzalez,D Gonzalez,J Halama,J Harper,T Hendrickson,M Kazmir,S Miller,T Moss,D Nunez,F Ritchie,T Seay,R Sosa,J Standridge,J	2.45 2.76 4.89 2.90 4.42 2.70 3.38 5.48 13.50 6.75 3.70 4.70 4.56 4.32 4.84 9.00 0.00 0.00 5.80 5.68	1 4 2 6 1 1 0 0 0 0 0 3 4 6 0 0 1 0 0 0 0 0 0 0 0 0 0 0 0 0 0 0 0	1 4 4 12 36 4 12 27 0 17 0 2 1 10 0 2 3 7 4 14 1 25 7 18 1 0 28 0 3 0 2 0 1 0 9 4 24	3 0 10 13 0 0 0 2 0 5 6 0 0 17 2 0 0 0 0 0 0 0 0 0 0 0 0 0 0 0 0 0 0	0 0 0 0 0 0 0 0 0 0 0 0 0 0 0 0 0 0 0	0 0 0 0 0 0 0 0 0 0 0 0 0 0 0 0 0 0 0	0 118 0 0 0 2 0 0 0 0 0 0 0 0 0 0 0 0 0 0 0	18.1 42.1 57.0 36.2 23.1 5.1 2.0 28.0 58.1 38.1 106.2 8.1 22.1 4.0 5.0 10.0 49.2	69 154 229 322 144 85 22 89 9 112 218 146 420 29 92 15 15 4 33 193	13 33 61 71 39 17 8 33 4 36 53 37 112 4 28 3 2 1 4 49 6	5 16 33 32 18 7 2 13 3 21 30 20 63 4 16 4 0 0 0 34 4	5 13 31 28 7 2 13 3 3 21 24 20 54 4 4 12 4 0 0 0 0 3 2 4 4 4 4 6 6 6 7 8 7 8 7 8 7 8 7 8 7 8 7 8 7 8 7	0 2 7 6 8 8 2 0 1 1 0 8 8 9 4 11 1 2 1 0 0 0 0 0 0 0 0 0 0 0 0 0 0 0	1 5 3 6 0 0 1 0 2 0 2 2 5 2 6 6 2 2 1 1 1 0 0 1 1 0 0 1 0 0 1 1 0 0 0 1 0 0 1 0	9 14 25 37 8 7 1 3 0 11 15 10 29 7 5 3 1 1 1 2 1	13 31 45 5 5 13 1 16 30 33 47 13 25 5 0 7 43	0 1 4 1 0 1 1 1 0 0 4 0 2 5 0 0 0 0 0 0 0	AVG .188 .214 .266 .220 .271 .200 .364 .371 .444 .321 .243 .253 .304 .200 .133 .250 .121 .254
Abbott,P Baez,D Bell,R Brazelton,D Carter,L Colome,J Fortunato,B Gaudin,C Gonzalez,D Gonzalez,J Halama,J Harper,T Hendrickson,M Kazmir,S Miller,T Moss,D Nunez,F Ritchie,T Seay,R Sosa,J	2.45 2.76 4.89 2.90 4.42 2.70 3.38 5.48 5.48 5.48 5.49 6.75 3.70 4.56 4.32 4.84 9.00 0.00 0.00 5.80	1 4 2 6 1 1 0 0 0 0 0 3 4 6 0 0 0 0 0 0 0 0 0 0 0 0 0 0 0 0 0 0	1 4 4 12 3 14 4 12 27 0 17 18 1 2 2 3 3 7 4 14 1 25 7 18 1 2 0 28 0 3 0 0 1 0 9 4 24 0 2 2	3 0 10 13 0 0 0 2 0 5 6 0 0 17 2 0 0 0 0 0 0 0 0 0 0 0 0 0 0 0 0 0 0	0 0 0 0 0 0 0 0 0 0 0 0 0 0 0 0 0 0 0	0 0 0 0 0 0 0 0 0 0 0 0 0 0 0 0 0 0 0	0 18 0 0 0 0 0 0 0 0 0 0 0 0 0 0 0 0 0 0	18.1 42.1 57.0 36.2 23.1 5.1 2.0 28.0 58.1 38.1 106.2 8.1 22.1 4.0 5.0 10.0 49.2	69 154 229 322 144 85 22 89 9 112 218 146 420 29 92 15 15 4 33 193	13 33 61 71 39 17 8 33 4 36 53 37 112 4 28 2 1 4 49	5 16 33 32 18 7 2 13 3 21 30 20 63 4 16 4 0 0 0 34	5 13 31 28 7 2 13 3 3 21 24 20 54 4 4 12 4 0 0 0 0 0 3 2	0 2 7 6 8 8 2 0 1 0 8 9 4 4 11 1 2 0 0 0 0 0 0 0 0 0 0 0 0 0 0 0 0	1 5 3 6 0 1 0 2 2 0 2 2 6 2 2 2 1 2 0 1 1 1 1 2 0 1 1 1 1 1 1 1 1	9 14 25 37 8 7 1 3 0 11 15 10 29 7 5	13 31 45 15 25 5 13 1 16 30 33 47 13 25 5 0 7 43	0 1 4 1 0 1 1 1 0 0 4 0 0 0 0 0 0 0 0 0	AVG .188 .214 .266 .220 .271 .200 .364 .321 .243 .253 .267 .138 .304 .200 .121 .254 .254 .254 .254 .254
Abbott,P Baez,D Bell,R Brazelton,D Carter,L Colome,J Fortunato,B Gaudin,C Gonzalez,D Gonzalez,J Halama,J Harper,T Hendrickson,M Kazmir,S Miller,T Moss,D Nunez,F Ritchie,T Seay,R Sosa,J Standridge,J Waechter,D	2.45 2.76 4.89 2.90 4.42 2.70 3.38 5.48 13.50 6.75 3.70 4.70 4.50 4.32 4.84 9.00 0.00 0.00 0.00 5.80 5.68 7.36	1 4 2 6 1 1 0 0 0 0 0 3 4 6 0 0 0 0 0 0 0 0 0 0 0 0 0 0 0 0 0 0	1 4 4 12 2 3 14 4 12 2 77 0 17 0 2 1 10 0 2 3 7 7 18 1 2 0 28 0 3 0 2 0 0 9 4 24 4 7 0 2 2 4 7	3 0 10 13 0 0 0 2 0 5 6 0 0 17 2 0 0 0 0 0 0 0 0 0 0 0 0 0 0 0 0 0 0	0 0 0 0 0 0 0 0 0 0 0 0 0 0 0 0 0 0 0	0 0 0 0 0 0 0 0 0 0 0 0 0 0 0 0 0 0 0	0 118 0 0 0 2 0 0 0 0 0 0 0 0 0 0 0 0 0 0 0	18.1 42.1 57.0 87.0 36.2 23.1 5.1 21.1 2.0 28.0 58.1 38.1 106.2 8.1 22.1 4.0 5.0 10.0 49.2 6.1 33.0	69 154 229 322 144 85 22 289 9 112 218 440 29 92 15 15 4 33 193 26 128	13 33 61 71 39 17 8 33 4 36 53 37 112 4 28 3 2 1 4 4 49 6 33	5 16 33 32 18 7 2 13 3 21 30 20 63 4 16 4 0 0 0 34 4 28	55 133 311 288 188 7 7 2 133 3 3 211 244 200 544 4 122 4 0 0 0 0 0 3 2 4 4 2 4 4 4 4 4 4 4 4 4 4 4 4 4 4 4	0 2 7 6 8 8 2 0 1 0 8 8 9 4 4 11 1 2 0 0 0 0 0 0 0 0 0 0 0 0 0 0 0 0	1 5 3 6 0 0 1 0 2 0 2 2 5 2 6 6 2 2 1 1 1 0 0 1 1 0 0 1 1 0 0 1 1 0 0 1 1 0 0 0 1 0 0 1 0 0 1 0 0 0 1 0	9 14 25 37 8 7 1 3 0 11 15 10 29 7 5 3 1 1 1 2 3 1 1 1 1 1 1 1 1 1 1 1 1 1 1	13 31 45 5 5 13 1 16 30 33 47 13 25 5 0 7 43	0 1 4 1 0 1 1 1 0 0 4 0 0 0 0 0 0 0 0 0	AVG .188 .214 .266 .220 .271 .200 .371 .444 .321 .243 .253 .304 .200 .133 .250 .121 .254 .254 .255
Abbott,P Baez,D Bell,R Brazelton,D Carter,L Colome,J Fortunato,B Gaudin,C Gonzalez,D Gonzalez,J Halama,J Harper,T Hendrickson,M Kazmir,S Miller,T Moss,D Nunez,F Ritchie,T Seay,R Sosa,J Standridge,J Waechter,D Webb,J	2.45 2.76 4.89 2.90 4.42 2.70 3.38 5.48 13.50 6.75 3.70 4.56 4.32 4.84 9.00 0.00 0.00 5.80 5.80 5.80 4.91	1 4 2 6 1 1 0 0 0 0 0 0 3 4 6 0 0 0 0 0 0 0 0 0 0 0 0 0 0 0 0 0 0	1 4 4 12 36 4 12 2 27 0 17 0 2 2 3 7 7 18 12 2 0 28 0 1 1 0 0 9 4 24 0 2 2 7 0 2 2 0 1 0 2 2 0 1 0 0 2 0 0 1 0 0 0 0	3 0 10 13 0 0 0 2 0 5 6 0 0 17 2 0 0 0 0 0 0 0 0 0 0 0 0 0 0 0 0 0 0	0 0 0 0 0 0 0 0 0 0 0 0 0 0 0 0 0 0 0	0 0 0 0 0 0 0 0 0 0 0 0 0 0 0 0 0 0 0	0 118 0 0 0 0 0 0 0 0 0 0 0 0 0 0 0 0 0	18.1 42.1 57.0 87.0 36.2 23.1 5.1 21.1 2.0 28.0 58.1 38.1 106.2 8.1 22.1 4.0 5.0 10.0 49.2 6.1 33.0 3.2	69 154 229 322 144 85 22 289 9 112 218 440 29 92 15 15 4 33 193 26 128 15 15	13 33 61 71 39 17 8 33 4 36 53 37 112 4 28 3 2 1 4 4 49 6 33 6 6 6	5 16 33 32 18 7 2 13 3 21 30 20 63 4 16 4 0 0 0 34 4 28 2	55 133 311 288 77 22 133 33 211 244 200 544 41 122 400 00 322 427 27 27 27 27 27 27 27 27 27 27 27 27 2	0 2 7 6 8 2 0 1 0 8 8 9 4 4 11 1 2 0 0 0 0 0 0 0 0 0 0 0 0 0 0 0 0	1 5 3 6 0 1 0 2 0 2 2 5 2 6 2 2 2 1 1 1 1 1 1 1 1 1 1 1 1 1 1 1	9 14 25 37 8 7 1 3 0 11 15 10 29 7 5 3 1 1 1 2 3 1 1 1 1 1 1 1 1 1 1 1 1 1 1	13 31 45 15 5 5 13 1 16 30 33 47 13 25 5 0 7 43 15 6	0 1 4 1 0 1 1 1 0 0 4 0 2 5 0 0 0 0 0 1 0 0 0 0 0 0 0 0 0 0 0 0 0	AVG .188 .214 .266 .220 .271 .200 .374 .444 .321 .243 .267 .304 .200 .133 .250 .121 .254 .201 .2254 .201 .204 .207 .208 .209 .209 .209 .209 .209 .209 .209 .200

RAYS ON THE ROAD

CLUB	AVG	G	AB	R	Н	2B	3B	HR	RBI	SH	SF	НР	ВВ	so	SB	cs	GI DP	E
Baldelli.R	.286	71	280	38	80	13	3	10	45	0	4	4	8	51	9	2	8	6
Bautista,J	.125	8	8	1	1	0	0	0	1	0	0	0	2	4	0	1	0	0
Blum,G	.232	59	190	26	44	15	0	6	22	1	1	0	14	30	0	2	3	5
Cantu,J	.283	28	99	16	28	8	0	2	8	0	0	2	3	26	0	0	5	6
Crawford,C	.267	76	322	47	86	13	6	5	22	2	0	1	16	44	21	7	0	1
Cruz Jr,J	.227	75	269	36	61	12	2	8	35	3	6	1	37	61	2	2	4	7
Cummings,M	.320	13	25	2	8	4	0	0	4	0	0	0	2	5	0	0	0	0
Diaz,M	.200	6	10	1	2	0	1	0	2	0	0	1	0	3	0	0	0	0
Fick,R	.230	39	113	5	26	3	1	3	14	0	1	0	8	17	0	0	1	3
Fordyce,B	.214	25	70	5	15	4	0	0	4	0	0	1	3	19	0	0	1	0
Gathright,J	.250	7	16	1	4	0	0	0	0	0	0	1	0	2	2	1	2	0
Gipson Jr,C	.500	2	2	1	1	0	0	0	0	1	0	0	0	0	0	0	0	0
Hall,T	.241	61	212	15	51	11	0	2	29	1	6	3	11	25	0	2	14	1
Huff,A	.303	78	297	44	90	15	1	13	47	0	4	4	27	34	3	0	6	6
Lugo,J	.314	78	299	53	94	25	3	4	38	3	2	3	26	59	13	1	6	14
Martinez,T	.271	68	225	31	61	8	1	14	43	0	2	4	32	32	2	1	6	2
McGriff,F	.209	18	43	5	9	1	0	2	6	0	0	0	8	10	0	0	0	0
Perez,E	.278	7	18	0	5	1	0	0	1	0	0	0	2	4	0	0	1	0
Rolls,D	.164	26	55	6	9	2	0	0	5	0	1	0	2	18	0	0	2	0
Sanchez,R	.240	43	146	10	35	7	2	0	15	2	2	1	6	19	0	1	1	1
Simon,R	.071	6	14	2	1	0	0	0	0	0	0	1	2	1	0	0	0	0
Upton,B	.294	25	85	11	25	4		2	7	1	1	0	11	23	3	1	0	4
PITCHERS	.143	81	21	2	3	2	0	0	1	2	0	0	1	9	0	0	1	9
TOTALS	.262	81	2819	358	739	148	21	71	349	16	30	27	221	496	55	21	61	65
DITCHED	EDΛ	w	ıc	GS	cc	SHU	sv	ID	ΛR	ш	P	FE	о пр	HВ	RR	90	WD	OPP
PITCHER	ERA	w	L G	GS		SHO		IP	AB	Н	R	EF		НВ	BB	80	WP	AVG
Abbott,P	9.42	1	4 6	6	0	0	0	28.2	122	36	34	30	8	2	18	12	3	AVG .295
Abbott,P Baez,D	9.42 4.91	1	4 6 2 26	6	0	0	0	28.2 25.2	122 99	36 27	34 15	30	8	2 2	18 15	12 21	3 2	.295 .273
Abbott,P Baez,D Bell,R	9.42 4.91 4.09	1 0 6	4 6 2 26 4 12	6 0 9	0 0 1	0 0	0 12 0	28.2 25.2 66.0	122 99 250	36 27 60	34 15 38	30 14 30	8 4	2 2 2	18 15 16	12 21 26	3 2 6	.295 .273 .240
Abbott,P Baez,D Bell,R Brazelton,D	9.42 4.91 4.09 9.62	1 0 6 0	4 6 2 26 4 12 5 8	6 0 9 8	0 0 1 0	0 0 0 0	0 12 0 0	28.2 25.2 66.0 33.2	122 99 250 143	36 27 60 50	34 15 38 39	30 14 30 36	8 4 9 6 6	2 2 2 5	18 15 16 16	12 21 26 19	3 2 6 1	.295 .273 .240 .350
Abbott,P Baez,D Bell,R Brazelton,D Carter,L	9.42 4.91 4.09 9.62 2.68	1 0 6 0 2	4 6 2 26 4 12 5 8 1 29	6 0 9 8 0	0 0 1 0 0	0 0 0 0	0 12 0 0	28.2 25.2 66.0 33.2 43.2	122 99 250 143 162	36 27 60 50 38	34 15 38 39 14	30 14 30 36 13	8 4 9 6 6 4	2 2 2 5 1	18 15 16 16 15	12 21 26 19 21	3 2 6 1	.295 .273 .240 .350 .235
Abbott,P Baez,D Bell,R Brazelton,D Carter,L Colome,J	9.42 4.91 4.09 9.62 2.68 4.00	1 0 6 0 2	4 6 2 26 4 12 5 8 1 29 2 16	6 0 9 8 0	0 0 1 0 0	0 0 0 0 0	0 12 0 0 0	28.2 25.2 66.0 33.2 43.2	122 99 250 143 162	36 27 60 50 38	34 15 38 39 14	30 14 30 36 13	8 4 9 6 6 4 2	2 2 2 5 1	18 15 16 16 15	12 21 26 19 21	3 2 6 1 1	.295 .273 .240 .350 .235
Abbott,P Baez,D Bell,R Brazelton,D Carter,L Colome,J Fortunato,B	9.42 4.91 4.09 9.62 2.68 4.00 4.50	1 0 6 0 2	4 6 2 26 4 12 5 8 1 29 2 16 0 1	6 0 9 8 0	0 0 1 0 0	0 0 0 0 0	0 12 0 0 0 0	28.2 25.2 66.0 33.2 43.2 18.0 2.0	122 99 250 143 162 60 6	36 27 60 50 38 11 2	34 15 38 39 14 9	30 14 30 36 13	8 4 9 6 4 2	2 2 2 5 1	18 15 16 16 15 11	12 21 26 19 21 15 0	3 2 6 1 1	.295 .273 .240 .350 .235 .183 .333
Abbott,P Baez,D Bell,R Brazelton,D Carter,L Colome,J Fortunato,B Gaudin,C	9.42 4.91 4.09 9.62 2.68 4.00 4.50 4.22	1 0 6 0 2 1 0 1	4 6 2 26 4 12 5 8 1 29 2 16 0 1 1 16	6 0 9 8 0 0 0 2	0 0 1 0 0	0 0 0 0 0 0	0 12 0 0 0 0	28.2 25.2 66.0 33.2 43.2 18.0 2.0 21.1	122 99 250 143 162 60 6	36 27 60 50 38 11 2	34 15 38 39 14 9 1	30 14 30 36 13 8 1	8 4 9 6 4 1 2 1 3	2 2 2 5 1 0 0 2	18 15 16 16 15 11 1 13	12 21 26 19 21 15 0	3 2 6 1 1 0 0	AVG .295 .273 .240 .350 .235 .183 .333 .302
Abbott,P Baez,D Bell,R Brazelton,D Carter,L Colome,J Fortunato,B Gaudin,C Gonzalez,D	9.42 4.91 4.09 9.62 2.68 4.00 4.50 4.22 3.38	1 0 6 0 2 1 0 1 0	4 6 2 26 4 12 5 8 1 29 2 16 0 1 1 16 0 2	6 0 9 8 0 0 2	0 0 1 0 0 0	0 0 0 0 0 0	0 12 0 0 0 0	28.2 25.2 66.0 33.2 43.2 18.0 2.0 21.1 5.1	122 99 250 143 162 60 6 86 20	36 27 60 50 38 11 2 26 5	34 15 38 39 14 9 1 14 2	30 14 30 36 13 8 1	8 4 9 6 6 4 1 2 1 3	2 2 2 5 1 0 0 2	18 15 16 16 15 11 1 13 2	12 21 26 19 21 15 0 17 6	3 2 6 1 1 0 0 0	AVG .295 .273 .240 .350 .235 .183 .333 .302 .250
Abbott,P Baez,D Bell,R Brazelton,D Carter,L Colome,J Fortunato,B Gaudin,C Gonzalez,D Gonzalez,J	9.42 4.91 4.09 9.62 2.68 4.00 4.50 4.22 3.38 7.25	1 0 6 0 2 1 0 1 0	4 6 2 26 4 12 5 8 1 29 2 16 0 1 1 16 0 2 2 4	6 0 9 8 0 0 0 2 0 3	0 0 1 0 0 0 0	0 0 0 0 0 0	0 12 0 0 0 0 1 0 0 0	28.2 25.2 66.0 33.2 43.2 18.0 2.0 21.1 5.1 22.1	122 99 250 143 162 60 6 86 20 96	36 27 60 50 38 11 2 26 5 36	34 15 38 39 14 9 1 14 2 21	30 14 30 36 13 8 1 10 2	8 4 9 6 4 1 3 1 1	2 2 2 5 1 0 0 2 0 1	18 15 16 16 15 11 1 13 2 9	12 21 26 19 21 15 0 17 6 6	3 2 6 1 1 0 0 0 2	AVG .295 .273 .240 .350 .235 .183 .333 .302 .250 .375
Abbott,P Baez,D Bell,R Brazelton,D Carter,L Colome,J Fortunato,B Gaudin,C Gonzalez,D Gonzalez,J Halama,J	9.42 4.91 4.09 9.62 2.68 4.00 4.50 4.22 3.38 7.25	1 0 6 0 2 1 0 1 0 0	4 6 2 26 4 12 5 8 1 29 2 16 0 1 1 16 0 2 2 4 2 20	6 0 9 8 0 0 0 2 0 3	0 0 1 0 0 0 0 0	0 0 0 0 0 0 0 0	0 12 0 0 0 0 1 0 0 0 0	28.2 25.2 66.0 33.2 43.2 18.0 2.0 21.1 5.1 22.1	122 99 250 143 162 60 6 86 20 96	36 27 60 50 38 11 2 26 5 36	34 15 38 39 14 9 1 14 2 21 38	30 14 30 36 13 8 1 10 2 18	8 4 9 6 6 4 2 1 3 2 1 1 3 8	2 2 2 5 1 0 0 2 0 1	18 15 16 16 15 11 1 13 2 9	12 21 26 19 21 15 0 17 6 6	3 2 6 1 1 0 0 0 2 0	AVG .295 .273 .240 .350 .235 .183 .333 .302 .250 .375 .319
Abbott,P Baez,D Bell,R Brazelton,D Carter,L Colome,J Fortunato,B Gaudin,C Gonzalez,D Gonzalez,J Halama,J Harper,T	9.42 4.91 4.09 9.62 2.68 4.00 4.50 4.22 3.38 7.25 5.67 3.12	1 0 6 0 2 1 0 1 0 0	4 6 2 26 4 12 5 8 1 29 2 16 0 1 1 16 0 2 2 4 2 20 1 27	6 0 9 8 0 0 2 0 3	0 0 1 0 0 0 0 0 0 0	0 0 0 0 0 0 0 0 0	0 12 0 0 0 0 0 0 0 0 0 0 0	28.2 25.2 66.0 33.2 43.2 18.0 2.0 21.1 5.1 22.1 60.1 40.1	122 99 250 143 162 60 6 86 20 96 254 149	36 27 60 50 38 11 2 26 5 36 81 32	34 15 38 39 14 9 1 14 2 21 38 17	30 14 30 36 13 8 1 10 2 18	8 4 9 9 6 6 4 1 3 1 1 1 1 1 1 1 1 1 1 1 1 1 1 1 1 1	2 2 2 5 1 0 0 2 0 1	18 15 16 16 15 11 1 13 2 9	12 21 26 19 21 15 0 17 6 6 29 26	3 2 6 1 1 0 0 0 2 0	AVG .295 .273 .240 .350 .235 .183 .302 .250 .375 .319 .215
Abbott,P Baez,D Bell,R Brazelton,D Carter,L Colome,J Fortunato,B Gaudin,C Gonzalez,D Gonzalez,J Halama,J Harper,T Hendrickson,M	9.42 4.91 4.09 9.62 2.68 4.00 4.50 4.22 3.38 7.25 5.67 3.12 5.17	1 0 6 0 2 1 0 1 0 0 4 2 4	4 6 2 26 4 12 5 8 1 29 2 16 0 1 1 16 0 2 2 4 2 20 1 27 8 14	6 0 9 8 0 0 0 2 0 3 8 0	0 0 1 0 0 0 0 0 0 0	0 0 0 0 0 0 0 0 0	0 12 0 0 0 0 0 0 0 0 0 0 0 0 0 0 0 0 0 0	28.2 25.2 66.0 33.2 43.2 18.0 2.0 21.1 5.1 22.1 60.1 40.1 76.2	122 99 250 143 162 60 6 86 20 96 254 149 321	36 27 60 50 38 11 2 26 5 36 81 32 99	34 15 38 39 14 9 1 14 2 21 38 17 50	30 14 30 36 13 8 1 10 2 18 38 14	8 4 9 6 6 4 1 3 1 1 1 1 8 4 1 1	2 2 2 5 1 0 0 2 0 1 5 1	18 15 16 16 15 11 1 13 2 9 12 13 17	12 21 26 19 21 15 0 17 6 6 29 26 40	3 2 6 1 1 0 0 0 2 0	AVG .295 .273 .240 .350 .235 .183 .302 .250 .375 .319 .215 .308
Abbott,P Baez,D Bell,R Brazelton,D Carter,L Colome,J Fortunato,B Gaudin,C Gonzalez,D Gonzalez,J Halama,J Harper,T Hendrickson,M Kazmir,S	9.42 4.91 4.09 9.62 2.68 4.00 4.50 4.22 3.38 7.25 5.67 3.12 5.17 6.12	1 0 6 0 2 1 0 1 0 0 4 2 4 2	4 6 2 26 4 12 5 8 1 29 2 16 0 1 1 16 0 2 2 4 2 20 1 27 8 14 2 6	6 0 9 8 0 0 2 0 3 8 0 13 5	0 0 1 0 0 0 0 0 0 0	0 0 0 0 0 0 0 0 0	0 0 112 0 0 0 0 0 0 0 0 0 0 0 0 0 0 0 0	28.2 25.2 66.0 33.2 43.2 18.0 2.0 21.1 5.1 22.1 60.1 40.1 76.2 25.0	122 99 250 143 162 60 6 86 20 96 254 149 321 100	36 27 60 50 38 11 2 26 5 36 81 32 99 29	344 15 38 39 144 9 1 144 2 21 38 17 50 18	30 14 30 36 13 8 1 10 2 18 38 14 44 17	8 4 9 6 6 4 1 3 2 1 3 1 3 1 4 1 3 1 3 1 3 1 3 1 3 1 3 1 3	2 2 2 5 1 0 0 2 0 1 5 5 1	18 15 16 16 15 11 1 13 2 9 12 13 17 14	12 21 26 19 21 15 0 17 6 6 29 26 40 28	3 2 6 1 1 0 0 0 2 0 1 1 1 0 3	AVG .295 .273 .240 .350 .235 .183 .333 .302 .250 .375 .319 .215 .308 .290
Abbott,P Baez,D Bell,R Brazelton,D Carter,L Colome,J Fortunato,B Gaudin,C Gonzalez,D Gonzalez,J Halama,J Harper,T Hendrickson,M Kazmir,S Miller,T	9.42 4.91 4.09 9.62 2.68 4.00 4.50 4.22 3.38 7.25 5.67 3.12 5.17 6.12 1.69	1 0 6 0 2 1 0 1 0 0 4 2 4 2	4 6 2 26 4 12 5 8 1 29 2 16 0 1 1 16 0 2 2 4 2 20 1 27 8 14 2 6 1 32	6 0 9 8 0 0 0 2 0 3 8 0 13 5 0	0 0 0 1 0 0 0 0 0 0 0 0 0 0	0 0 0 0 0 0 0 0 0	0 112 0 0 0 1 0 0 0 0 0 0 0 0 0 0 0 0 0	28.2 25.2 66.0 33.2 43.2 18.0 2.0 21.1 5.1 22.1 60.1 40.1 76.2 25.0 26.2	122 99 250 143 162 60 6 86 20 96 254 149 321 100 95	36 27 60 50 38 11 2 26 5 36 81 32 99 29 20	344 155 388 399 144 9 1 144 2 211 388 177 500 188 5	300 144 300 366 133 8 1100 22 188 388 144 447 55	8 4 9 6 6 4 1 3 1 1 1 8 4 10 7 10 10 10 10 10 10 10 10 10 10 10 10 10	2 2 2 2 5 1 0 0 0 2 0 1 1 5 5 1 0 1 1	18 15 16 16 15 11 1 13 2 9 12 13 17 14 10	12 21 26 19 21 15 0 17 6 6 29 26 40 28 18	3 2 6 1 1 0 0 0 0 2 0 1 1 1 0 0 3 2	AVG .295 .273 .240 .350 .235 .183 .333 .302 .250 .375 .319 .215 .308 .290 .211
Abbott,P Baez,D Bell,R Brazelton,D Carter,L Colome,J Fortunato,B Gaudin,C Gonzalez,D Gonzalez,J Halama,J Harper,T Hendrickson,M Kazmir,S Miller,T Moss,D	9.42 4.91 4.09 9.62 2.68 4.00 4.50 4.22 3.38 7.25 5.67 3.12 5.17 6.12 1.69	1 0 6 0 2 1 0 1 0 0 4 2 4 2 0 0	4 6 2 26 4 12 5 8 1 29 2 16 0 1 1 16 0 2 2 4 2 20 1 27 8 14 2 6 1 32 1 2	6 0 9 8 0 0 0 2 0 3 3 8 0 13 5 0 2	0 0 0 1 0 0 0 0 0 0 0 0 0 0 0 0	0 0 0 0 0 0 0 0 0	0 112 0 0 0 1 0 0 0 0 0 0 0 0 0 0 0 0 0	28.2 25.2 66.0 33.2 43.2 18.0 2.0 21.1 5.1 22.1 60.1 40.1 76.2 25.0 26.2	122 99 250 143 162 60 6 86 20 96 254 149 321 100 95	36 27 60 50 38 11 2 26 5 36 81 32 99 29 20	34 15 38 39 14 9 1 14 2 21 38 17 50 18 5	300 144 300 368 133 88 110 22 188 388 144 444 177 5	8 4 9 9 6 6 4 1 3 1 1 1 1 1 1 1 1 1 1 1 1 1 1 1 1 1	2 2 2 5 1 0 0 0 2 0 0 1 1 5 5 1 0 0	18 15 16 16 15 11 1 13 2 9 12 13 17 14 10 2	12 21 26 19 21 15 0 17 6 6 29 26 40 28 18	3 2 6 1 1 0 0 0 2 0 1 1 1 0 3 2	AVG .295 .273 .240 .350 .235 .183 .333 .302 .250 .375 .319 .215 .308 .290 .211 .455
Abbott,P Baez,D Bell,R Brazelton,D Carter,L Colome,J Fortunato,B Gaudin,C Gonzalez,D Gonzalez,J Halama,J Harper,T Hendrickson,M Kazmir,S Miller,T Moss,D Nunez,F	9.42 4.91 4.09 9.62 2.68 4.00 4.50 4.22 3.38 7.25 5.67 3.12 5.17 6.12 1.69	1 0 6 0 2 1 0 0 1 0 0 4 2 4 2 0 0 0	4 6 2 26 4 12 5 8 1 29 2 16 0 1 1 16 0 2 2 4 2 20 1 27 8 14 2 6 1 32 1 2 3 6	6 0 9 8 0 0 0 2 0 3 3 8 0 0 13 5 0 0 2 0	0 0 0 1 0 0 0 0 0 0 0 0 0 0 0 0 0 0 0 0		0 112 0 0 0 0 1 1 0 0 0 0 0 0 0 0 0 0 0	28.2 25.2 66.0 33.2 43.2 18.0 2.0 21.1 5.1 22.1 60.1 40.1 76.2 25.0 26.2 4.0 5.2	1222 99 250 143 162 60 6 86 20 96 254 149 321 100 95 22 26	36 27 60 50 38 11 2 26 5 36 81 32 99 20 10 9	344 155 388 399 144 9 1144 221 388 177 500 188 5	300 144 300 368 133 88 110 22 188 388 144 444 477 55	8 8 4 4 9 9 9 6 6 6 4 1 1 3 3 1 1 1 1 1 1 1 1 1 1 1 1 1 1 1	2 2 2 5 1 0 0 0 2 0 0 1 1 5 1 0 1 0 1	18 15 16 16 15 11 1 13 2 9 12 13 17 14 10 2 6	12 21 26 19 21 15 0 17 6 6 29 26 40 28 18	3 2 6 1 1 0 0 0 2 0 1 1 1 0 3 2 1	AVG .295 .273 .240 .350 .235 .183 .333 .302 .250 .375 .319 .215 .308 .290 .211 .455 .346
Abbott,P Baez,D Bell,R Brazelton,D Carter,L Colome,J Fortunato,B Gaudin,C Gonzalez,D Gonzalez,J Halama,J Harper,T Hendrickson,M Kazmir,S Miller,T Moss,D Nunez,F Ritchie,T	9.42 4.91 4.09 9.62 2.68 4.00 4.50 4.25 5.67 3.12 5.17 6.12 1.69 24.75 11.12	1 0 6 0 2 1 0 1 0 0 4 2 4 2 0 0 0 0 0 0 0 0	4 6 2 26 4 12 5 8 1 29 2 16 0 1 16 0 2 2 4 2 20 1 27 8 14 2 6 1 32 1 2 3 6 2 3	6 0 9 8 0 0 0 2 0 3 3 5 0 0 2 0 2 0 2	0 0 0 1 0 0 0 0 0 0 0 0 0 0 0 0 0 0 0 0		0 112 0 0 0 0 1 1 0 0 0 0 0 0 0 0 0 0 0	28.2 25.2 66.0 33.2 43.2 18.0 2.0 21.1 5.1 22.1 60.1 40.1 76.2 25.0 26.2 4.0 5.2 7.0	1222 999 2500 1433 1622 600 6 866 200 966 2544 1499 3211 1000 955 222 66 31	36 27 60 50 38 11 2 26 5 36 81 32 99 29 20 10 9	344 155 388 399 144 221 388 177 500 188 5	30 14 30 36 13 8 11 10 2 2 18 14 44 44 17 5 5	8 8 4 4 9 9 6 6 6 4 1 1 3 3 3 1 1 1 1 1 1 1 1 1 1 1 1 1 1	2 2 2 2 5 1 1 0 0 2 0 1 1 5 5 1 0 1 1 1 1 1	18 15 16 16 15 11 1 13 2 9 12 13 17 14 10 2 6 5	12 21 26 19 21 15 0 17 6 6 29 26 40 28 18 4 9 4	3 2 6 1 1 0 0 0 0 2 0 1 1 1 0 3 2 0	AVG .295 .273 .240 .350 .235 .183 .333 .302 .250 .375 .319 .215 .308 .291 .455 .346 .355
Abbott,P Baez,D Bell,R Brazelton,D Carter,L Colome,J Fortunato,B Gaudin,C Gonzalez,D Gonzalez,J Halama,J Harper,T Hendrickson,M Kazmir,S Miller,T Moss,D Nunez,F	9.42 4.91 4.09 9.62 2.68 4.00 4.50 4.22 3.38 7.25 5.67 3.12 5.17 6.12 1.69	1 0 6 0 2 1 0 0 1 0 0 4 2 4 2 0 0 0	4 6 2 26 4 12 5 8 1 29 2 16 0 1 1 16 0 2 2 4 2 20 1 27 8 14 2 6 1 32 1 2 3 6	6 0 9 8 0 0 0 2 0 3 3 8 0 0 13 5 0 0 2 0	0 0 0 1 0 0 0 0 0 0 0 0 0 0 0 0 0 0 0 0		0 112 0 0 0 0 1 1 0 0 0 0 0 0 0 0 0 0 0	28.2 25.2 66.0 33.2 43.2 18.0 2.0 21.1 5.1 22.1 60.1 40.1 76.2 25.0 26.2 4.0 5.2	1222 99 250 143 162 60 6 86 20 96 254 149 321 100 95 22 26	36 27 60 50 38 11 2 26 5 36 81 32 99 20 10 9	344 155 388 399 144 9 1144 221 388 177 500 188 5	300 144 300 368 133 88 110 22 188 388 144 444 477 55	8 8 4 4 9 9 6 6 6 4 1 1 3 3 3 1 1 1 1 1 1 1 1 1 1 1 1 1 1	2 2 2 5 1 0 0 0 2 0 0 1 1 5 1 0 1 0 1	18 15 16 16 15 11 1 13 2 9 12 13 17 14 10 2 6	12 21 26 19 21 15 0 17 6 6 29 26 40 28 18	3 2 6 1 1 0 0 0 2 0 1 1 1 0 3 2 1	AVG .295 .273 .240 .350 .235 .183 .333 .302 .250 .375 .319 .215 .308 .290 .211 .455 .346

2 17

48 48 2 .241

9

21

3

41 301 438 31 .279

.471

.273

0 .246

3

2 7

Standridge,J

Waechter,D

Zambrano,V

Webb,J

TOTALS

14.73 0 0 1

4.82 3 3 7

8.44 0 0 2

5.71 2 5 12 11 0

5.39 29 52 81 81

0 0

7 0 0 0

0 0 0 0

1

0

0 3.2 17

37.1

5.1

0 63.0

142 35 26 20 6

232 56

1 13 684.0 2703 755 461 410 98

5 5

42 40

22

RAYS VS. LEFTHANDERS

CLUB	AVG	G	АВ	R	н	2B	3B	HR	RBI	SH	SF	HP	ВВ	so	SB	cs	GI DP
Baldelli,R	.331	62	124	26	41	9	0	6	19	1	1	1	10	18	4	2	5
Bautista.J	.222	4	9	0	2	0	0	0	0	0	0	0	1	5	0	0	0
Blum,G	.288	42	80	13	23	6	0	3	15	2	0	0	9	14	0	1	0
Cantu,J	.373	23	51	10	19	9	0	0	2	0	0	0	2	10	0	0	2
Crawford,C	.295	72	146	26	43	7	4	1	11	3	1	0	12	24	7	2	0
Cruz Jr,J	.264	87	159	23	42	10	2	6	22	0	2	0	26	24	0	3	1
Cummings,M	.000	1	2	0	0	0	0	0	0	0	0	0	0	1	0	0	0
Diaz,M	.267	8	15	3	4	1	1	1	3	0	0	2	0	4	0	0	0
Fick,R	.111	18	18	3	2	0	0	1	2	0	0	1	2	3	0	0	0
Fordyce,B	.037	16	27	2	1	1	0	0	0	1	0	0	3	6	0	0	0
Gathright,J	.400	3	5	3	2	0	0	0	0	0	0	0	1	1	1	1	1
Gipson Jr,C	.000	2	1	1	0	0	0	0	0	1	0	0	0	0	0	0	0
Gomes,J	.000	3	6	0	0	0	0	0	0	0	0	0	1	3	0	0	0
Hall,T	.294	50	102	12	30	5	0	3	14	0	2	0	8	15	0	1	4
Huff,A	.304	101	184	26	56	5	1	8	39	0	1	2	14	23	0	1	3
Lugo,J	.300	69	150	23	45	9	1	0	19	1	2	1	17	27	3	3	3
Martinez,T	.246	74	126	15	31	5	0	9	29	0	1	4	18	21	1	0	3
McGriff,F	.200	5	5	0	1	0	0	0	0	0	0	0	0	4	0	0	0
Perez,E	.185	11	27	2	5	1	0	1	5	0	0	0	4	6	0	0	1
Rolls,D	.152	31	66	5	10	4	0	0	5	2	1	0	3	18	0	1	2
Romano,J	.167	3	6	0	1	0	0	0	1	0	0	0	0	2	0	0	0
Sanchez,R	.289	42	83	7	24	4	2	0	10	1	0	0	6	6	0	0	1
Upton,B	.410	23	61	8	25	6	0	1	3	0	0	0	5	15	1	0	0
PITCHERS	.000		3	0	0	0	0	0	0	0	0	0	0	2	0	0	0
TOTALS	.280		1456	208	407	82	11	40	199	12	11	11	142	252	17	15	26

PITCHER	AVG	AB	Н	HR	НВ	ВВ	so
Abbott,P	.255	98	25	5	1	18	12
Baez,D	.252	123	31	3	2	12	25
Bell,R	.279	229	64	7	2	29	24
Brazelton,D	.253	257	65	5	2	29	44
Carter,L	.270	159	43	7	0	14	14
Colome,J	.245	53	13	3	0	11	12
Fortunato,B	.143	7	1	0	0	1	2
Gaudin,C	.403	62	25	0	1	10	7
Gonzalez,D	.091	11	1	0	0	2	5
Gonzalez,J	.427	89	38	5	0	8	8
Halama,J	.268	138	37	2	6	6	28
Harper,T	.231	117	27	4	2	16	24
Hendrickson,M	.249	169	42	5	3	5	19
Kazmir,S	.400	25	10	0	0	6	7
Miller,T	.214	98	21	2	2	7	29
Moss,D	.111	9	1	0	1	4	1
Nunez,F	.316	19	6	0	2	3	5
Ritchie,T	.235	17	4	1	1	5	2
Seay,R	.200	35	7	0	2	2	5
Sosa,J	.286	192	55	14	1	26	36
Standridge,J	.318	22	7	4	0	3	6
Waechter,D	.279	154	43	17	2	24	16
Webb,J	.467	15	7	1	0	5	3
Zambrano,V	.240	229	55	7	3	51	40
TOTALS	.270	2327	628	92	33	297	374

RAYS VS. RIGHTHANDERS

CLUB	AVG	G	AB	R	н	2B	3B	HR	RBI	SH	SF	HP	ВВ	so	SB	cs	GI DP
Baldelli.R	.264	126	394	53	104	18	3	10	55	2	5	7	20	70	13	2	7
Bautista.J	.000	9	3	1	0	0	0	0	1	0	0	Ó	2	2	0	1	Ó
Blum.G	.193	107	259	25	50	15	0	5	20	2	2	0	15	44	2	2	4
Cantu.J	.270	48	122	15	33	11	1	2	15	0	1	2	7	34	0	0	3
Crawford,C	.296	142	480	78	142	19	15	10	44	1	5	1	23	57	52	13	2
Cruz Jr,J	.233	142	386	53	90	15	6	15	56	5	6	2	50	93	11	3	5
Cummings,M	.288	22	52	10	15	4	0	2	7	0	0	2	5	11	1	0	0
Diaz,M	.000	5	6	0	0	0	0	0	0	0	0	0	1	2	0	0	0
Fick,R	.209	75	196	9	41	5	2	5	24	0	2	1	18	29	0	0	2
Fordyce,B	.242	46	124	12	30	5	0	2	9	0	0	2	6	28	0	0	3
Gathright,J	.234	19	47	8	11	0	0	0	1	0	0	3	1	13	5	0	1
Gipson Jr,C	.667	4	3	0	2	0	0	0	0	0	0	0	0	1	1	0	0
Gomes,J	.125	3	8	0	1	0	0	0	1	0	0	0	0	3	0	0	0
Hall,T	.242	111	302	23	73	16	0	5	46	1	5	5	16	26	0	1	16
Huff,A	.293	143	416	66	122	22	1	21	65	0	4	4	42	51	5	0	6
Lugo,J	.267	146	431	60	115	32	3	7	56	6	6	4	37	79	18	2	5
Martinez,T	.268	125	332	48	89	15	1	14	47	0	4	5	48	51	2	1	7
McGriff,F	.179	27	67	7	12	3	0	2	7	0	0	0	9	15	0	0	1
Perez,E	.273	4	11	0	3	1	0	0	2	0	0	0	0	3	0	0	0
Rolls,D	.176	40	51	7	9	1	0	0	4	0	1	1	7	18	2	0	2
Romano,J	.000	2	2	0	0	0	0	0	0	0	0	0	0	0	0	0	0
Sanchez,R	.228	79	202	16	46	10	1	2	16	3	3	3	6	22	0	1	5
Simon,R	.118	8	17	2	2	0	0	0	0	0	0	1	3	2	0	0	0
Upton,B	.163	37	98	11	16	2	2	3	9	1	1	1	10	31	3	1	1
PITCHERS	.167		18	2	3	2	0	0	1	2	0	0	1	7	0	0	1_
TOTALS	.251		4027	506	1009	196	35	105	486	23	45	44	327	692	115	27	71

PITCHER	AVG	AB	Н	HR	НВ	BB	SO
Abbott,P	.258	93	24	3	2	9	13
Baez,D	.223	130	29	3	5	17	27
Bell,R	.228	250	57	9	3	12	33
Brazelton,D	269	208	56	7	9	24	20
Carter,L	231	147	34	5	1	9	22
Colome,J	.163	92	15	1	1	7	28
Fortunato,B	.429	21	9	1	0	1	3
Gaudin,C	.301	113	34	4	3	6	23
Gonzalez,D	.444	18	8	1	0	0	2
Gonzalez,J	.286	119	34	4	3	12	14
Halama,J	.290	334	97	15	4	21	31
Harper,T	.236	178	42	4	5	7	35
Hendrickson,M	.295	572	169	16	4	41	68
Kazmir,S	.221	104	23	4	2	15	34
Miller,T	.303	89	27	1	1	8	14
Moss,D	.429	28	12	2	0	1	5
Nunez,F	.227	22	5	1	1	4	9
Ritchie,T	.444	18	8	3	0	1	2
Seay,R	.264	53	14	2	0	3	12
Sosa,J	.232	194	45	3	0	28	58
Standridge,J	.333	21	7	1	0	1	1
Waechter,D	.216	116	25	3	2	9	20
Webb,J	.227	22	5	1	1	2	6
Zambrano,V	.219	237	52	6	13	45	69
TOTALS	.261	3179	831	100	60	283	549

RAYS BEFORETHEALL-STAR BREAK

PLAYER	AVC	}	G	AB	R	Н	ТВ	2B	3В	HR	RBI	SH	SF	НР	вв	IBB	SO	SB	cs	DP	E	SLG	ОВР	AB	PIN H	CH HIT - HR RBI
Baldelli,R	.289	8	31	308	48	89	127	13	2	7	36	1	3	4	19	2	57	8	2	8	6	.412	.335	1	0	0 0
+Bautista,J	.167		12	12	1	2	2	0	0	0	1	0	0	0	3	0	7	0	1	0	0	.167	.333	0	0	0 0
Blum,G	.204		33	196	19	40	67	15	0	4	13	3	1	0	15	1	33	2	2	3	3	.342	.259	1	0	0 0
RIGHT	.256			43		11	17	3	0	1	6	1	0	0	3	0	8			0		.395	.304	0	0	0 0
LEFT	.190			153		29	50	12	0	3	7	2	1	0	12	1	25			3		.327	.247	1	0	0 0
Crawford,C	.304		35	362	63	110	157	17	9	4	34	1	4	1	19	0	42	38	12	2	0	.434	.337	1	0	0 0
Cruz Jr,J	.240		32	275	50	66	132	14	5	14	45	2	2	2	56	6	58	6	5	3	6	.480	.370	2	0	0 0
RIGHT	.288			80		23	40	6	1	3	9	0	0	0	22	3	14			1		.500	.441	0	0	0 0
LEFT	.221		7	195 12	4	43 1	92 2	8	4 0	11	36 1	2	2	2	34 1	3	44 4	0	0	2	0	.472	.339	2	0	0 0
Cummings,M					1			1		0		0		0				0	0	0	0	.167	.154	4		0 1
Fick,R	.213		06	169	11	36	59	4	2	5	20	0	2	1	17	1	28	0	0	0	3	.349	.286	11	4	1 2
Fordyce,B	.200		33	90	7	18	24	3	0	1	3	0	0	1	5 2	0	20	0	0	1	1	.267	.250	2	0	0 0
+Gathright,J	.273		7	22	6	6	6 0	0	0	0	0	0	0	1	0	0	8	3	0	0	0	.273	.360	1	0	0 0
+Gaudin,C Gipson Jr,C	.500		5	4	1	2	2	0	0	0	0	1	0	0	0	0	1	1	0	0	0	.500	.500	0	0	0 0
		_	_				1		_	_	_		_	_	_	_			_	_	_			_	_	
+Gomes,J Hall.T	.071		5	14 209	0 17	1 60	82	0 7	0	0 5	1 34	0	0	0	1 13	0	6 19	0	0	0 11	0	.071	.133	1	0	0 0
Huff,A	.269		37	334	47	90	142	11	-	13	52	0	3	3	34	3	33	3	1	6	6	.425	.340	1	0	0 0
Lugo,J	.286		35	315	46	90	136	22	3	6	50	2	2	3	27	0	47	11	3	3	13	.432	.346	0	0	0 0
Martinez.T	.270		72	237	36	64	114	11		13	44	0	4	4	34	8	39	1	1	7	2	.481	.366	3	2	0 0
McGriff,F	.188		26	69	7	13	22	3	0	2	7	0	0	0	9	2	18	0	0	1	0	.319	.282	9	4	0 2
Perez,E	.211		13	38	2	8	13	2	0	1	7	0	0	0	4	0	9	0	0	1	0	.342	.286	3	1	0 1
Rolls,D	.197		28	66	8	13	16	3	0	0	5	1	1	1	7	0	17	1	0	3	2	.242	.280	3	0	0 0
Romano,J	.125		4	8	0	1	1	0	0	0	1	0	0	0	0	0	2	0	0	0	1	.125	.125	1	0	0 0
RIGHT	.143			7		1	1	0	0	0	1	0	0	0	0	0	1			0		.143	.143	1	0	0 0
LEFT	.000			1		0	0	0	0	0	0	0	0	0	0	0	1			0		.000	.000	0	0	0 0
Sanchez,R	.266	Ę	58	188	16	50	70	8	3	2	15	2	2	2	9	0	22	0	1	3	1	.372	.303	0	0	0 0
PITCHERS	.143	8	37	21	2	3	5	2	0	0	1	2	0	0	1	0	9	0	0	1	6	.238	.182	0	0	0 0
DH	.195	_	37	292	31	57	97	5	1	11	44	2	2	2	29	4	52	1	0	7	0	.332	.271	9	2	0 2
TAMPA BAY OPPONENTS	.259 .262			2949 2959	388 432	763 776	1180 1280	136 168	25 12 1		370 408		28 27	26 53	276 338	24 22	479 475	74 35	30 17	53 68	52 48	.400 .433	.325 .346	44 37	12 12	1 8 2 11
DITCUED		R/L	W	/ L		RA	G	GS	CG	GF	SHO	o s	.,	ΙP		н і	R I	ER I	HR	НВ	ВВ	IBB	so	WP	BK	OPP
Abbott.P		R	2			70	10	9	0	0	0	0 0		47.0				35	8 8	3	27	0	25	3	0	.257
Baez,D		R	3			26	35	0	0	33		1		38.2				14	3	3	17	3	32	1	1	.238
Bell,R		R	3			50	10	7	0	2	0	Ċ		50.2				25	9	3	16	0	27	4	0	.242
Brazelton,D		R	2			20	7	6	0	0	0	Ċ		39.1				14	1	2	20	0	21	0	0	.231
Carter,L		R	2			48	32	0	0	12	-	Ċ		41.1	-		-	16	6	0	15	2	12	1	0	.229
Colome,J		R	2	2	1.	77	15	0	0	6	0	2	_	20.1	1	1 :	5	4	1	1	8	0	21	1	1	.164
+Fortunato,B		R	0			68	3	0	0	1	0	C		7.1			3	3	1	0	2	0	5	1	0	.357
+Gaudin,C		R	1			45	18	4	0	1	0	C		30.1				15	3	2	11	3	23	0	0	.328
Gonzalez,D		R	0	0	6.	14	4	0	0	1	0	C)	7.1	(9 !	5	5	1	0	2	0	7	2	0	.310
Gonzalez,J		R	0		7.	02	9	8	0	0	0	C)	42.1	6	1 3	6	33	9	3	17	0	18	4	0	.349
Halama,J		L	4	. 3	4.	09	19	5	0	5	0	0)	55.0	5	8 2	26	25	5	7	14	2	31	1	0	.275
Harper,T		R	2	. 0	4.	62	26	0	0	8	0	0)	37.0	3	6 1	9	19	3	5	13	2	24	1	0	.257
Hendrickson,I	M	L	6	7	4.	59	18	17	0	1	0	0) ′	102.0) 1	17 !	55	52	12	4	26	2	31	4	0	.283
Miller,T		L	1	1	2.	96	35	0	0	9	0	0)	27.1	2	9 !	9	9	2	2	11	4	22	0	0	.271
Moss,D		L	0	1	16	.88	5	2	0	2	0	C)	8.0	1	3 1	5	15	2	1	5	0	6	1	0	.351
Seay,R		L	0	0	0.	00	2	0	0	1	0	C)	1.0		1	0	0	0	0	1	0	2	0	0	.250
Sosa,J		R	2	0	6.	05	26	0	0	4	0	1	I	38.2	4	1 2	7	26	6	0	27	1	40	0	0	.268
Standridge,J		R	0	0	9.	00	3	1	0	1	0	C)	10.0	1	4 1	0	10	5	0	4	0	7	1	0	.326
+Waechter,D		R	3	6	4.	97	9	9	0	0	0	C)	50.2	4	4 3	5 3	28	16	4	18	1	23	1	0	.229
Zambrano,V		R	9	5	4.	46	20	19	0	0	0	C) .	113.0) 9	3 5	8	56	11	13	84	2	98	3	0	.227
TAMPA BAY			42			72	87	87	0	87		2		766.2					104	53	338		475	29	2	.262
OPPONENTS			45	5 42	4.	20	87	87	5	82	8	1	1	771.0	7(63 3	88 3	360	77	26	276	24	479	25	8	.259

RAYS AFTERTHEALL-STAR BREAK

PLAYER	AV	•	G	AB	R	Н	ТВ	2B	2D	HR	RBI	eп	ı er	: НР	ВВ	IBB	so	SB	cs	DP	Е	SI C	OBP			CH H	
		_	_						_			_	_						_		_						
Baldelli,R Blum,G	.267		55 49	210 143	31 19	56 33	99 51	14 6	1	9	38 22	2	3	4	11 9	0	31 25	9	2	4	2 7	.471	.311	0 7	0	0	0
RIGHT	.23		49	37	19	12	21	3	0	2	9	1	0	0	6	0	6	U	'	0	1	.568	.419	1	0	0	0
LEFT	.198			106		21	30	3	0	2	13	0	1	0	3	0	19			1		.283	.218	6	0	0	0
Cantu, J	.30		50	173	25	52	80	20	1	2	17	0	1	2	9	0	44	0	0	5	8	.462	.341	1	0	0	0
Crawford,C	.284		67	264	41	75	125	9	10	7	21	3	2	0	16	2	39	21	3	0	2	.473	.323	3	0	0	0
Cruz Jr.J	.244		71	270	26	66	104	11	3	7	33	3	6	0	20	2	59	5	1	3	4	.385	.291	0	0	0	0
RIGHT	.247		′ '	85	20	21	36	4	1	3	13	0	2	0	5	0	10	0	'	0	7	.424	.283	0	0	0	0
LEFT	.243			185		45	68	7	2	4	20	3	4	0	15	2	49			3		.368	.294	0	0	0	0
Cummings,M			15	42	9	14	23	3	0	2	6	0	0	2	4	0	8	1	0	0	0	.548	.417	5	3	0	1
Diaz,M	.190		10	21	3	4	10	1	1	1	3	0	0	2	1	0	6	0	0	0	0	.476	.292	3	0	0	0
Fick.R	.156		16	45	1	7	11	1	0	1	6	0	0	1	3	1	4	0	0	2	0	.244	.224	4	1	0	2
Fordyce,B	.213		21	61	7	13	19	3	0	1	6	1	0	1	4	0	14	0	0	2	2	.311	.273		0	0	0
Gathright,	.233		12	30	5	7	7	0	0	0	1	0	0	2	0	0	6	3	1	2	0	.233	.281	1	0	0	0
Hall,T	.22		57	195	18	43	66	14	0	3	26	0	3	2	11	0	22	0	0	9	4	.338	.265		0	0	0
Huff,A	.33′		70	266	45	88	154	16	1	16	52	0	2	3	22	3	41	2	0	3	7	.579	.386	1	0	0	1
Lugo,J	.263		72	266	37	70	94	19	1	1	25	5	6	2	27	0	59	10	2	5	13	.353	.329		0	0	0
Martinez,T	.253	-	66	221	27	56	97	9		10	32	0	1	5	32	1	33	2	0	3	1	.439	.359	2	0	0	0
McGriff,F	.000		1	3	0	0	0	0	0	0	0	0	0	0	0	0	1	0	0	0	0	.000	.000		0	0	0
Rolls,D	.118	_	25	51	4	6	8	2	0	0	4	1	1	0	3	0	19	1	1	1	0	.157	.164	_	0	0	0
Sanchez,R	.206		33	97	7	20	26	6	0	0	11	2	1	1	3	0	6	0	0	3	4	.268	.235	4	0	0	0
Simon,R	.118		8	17	2	2	2	0	0	0	0	0	0	1	3	0	2	0	0	0	0	.118	.286	3	0	0	0
Upton,B	.258	_	45	159	19	41	65	8	2	4	12	1	1	1	15	0	46	4	1	1	9	.409	.324	3	2	0	0
PITCHERS DH	.000	-	74 74	0 279	0 30	0 70	0 112	0 17	0	0 7	0 35	0	0	0 6	0 32	0	0 60	0	0	0 2	4 0	.000 .401	.000	0 15	0	0	0 4
TAMPA BAY	.258	В	74	2534	326	653	1041	142	21	68	315	19	28	29	193	9	465	58	12	44	67	.411	.314	42	6	0	4
OPPONENT	.268	В	74	2547	410	683	1133	156	15	88	386	13	25	40	242	13	448	32	15	56	48	.445	.338	24	5	2	8
																										OF	D
PITCHER		R/L	. v	V L	El	RA	G	GS	CG	GI	F SHO	0 5	sv	ΙP		н	R 1	R I	HR	НВ	ВВ	IBB	SO	WP	вк	AV	
Baez.D		R	1	1 3	3	99	27	0	0	26	3 0	_	13	29.1		26 1	6	13	3	4	12	1	20	2	0	.23	
Bell.R		R	Ę			44	14	12	1	1	0		0	73.0					7	2	25	0	30	6	0	.26	
Brazelton, D		R	2			53	15	15	0	0	-		0	81.1					11	9	33	2	43	2	1	.27	
Carter.L		R	1			46	24	0	0	15			0	39.0					6	1	8	0	24	0	0	.27	
Colome,J		R	(71	18	0	0	3			1	21.0				11	3	0	10	1	19	0	0	.21	
Gaudin,C		R	(0 0	5.	84	8	0	0	4	0		0	12.1	1	9 1	2	8	1	2	5	1	7	0	0	.35	
Gonzalez,J		R	(0 (6.	75	2	0	0	1	0		0	8.0	1	11 (3	6	0	0	3	0	4	0	0	.33	33
Halama,J		L	3	3	5.	23	15	9	0	2	0		0	63.2	. 7	6 4	2 :	37	12	3	13	1	28	0	1	.29	€1
Harper,T		R	4	2	3.	24	26	0	0	3	0		0	41.2	: 3	33 1	8	15	5	2	10	1	35	2	0	.21	13
Hendrickson,	М	L	4	8	5.	09	14	13	2	0	0		0	81.1		94 5	8 4	16	9	3	20	3	56	1	2	.28	37
Kazmir,S		L	2		5.	67	8	7	0	0	0		0	33.1	3	33 2	2 2	21	4	2	21	0	41	3	0	.25	56
Miller,T		L	(0 (3.	32	25	0	0	6	0		1	21.2	! 1	9 1	2	8	1	1	4	0	21	2	0	.23	38
Nunez,F		R	(3	5.	91	8	0	0	0	0		0	10.2	1	11 8	3	7	1	3	7	0	14	2	0	.26	8
Ritchie,T		R	(9.	00	4	2	0	2			0	8.0				8	4	1	6	0	4	0	0	.34	
Seay,R		L	(0 (2.	49	19	0	0	5	0		0	21.2	2	20 (3	6	2	2	4	1	15	1	0	.23	38
Sosa,J		R	2	2 7	5.	19	17	8	0	2	0		0	60.2	: 5	59 4	0 :	35	11	1	27	2	54	2	0	.25	i3

 Waechter,D
 R
 2
 1
 8.69
 5
 5
 0
 0
 0
 9.02
 24
 19
 19
 4
 0
 15
 0
 13
 0
 1
 308

 Webb,J
 R
 0
 0
 7.00
 4
 0
 0
 1
 0
 9.0
 12
 7
 7
 2
 1
 7
 0
 9
 1
 0
 3.24

 Zambrano,V
 R
 0
 2
 4.20
 3
 3
 0
 0
 0
 15.0
 14
 10
 7
 2
 3
 12
 0
 11
 2
 0
 250

28 46 4.91 74 74 3 71 3 15 650.1 683 410 355 88 40 242 13 448 26 5 46 28 4.16 74 74 3 71 5 25 658.1 653 326 304 68 29 193 9 465 27 1

.268

TAMPA BAY

OPPONENTS

RAYS BATTING WITH RISP

PLAYER	AVG	AB	Н	RBI-SP
Baldelli,R	.275	149	41	57
Bautista,J	.000	6	0	1
Bell,R	.000	1	0	0
Blum,G	.232	82	19	26
Brazelton,D	.000	1	0	0
Cantu,J	.244	45	11	14
Crawford,C	.293	116	34	44
Cruz, Jr.,J	.239	142	34	59
Cummings,M	.500	10	5	6
Diaz,M	.143	7	1	2
Fick,R	.234	64	15	19
Fordyce,B	.118	34	4	6
Gathright,J	.125	8	1	1
Gipson,C	1.000	1	1	0
Gomes,J	.200	5	1	1
Hall,T	.278	115	32	51
Huff,A	.270	159	43	74
Lugo,J	.309	152	47	65
Martinez,T	.244	119	29	54
McGriff,F	.217	23	5	5
Perez,E	.429	7	3	5
Rolls,D	.231	26	6	9
Romano,J	.333	3	1	1
Sanchez,R	.279	68	19	23
Simon,R	.000	5	0	0
Upton,BJ	.289	38	11	8
Zambrano,V	.500	2	1	1
TOTALS	.262	1388	364	532

RAYS BATTINGWITH BASES LOADED

PLAYER	AVG.	AB	Н	HR	RBI-SP
Baldelli,R	.333	6	2	1	6
Bautista,J	.000	2	0	0	1
Bell,R	.000	1	0	0	0
Blum,G	.000	4	0	0	0
Cantu,J	.000	3	0	0	0
Crawford,C	.500	8	4	0	7
Cruz,Jr.,J	.200	10	2	0	5
Cummings,M	.000	1	0	0	0
Fick,R	.167	6	1	0	3
Fordyce,B	.000	4	0	0	1
Hall,T	.200	15	3	1	14
Huff,A	.000	10	0	0	7
Lugo,J	.421	19	8	0	17
Martinez,T	.286	7	2	0	6
McGriff,F	.000	1	0	0	1
Perez,E	.000	1	0	0	1
Rolls,D	.500	2	1	0	2
Sanchez,R	.167	6	1	0	2
Upton,BJ	.000	4	0	0	0
TOTALS	.218	110	24	2	73

TEAM	SEASONS	WON	LOSS	PCT
	7	575	559	.507
Houston	43	3408	3430	.498
Kansas City	36	2816	2877	.495
Toronto	28	2178	2233	494
Anaheim	44	3412	3585	.488
Washington D.C.	36	2755	2943	.484
Texas	44	2517	2692	.483
Milwaukee	36	2616	2921	.472
Colorado	12	882	999	.469
New York Mets	43	3228	3598	.473
Seattle	28	2080	2347	.470
Florida	12	880	997	.469
San Diego	36	2611	3094	.458
Tampa Bay	7	451	680	.399

RAYS INDIVIDUAL FIELDING

PITCHER	Т	PCT	RANK	G	GS	PO	Α	Ε	TC	DP	TP	
Abbott,P Baez,D Bell,R Brazelton,D Carter,L Colome,J Fortunato,B Gaudin,C Gonzalez,D Gonzalez,J Halama,J Harper,T Hendrickso,M Kazmir,S Miller,T Moss,D Nunez,F Ritchie,T Seay,R Sosa,J Standridge,J Waechter,D Webb,J Zambrano,V		.833 1.000 .966 1.000 1.000 1.000 1.000 .857 1.000 1.000 1.000 .833 1.000 1.000 .000 1.000 1.000 1.000 1.000 1.000 909 .000	0 0 0 0 0 0 0 0 0 0 0 0 0 0 0 0 0 0 0	10 62 24 22 56 33 3 26 4 11 34 52 32 8 60 5 8 4 21 43 3 3	9 0 19 21 0 0 0 4 0 8 14 0 30 7 0 2 2 0 8 1 1	3 1 17 5 4 2 0 1 1 2 2 9 13 2 4 0 1 1 2 2 9 1 1 1 2 1 0 1 1 0 1 1 0 1 0 1 0 1 0 1 0	7 10 11 8 8 7 1 5 1 4 8 27 3 9 0 1 0 3 7 1 5 1 1 0 1 1 1 1 1 1 1 1 1 1 1 1 1 1 1	2 0 1 0 0 0 0 1 0 0 0 1 0 0 0 0 1 0	12 11 29 13 12 9 1 7 2 9 16 17 40 6 13 1 2 0 4 9 3 11 0 25	0 0 0 1 0 0 0 1 0 0 0 1 2 0 0 1 0 0 0 1 0 0 0 0		
CATCHER	Т	PCT	RANK	G	GS	PO	Α	E	TC	DP	TP	PB
Fick,R Fordyce,B Hall,T	R R R	1.000 .990 .992	0 0 7	3 51 119	0 46 115	3 274 686	1 11 38	0 3 6	288 730	0 3 4	0 0 0	0 1 7
FIRSTBASE	Т	PCT	RANK	G	GS	PO	Α	E	TC	DP	TP	
Blum,G Fick,R Huff,A Martinez,T McGriff,F Perez,E Rolls,D Simon,R	RRRRLRRL ET	1.000 .976 .997 .997 1.000 1.000 .000	0 0 0 2 0 0 0 0	2 10 38 114 6 5 1	1 9 30 110 6 5 0	13 79 262 876 53 43 0	0 2 27 67 3 2 0 0	0 2 1 3 0 0 0 0	13 83 290 946 56 45 0	2 8 24 85 5 6 0	0 0 0 0 0 0 0	
Blum,G	R	.994	0	52	40	76	104	1	181	22	0	
Cantu,J Lugo,J Rolls,D Romano,J Sanchez,R	R R R R R	.964 .970 1.000 .500 .987	0 0 0 0	33 8 2 1 87	31 8 1 1 80	48 16 2 1 157	85 16 2 0 234	5 1 0 1 5	138 33 4 2 396	19 3 0 0 55	0 0 0 0	
THIRDBASE	Т	PCT	RANK	G	GS	РО	Α	Е	TC	DP	TP	
Blum,G Cantu,J Huff,A Perez,E Rolls,D Upton,B Bautista,J	R R R R R R R	.934 .921 .943 .000 .953 .917 1.000	0 0 0 0 0	59 11 86 1 19 13 2	40 11 84 0 14 12 0	35 9 69 0 16 10	78 26 129 0 25 12 2	8 3 12 0 2 2 0	121 38 210 0 43 24 2	8 1 12 0 3 0	0 0 0 0 0	
SHORTSTOP	Т	PCT	RANK	G	GS	PO	Α	Е	TC	DP	TP	
Blum,G Cantu,J Gipson Jr,C Lugo,J Sanchez,R Upton,B	R R R R R R	1.000 1.000 1.000 .963 1.000 .901	0 0 0 10 0	1 1 2 143 4 16	0 1 0 142 2 16	1 2 0 236 5 23	0 2 2 422 15 41	0 0 0 25 0 7	1 4 2 683 20 71	0 0 1 91 1 8	0 0 0 0 0	
OUTFIELD	Т	PCT	RANK	G	GS	РО	Α	Ε	TC	DP	TP	
Baldelli,R Bautista,J Blum,G Crawford,C Cruz Jr,J Cummings,M Diaz,M Fick,R Gathright,J Gipson Jr,C Huff,A Perez,E Rolls,D Romano,J Upton,B	XXXXXXXXXXXXXXXXXXXXXXXXXXXXXXXXXXXXXX	.978 1.000 .929 .994 .970 1.000 1.000 1.000 1.000 1.000 1.000 1.000 1.000	25 0 0 5 30 0 0 0 0 0	124 8 7 145 152 2 4 21 16 2 9 3 24 1	120 3 7 140 148 2 4 18 14 0 9 3 13	342 4 12 350 315 3 11 40 30 3 17 5 35 2	11 0 1 5 10 0 0 0 0 0 0	8 0 1 2 10 0 0 1 0 0 0 0 0 0 0 0 0 0	361 4 14 357 335 3 11 41 30 3 17 5 36 3	2 0 1 1 0 0 0 0 0 0 0 0 0	0 0 0 0 0 0 0 0 0 0 0 0 0 0 0 0 0 0 0 0	

2004 MAJORLEAGUE STANDINGS

A.L. EAST	MON	N LOST	PCT.	GB	LAST	10 S STREAK	HOME	ROAD	vs EAST	vs CENT	vs WEST	vs N.L.
NEW YORK	404					141011.4	== 0.4	44.0=	10.07	00.40	20.44	
NEW YORK	101	61	.623		6- 4	WON 1	57-24	44-37	49-27	20-12	22-14	10-8
BOSTON	98	64	.605	3.0	7-3	LOST 1	55-26	43-38	48-28	19-13	22-14	9-9
BALTIMORE	78	84	.481	23.0	6-4	WON 1	38-43	40-41	37-39	21-15	15-17	5-13
TAMPA BAY	70	91	.435	30.5	6-4	WON 1	41-39	29-52	26-49	19-17	10-22	15-3
TORONTO	67	94	.416	33.5	4-6	LOST 1	40-41	27-53	29-46	13-19	17-19	8-10
					LAST							
A.L. CENTRAL	. WON	N LOST	PCT.	GB	GAME	S STREAK	HOME	ROAD	vs EAST	vs CENT	vs WEST	vs N.L.
MINNESOTA	92	70	.568		4-6	LOST 1	49-32	43-38	19-17	46-30	16-16	11-7
CHICAGO	83	79	.512	9.0	6-4	WON 1	46-35	37-44	16-16	40-36	19-17	8-10
CLEVELAND	80	82	.494	12.0	6-4	WON 1	44-37	36-45	17-15	36-40	17-19	10-8
DETROIT	72	90	.444	20.0	4-6	LOST 1	38-43	34-47	12-20	36-40	15-21	9-9
KANSAS CIT	Y 58	104	.358	34.0	2-8	LOST 1	33-47	25-57	12-24	32-44	8-24	6-12
					LAST 1	0						
A.L. WEST	WON	N LOST	PCT.	GB	GAME	S STREAK	HOME	ROAD	vs EAST	vs CENT	vs WEST	vs N.L.
ANAHEIM	92	70	.568		7-3	LOST 1	45-36	47-34	25-18	28-15	32-26	7-11
OAKLAND	91	71	.562	1.0	4-6	WON 1	52-29	39-42	23-20	27-16	31-27	10-8
TEXAS	89	73	.549	3.0	4-6	WON 2	51-30	38-43	25-18	23-20	31-27	10-8
SEATTLE	63	99	.389	29.0	5-5	LOST 2	38-44	25-55	13-30	19-24	22-36	9-9
	30	- 0		_5.0	- 0			00	.500		00	- 0

A.L. POSTSEASON

American League Division Series

New York Yankees defeated Minnesota Twins 3 games to 1 Boston Red Sox defeated Anaheim Angels 3 games to 0

American League Championship Series

Boston Red Sox defeated New York Yankees 4 games to 3

World Series

Boston Red Sox defeated St. Louis Cardinals 4 games to 0

N.L. EAST	WON	LOST	PCT.	GB	LAST GAME	10 S STREAK	HOME	ROAD	vs EAST	vs CENT	vs WEST	vs A.L.
ATLANTA	96	66	.593		7-3	LOST 1	49-32	47-34	51-25	18-18	19-13	8-10
PHILADELPHI.	A 86	76	.531	10.0	7-3	WON 1	42-39	44-37	39-37	18-18	20-12	9-9
FLORIDA	83	79	.512	13.0	4-6	LOST 1	42-38	41-41	43-33	15-21	18-14	7-11
NEW YORK	71	91	.438	25.0	5-5	WON 1	38-43	33-48	29-47	15-21	17-15	10-8
MONTREAL	67	95	.414	29.0	3-7	LOST 1	35-45	32-50	28-48	17-19	15-17	7-11
					LAST	10						

N.L. CENTRAI	WON	LOST	PCT.	GB	GAME	S STREAK	HOME	ROAD	vs EAST	vs CENT	vs WEST	vs A.L.
ST. LOUIS	105	57	.648		5-5	WON 1	53-28	52-29	19-11	54-36	21-9	11-1
HOUSTON	92	70	.568	13.0	9-1	WON 7	48-33	44-37	16-14	55-35	14-16	7-5
CHICAGO	89	73	.549	16.0	3-7	WON 1	45-37	44-36	16-14	50-40	15-15	8-4
CINCINNATI	76	86	.469	29.0	6-4	LOST 2	40-41	36-45	18-12	38-52	15-15	5-7
PITTSBURG	H 72	89	.447	32.5	4-6	WON 2	39-41	33-48	17-13	37-52	16-14	2-10
MILWAUKEE	67	94	.416	37.5	4-6	LOST 1	36-45	31-49	11-19	35-54	13-17	8-4

N.L. WEST	MOM	N LOST	PCT.	GB	LAST GAME	10 S STREAK	HOME	ROAD	vs EAST	vs CENT	vs WEST	vs A.L.
LOS ANGELES	93	69	.574		6-4	LOST 1	49-32	44-37	14-18	22-14	47-29	10-8
SAN FRANCISCO	91	71	.562	2.0	5-5	WON 1	47-35	44-36	19-13	20-16	41-35	11-7
SAN DIEGO	87	75	.537	6.0	5-5	LOST 2	42-39	45-36	18-14	19-17	42-34	8-10
COLORADO	68	94	.420	25.0	1-9	LOST 4	38-43	30-51	11-21	10-26	39-37	8-10
ARIZONA	51	111	.315	42.0	4-6	WON 2	29-52	22-59	9-23	15-21	21-55	6-12

N.L. POSTSEASON

National League Division Series

St. Louis Cardinals defeated Los Angeles Dodgers 3 games to 1 Houston Astros defeated Atlanta Braves 3 games to 2

National League Championship Series

St. Louis Cardinals defeated Houston Astros 4 games to 3



2004AMERICANLEAGUE CLUB STATISTICS

BATTING

CLUB	AVG	G	AB	R	OR	н	тв	2B	3B	ШΒ	GS RBI	еп	QE.	ШΒ	ВВ	IDD	so	SB	cs	GI DP LOE	en,	0 61 6	OBP
CLUB	AVC		AD	κ.	UK	п	10	20	JD	пк	GO KDI	эп	31	пг	ББ	IDD	30	30	- 03	DF LOE	3 311	U SEC	ODF
ANAHEIM	.282	162	5675	836	734	1603	2435	272	37	162	7 783	56	41	73	450	43	942	143	46	123 1133	10	.429	.341
BOSTON	.282	162	5720	949	768	1613	2702	373	25	222	6 912	12	55	69	659	39	1189	68	30	1231257	3	.472	.360
BALTIMORE	.281	162	5736	842	830	1614	2476	319	18	169	3 803	46	62	57	528	34	949	101	41	126 1216	12	.432	.345
CLEVELAND	.276	162	5676	858	857	1565	2520	345	29	184	5 820	47	42	78	606	41	1009	94	55	1431197	6	.444	.351
DETROIT	.272	162	5623	827	844	1531	2526	284	54	201	6 800	50	43	50	518	32	1144	86	50	110 1116	5	.449	.337
SEATTLE	.270	162	5722	698	823	1544	2268	276	20	136	1 658	46	48	54	492	49	1058	110	42	131 1241	12	.396	.331
OAKLAND	.270	162	5728	793	742	1545	2478	336	15	189	6 752	25	43	55	608	40	1061	47	22	142 1274	3	.433	.343
NEW YORK	.268	162	5527	897	808	1483	2530	281	20	242	9 863	37	50	80	670	40	982	84	33	157 1190	7	.458	.353
CHICAGO	.268	162	5534	865	831	1481	2529	284	19	242	4 823	58	42	63	499	25	1030	78	51	119 1031	8	.457	.333
TEXAS	.266	162	5615	860	794	1492	2564	323	34	227	7 825	23	57	61	500	41	1099	69	36	91 1098	9	.457	.329
MINNESOTA	.266	162	5623	780	715	1494	2425	310	24	191	2 735	46	40	64	513	42	982	116	46	130 1110	4	.431	.332
TORONTO	.260	161	5531	719	823	1438	2231	290	34	145	5 680	20	42	71	513	25	1083	58	31	139 1164	12	.403	.328
KANSAS CITY	.259	162	5538	720	905	1432	2201	261	29	150	7 675	40	38	76	461	28	1057	67	48	130 1099	13	.397	.322
TAMPA BAY	.258	161	5483	714	842	1416	2221	278	46	145	2 685	35	56	55	469	33	944	132	42	97 1096	13	.405	.320
TOTALS	.270		78731		11316		34106		404		70	541		906		512		1253		1761	117		.338
		1133		11358	: :	21251		4232		4232	1081	4	659		7486		14529		573	16222		.433	

PITCHING

CLUB	w	L	ERA	G	CG	SHC	REL	sv	IP	Н	R	ER	HR	НВ	ВВ	IBB	so	WP	вк	OPP AVG
MINNESOTA	92	70	4.03	162	4	9	435	48	1476.0	1523	715	661	167	54	431	27	1123	45	1	.267
OAKLAND	91	71	4.17	162	10	8	414	35	1471.1	1466	742	682	164	68	544	49	1034	39	5	.262
BOSTON	98	64	4.18	162	4	12	436	36	1451.1	1430	768	674	159	92	447	28	1132	39	1	.255
ANAHEIM	92	70	4.28	162	2	11	343	50	1454.1	1476	734	692	170	44	502	27	1164	61	7	.263
TEXAS	89	73	4.53	162	5	9	468	52	1439.2	1536	794	724	182	81	547	29	979	34	11	.274
NEW YORK	101	61	4.69	162	1	5	436	59	1443.2	1532	808	752	182	60	445	32	1058	57	4	.271
BALTIMORE	78	84	4.70	162	8	10	452	27	1455.1	1488	830	760	159	62	687	43	1090	68	9	.264
SEATTLE	63	99	4.76	162	7	7	414	28	1459.1	1498	823	772	212	72	575	32	1036	45	7	.265
TAMPA BAY	70	91	4.81	161	3	5	401	35	1417.0	1459	842	757	192	93	580	35	923	55	7	.265
CLEVELAND	80	82	4.81	162	8	8	479	32	1466.2	1553	857	784	201	62	579	47	1115	43	6	.271
TORONTO	67	94	4.91	161	6	11	431	37	1421.0	1505	823	775	181	58	608	47	956	60	11	.273
CHICAGO	83	79	4.91	162	8	8	399	34	1432.1	1505	831	782	224	48	527	36	1013	43	3	.272
DETROIT	72	90	4.93	162	7	9	432	35	1439.2	1542	844	788	190	54	530	33	995	71	6	.275
KANSAS CITY	/ 58	104	5.15	162	6	3	409	25	1420.1	1638	905	813	208	56	518	49	887	60	10	.290
TOTALS	1124	1122	462	1122	70	115	E040	E22	20249.0	24154	11216	10/16	2504	004	7520	E14	14505	720	00	260

FIELDING

CLUB	PCT	G	PO	Α	E	TC	DP	TP	PB
OAKLAND	.986	162	4414	1809	91	6314	172	0	14
ANAHEIM	.985	162	4363	1511	90	5964	126	0	11
TORONTO	.985	161	4263	1631	91	5985	150	0	11
MINNESOTA	.984	162	4428	1658	101	6187	158	0	6
CHICAGO	.984	162	4297	1667	100	6064	167	1	14
NEW YORK	.984	162	4331	1571	99	6001	148	0	13
CLEVELAND	.983	162	4400	1676	106	6182	152	0	15
SEATTLE	.983	162	4378	1473	103	5954	140	0	11
BALTIMORE	.982	162	4366	1683	110	6159	161	0	15
BOSTON	.981	162	4354	1650	118	6122	129	0	21
TEXAS	.981	162	4319	1604	117	6040	152	0	16
TAMPA BAY	.980	161	4251	1530	119	5900	139	0	8
KANSAS CITY	.978	162	4261	1635	131	6027	169	0	17
DETROIT	.977	162	4319	1712	144	6175	160	0	10
TOTALS	.982	1133	60744	22810	1520	85074	2123	1	182

2004AMERICANLEAGUE CLUB STATISTICS

MISCELLANEOUS

										DOUB	LEHE/	ADERS	ATTEN	DANCE
CLUB	VS LHS	VS RHS	GRASS	ARTIF	DAY	NIGHT	1-RUN	X-INN	vs.N.L.	W	L	S	HOME	ROAD
ANAHEIM	34-17	58-53	84-63	8-7	26-19	66-51	19-21	4-6	7-11	0	0	0	3,375,677	2,391,458
BALTIMORE	22-29	56-55	63-77	15-7	30-29	48-55	15-22	6-7	5-13	1	0	1	2,747,573	2,359,383
BOSTON	32-24	66-40	85-55	13-9	24-21	74-43	16-18	6-6	9-9	0	1	0	2,837,304	2,880,236
CHICAGO	21-35	62-44	74-69	9-10	34-22	49-57	28-18	6-7	8-10	0	0	2	1,930,537	2,049,632
CLEVELAND	24-34	56-48	76-70	4-12	23-22	57-60	26-20	11-13	10-8	0	0	0	1,814,401	2,217,623
DETROIT	24-38	48-52	62-84	10-6	24-33	48-57	12-27	6-9	9-9	0	0	2	1,917,004	2,188,739
KANSAS CITY	22-25	36-79	54-90	4-14	17-44	41-60	14-19	4-7	6-12	0	2	1	1,661,478	2,053,233
MINNESOTA	30-23	62-47	37-35	55-35	27-25	65-45	24-16	12-6	11-7	0	1	0	1,911,418	2,144,301
NEW YORK	36-12	65-49	89-51	12-10	39-24	62-37	24-16	5-4	10-8	2	0	0	3,775,292	3,308,666
OAKLAND	29-18	62-53	82-67	9-4	36-24	55-47	33-19	12-7	10-8	0	0	0	2,201,516	2,585,067
SEATTLE	19-31	44-68	60-89	3-10	20-29	43-70	20-30	11-6	9-9	1	0	0	2,940,731	2,260,923
TAMPA BAY	25-21	45-70	23-43	47-48	20-31	50-60	17-19	6-7	15-3	0	1	1	1,275,011	2,262,229
TEXAS	29-24	60-49	86-67	3-6	25-26	64-47	24-19	5-4	10-8	2	0	0	2,513,685	2,370,971
TORONTO	20-29	47-65	22-43	45-51	25-33	42-61	17-22	4-7	8-10	0	1	1	1,900,041	2,127,243

RANKBATTING

CLUB	AVG	G	AB	R	OR	Н	TB	2B	3B	HR	GS	RBI	SH	SF	HP	ВВ	IBB	so	SB	cs	DP	LOB	SHO	SLG	OBP
ANAHEIM	1	1	6	7	2	3	9	13	3	10	2	8	2	12	4	14	2	1	1	9	5	7	9	10	6
BALTIMORE	3	1	1	6	9	1	8	5	13	9	11	6	5	1	10	5	9	3	5	6	7	11	10	8	4
BOSTON	2	1	4	1	4	2	1	1	8	4	5	1	14	4	6	2	8	14	11	2	5	13	1	1	1
CHICAGO	9	1	11	3	10	11	4	8	12	1	10	4	1	9	8	10	13	7	9	13	4	1	7	3	8
CLEVELAND	4	1	5	5	13	4	6	2	6	8	8	5	4	9	2	4	4	6	6	14	13	10	5	6	3
DETROIT	5	1	7	8	12	7	5	8	1	5	5	7	3	7	14	6	11	13	7	12	3	6	4	5	7
KANSAS CITY	13	1	10	11	14	13	14	14	6	11	2	13	8	14	3	13	12	8	12	11	8	4	13	13	13
MINNESOTA	11	1	7	10	1	8	10	6	9	6	12	10	5	13	7	7	3	4	3	9	8	5	3	9	9
NEW YORK	8	1	13	2	6	10	3	10	10	1	1	2	9	5	1	1	6	4	8	4	14	9	6	2	2
OAKLAND	7	1	2	9	3	5	7	3	14	7	5	9	11	7	11	3	6	10	14	1	12	14	1	7	5
SEATTLE	6	1	3	14	7	6	11	12	10	14	14	14	5	6	13	11	1	9	4	7	10	12	10	14	10
TAMPA BAY	14	13	14	13	11	14	13	11	2	12	12	11	10	3	11	12	10	2	2	7	2	2	13	11	14
TEXAS	10	1	9	4	5	9	2	4	4	3	2	3	12	2	9	9	4	12	10	5	1	3	8	4	11
TORONTO	12	13	12	12	7	12	12	7	4	12	8	12	13	9	5	7	13	11	13	3	11	8	10	12	12

RANKPITCHING

CLUB	1	N I	_ ER	P.A	G	CG	SHO	REL	SV	ΙP	Н	TBF	R	ER	HR	SH S	F HB	BB	IBB	SO	WP	BK
ANAHEIM	3	11	4	1	13	2	14	3	6	4	4	2	4	5	3	8	1	4	1	1	12	8
BALTIMORE	9	6	7	1	2	4	3	13	5	5	14	9	8	1	4	2	8	14	10	5	13	11
BOSTON	2	13	3	1	10	1	4	6	7	1	2	4	2	1	5	6	13	3	3	2	2	1
CHICAGO	7	8	12	1	2	8	13	10	11	7	1	10	11	14	7	6	2	6	9	9	4	3
CLEVELAND	8	7	10	1	2	8	1	11	3	13	13	13	12	11	7	3	8	11	11	4	4	6
DETROIT	10	5	13	1	5	5	7	7	9	12	8	12	13	9	13	3	3	7	7	10	14	6
KANSAS CITY	/ 14	1	14	1	7	14	11	14	13	14	10	14	14	12	6	13	5	5	13	14	10	12
MINNESOTA	3	11	1	1	10	5	6	4	1	9	6	1	1	4	11	1	3	1	1	3	6	1
NEW YORK	1	14	6	1	14	12	4	1	8	10	3	6	6	7	1	13	7	2	5	6	9	4
OAKLAND	5	10	2	1	1	8	9	7	2	3	9	3	3	3	14	3	10	8	13	8	2	5
SEATTLE	13	2	8	1	5	11	9	12	4	6	12	7	9	13	10	9	11	10	5	7	6	8
TAMPA BAY	11	4	9	13	12	12	12	7	14	2	5	11	7	10	2	11	14	12	8	13	8	8
TEXAS	6	9	5	1	9	5	2	2	9	11	11	5	5	7	12	9	12	9	4	11	1	13
TORONTO	12	3	11	13	7	2	8	5	12	7	7	7	10	6	9	12	6	13	11	12	10	13

2004WORLD SERIES SHARES

A full World Series Share for the champion Boston Red Sox was \$233,619.79. A share for the NL champion St. Louis Cardinals was \$163,378.53.



2004 NATIONAL LEAGUE CLUB STATISTICS

BATTING

																				GI			
CLUB	AVG	G	AB	R	OR	Н	TB	2B	3B	HR	GS RBI	SH	SF	HP	BB	IBB	SO	SB	CS	DP LOE	S SH	O SLO	OBP
ST. LOUIS	.278	162	5555	855	659	1544	2553	319	24	214	4 817	73	70	51	548	64	1085	111	47	121 1156	4	.460	.344
COLORADO	.275	162	5577	833	923	1531	2536	331	34	202	3 795	97	37	54	568	51	1181	44	33	132 1167	6	.455	.345
SAN DIEGO	.273	162	5573	768	705	1521	2306	304	32	139	1 722	52	66	56	566	45	910	52	25	128 1235	3	.414	.342
SAN FRAN	.270	162	5546	850	770	1500	2429	314	33	183	6 805	92	51	72	705	153	874	43	23	142 1289	4	.438	.357
ATLANTA	.270	162	5570	803	668	1503	2415	304	37	178	4 767	75	48	59	587	51	1158	86	32	123 1230	7	.434	.343
CHICAGO	.268	162	5628	789	665	1508	2579	308	29	235	5 755	78	48	38	489	46	1080	66	28	120 1121	12	.458	.328
PHILADELPHIA	1.267	162	5643	840	781	1505	2499	303	23	215	2 802	64	46	58	645	60	1133	100	27	123 1236	4	.443	.345
HOUSTON	.267	162	5468	803	698	1458	2385	294	36	187	4 756	98	52	61	590	54	999	89	30	128 1175	3	.436	.342
FLORIDA	.264	162	5486	718	700	1447	2230	275	32	148	5 677	77	40	58	499	37	968	96	43	142 1127	8	.406	.329
LOS ANGELES	.262	162	5542	761	684	1450	2345	226	30	203	10 731	69	35	62	536	45	1092	102	41	121 1152	12	.423	.332
PITTSBURGH	.260	161	5483	680	744	1428	2199	267	39	142	4 648	79	42	95	415	33	1066	63	40	117 1123	8	.401	.321
ARIZONA	.253	162	5544	615	899	1401	2177	295	38	135	2 582	56	37	35	441	38	1022	53	32	137 1108	9	.393	.310
CINCINNATI	.250	162	5518	750	907	1380	2305	287	28	194	4 713	55	25	81	599	38	1335	77	25	125 1176	10	.418	.331
NEW YORK	.249	162	5532	684	731	1376	2260	289	20	185	1 658	69	34	61	512	54	1159	107	23	129 1142	12	.409	.317
MONTREAL	.249	162	5474	635	769	1361	2144	276	27	151	5 605	100	33	35	496	51	925	109	38	115 1123	16	.392	.313
MILWAUKEE	.248	161	5483	634	757	1358	2122	295	32	135	3 601	56	40	68	540	49	1312	138	40	120 1199	16	.387	.321
TOTALS	.263		88622		12060		37484		494		63	1190		944		869	1	1336		2023	134		.333
		1295		12018	3 1	23271		4687		2846	1143	4	704		8736		17299		527	18759		423	

PITCHING

CLUB	w	L	ERA	G	CG	SHC	REL	SV	IP	н	R	ER	HR	НВ	ВВ	IBB	so	WP	BK	OPP
ATLANTA	96	66	3.74	162	4	13	483	48	1450.0	1475	668	603	154	27	523	50	1025	36	6	.265
ST LOUIS	105	57	3.75	162	4	12	469	57	1453.2	1378	659	605	169	67	440	24	1041	42	4	.251
CHICAGO	89	73	3.81	162	3	6	460	42	1465.1	1363	665	621	169	76	545	33	1346	50	9	.247
LOS ANGELE	S 93	69	4.01	162	2	6	459	51	1453.1	1386	684	647	178	54	521	47	1066	43	2	.254
SAN DIEGO	87	75	4.03	162	3	8	437	44	1441.0	1460	705	645	184	48	422	39	1079	27	2	.263
HOUSTON	92	70	4.05	162	2	13	493	47	1443.0	1416	698	650	174	68	525	61	1282	45	3	.258
NEW YORK	71	91	4.09	162	2	6	474	31	1449.0	1452	731	658	156	49	592	70	977	30	8	.261
FLORIDA	83	79	4.10	162	6	14	404	53	1439.0	1395	700	655	166	51	513	61	1116	35	3	.256
MILWAUKEE	67	94	4.24	161	6	10	423	42	1442.0	1440	757	679	164	51	476	27	1098	59	5	.259
PITTSBURGH	72	89	4.29	161	3	8	464	46	1428.0	1451	744	680	149	63	576	64	1079	45	3	.267
SAN FRAN	91	71	4.29	162	8	8	521	46	1457.0	1481	770	695	161	47	548	35	1020	52	2	.265
MONTREAL	67	95	4.33	162	11	11	462	31	1447.0	1477	769	696	191	79	582	78	1032	43	2	.266
PHILADELPH	IA 86	76	4.45	162	4	5	476	43	1462.2	1488	781	724	214	66	502	60	1070	40	3	.264
ARIZONA	51	111	4.98	162	5	6	471	33	1436.0	1480	899	794	197	75	668	79	1153	71	8	.266
CINCINNATI	76	86	5.19	162	5	8	497	47	1443.2	1595	907	832	236	54	572	55	992	74	3	.280
COLORADO	68	94	5.54	162	3	2	473	36	1435.1	1634	923	883	198	71	697	84	947	66	6	.290
TOTALS	120/	1206	4 30	1205	71	136	7/66	697	231/6 0	23371	12060	11067	2860	946	8702	867	17323	758	60	263

FIELDING

CLUB	PCT	G	PO	Α	E	TC	DP	TP	РВ
LOS ANGELES	.988	162	4360	1666	73	6099	145	0	15
PHILADELPHIA	.987	162	4388	1629	81	6098	142	0	7
CHICAGO	.986	162	4396	1579	86	6061	126	0	9
COLORADO	.986	162	4306	1823	89	6218	161	0	15
FLORIDA	.986	162	4317	1603	86	6006	153	0	11
ST. LOUIS	.985	162	4361	1834	97	6292	154	0	9
MONTREAL	.984	162	4341	1699	99	6139	172	0	7
SAN FRANCISCO	.984	162	4371	1737	101	6209	153	0	11
HOUSTON	.983	162	4329	1620	101	6050	136	1	4
PITTSBURGH	.983	161	4284	1693	103	6080	189	0	2
SAN DIEGO	.982	162	4323	1602	108	6033	146	0	9
ATLANTA	.981	162	4350	1791	116	6257	171	1	10
CINCINNATI	.981	162	4331	1641	113	6085	123	0	17
MILWAUKEE	.981	161	4326	1594	117	6037	132	0	7
NEW YORK	.978	162	4347	1745	137	6229	144	0	12
ARIZONA	.977	162	4308	1716	139	6163	144	0	18
TOTALS	.983	1295	69438	26972	1646	98056	2391	2	163

2004 NATIONAL LEAGUE CLUB STATISTICS

MISCELLANEOUS

										OUB	LEHE/	ADERS	ATTEN	DANCE
CLUB	VS LHS	VS RHS	GRASS	ARTIF	DAY	NIGHT	1-RUN	X-INN	vs.A.L.	W	L	S	HOME	ROAD
ARIZONA	13-41	38-70	49-107	2-4	12-30	39-81	15-31	6-8	6-12	0	1	0	2,519,560	2,475,873
ATLANTA	34-19	62-47	89-64	7-2	28-19	68-47	27-17	7-8	8-10	0	1	2	2,322,565	2,400,007
CHICAGO	25-15	64-58	87-72	2-1	49-38	40-35	19-30	10-9	8-4	0	1	2	3,170,184	2,893,837
CINCINNATI	23-24	53-62	74-85	2-1	27-30	49-56	25-20	12-7	5-7	0	0	0	2,287,250	2,509,203
COLORADO	26-21	42-73	67-89	1-5	24-35	44-59	16-24	3-11	8-10	1	0	1	2,338,069	2,588,553
FLORIDA	25-20	58-59	76-74	7-5	31-20	52-59	20-17	5-10	7-11	0	1	2	1,723,105	2,355,110
HOUSTON	19-17	73-53	91-68	1-2	33-19	59-51	24-18	3-7	7-5	0	0	1	3,087,872	2,461,031
LOS ANGELES	23-22	70-47	90-65	3-4	23-22	70-47	32-16	11-3	10-8	0	0	0	3,488,283	2,578,981
MILWAUKEE	11-21	56-73	63-92	4-2	24-32	43-62	18-20	5-12	8-4	0	1	0	2,062,382	2,350,028
MONTREAL	21-28	46-67	31-48	36-47	19-26	48-69	16-30	5-8	7-11	2	0	1	748,550	2,315,246
NEW YORK	17-27	54-64	65-84	6-7	25-31	46-60	23-24	11-6	10-8	0	1	2	2,318,321	2,406,142
PHILADELPHIA	23-23	63-53	79-71	7-5	29-27	57-49	23-20	10-8	9-9	2	0	0	3,250,092	2,155,284
PITTSBURGH	14-21	58-68	71-86	1-3	24-30	48-59	20-26	8-7	2-10	3	3	2	1,583,031	2,366,479
SAN DIEGO	29-23	58-52	85-74	2-1	22-17	65-58	25-15	7-4	8-10	1	0	0	3,016,752	2,587,940
SAN FRAN	32-18	59-53	88-69	3-2	28-25	63-46	18-25	8-10	11-7	0	0	1	3,256,858	2,895,206
ST. LOUIS	26-13	79-44	104-55	1-2	36-21	69-36	29-20	9-4	11-1	0	0	0	3,048,427	2,484,345

RANKBATTING

CLUB	AVG	G	AB	R	OR	Н	TB	2B	3B	HR	GS	RBI	SH	SF	HP	ВВ	IBB	so	SB	cs	DP	LOB	SHO	SLG	OBP
ARIZONA	12	1	8	16	14	12	14	8	2	15	13	16	13	11	15	15	13	6	13	8	14	1	10	14	16
ATLANTA	5	1	5	5	3	6	6	5	3	10	6	5	8	5	8	5	6	12	9	8	7	13	7	7	5
CHICAGO	6	1	2	7	2	4	1	4	11	1	3	7	6	5	14	14	10	8	11	6	3	2	12	2	11
CINCINNATI	13	1	11	10	15	13	10	12	12	6	6	10	15	16	2	3	13	16	10	3	9	11	11	9	9
COLORADO	2	1	3	4	16	2	3	1	5	5	11	4	3	11	12	6	6	14	15	10	13	9	6	3	3
FLORIDA	9	1	12	11	6	10	12	14	7	12	3	11	7	9	9	12	15	4	7	15	15	5	8	12	10
HOUSTON	8	1	16	5	5	8	7	10	4	7	6	6	2	3	6	4	4	5	8	7	10	10	1	6	7
LOS ANGELES	10	1	9	9	4	9	8	16	10	4	1	8	10	13	5	10	11	10	5	14	5	7	12	8	8
MILWAUKEE	16	15	13	15	10	16	16	8	7	15	11	15	13	9	4	9	9	15	1	12	3	12	15	16	13
MONTREAL	15	1	15	14	11	15	15	13	13	11	3	14	1	15	15	13	6	3	3	11	1	3	15	15	15
NEW YORK	14	1	10	12	8	14	11	11	16	8	15	12	10	14	6	11	4	13	4	1	12	6	12	11	14
PHILADELPHIA	7	1	1	3	13	5	4	7	15	2	13	3	12	7	9	2	3	11	6	5	7	15	3	4	2
PITTSBURGH	11	15	13	13	9	11	13	15	1	13	6	13	5	8	1	16	16	7	12	12	2	3	8	13	12
SAN DIEGO	3	1	4	8	7	3	9	5	7	14	15	9	16	2	11	7	11	2	14	3	10	14	1	10	6
SAN FRANCISC	0 4	1	7	2	12	7	5	3	6	9	2	2	4	4	3	1	1	1	16	1	15	16	3	5	1
ST. LOUIS	1	1	6	1	1	1	2	2	14	3	6	1	9	1	13	8	2	9	2	16	5	8	3	1	4

BANKDITCHING

CLUB	W	Lt	:KA	G	CG	SHO	KEL	. Sv	IP	Н	IBF	R	EK	HK	SH	SF	HB	BB	IBB	SO	WP	BK
ARIZONA	16	1	14	1	5	11	8	14	14	12	14	14	14	13	6	11	14	15	15	3	15	14
ATLANTA	2	15	1	1	7	2	4	4	6	10	8	3	1	2	4	8	1	7	7	12	4	12
CHICAGO	6	11	3	1	10	11	12	11	1	1	9	2	3	7	13	9	15	9	3	1	11	16
CINCINNATI	10	7	15	1	5	7	2	5	9	15	15	15	15	16	10	15	7	11	8	14	16	5
COLORADO	13	3	16	1	10	16	7	13	15	16	16	16	16	14	15	16	13	16	16	16	14	12
FLORIDA	9	8	8	1	3	1	16	2	13	4	2	6	7	6	2	2	5	5	10	4	3	5
HOUSTON	4	13	6	1	14	2	3	5	10	5	6	5	6	9	6	1	12	8	10	2	9	5
LOS ANGELES	S 3	14	4	1	14	11	13	3	5	3	4	4	5	10	16	6	7	6	6	9	7	1
MILWAUKEE	14	3	9	15	3	6	15	11	11	6	7	10	9	5	3	13	5	3	2	5	13	11
MONTREAL	14	2	12	1	1	5	11	15	8	11	10	11	12	12	1	2	16	13	14	11	7	1
NEW YORK	12	5	7	1	14	11	6	15	7	8	13	8	8	3	12	9	4	14	13	15	2	14
PHILADELPHI	8 A	9	13	1	7	15	5	10	2	14	11	13	13	15	6	5	10	4	9	8	5	5
PITTSBURGH	11	6	10	15	10	7	10	7	16	7	5	9	10	1	14	12	9	12	12	6	9	5
SAN DIEGO	7	10	5	1	10	7	14	9	12	9	3	7	4	11	5	7	3	1	5	6	1	1
SAN FRAN	5	12	11	1	2	7	1	7	3	13	12	12	11	4	6	14	2	10	4	13	12	1
ST. LOUIS	1	16	2	1	7	4	9	1	4	2	1	1	2	7	11	4	11	2	1	10	6	10

	RAYS T	RADES,ALL-TIME
November 11, 1997	Cincinnati Reds	Acquired OF Mike Kelly for player to be named later (OF Dmitri Young)
November 18, 1997	San Diego Padres	Acquired C John Flaherty for SS Andy Sheets (12th pick in expansion draft) and RHP Brian Boehringer (15th pick in expansion draft).
November 18, 1997	Atlanta Braves	Acquired IB Fred McGriff for cash.
November 18, 1997	Philadelphia Phillies	Acquired SS Kevin Stocker for OF Bobby Abreua (3rd pick in expansion draft)
March 29, 1999	Baltimore Orioles	Acquired OF Danny Clyburn and a player to be named later (SS Angel Volquez) for RHP Jason Johnson $$
July 21, 1999	Boston Red Sox	Traded RHP Julio Santana for cash and player to be named later (LHP Wil Silverthorn)
July 23, 1999	Pittsburgh Pirates	Acquired OF Jose Guillen and RHP Jeff Sparks for C Joe Oliver and C Humberto Cota.
July 24, 1999	Philadelphia Phillies	Traded LHP Scott Aldred for RHP Marty Barnett.
December 13, 1999	Colorado Rockies	Acquired 3BVinny Castilla for RHP Rolando Arrojo and INF Arron Ledesma
December 13, 1999	Kansas City Royals	Acquired INF Damian Rolls for cash.
April 13, 2000	Houston Astros	Acquired RHP Doc Gooden for cash.
May 12, 2000	Chicago Cubs	Acquired LHP Mark Guthrie and cash for OF Dave Martinez.
May 27, 2000	Houston Astros	Acquired INF Russ Johnson for RHP Marc Valdes.
May 31, 2000	Chicago White Sox	Acquired RHP Tanyon Sturtze for INF Tony Graffanino.
July 28, 2000	New York Mets	Acquired RHP Paul Wilson and OF Jason Tyner for RHP Rick White and OF Bubba Trammell.
July 28, 2000	Oakland Athletics	Acquired RHP Jesus Colome and cash for RHP Jim Mecir and LHP Todd Belitz.
July 31, 2000	Toronto Blue Jays	Acquired INF Brent Abernathy for RHP Steve Trachsel and LHP Mark Guthrie
January 8, 2001	Oakland A's	Acquired OF Ben Grieve and a player to be named later or cash for RHP Roberto Hernandez and RHP Cory Lidle.
March 28, 2001	Los Angeles Dodgers	Acquired RHP Mike Judd for a player to be named later or cash.
April 4, 200 l	Seattle Mariners	Traded OF Kenny Kelly for cash.
July 25, 2001	Arizona Diamondbacks	RHP Albie Lopez and C Mike DiFelice.
July 27, 2001	Chicago Cubs	Acquired RHP Manny Aybar and a player to be named later (SS Jason Smith) for 1B Fred McGriff.
December 13, 2001	Anaheim Angels	Acquired LHP Steve Kent for a player to be named later or cash considerations.
December 17, 2001	Anaheim Angels	Acquired INF Wilmy Caceres for RHP Mickey Callaway.
July 21, 2002	Seattle Mariners	Traded LHP Doug Creek for cash considerations.
October 28, 2002	Seattle Mariners	Received the rights to negotiate with Lou Piniella and acquired SS Antonio Perez for OF Randy Winn.
December 15, 2002	New York Mets	Acquired SS Rey Ordonez and cash considerations for two players to be named later (1B Josh Pressley and INF Russ Johnson).
March 24, 2003	Milwaukee Brewers	Acquired C Javier Valentin for OF Jason Conti.
July 31, 2003	Kansas City Royals	Traded RHP AI Levine for cash considerations.
November 21, 2003	St. Louis Cardinals	Acquired IBTino Martinez for RHP Evan Rust and IB John-Paul Davis.
December 14, 2003	Houston Astros	Acquired INF Geoff Blum for RHP Brandon Backe.
December 14, 2003	Colorado Rockies	Acquired LHP Mark Hendrickson for LHP Joe Kennedy.
April 3, 2004	Los Angeles Dodgers	Acquired INF/OF Jason Romano for INF Antonio Perez.
June 28, 2004	Kansas City Royals	Traded INF/OF Jose Bautista for cash considerations.
July 30, 2004	New York Mets	Acquired LHP Scott Kazmir and RHP Jose Diaz for RHP Victor Zambrano and RHP Bartolome Fortunato.
December 12, 2004	Toronto Blue Jays	Acquired C Kevin Cash for RHP Chad Gaudin.
December 13, 2004	Arizona Diamondbacks	Acquired RHP Angel Garcia in exchange for cash considerationswas the first player selected by Arizona in the Rule 5 Draft.
February 6, 2005	Arizona Diamondbacks	Acquired LHP Casey Fossum in exchange for OF Jose Cruz, Jr. and cash considerations.

Rays Records

Team Genera

Team General		
Longest Win Streak	12	6/9/04 thru 6/22/04
Longest Home Win Streak	7	6/9/04 thru 6/26/04
Longest Road Win Streak	7	6/15/04 thru 6/22/04
Longest Loss Streak	15	4/25/02 thru 5/10/02
Longest Home Loss Streak	- 11	5/22/99 thru 6/24/99
Longest Road Loss Streak	13	6/13/02 thru 7/20/02
Biggest Margin of Victory	13	at Texas, 9/19/99 (15-2)
Biggest Margin of Defeat	18	at Boston, 7/231/02
ω υ		(22-4)
Biggest Deficit Overcome in Victo	ory 6	vs. Baltimore, 4/8/03
ω	,	(trailed, 6-0, won 8-7)
		vs. Baltimore, 8/22/01
		(trailed 7-1, won 11-10)
		vs. Minnesota, 4/13/98
		(trailed, 6-0, won 13-12)
Largest Blown Lead in Defeat	8	at Cleveland, 5/7/99
3		(led, 10-2, lost 20-11)
Most Wins Vs. One Club, Season	Ш	vs. Baltimore, 2003
		vs. Toronto, 2003
Most Losses Vs. One Club, Season	n 16	vs. Boston, 2002
Most Innings, Game	16	vs. Boston, 4/1/03
Longest Time, Game	5:16	vs. Baltimore, 8/4/00
		(15 inn.)
	5:15	vs. Boston, 4/1/03
		(16 inn.)
	4:54	vs. Minnesota, 4/13/98
		(14 inn.)
Longest Time, 9-Inning Game	4:15	vs. Oakland, 5/31/02
Shortest Time, Game	1:19	at Florida, 6/21/03
		(5 inn.)
	1:54	at Houston (6/8/03)
	2:03	vs.Toronto 9/11/03
		at Atlanta, 7/17/01
Most Players Used, Season	52	2000
Most Pitchers Used, Season	24	2000, 2003 and 2004
Most Players Used, Game	20	vs. Oakland, 9/15/00
		at New York (AL), 9/27/98
		vs. Minnesota, 4/13/98
		(14 inn.)
Most Players Used, Game,	41	vs. Oakland, 9/15/00
Both Teams	39	at New York (AL), 9/27/98
		vs. Minnesota, 4/13/98
		(14 inn.)
Most Rookies Used, Season	16	2001

Rays Career Hi	6
GAMES	HOME RUNS
A. Huff582 F. McGriff577 R. Winn519	F. McGriff99
F. McGriff577	A. Huff98
R.Winn519	G. Vaughn60
J. Flaherty471	I. Canseco43
J. Flaherty	J. Canseco43 S. Cox39
T. Hall387	J. Flaherty
S. Cox378	B. Grieve34
(rawtord 366	B.Trammell33
B. Grieve 345	T. Hall31
B. Grieve 345 G.Vaughn332	1. 3011 61110 20
RUNS	EXTRABASE
A. Huff304	HITS A. Huff235 F. McGriff202
F. McGriff277	A. Huff235
R. Winn264	F. McGriff202
C. Crawford207	R. Winn146 G. Vaughn125
C. Crawford207 G. Vaughn185	G. vaugnn125
R. Baldelli 168	J. Flaherty118
B. Grieve162	S. Cox113 T. Hall111
M. Cairo159	C Crowford 107
J. Flaherty157 T. Hall151	C. Crawford 107 B. Grieve103
I. Hall151	R. Baldelli97
AT BATS	TRIDI EC
AT BATS A. Huff	TRIPLES C. Crawford 34
F. McGriff2074	C. Crawford 34 R. Winn28
R.Winn1836	M. Cairo12
N. VIIII	R. BaldelliI I
C. Crawford 1515	J. Lugo8
T. Hall1397	Q. McCracken8
M. Cairo1355	I Cruz Ir 8
S. Cox1239	J. Cruz Jr8 D. Martinez7
G. Vaughn 1197	K. Stocker6
D. Grieve1107	A. Huff6
DOUBLES	.Tyner6
A. Huff131	RUNS BATTED IN
F. McGriff102	F McGriff 359
R.Winn94	F. McGriff
J. Flaherty 82	I. Flaherty
T. Hall	G.Vaughn185 R.Winn182
S. Cox	R.Winn182
G. Vaughn 62	T. Hall180
G. Vaugnn 62	S. Cox158
	B. Grieve153
M Caina FO	D. Gileve133
R. Baldelli59 M. Cairo59	R. Baldelli152
BATTING	R. Baldelli
BATTING AVERAGE	R. Baldelli
BATTING AVERAGE (mininum 750 PA's) A. Huff	R. Baldelli
BATTING AVERAGE (mininum 750 PA's) A. Huff	R. Baldelli
BATTING AVERAGE (minimum 750 PA\s) A. Huff	R. Baldelli
BATTING AVERAGE (minimum 750 PAS) A. Huff	R. Baldelli
BATTING AVERAGE (minimum 750 PAs) A. Huff	R. Baldelli
BATTING AVERAGE (minimum 750 PAS) A Huff	R. Baldelli 152 C. Crawford 139 STOLEN BASES C. Crawford 123 R. Winn 80 M. Cairo 69 J. Tyner 46 R. Baldelli 44 J. Lugo 31 D. Rolls 27 Q. McCracken 25 G. Williams 22 G. Vaughn 22 D. Martinez 22
BATTING AVERAGE (minimum 750 PAS) A. Huff	R. Baldelli 152 C. Crawford 139 STOLEN BASES C. Crawford 123 R. Winn 80 M. Cairo 69 J. Tyner 46 R. Baldelli 44 J. Lugo 31 D. Rolls 27 Q. McCracken 25 G. Williams 22 G. Vaughn 22 D. Martinez 22
BATTING AVERAGE (minimum 750 PAS) A. Huff	R. Baldelli
BATTING AVERAGE (minimum 750 PAS) A. Huff	R. Baldelli 152 C. Crawford 139 STOLEN BASES C. Crawford 123 R. Winn 80 M. Cairo 69 J. Tyner 46 R. Baldelli 44 J. Lugo 31 D. Rolls 27 Q. McCracken 25 G. Williams 22 G. Vaughn 22 D. Martinez 22 WALKS F. McGriff 305 G. Vaughn 192
BATTING AVERAGE (minimum 750 PAS) A. Huff	R. Baldelli 152 C. Crawford 139 STOLEN BASES C. Crawford 123 R. Winn 80 M. Cairo 69 J. Tyner 46 R. Baldelli 44 J. Lugo 31 D. Rolls 27 Q. McCracken 25 G. Williams 22 G. Vaughn 22 Un Martinez 22 WALKS F. McGriff 305 G. Vaughn 192 R. Griese 188
BATTING AVERAGE (minimum 750 PAS) A. Huff	R. Baldelli 152 C. Crawford 139 STOLEN BASES C. Crawford 123 R. Winn 80 M. Cairo 69 J. Tyner 46 R. Baldelli 44 J. Lugo 31 D. Rolls 27 Q. McCracken 25 G. Williams 22 G. Vaughn 22 Un Martinez 22 WALKS F. McGriff 305 G. Vaughn 192 R. Griese 188
BATTING AVERAGE (minimum 750 PAS) A. Huff	R. Baldelli 152 C. Crawford 139 STOLEN BASES C. Crawford 123 R. Winn 80 M. Cairo 69 J. Tyner 46 R. Baldelli 44 J. Lugo 31 D. Rolls 27 Q. McCracken 25 G. Williams 22 D. Martinez 22 WALKS F. McGriff 305 G. Vaughn 192 B. Grieve 188 A. Huff 174 R. Winn 165
BATTING AVERAGE (minimum 750 PAS) A. Huff	R. Baldelli 152 C. Crawford 139 STOLEN BASES C. Crawford 123 R. Winn 80 M. Cairo 69 J. Tyner 46 R. Baldelli 44 J. Lugo 31 D. Rolls 27 Q. McCracken 25 G. Williams 22 G. Vaughn 22 WALKS F. McGriff 305 G. Vaughn 192 B. Grieve 188 A. Huff 174 R. Winn 165 S. Cox 130
BATTING AVERAGE (minimum 750 PAS) A. Huff	R. Baldelli 152 C. Crawford 139 STOLEN BASES C. Crawford 123 R. Winn 80 M. Cairo 69 J. Tyner 46 R. Baldelli 44 J. Lugo 31 D. Rolls 27 Q. McCracken 25 G. Williams 22 G. Vaughn 22 D. Martinez 22 WALKS F. MCGracken 305 G. Vaughn 192 B. Grieve 188 A. Huff 174 R. Winn 165 S. Cox 130 D. Martinez 105
BATTING AVERAGE (minimum 750 PAS) A. Huff	R. Baldelli 152 C. Crawford 139 STOLEN BASES C. Crawford 123 R. Winn 80 M. Cairo 69 J. Tyner 46 R. Baldelli 44 J. Lugo 31 D. Rolls 27 Q. McCracken 25 G. Williams 22 G. Vaughn 22 D. Martinez 22 WALKS F. McGriff 305 G. Vaughn 192 B. Grieve 188 A. Huff 174 R. Winn 165 S. Cox 130 D. Martinez 105 P. Sorrento 103
BATTING AVERAGE (minimum 750 PAS) A. Huff	R. Baldelli 152 C. Crawford 139 STOLEN BASES C. Crawford 123 R. Winn 80 M. Cairo 69 J. Tyner 46 R. Baldelli 44 J. Lugo 31 D. Rolls 27 Q. McCracken 25 G. Williams 22 G. Vaughn 22 WALKS F. McGriff 305 G. Vaughn 192 B. Grieve 188 A. Huff 174 R. Winn 165 S. Cox 130 D. Martinez 105 P. Sorrento 103 J. Canseco 99
BATTING AVERAGE (minimum 750 PAS) A. Huff	R. Baldelli 152 C. Crawford 139 STOLEN BASES C. Crawford 123 R. Winn 80 M. Cairo 69 J. Tyner 46 R. Baldelli 44 J. Lugo 31 D. Rolls 27 Q. McCracken 25 G. Williams 22 G. Vaughn 22 D. Martinez 22 WALKS F. McGriff 305 G. Vaughn 192 B. Grieve 188 A. Huff 174 R. Winn 165 S. Cox 130 D. Martinez 105 P. Sorrento 103
BATTING AVERAGE (minimum 750 PAS) A. Huff	R. Baldelli 152 C. Crawford 139 STOLEN BASES C. Crawford 123 R. Winn 80 M. Cairo 69 J. Tyner 46 R. Baldelli 44 J. Lugo 31 D. Rolls 27 Q. McCracken 25 G. Williams 22 G. Vaughn 22 WALKS F. McGriff 305 G. Vaughn 192 B. Grieve 188 A. Huff 174 R. Winn 165 S. Cox 130 D. Martinez 105 P. Sorrento 103 J. Canseco 99
BATTING AVERAGE (minimum 750 PAS) A. Huff	R. Baldelli 152 C. Crawford 139 STOLEN BASES C. Crawford 123 R. Winn 80 M. Cairo 69 J. Tyner 46 R. Baldelli 44 J. Lugo 31 D. Rolls 27 Q. McCracken 25 G. Williams 22 G. Vaughn 22 WALKS F. McGriff 305 G. Vaughn 192 B. Grieve 188 A. Huff 174 R. Winn 165 S. Cox 130 D. Martinez 105 P. Sorrento 103 J. Canseco 99

Rays Career PitchingLeaders

Rays Career Pi	tchingLeaders
ERA	STRIKEOUTS
(200 or more innings)	V. Zambrano372
R. Arrojo4.23	E.Yan351
A. Lopez4.27	R. Rupe348
V. Zambrano4.48	B. Rekar292
T. Sturtze4.58 W. Alvarez4.62	W.Alvarez291
P.Wilson4.66	T. Sturtze285 P.Wilson270
J. Kennedy4.98	J. Kennedy264
E.Yan5.01	A. Lopez262
I. Sosa5.17	R.Arrojo259
B. Rekar5.20	INNINGS
WINS	B. Rekar495
V. Zambrano35	V. Zambrano481.2
A. Lopez26	T. Sturtze472
E.Yan26	R. Rupe466.2
R. Rupe23	A. Lopez453.2
R. Arrojo21 T. Sturtze19	J. Kennedy448
J. Kennedy18	E.Yan418.2 P.Wilson396
B. Rekar18	W. Alvarez 377.2
W. Alvarez17	V. Zambrano353.2
T. Harper16	SAVES
	R. Hernandez101
LOSSES B. Rekar37	E.Yan42
R. Rupe37	D. Baez30
J. Kennedy31	L. Carter28
A. Lopez31	J. Colome5
T. Sturtze30	T. Phelps5
E. Yan30 V. Zanbrano27	A. Lopez4
J. Sosa26	V. Zambrano3 T. Harper2
W. Alvarez26	R.White2
P.Wilson25	COMPLETE
GAMES	GAMES
E. Yan266	J. Kennedy6
R. Hernandez207	A. Lopez5
A. Lopez170	R.Arrojo4 T. Sturtze4
T. Harper158 J. Colome149	B. Rekar3
R.White145	S.Trachsel3
D. Creek140	B.Witt3
V. Zambrano 135	J. Gonzalez2
	T. Saunders2
L. Carter126 J. Mecir123	R. Rupe2
SHUTOUTS	M. Hendrickson2
R.Arrojo2	GAMES STARTED
J. Kennedy2	R. Rupe83
A. Lopez2	B. Rekar79
B.Witt2 T. HarperI	J. Kennedy72 T. Sturtze65
J. Sosa	W. Alvarez63
S. Trachsel	P.Wilson61
D. WaechterI	V. Zambrano61
WON-LOSTPCT.	R. Arrojo56
(minimum 15 dec.)	A. Lopez44
V. Zambrano565	J. Sosa41
(35-27) R. Bell520	QUALITYSTARTS
(13-12)	V. Zambrano33
R.Arrojo	J. Kennedy32
(21-24) E.Yan464	R. Rupe32 B. Rekar30
(26-30)	W. Alvarez28
A. Lopez456	R. Arrojo26
(26-31)	P.Wilson26

Team BattingRecords, Game

lean DattingNe	:00	ius, Gairre
Most Runs, Game	19	at Toronto, 6/24/04
Most Rus, Home Game	15	vs.Texas, 7/20/03
Most Runs, Game, Opponent	22	at Boston, 7/231/02
	20	vs. Toronto, 6/25/02
		at Cleveland, 5/7/99
Most Runs, Game, Both Clubs	32	Tampa Bay (19) at Toronto (13), 6/24/04
Most Runs, Home Game, Both Clubs	31	Toronto (20) at Tampa Bay (11), 6/25/02
Most Runs, Inning*	П	vs. Seattle, 5/28/00
	9	vs. Los Angeles, 6/11/02
Most Runs, Inning, Opponent	12	at Baltimore, 4/11/02
Most Hits, Game	24	at Toronto, 6/24/04
Most Hits, Home Game	20	vs. Baltimore, 8/22/01
		vs. Seattle, 5/28/00
Most Hits, Game, All Extra Base Hits	s 5	vs. Atlanta, 7/16/00
Most Hits, Game, Opponent	22	Philadelphia, 7/19/99 at
		Tampa Bay
		Minnesota, 4/13/98 at
		Tampa Bay (14 inn.)
	21	Cleveland, 5/7/99 at
		Cleveland
	20	Oakland, 9/15/00 at
		Tampa Bay
		Baltimore, 8/10/99 at
		Tampa Bay
		Toronto, 7/1/04 at
		Tampa Bay
Most Hits, Inning	10	vs. Seattle, 5/28/00
Most Hits, Inning, Opponent	П	at Baltimore, 4/11/02
Most Consecutive Hits	8	vs. Oakland, 5/31/02 (all with 2 out)
Most Consecutive Hits, Opponent	8	vs. Boston, 4/18/01
	-	vs. New York (AL), 8/8/01
Most Hits, Game, Both Clubs	41	Minnesota (22) at
.,,		Tampa Bay (19), 4/13/98 (14 inn.)
	39	Tampa Bay (24) at Toronto
		(15) 6/24/04
Fewest Hits, Game	0	at Boston, 4/27/02
	i	at Florida, 6/16/01
		at Chicago (AL), 8/3/01
		vs. Boston, 8/29/00
Fewest Hist, Game, Both Clubs	5	vs. Florida, 6/25/04
		vs. New York (AL) 10/7/01
		vs. Baltimore, 4/22/99
Most Extra Base Hits, Game	10	at Seattle, 5/30/99
Most Extra Base Hits, Game,	12	at Boston, 7/231/02
Opponent	_	, = ,=
Most Extra Base Hits, Game	15	at Toronto 6/24/04
Both Clubs		at Boston, 7/24/03
		vs. Toronto, 6/25/02
		vs. Detroit, 5/19/01
		,

^{*} Rays scored 8 runs with 2 outs and no one on base (4th inning), vs. Oakland, 5/31/02



Most Extra Base Hits, Inning	5	at Toronto, 4/13/99
Most Extra Base Hits, Inning	6	at Boston, 7/23 ¹ /02
Opponent Most Total Bases, Game	37	at Toronto 6/24/04
Tiost lotal bases, Gaine	36	at Kansas City, 8/10/02
	•	at Seattle, 5/30/99
Most Total Bases, Game, Opponent	45	at Boston, 7/23¹/02
Most Singles, Game	17	at Toronto 6/24/04
Most Singles, Game, Opponent	16	at Oakland, 7/8/03 Philadelphia, 7/19/99 at Tampa Bay
Most Doubles, Game	8	vs. New York (AL) 7/19/04
Most Doubles, Game, Opponent	7	4 times, latest
Most Triples, Game	3	vs. Baltimore, 9/2/04 at San Diego, 6/16/04
Most Triples, Game, Opponent	3	New York (AL), 4/5/03 at
M . II . B . G	,	Tampa Bay
Most Home Runs, Game Most Home Runs, Game,	6 7	at Kansas City, 8/10/02 at Boston, 7/23 ¹ /02
Opponent	,	at Boston, 7723 702
Most Home Runs, Game,	8	Tampa Bay (I) at
Both Clubs		Boston (7), 7/23 ¹ /02
		Kansas City (4) at
		Tampa Bay (4), 5/5/99
		Minnesota (4) at
		Tampa Bay (4), 4/13/98
Most Home Runs, Home Game	5	(14 inn.) vs. Anaheim, 4/22/00 (10 inn.)
Most Home Runs, Home Game,	6	Anaheim, 4/21/00
Opponent	·	Seattle, 4/24/99
		Seattle, 5/31/98
Most Home Runs, Inning	3	at Boston, 8/9/04
		(Martinez-Hall-Lugo)
		vs. Texas, 7/20/03
		(Huff-Baldelli-Martin) at Baltimore, 8/19/02
		(Grieve-Gomez-Cox)
Most Home Runs, Inning,	4	Boston 7/23 ¹ /02 at Boston
Opponent		Oakland, 8/1/99 at Oakland
Most Consecutive Home Runs	2	25 times, latest 8/29/04 at
M . C	,	Oakland (Huff-Cruz)
Most Consecutive Home Runs, Opponent	3	Colorado, 6/22/02 (Butler-Walker-Helton)
Орропенс		Anaheim, 7/26/01 at Anaheim
		(Glaus-Erstad-Anderson)
		Texas, 5/19/99 at Texas
		(Rodriguez-Palmeiro-Zeile)
Most Consecutive Home Runs,	2*	vs.Toronto, 6/15/98
Leading off Game		(Quinton McCracken and
Most Consecutive Games With a	10	Wade Boggs) 9/18/00 thru 9/28/00
Home Run	9	6/19/00 thru 6/29/00
Most Consecutive Games	7	6/30/98 thru 7/9/98
Without a Home Run		

^{*} Ties American League Record

HittingStreaks I 0 or More Games (46)

18 QuintonMcCraclen,

Aug 18-Sep 9, '98 17 Aubrey Huff, Aug 23-Sep 9, '02

16 Aaron Ledesma,

Sep 15, '98-May 14, '99

15 Aubrey Huff May 22-June 8 '04

14 Fred McGriff Apr 28-May 13, '00

13 Carl Crawford, July 7-22, '04

Carl Crawford, July 21 Sep 12 '07

Carl Crawford, Aug 31-Sep 13, '03 Aubrey Huff, Aug 21-Sep 4, '03 Rocco Baldelli, Mar 31-Apr 16, '03 RandyWinn, June 5-19, '02 John Flaherty Aug 7-Aug 27, '99 Dave Martinez, May 26-June 9, '99 Wade Boggs, June 5-20, '98 12 Travis Lee, Sep 2-13, '03

Steve Cox, June 20-July 4, '02 RandyWinn, Apr 12-26, '02 John Flaherty, May 11-June 1, '02 Tony Graffanino Sep 19, '99-Apr 9, '00

MiguelCairo, Aug 20-Sep 2, '99 John Flaherty, Aug 27-Sep 14, '98 RandyWinn, Aug 26-Sep 6, '98

II DamianRolls, July 26-Aug 6, '03 MarlonAnderson, Apr 13-25, '03 JasonTyner, June 29-July 12, '01 Russ Johnson Apr 17-28, '01

RandyWinn,July 22-Aug 4, '98 Wade Boggs,June 5-20, '98 Wade Boggs,June 5-20, '98 10 Aubrey Huff,Aug 7-17, '04 Toby Hall,May 27-June 9, '04 Rocco Baldelli,May 9-29, '04 Rocco Baldelli July 2-2-, 04 Carl Crawford, Aug 10-20, '03 Rocco Baldelli July 23-Aug 1, '03 Rocco Baldelli Apri 18-27, '03 Carl Crawford, Mar 31-Apr 10, '03 Brent Abernath, June 20-30, '02 Steve Cox, Apr 10-24, '02 JasonTyner, Aug 25-Sep 5, '01
Ben Grieve, Aug 10-19, '01
JasonTyner, July 25-Aug 5, '01
Greg Yaughn, june 5-15, '01
Greg Yaughn, june 5-15, '01
RandyWinn, June 22-July 7, '01
Fred McGrifff May 4-16, '01
Fred McGrifff May 4-16, '01
Fred Guillen Aur 4-13, '00 Jose Guillen, Aug 4-13, '00 Jose Canseco May 15-26, '99 Paul Sorrento May 1-14, '99

Most HRs By Position

(WI	illeplayingthatpo	SITIO	noniy
C	John Flaherty	14 (1999
IB	Fred McGriff	29	1999
2B	Miguel Cairo	5 (1998
	Brent Abernathy		2001
	Marlon Anderson		2003
3B	Aubrey Huff		2004
SS	Julio Lugo	15 (2003
LF	Greg Vaughn		2000
CF	Gerald Williams		2000
RF	Aubrey Huff		2003
DH	Jose Canseco	32 ((1999)

MostRBI By Position (whileplaying that positiononly)

С	John Flaherty	71	(1999)
ΙB	Fred McGriff	98	(2000)
2B	Marlon Anderson	58	(2003)
3B	Aubrey Huff	60	(2004)
SS	Julio Lugo	69	(2004)
LF	Greg Vaughn	45	(2001)
CF	Gerald Williams	83	(2000)
RF	Aubrey Huff	78	(2003)
	lose Ćruz, Jr.	78	(2004)
DH	Jose Canseco	91	(1999)



Most Stolen Bases, Game	6	vs. Baltimore, 8/13/03 (10 inn)
Most Stolen Bases, Game Opponent	5	Kansas City vs. Tampa Bay, 4/26/00
		New York Mets at Tampa Bay, 7/16/99
Most Consecutive Stolen Bases	17	5/1-5/20/04
Most Walks Received, Game	П	at Baltimore, 7/7/04
		at Toronto, 6/24/04
		vs. New York (AL), 6/30/00
Most Walks Received	18	Tampa Bay (8) at Philadelphia (10), 6/5/00 (12 inn.)
Game, Both Clubs	17	Baltimore (8) at Tampa Bay (9), 5/10/01
		New York (9) at Tampa Bay (8), 10/1/99
Most Consecutive Batters Reached	10	vs. Oakland, 5/31/02
Most Walks, Received,	5	at Seattle, 5/30/99 (4th inning)
Inning		at Baltimore, 5/17/98 (8th inning)
Most Strikeouts, Game	17	at Boston, 4/8/01
(By Tampa Bay Hitters)		at Boston 5/6/00
Most Strikeouts, Home Game	15	vs. Boston, 4/19/01
(By Tampa Bay Hitters)		
Most Strikeouts, Game, Both	28	Tampa Bay (17) at Boston (11), 5/6/00
Clubs, Batters	25	Oakland (17) at Tampa Bay (8), 9/12/99
Most Left on Base, Game	21	vs. Boston, 4/1/03 (16 inn.)
	18	vs. Oakland, 5/30/02 (13 inn.)
	16	vs. Baltimore, 7/29/02 (9 inn)
		vs. New York (AL), 6/30/00 (9 inn.)
Most Left on Base, Game, Opponent	: 15	New York (AL), 6/24/03 at New York (9 inn.)
		New York (NL), 6/9/98 at New York (11 inn.)
Fewest Left On Base, Game	ı	at Toronto, 4/15/99
		at Boston, 4/27/02
Most Left on Base,	34	Boston (13) at
Game, Both Clubs		Tampa Bay (21), 4/1/03 (16 inn.)
	26	Tampa Bay (13) at Boston (13), 9/17/03 (9 inn.)
		Florida (12) at Tampa Bay (14), 6/22/98 (14 inn.)

Rays' Best Series				
Best2-GameSeries (MostHits) Quinton McCracken at Seattle, Sep 8-9, 1998 Miguel Cairo at Boston, June 30-July 1, 1999	AB 9 12	R 	H 6 6	RBI 2 3
Best3-GameSeries (MostHits) Aubrey Huff vs. New York (AL) May 28-30, 2004 Brent Abernathy vs. Baltimore, May 10-12, 2002 Quinton McCracken vs. Detroit, March 31-Apr, 1998 Jason Tyner vs Florida, July 6-8, 2001 Randy Winn at Seattle, Sep 3-5, 2001	13 13 15 14	5 3 5 5 2	8 8 8 8	6 3 2 0 2
Best4-GameSeries (MostHits) Bobby Smith at Kansas City, Aug 13-16, 1998 Carl Crawford vs. Baltimore, July 29-August 1, 2002 Chris Gomez vs. Baltimore, July 29-August 1, 2002 Marlon Anderson at New York (AL) Sept 12-14, 2003 Opponents Best Series	18 17 17 16	5 0 2 5	9 9 9 9	4 3 2 1
Best2-GameSeries (MostHits) Mark Kotsay, Florida at Tampa Bay, June 22-23, 1998	10	I	8	4
OpponentsBest 3-GameSeries (MostHits) Ivan Rodriguez, at Texas, May 15-17, 2000 Bernie Williams, New York at Tampa Bay, June 22-24, 1999	13 16	3 6	10 10	9 2
OpponentsBest4-GameSeries (Most Hits) Chuck Knoblauch, at New York, Sep 24-27, 1999 Doug Mientkiewicz, at Minnesota, Sep 3-6, 1999 Trot Nixon at Boston, July 23-25, 2002 Cliff Floyd, Boston at Tampa Bay, September 9-12, 2002	18 15 14 18	3 1 6 6	9 9 9 9	2 1 6 3

Most Double Plays, Tampa Bay Hitt		at New York (AL), 6/17/03	Ravs	Mo	onthly
Most Grounded Into Double Plays	6*	at New York (AL), 6/17/03			- Batting
Most Sacrifice Bunts, Game	4	at Toronto, 7/21/02			
Most Sacrifice Flies, Game	2	Many times	Hits		
Most Hit Batters, Game	4	vs. Anaheim, 5/22/99	April May	39 36	Rocco Baldelli, 2003 Fred McGriff, 1999
	•	at Toronto, 6/6/01	June	42	Randy Winn, 2002
Most Times Batted Around, Game	2	vs. Boston, 10/1/01	July	38	Fred McGriff, 1999
		(3rd and 8th inn.)	August Sept.	44 36	Aubrey Huff, 2002 Carl Crawford,
		at New York (NL), 6/4/00	эерг.	30	2003
		(6th and 8th inn.)	RBI		
		vs. Toronto, 6/25/99		24	Ed MaC:# 1000
		(4th and 7th inn.)	April May	26	Fred McGriff, 1998 Fred McGriff, 1999
		vs. Baltimore, 8/9/99	June	27	Greg Vaughn, 2001
		(2nd and 5th inn.)	July	27	Gerald Williams, 2000
		vs. Detroit, 4/1/98	August	27	Aubrey Huff, 2003
		(4th and 8th inn.)	Sept.		Aubrey Huff, 2003
Most Plate Appearances, Inning	17	vs. Seattle, 5/28/00 (8th inn.)	Hama	. D	
	14	at Seattle, 5/30/99 (4th inn.)	Home		
Team Pitching R	ec	ords.Game	April	10	Jose Canseco, 1999
Most Walks Issued, Game	12	at Baltimore, 6/4/04	May	10	Aubrey Huff, 2003
1 103t Traiks Issued, Gaine	12	at Cleveland, 5/15/04	June	9	Jose Canseco, 1999
		vs. New York (AL), 6/25/03	July	8	Aubrey Huff, 2004
Most Walks Issued, Inning	5	at Minnesota, 6/1/04	, ,		Gerald Williams,
1 103t TTAIKS 133ded, Illilling	,	vs. New York (AL), 8/8/01	August	8	2000 Aubrey Huff, 2002
		at New York (NL), 6/10/98	Sept.	8	Aubrey Huff, 2003
Most Consecutive Walks Issued	4	vs. Seattle, 5/26/00	Battir	ngAv	erage
Most Strikeouts, Game	17	vs. Oakland, 9/12/99			ns,Min 50 ABs)
	15	vs. Boston, 5/20/04	Fred M	cGrif	f .422 (38-99),
		at Philadelphia, 6/5/00			July 1999
	14	vs. Oakland, 9/1/01	Aubrey	Huff	.385 (37-96)
		vs. Baltimore, 8/4/00			Aug. 2004
		vs. Minnesota, 9/6/99	Fred M	cGrif	f .382 (29-76),
Fewest Strikeouts, Game	0	4 times, latest	Erod M	cCrif	June 2001
		vs. Baltimore, 4/9/04	riedin	CGIII	f .370 (34-92), May 2001
Most Hit Batters	4	at Chicago (NL), 6/3/03	Rocco	Balde	lli .368 (39-106),
		vs.Texas, 7/19/03			April 2003
		vs. Baltimore, 5/10/01	Tony G	raffar	nino .368 (21-57),
		vs. Anaheim, 4/24/98			Sep 1999
Fewest Hits Allowed	- 1	vs. Pittsburgh, 6/13/03	Randy \	Vinn	.365 (27-74),
		at Detroit, 5/2/03			July 1998
		at Detroit, 8/18/99	Fred M	cGrif	f .364 (36-99), May 1999
		vs. Baltimore, 4/22/99	Randy\	∧/inn	
Most Pitchers Used, Game	8	at New York (AL), 9/27/98	Italiuy v	/ ¥ II II I	.360 (36-100), July 2002
	7	vs. Baltimore, 8/4/00	Aubrey	Huff	.359 (42-117),
		vs. New York (AL), 10/3/99	,,		Aug 2003
		vs. New York (NL), 7/15/99 (10	Randy \	Vinn	.359 (42-117),
		inn.)			June 2002
M Production		vs. Minnesota, 4/13/98 (14 inn.)	Herber	t Per	ry .358 (19-53),
Most Pitchers Used, Game,	13	vs. Baltimore, 8/4/00 (15 inn.)	A., b	. ப. "	May 1999
Both Clubs	10	vs. Minnesota, 4/13/98 (14 inn.)	Aubrey	mutt	.355 (44-124) Aug 2002
Mark Disabas Carra	12	at New York (AL), 9/27/98	Dave M	1artin	ez .355 (33-93),
Most Pitches, Game	234	vs. New York (AL), 8/8/01	Jarol	ar ull	May 1999
Most Consecutive Scoreless Inning	5 22	5/19/02-5/22/02	Fred M	cGrif	f .354 (34-96),
					Sep 1998
			Bon Gr	iovo	351 (26 74)

^{*}Ties American League Record



Ben Grieve .351 (26-74), Sep 2001

IndividuaBattingRecords, Game

Julio Lugo at Baltimore 6/4/04 Most Runs, Game 5 Most Runs Game, Opponent Shannon Stewart, Toronto, 6/25/02 at Tampa Bay Most Hits, Game Julio Lugo at Toronto, 6/24/04 Most Hits, Game, Opponent Jacques Jones, Minnesota, 5/6/03 at Tampa Bay Alfonso Soriano, New York (AL), 9/17/02 at Tampa Bay Darin Erstad, Anaheim, 8/27/02 at Anaheim Frank Catalanotto, Texas, 5/17/00 at Texas Mark Kotsay, Florida, 6/22/98 at Tampa Bay 13 times, latest by Toby Hall at Baltimore 7/7/04 Most Hits, Inning Most Doubles, Game Julio Lugo at Kansas City, 9/11/04 Jose Cruz Jr vs. Cleveland, 5/21/04 Randy Winn vs. San Diego, 6/9/02 Fred McGriff vs. Detroit, 5/19/01 Gerald Williams at New York Mets, 6/4/00 Terrell Lowery vs. Cleveland, 8/8/99 Most Triples, Game Carl Crawford, 4 times, latest vs. Baltimore 7/15/04 Jose Guillen at Philadelphia, 6/7/00 Dave Martinez at Anaheim, 5/16/99 Randy Winn, at Kansas City, 8/14/98 Most Home Runs, Game 2 37 times, latest by Aubrey Huff, vs Baltimore 8/31/04 (Also accomplished by Fred McGriff-7, Greg Vaughn-7, Aubrey Huff-4, Mike Kelly-3, Jose Canseco-2, John Flaherty-2, Jared Sandberg-2, Geoff Blum-1, Steve Cox-1, Ben Grieve-1, Julio Lugo-1, Tino Martinez-1, Quinton McCracken-I, Adam Piatt-I, Herbert Perry-I and Damian Rolls-I). Most Home Runs, Inning Jared Sandberg vs. Los Angeles, 6/11/02 Most Home Runs, Game, Opponent Carlos Delgado, at Toronto, 9/25/03 Nomar Garciaparra at Boston, 7/231/02 Carlos Delgado, Toronto at Tampa Bay, 4/4/01. Most Extra Base Hits, Game Jose Cruz Jr. vs. Cleveland, 5/21/04 Randy Winn vs. San Diego, 6/9/02 Most Extra Base Hits, Game, 4 Carlos Delgado, at Toronto, 9/25/03

Opponent	Home W - L	Road W-L	Total W - L	Pct.	Opponent	Home W - L	Road W-L	Total W - L	Pct
Arizona	0-0	3 - 0	3 - 0	1.000	Anaheim	12 - 23	11 - 23	23 - 46	.333
Philadelphia	4-2	4 - 2	8-4	.667	Chicago (NL)	0 - 0	I - 2	I - 2	.333
San Diego	I - 2	3 - 0	4-2	.667	Los Angeles	1-2	0 - 0	I - 2	.333
Detroit	14-13	15 - 11*	29 - 24	.547	Pittsburgh	1-2	0 - 0	I - 2	.333
San Francisco	2 - I	I - 2	3 - 3	.500	Cleveland	10 - 16	7 - 21	17 - 37	.315
Colorado	3 - 0	0 - 3	3 - 3	.500	New York (AL)	20 - 36+	11 - 44	31 - 80	.279
Baltimore	30 - 27	26 - 30	56 - 57	.496	Atlanta	2-7	2 - 4	4-11	.267
Kansas City	15 - 16	14 - 14	29 - 30	.492	Oakland	11-22	6 - 27	17 - 49	.258
Minnesota	15 - 13	13 - 19	28 - 32	.467	Cincinnati	0 - 3	0 - 0	0 - 3	.000
Toronto	31-24	21 - 36	52 - 60	.464	Houston	0-0	0 - 3	0 - 3	.000
Chicago (AL)	13 - 16	11 - 17	24 - 33	.421	Houston	0-0	0 - 3	0 - 3	.000
Montreal	3 - 3	2 - 4	5 - 7	.417		246 210	205 241	451-680	.399
New York (N	L) 3-3	2 - 4	5 - 7	.417	* At Detroit (C				
Seattle	12-22	16 - 19**	28 - 41	.406	** At Seattle (SA				3)
Florida	9-8	6 - 14	15 - 22	.405	+Includes I-I at				
Texas	14-21	12 - 24	26 - 45	.366					
Boston	20 - 37	18 - 38	38 - 75	.336					

Carl Everett, Boston, 8/29/00 at Tampa Bay

Opponent

Most Total Bases, Game	10	Jose Cruz Jr. vs. Cleveland 5/21/04 Damian Rolls, vs. New York (AL), 6/23/03	Rec	ords	nthly - Pitching
		Randy Winn vs. San Diego, 6/9/02	Innin		
		Steve Cox at New York (AL), 5/15/02	April May	42.0	Albie Lopez, 2001 Paul Wilson,
		Greg Vaughn (twice) at Anaheim, 4/28/00 and at Baltimore, 4/15/01	June	47.I	Joe Kennedy, 2002
		Jose Canseco at Chicago, 6/14/99 Dave Martinez at Anaheim, 5/16/99	July	42.1	Tanyon Sturtze, 2002
Most Total Bases, Game, Opponent	16	Carlos Delgado, at Toronto, 9/25/03	Aug	45.2	Albie Lopez, 2000
Most Runs Batted In, Game	6	Paul Sorrento at Cleveland, 5/3/98	Sept.	39.1	Victor Zambrano,
Most Runs Batted In, Game,	8	Nomar Garciaparra at			2003
Opponent		Boston, 7/23 ¹ /02	Wins		
Most Stolen Bases, Game	3	Carl Crawford (twice),	Mar/Ap	or 3-2	Victor Zambrano, 2004
		at Chicago (AL) 4/24/04 and vs. Baltimore, 8/13/03		3-1	Lance Carter, 2003
		Brent Abernathy vs, Boston, 7/18/02		3-2	Ryan Rupe, 2002
Most Consecutive Successful Stolen	19	Carl Crawford, 7/10/03		3-2	Albie Lopez, 2001
Base Attempts		to 8/19/03		3-2	Rolando Arrojo,
Most Stolen Bases, Game, Opponent	: 3	3 times, latest Mark McLemore,	May	4-0	1998 Rolando Arrojo,
		Seattle, 5/19/00 at Seattle also	June	4-I	1998 Victor Zambrano,
		Johnny Damon (KC) and Rickey Henderson (NYM)	July		2003 Albie Lopez,
Most Walks, Game	4	Geoff Blum at Oakland, 8/29/04	• •		2000
		Russ Johnson vs. New York (AL), 6/30/00	Augus		Wilson Alvarez, 1999
		Fred McGriff vs. Florida, 6/9/00	Sep/Oc	4-0 t 3-2	Jim Mecir, 1998 Victor Zambrano,
		Greg Vaughn, at New York (NL) 6/3/00		3-2	2003 Victor Zambrano,
		Jose Canseco, at Boston, 6/30/99		3-I	2002 Cory Lidle, 2000
Most Strikeouts, Game	4	15 times, latest by Damian Rolls at		3-2	Rolando Arrojo, 1999
		Cleveland, 8/16/03. Also Jose	<u></u>		D
		Canseco-4, Bobby Smith-2, Jose		ned erage	
		Guillen-I, Dave Martinez-I, Fred			s hs,Min 25 inn)
		McGriff-I, RandyWinn-I, Greg	i · · · ·	6	1.43
		Vaughn-I, Jared Sandberg-I, Julio			ana 1.43 6),Aug 1998
		Lugo-1, Rocco Baldelli-1, Jose Cruz Jr-1, Carl Crawford-1.			ders 1.72
Most Grounded Into Double Plays	3	Javier Valentin, at New York (AL)			6), July 1998
Most Grounded Into Double Plays, Game	3	6/17/03			azelton 2.05
Most Sacrifice Flies, Game	2	Jose Cruz Jr (twice)	(IP-26	. I, ER-	6),June 2004
1 103t Sacrifice Files, Game	_	at Kansas City, 9/11/04 and			valez 2.12 ,Aug 1999
		at Boston, 8/10/04	Tany	on Sti	urtze 2.12
		Tino Martinez at New York (AL) 7/10/04			7),Aug 2000 rrojo 2.21
		Toby Hall at Baltimore, 7/7/04			9), Aug 1999
		Aubrey Huff at Cleveland, 8/17/03 Chris Gomez at Texas, 7/28/01			mbrano2.36
		John Flaherty vs. Seattle, 4/23/99	Rola	ndoA	rrojo 2.38
		Quinton McCracken at Texas,			12), May 1998
		7/18/98			hsel 2.52 10, June 2000

MarkHendrickson2.56 (IP-31.2, ER-9),June 2004

RaysWinning	
Homestands	
(2 or more teams)	

- 5-I June 8-13, 2004 (SF, Col)
- 5-1 June 8-14, 2001 (NYM, Phil)
- 5-1 Sep 26-Oct 1, 2000 (NYY, Bos)
- July 21-27, 1998 (Sea, Oak)
- 8-3 Sep 27-Oct 7. 2001
- (Tor, Bos, NYY) 5-2 Aug 7-13, 2001 (NYY, Min)
- 7-3 Aug 4-13, 2003 (Tor, KC, Bal)
- 6-3 June 9-18, 2000 (Fla, Ana, Tex)
- 4-2 April 22-27, 2003 (Tor, Bal)
- 4-2 Sep 17-22, 2002 (NYY, Tor)
- 4-2 June 25-30, 2002 (Tor, Fla)
- 4-2 Apr 20-25, 1999 (Bal, Sea)
- 4-2 March 31-Apr 5, 1998 (Det, Chi)
- 8-5 July 27-Aug 8, 2004 (KC, Tor)
- 6-4 Sep 11-20, 1998 (Tex, Ana, Tor, NYY)
- 3-2 April 6-11, 2004 (NYY, Bal)
- 4-3 Sep 24-30, 2004 (Tor, Bos, Det)
- 4-3 June 25-July 1, 2004 (Fla, Tor)
- 6-5 May 18-29, 2004 (Bos, Cle, Min, NYY)
- 7-6 Aug I-13, 2000 (Cle, Bal, Minn, Chi)
- 4-3 Apr 30-May 6, 1999 (Det, KC)
- 5-4 June 15-23, 1998 (Tor, Bos, Fla)

RaysWinning RoadTrips (2 or more teams)

- 8-1 June 15-24, 2004 (at SD, Ariz, Tor)
- 5-2 Aug 12-18, 1999 (at KC, Det)
- 4-2 May 31-June 6, 2004
- (at Minn, Bal) 4-2 Aug 27-Sep 1, 2002
- (Tex, Ana) 4-2 May 14-19, 1998
- (at Ana, Tex) 7-5 July 19-20, 2000 (at Tor, NYY, Det, KC)
- 7-5 May 15-26, 1998 (at Bal, Tor, Oak, Sea)
- 3-2 June 30-July 4, 1999 (at Bos, Tor)
- 4-3 Apr 16-23, 1998 (at Ana, Tex)
- 6-5 July 23-Aug 3, 2003 (Bos, Chi, Tor, KC)

Most Sacrifice Bunts, Game

Most Times Hit By Pitch, Game

and vs. Oakland, 7/16/02 lason Tyner vs. Detroit, 4/2/01

2 Jason Conti at Toronto, 7/21/02 Brent Abernathy (twice) vs. New York (AL), 5/7/02

> Gerald Williams at Anaheim. 4/28/00

Brent Abernathy vs. Boston, 7/18/02

Gerald Williams at Toronto, 6/6/01

Randy Winn at Toronto, 6/6/01 Toby Hall vs. Boston, 10/2/01 Bubba Trammell vs. Toronto. 6/27/00

Jose Guillen at Texas, 9/19/99 Herbert Perry, vs. Philadelphia, 7/20/99

Most At-Bats, Game Rocco Baldelli, vs. Boston

Longest Hitting Streak 18 Ouinton McCracken, 8/18/98

Most Consecutive Times Reached Base Safely

Most Consecutive Hits Most Consecutive Extra Base Hits

Most Consecutive At-Bats Without a Hit Most Consecutive Games, 2+ Hits

Most Consecutive Games With a Home Run Most Consecutive Games

With An RBI Most Consecutive Games Reached Base Safely Most Hits, Homestand

Most Hits, Road Trip

4/1/03 (16 inn)

thru 9/9/98 Aubrey Huff, 9/22/04-9/24/04

Wade Boggs, 8/11/98 - 8/13/98 Aubrey Huff, 9/22/04-9/24/04

5 Jose Cruz, 5/20.04-5/22/04 (2B-3, HR-2)

37 Jose Cruz, 4/16/04-5/1/04

Carl Crawford, 6/19/04-6/26/04 lose Canseco, 5/15/99-5/19/99

Rocco Baldelli, 9/9/04-9/17/04

Aubrey Huff 9/22-24/04 Ben Grieve, 4/18/01-5/30/01

20 Aubrey Huff, 5/18/04-5/30/04 (12 Games)

Jason Tyner, 7/24/01-8/6/01 (13 games) Gerald Williams, 8/14/00-8/27/00 (13 games) Jose Canseco, 7/7/99-7/21/99

Individua Pitching Records, Game

Most Strikeouts, Game

12 Dan Wheeler vs. Oakland, 9/12/99

(13 games)

- Steve Trachsel at Boston. 5/6/00 Wilson Alvarez vs. Toronto, 6/25/99
- 10 Victor Zambrano at Boston, 4/291/04

Joe Kennedy vs. New York (AL),

Tony Saunders vs. Boston, 6/19/98



Most Strikeouts, Game	17	Pedro Martinez, at Boston,
Opponent		5/6/00
	16	Pedro Martinez, at Boston, 4/8/01
Most Strikeouts, Game, Reliever	8	Jorge Sosa at Cleveland, 8/17/03
Most Consecutive Strikeouts, Gam	e 5	Scott Kazmir at Boston, 9/14/04
		Travis Harper vs. Toronto, 6/27/02
		Ryan Rupe vs. Toronto, 7/5/01
		Esteban Yan at Detroit, 7/26/00
Most Innings Pitched, Game	9	Many times, last-Rob Bell at Detroit, 10/1/04
Most Innings Pitched, Game, Relieve	r 7.0	Rob Bell at Arizona, 6/19/04
0 / /		Carlos Reyes vs. Chicago (AL), 7/6/03
Most Runs Allowed, Game	- 11	Ryan Rupe at New York Yankees, 8/16/01
		Julio Santana at Toronto, 4/15/99
Most Earned Runs Allowed, Game	Ш	Julio Santana at Toronto, 4/15/99
Most Hits Allowed, Game	14	Jeremi Gonzalez at Baltimore, 7/52/04
		Tanyon Sturtze vs. Boston, 9/9/02
Most Walks Allowed, Game	9	Victor Zambrano vs. Boston, 5/20/04
Most Walks Allowed, Inning	5	Rick White at New York Mets, 6/10/98
Most Consecutive Walks Issued	3	Many Times
Most Wild Pitches, Game	4	Victor Zambrano vs. Pittsburgh, 6/13/03
Most Home Runs, Allowed, Game	5	Albie Lopez at Oakland, 9/9/00
		Rolando Arrojo vs. Seattle, 4/24/99
Most Home Runs Allowed, Inning	3	Jesus Colome vs. New York (AL), 4/4/03
	•	Doug Creek vs. Toronto, 6/25/02
		Wilson Alvarez at Colorado, 6/22/02 (consecutive)
		Roberto Hernandez vs. Anaheim, 4/21/00
		Ryan Rupe at Anaheim, 7/26/01 (consecutive)
		Bobby Witt at Texas, 5/19/99 (consecutive)
		Rolando Arrojo vs. Seattle, 4/24/99
Most Hit Batters, Game	4*	Victor Zambrano vs. Texas. 7/19/03
Longest Winning Streak	6	Victor Zambrano, 5/25/04-7/3/04
Longest Losing Streak	ΙĬ	Jeremi Gonzalez 8/24/03-current
Most Consecutive Scoreless	18	Rolando Arrojo, 4/25/98 - 5/11/98
Innings	17.1	Al Levine, 4/27/03-6/1/03
IIIIIIIgs	17.1	Paul Wilson, 7/4/01-7/31/01
Most Consequtive Hitless Innings	7.2	Dewon Brazelton vs. Florida, 6/25/04
Most Consecutive Hitless Innings, Start of Game	1.2	· · · · · · · · · · · · · · · · · · ·
Start of Game	6.0	Tony Saunders vs. Baltimore, 4/22/99
	6.0	Jim Parque vs. Detroit, 5/9/03
		Rob Bell at Toronto, 9/22/03
Mark Carraction History Institute	0.0	Ryan Rupe vs. Anaheim, 5/23/99
Most Consecutive Hitless Innings	9.0	Derek Lowe at Boston, 4/27/02
Start of Game, Opponent	8.0	Tim Wakefield, Boston, 6/19/01 at Tampa Bay
M . C		Pedro Martinez, Boston, 8/29/00 at Tampa Bay
Most Consecutive Batters Retired	16	Esteban Yan at Detroit, 7/26/00
*Ties Modern Major League Record		

Team Batting- Season

Most Runs	772	1999
Most Hits	1531	1999
Highest Batting Average	.274	1999
Most Doubles	311	2001
Most Triples	46	2004
Most Home Runs	162	2000
Most Grand Slams	6	2000
Most Stolen Bases	142	2003
Most Total Bases	2296	1999
Highest Slugging Pct.	.411	1999



Highest On Base Pct.	.343	1999
Most Sacrifice Bunts	53	1998
Most Sacrifice Flies	56	2004
Most Walks	559	2000
Most Intentional Walks	46	2003
Most Strikeouts	1116	2001
Most Grounded Into DPs	157	1999
Most Pinch Hits	31	1998
Most Dinch Lit Llama Duna	2	1000 2

Most Pinch Hit Home Runs 3 1998, 2000 & 2003

Most Times Batted Around, Season 20 1999 Highest Batting Average, One Month .294 May, 1999

Most Home Runs, One Month 32 August 2002 and August 2003

Most Home Runs Vs. One Club 22 vs. Baltimore, 2002

Team Pitching- Season

Most Complete Games	12	2002
Most Shutouts	7	1998 and 2003
Lowest Earned Run Average	4.35	1998
Most Saves	45	1999
Fewest Hits Allowed	1425	1998
Fewest Runs Allowed	75 I	1998
Fewest Earned Runs Allowed	698	1998
Fewest Unearned Runs Allowed	53	1998
Most Home Runs Allowed	215	2002
Most Hit Batters	95*	2003
Fewest Walks	566	2000
Most Strikeouts	1055	1999
Lowest Opponent Batting Avg	.261	1998
Lowest ERA, One Month	3.76	June, 2000

IndividuaSeasonRecords - Batting

marriaga Cast	71111	Cecias Batting
Most Games	162	Aubrey Huff, 2003
Most Consecutive Games Played	398	Aubrey Huff, 5/28/02 - 8/21/04
Most Hits	198	Aubrey Huff, 2003
Most Infield Hits	39	Carl Ćrawford, 2003
Most Hits, Month	44	Aubrey Huff, August 2002
Most Pinch Hits	7	Steve Cox, 2000
Highest Batting Average (Minimum 502 plate apps)	.311	Aubrey Huff, 2003
Highest Slugging Average	.563	Jose Canseco, 1999
Highest On Base Pct.	.405	
Most Doubles	47	Aubrey Huff, 2003
Most Triples	19	Carl Crawford, 2004
Most RBI	107	Aubrey Huff, 2003
Most Total Bases	353	Aubrey Huff, 2003
Most Extra Base Hits	84	Aubrey Huff, 2003
Most Sacrifice Bunts	12	Felix Martinez, 2000
Most Sacrifice Flies	10	John Flaherty, 1999
Most Walks	101	Fred McGriff, 2000
Most Intentional Walks	17	Aubrey Huff, 2003
Most Hit By Pitches	13	Jose Guillen, 2000
Most Strikeouts	159	Ben Grieve, 2001
Most Stolen Bases	59	Carl Crawford, 2004
Most Home Runs	34	Jose Canseco, 1999 and Aubrey Huff, 2
Most Home Runs, Switch-hitter	21	Jose Cruz Jr., 2004
Most Home Runs, Home	18	Fred McGriff, 1999
Most Home Runs, Road	22	Jose Canseco, 1999

Most Grand Slams 2 Fred McGriff, 2000 Paul Sorrento, 1998

Most Pinch Hit Home Runs Bubba Trammell, 2000

Most Home Runs, Month 10 Jose Canseco, April 1999 and Aubrey Huff, May 2003

Most Multi-Homer Games 3 Fred McGriff & Greg Vaughn, 2000

Mike Kelly, 1998

Most Home Runs Vs. One Club Aubrey Huff vs. Toronto, 2003

Most Home Runs by Opponent Carlos Delgado, Toronto, 2002 and 2003

Manny Ramirez, Boston, 2002

Most Home Runs Leading Off Game 4 Carl Crawford, 2004

> Gerald Williams, 2000 Randy Winn, 2002

Most Grounded Into Double Plays 19

Aubrey Huff, 2003 Fewest Grounded Into Double Carl Crawford, 2004

Plays (Minimum 502 plate apps)

Individua Season Records - Pitching

Most Games Roberto Hernandez, 1999 Most Starts Tanyon Sturtze, 2002 Most Strikeouts 172 Tony Saunders, 1998 224.0 Tanyon Sturtze, 2002 Most Innings Most Relief Innings 105.2 Rick White, 1999 Lowest ERA (Minimum 162 IP) 3.56 Rolando Arrojo, 1998 Most Wins Rolando Arrojo, 1998 Most Relief Wins Lance Carter, 2003 Jim Mecir, 2000

Albie Lopez, 1998 lim Mecir, 1998

Most Wins vs. One Club Paul Wilson vs. Baltimore, 2002 Most Losses 18 Tanyon Sturtze, 2002 Most Saves Roberto Hernandez, 1999 Most Complete Games 5 Joe Kennedy, 2002 Most Shutouts 2 Rolando Arrojo, 1998 Bobby Witt, 1999

66 Most Games Finished Roberto Hernandez, 1999 Most Home Runs Allowed 33 Tanyon Sturtze, 2002 Most Walks Ш Tony Saunders, 1998 Most Hit Batters Victor Zambrano, 2003 Most Wild Pitches Victor Zambrano, 2003 15

Team and Individua Season, Game Fielding Records

Most Double Plays, Team 198 1999 Most Outfield Assists, Team 47 1998 1998 Fewest Errors, Team

Most Double Plays, Game vs. Texas, 5/2/00

at Detroit, 8/16/99 at Texas, 5/18/99

vs. New York (AL), 9/17/98 vs. San Francisco, 6/9/04, 10 innings

Fewest Assists, Game at Baltimore, 5/18/03

at Minnesota, 5/1/02

vs. Toronto, 5/12/00 Most Errors, Game vs. Toronto, 4/15/01

at Seattle, 9/5/01

at Boston, 8/14/00 at New York (AL), 5/16/02

*Ties Major League Record

Most Errors, Inning



Most Errors Game, Both Clubs Tampa Bay (3) at Oakland (4), 9/5/98 Most Consecutive Errorless Games 6/20/03-6/27/03 and 4/30/04-5/7/04 Most Consecutive Errorless Chances 344 6/20/03-6/27/03 11 8/29/04-9/11/04 Most Consecutive Games With

An Error

Most Passed Balls, Game

Most OF Assists, Individual, Season Most OF Assists, Individual, Inning

Most OF Assists, Game

6 times, latest 7/30/00 at Kansas City

18 Quinton McCracken, 1998

2 Rocco Baldelli at Boston 8/12/04

2 Rocco Baldelli vs. New York (AL), 9/12/03 and at Boston 8/12/04

Randy Winn vs. Boston, 6/20/01 Jose Guillen vs. Detroit, 4/27/01 Dave Martinez vs. Texas, 5/2/00 Rich Butler at Minnesota, 9/3/98

Quinton McCracken vs. Kansas City, 8/22/98 and vs. Minnesota, 4/13/98

Most Caught Stealing, Game 3 Toby Hall vs. Seattle, 7/13/02

John Flaherty vs. New York (NL), 7/16/99

Most Infield Assists. 10 Miguel Cairo vs. Minnesota, 8/7/00 9-inning Game Miguel Cairo vs. Detroit, 7/31/98 Most Errors, Game 3 Jason Smith at Toronto, 7/19/02

Kevin Stocker vs. Toronto, 5/12/02

RookieRecords, Game and Season Batting

Most Games, Season 156 Rocco Baldelli, 2003 Most At Bats, Season 637 Rocco Baldelli, 2003

Most Hits, Game 10 times, latest by Jorge Cantu, vs. Detroit 9/30²/04

Also by Brent Abernathy-3, Bobby Smith-2, Steve Cox-1, Damian

Rolls-I and Randy Winn-I.

184 Most Hits, Season Rocco Baldelli, 2003 Highest Batting Average .289 Rocco Baldelli, 2003

(Minimum 100 Games)

Longest Hitting Streak 13 Rocco Baldelli, 3/31/03-4/16/03

Most Home Runs, Game I By Several

Most Home Runs, Season 12 Bubba Trammell, 1998

Most RBI, Game 5 Antonio Perez, at Boston, 7/24/03 Rocco Baldelli, at Minnesota, 5/1/03 Bubba Trammell at Boston, 9/21/98

Most RBI, Season 78 Rocco Baldelli, 2003

Most Extra Base Hits, Game 3 Steve Cox at Cleveland, 9/4/00 Bobby Smith at Detroit, 8/29/98

Bobby Smith at Texas, 4/23/98

51 Rocco Baldelli, 2003 Most Extra Base Hits, Season Most Stolen Bases, Season 27 Rocco Baldelli, 2003 Most Walks, Season 46 Steve Cox, 2000

Pitching

Most Wins, Season 14 Rolando Arrojo, 1998

Most Strikeouts, Game 12 Dan Wheeler vs. Oakland, 9/12/99

152 Rolando Arrojo, 1998 Most Strikeouts, Season 202.0 Rolando Arrojo, 1998 Most Innings, Season 64 Esteban Yan, 1998 Most Games, Season Most Saves, Season 26 Lance Carter, 2003



NATIONAL BASEBALLHALL OF FAME AND MUSEUM



25 Main Street, Cooperstown, New York 13326

Phone: (607) 547-7200 Fax: (607) 547-2044 Public Relations(607) 547-0215

e-mailaddress: info@baseballhalloffame.org

Summer Hours: Memorial Day Weekend - Labor Day Weekend: 9 a.m. to 9 p.m.

Off-SeasorHours: 9 a.m. to 5 p.m.

Holiday Closings: Thanksgiving Day, Christmas Day, and New Year's Day.

DIRECTORY: Jane Forbes Clark (Chairman), Joe Morgan (Vice Chairman), Dale Petroskey (President), Bill Haase (Senior Vice President), Ted Spencer (Vice President, Chief Curator), Jeff Idelson (Vice President, Communications & Education), Jim Gates (Librarian), Brad Horn (Communications Director), Tim Wiles (Director of Research), Adam Jordan (Communications Associate).

HALLOF FAMEWEEKEND2004: July 29 - August I

Induction Ceremony: Sunday, July 31, 1:30 p.m. EDT, Clark Sports Center BBWAA Class of 2005: Wade Boggs and Ryne Sandberg 59th ANNUAL HALL OF FAME GAME

Boston Red Sox vs. Detroit Tigers, Monday, May 23 at 2 p.m. EDT, Doubleday Field WADE BOGGS ELECTED THE HALL OF FAME

Former Tampa Bay Devil Rays third baseman Wade Boggs was elected to the Baseball Hall of Fame by the Baseball Writers' Association of America on January 4, 2005. Boggs received 474 votes out of 516 ballots cast (91.9%) in his first year of eligibility. Boggs spent his final two seasons (1998-'99) in Tampa Bay and will be inducted into the Hall of Fame in Cooperstown on July 31, 2005. Artifacts from Boggs' career in the Museum's collection include:

- •Tampa Bay Devil Rays jersey, cap, spikes and batting gloves worn on August 7, 1999 to record 3,000th career hit, as well as game tickets and lineup cards (Boggs became the first player to hit a home run when achieving this
 - Bat used on March 31, 1998 for the first home run in Tampa Bay Devil Rays franchise history.
 - Batting gloves and bat from 200th hit of 1989 season and bat from the 1989 All-Star Game.
 - Bat from the 1988 season, sixth consecutive season of 200+ hits.
 - Bat used on October 4, 1985 to set new A.L. records of 187 singles and hit safely in 135 games.
 - Boston Red Sox jersey worn during the 1984 season; Boston cap and batting gloves from the 1987 season.

NOTABLE DEVIL RAYS ARTIFACTS AT THE HALL

- Ball hit by Rocco Baldelli during April 2003, to establish a major league record for hits (40) by a rookie in one
 month.
- Jersey worn by Fred McGriff when he hit his 400th career home run on June 2, 2000.
- Batting helmet worn by Jose Canseco when he hit his 400th career home run on April 14, 1999.
- Game ball signed by the starting lineup for first game played in franchise history on March 31, 1998.

HALL OF FAME ROADTRIP

Baseball As America, the Hall of Fame and Museum's first-ever national exhibit tour examining the relationship between baseball and American culture, continues with its fourth year in 2005. The exhibit opened in New York City in 2002 and will visit 10 world-class museums across the country through 2006.

In 2005, the tour will visit the Missouri Historical Society in St. Louis, MO, the Museum of Fine Arts in Houston, TX, and the Oakland Museum of California in Oakland, CA. The final tour stop will be at the Henry Ford Museum in Detroit, MI, in 2006. For complete details, please visit the tour Web site at, www.baseballasamerica.org. The national tour is sponsored by Ernst & Young.

A LOOK AHEADTO 2006

Ballots for the 2006 Hall of Fame/BBWAA election will be distributed in early December with results from the voting scheduled to be announced in early January 2006. A partial list of first-year candidates for election include:Will Clark, Alex Fernandez, Gary Gaetti, Dwight Gooden, Ozzie Guillen, Juan Guzman, Orel Hershiser, Jaime Navarro and Lance Johnson.

THE INSIDENEWS FROM COOPERSTOWN

- If you have an interest in receiving Around The Horn, the monthly media newsletter of the Hall of Fame, please send an e-mail to info@baseballhalloffame.org. Be sure to include your name, name of organization and e-mail address.
- If you would like to receive interesting stories and timely news items direct from the Hall of Fame and get
 the inside track on the latest happenings in Cooperstown, sign up for Inside Pitch. There's no cost to receive
 our weekly electronic newsletter in your e-mail box at home or work and it's easy to enroll: Just log on to
 www.baseballhalloffame.org.
- Media members are invited to visit the Digital News Room of the Baseball Hall of Fame and Museum for upto-the-minute news from Cooperstown, by visiting www.baseballhalloffame.org/news/index.htm.

RESEARCHASSISTANCE

The Hall of Fame is pleased to provide assistance in baseball research and members of the media are encouraged to utilize this valuable baseball resource when ever necessary, by calling the Public Relations department at (607) 547-0215, or the Library Reference desk at (607) 547-0330.

Rays Pinch-HitHome Runs						
Player	Date	Opponent	Pitcher			
Paul Sorrento	May 28, 1998	vs. Seattle	Steve Gajkowski			
Paul Sorrento	June 27, 1998	at Philadelphia	Curt Schilling			
Bubba Trammell	Sep 19, 1998	vs. Toronto	Carlos Almanzar			
Bubba Trammell	April 7, 2000	vs Cleveland	Bobby Witt			
Bubba Trammell	April 22, 2000	vs. Anaheim	Kent Mercker			
Bubba Trammell	June 4, 2000	at New York (NL)	Rich Rodriguez			
Randy Winn	April 14, 2001	at Baltimore ` ´	Ryan Kohlmeier			
Randy Winn (Grand Slam)	April 4, 2002	vs. Detroit	Justin Miller			
lason Conti	July 31, 2002	vs. Baltimore	Yorkis Perez			
Terry Shumpert	Már 31, 2003	vs. Boston	Alan Embree			
Al Martin	July 20, 2003	vs. Texas	Ryan Drese			
Marlon Anderson	Aug 30, 2003	at Oakland	Chad Bradford			
Robert Fick	April 9, 2004	vs. Baltimore	Jorge Julio			

Inside-the-Ark HRs:Devil Rays, Opponents

IIISIAC IIIC		27 II 1 1 1 1 2 7 9 P P	01101105
Player	Date	Opponent	Pitcher
Dave Martinez, TB	July 10, 1998	vs. New York (AL)	Hideki Irabu
Todd Walker, Minn	Sep 5, 1999	at Tampa Bay ` ´	Ryan Rupe
Randy Winn, TB	Oct 3, 1999	vs. New York (AL)	leff luden
Paul Konerko, CWS	April 11, 2000	at Tampa Bay ` ´	Éstéban Yan
Luis Alicea, TEX	June 23, 2000	at Texas	Cory Lidle
Chris Gomez, TB	August 28, 200 I	vs. Seattle	Ryań Franklin
Randy Winn, TB	May 8, 2002	vs. New York (AL)	Roger Clemens
Rey Sanchez, TB	lune 11, 2004	vs. Colorado `´	Shawn Chacon

Back-to-Backlome Runs: Devil Rays

Dutil to Dutilio			
Player	Date	Opponent	Pitcher
Paul Sorrento-Bobby Smith	5/3/98	at Cleveland	Charles Nagy
Quinton McCracken-Wade Boggs	6/15/98	vs. Toronto	Woody Williams
Dave Martinez-Jose Canseco	5/16/99	at Anaheim	Steve Sparks
Fred McGriff-John Flaherty	5/30/99	at Seattle	Ken Cloude
Jose Canseco-Fred McGriff	6/25/99	vs. Toronto	David Wells
Felix Martinez-Esteban Yan	6/4/00	at New York (NL)	Bobby Jones
Aubrey Huff-Bobby Smith	9/28/00	vs. New York (AL)	Roger Clemens
Greg Vaughn-Fred McGriff	4/15/01	at Baltimore	Sidney Ponson
Russ Johnson-Greg Vaughn	4/22/01	vs. Baltimore	Ryan Kohlmeier
Fred McGriff-Greg Vaughn	5/20/01	vs. Detroit	Dave Mlicki
Greg Vaughn-Fred McGriff	6/8/01	vs. New York (NL)	Rick White
Aubrey Huff-Steve Cox	6/22/01	vs. New York (AL)	Mike Mussina
Mike DiFelice-Brent Abernathy	6/25/01	at Boston ` ´	Rich Garces
Jared Sandberg-Aubrey Huff	8/4/02	vs. Chicago	Mark Buehrle
Ben Grieve-Chris Gomez	8/19/02	at Baltimore	Travis Driskill
Ben Grieve-Chris Gomez	8/20/02	at Baltimore	Jason Johnson
Aubrey Huff-Travis Lee	6/15/03	vs. Pittsburgh	Saloman Torres
Travis Lee-Ben Grieve	6/17/03	at New York (AL)	leff Weaver
Aubrey Huff-Rocco Baldelli	7/20/03	vs. Texas	T. Mounce/R. Drese
Jared Sandberg-Marlon Anderson	8/20/03	at Baltimore	Damian Moss
Julio Lugo-Aubrey Huff	8/27/03	at Seattle	Joel Pineiro
Rocco Baldelli-Aubrey Huff	4/30/04	vs. Oakland	Arthur Rhodes
Toby Hall-Tino Martinez	6/12/04	vs. Colorado	Tim Harikkala
Rocco Baldelli-Aubrey Huff	7/52/04	at Baltimore	Dave Borkowski
Aubrey Huff-lose Cruz Ir	8/29/04	at Oakland	Octavio Dotel

Devil Rays Grand Slams

Player	Date	Opponent	Pitcher
Paul Sorrento	May 3, 1998	at Cleveland	Charles Nagy
Paul Sorrento	June 27, 1998	at Philadelphia	Curt Schilling
Wade Boggs	Sep 13, 1998	vs.Texas '	Esteban Loaiza
Terrell Lowery	Aug 18, 1999	at Detroit	David Borkowski
Randy Winn '	Oct 3, 1999	vs. New York (AL)	leff luden
Fred McGriff	April 3, 2000	at Minnesota ` ´	Brad Radke
Fred McGriff	May 17, 2000	at Texas	Doug Davis
lose Guillen	June 25, 2000	at Texas	Kenny Rogers
Steve Cox	June 27, 2000	vs. Toronto	Kelvim Escobar
Ben Grieve	June 12, 2001	vs. Philadelphia	Eddie Oropesa
Greg Vaughn	June 26, 200 I	at Boston	Rolando Arrojo
Greg Vaughn	July 22, 2001	vs. Texas	Pat Mahomes'
Ben Grieve	julý 27, 200 l	at Texas	Rob Bell
Randy Winn	April 4, 2002	vs. Detroit	Justin Miller
John Flaherty	May 28, 2002	vs. Seattle	Joel Pineiro
Jared Sandbérg	July 30, 2002	vs. Baltimore	John Stephens
Íulio Lugo	lune 13, 2003	vs. Pittsburgh	Brian Boehringer
Marlon Anderson	June 24, 2003	vs. New York (AL)	Al Reyes
Damian Rolls	July 24, 2003	at Boston ` ´	Chad Fox
Rocco Baldelli	July 22, 2004	at Minnesota	Juan Rincon
Toby Hall	Aug 4, 2004	vs. Boston	Bronson Arroyo

Devil Rays Lead-OffHome Runs

Player	Date	Opponent	Pitcher		
Dave Martinez	5/11/98	vs. Cleveland	Dave Burba		
Quinton McCracken	6/15/98	vs. Toronto	Woody Williams		
Miguel Cairo	7/20/99	vs. Philadelphia	Paul Byrd		
Gerald Williams	4/3/00	at Minnesota	Brad Kadke		
Gerald Williams	5/15/00	at Texas	Darren Oliver		
Gerald Williams	6/23/00	at Texas	Rick Helling		
Gerald Williams	7/21/00	at New York (AL)	Dwight Gooden		
Randy Winn	7/16/01	at Atlanta `´´	lason Marguis		
Randy Winn	6/9/02	vs. San Diego	Bobby Jones		
Randy Winn	6/11/02	vs. Los Angeles	Omar Daal		
Randy Winn	7/7/02	at Anaheim	Ramon Ortiz		
Randy Winn	7/13/02	vs. Seattle	lames Baldwin		
Julio Ĺugo	8/23/03	vs. Cleveland	C.C. Sabathia		
Carl Crawford	4/16/04	vs. Chicago (AL)	Dan Wright		
Carl Crawford	7/21/04	at Minnesota	Brad Radke		
Carl Crawford	8/20/04	vs. Oakland	Rich Harden		
Carl Crawford	9/14/04	at Boston	Pedro Martinez		

Rays Complete Game Shutouts

,		_	
Rolando Arrojo	April 30, 1998	at Minnesota	3 hits
Rolando Arrojo	May 6, 1998	at Kansas City	3 hits
Bobby Witt '	lune 27, 1999	vs. Toronto '	3 hits
Bobby Witt	July 26, 1999	vs. Anaheim	4 hits
Steve Trachsel	May 6, 2000	at Boston	3 hits
Albie Lopez	August 8, 2000	vs. Minnesota	4 hits
Travis Harper	September 24, 2000	at Toronto	2 hits
Albie Lopez	April 13, 2001	at Baltimore	3 hits
loe Kennedy	May 21, 2002	at Seattle	4 hits
Joe Kennedý	May 2, 2003	at Detroit	I hit

Rays By-Month

	April	May	June	July	August	Sept-Oct
1998	12-14	12-16	10 - 17	9 - 16	10-20	Ĭ0-16
1999	12-12	11-16	10-16	10 - 17	16-12	10 - 20
2000	9-15	8-19	15 - 11	12 - 14	15-15	10 - 18
2001	8-18	7 - 20	9 - 18	11 - 15	13-16	14-13
2002	9-15	9-19	10 - 17	7 - 20	11-18	9-17
2003	10-17	11-16	5-21	14 - 12	13-16	10 - 17
2004	7-14	11 - 17	20 - 6	11 - 17	10-18	11-19
Totals	67-105	69-123	79-106	74-111	88-115	74-120

All-timeRays Pitchersas Hitters(alphabetical)

	<u>AVG</u>	<u>AB</u>	Н	<u>HR</u>	<u>RBI</u>		<u>AVG</u>	<u> AB</u>	Н	<u>HR</u>	<u>RBI</u>
Alvarez, Wilson	.000	7	0	0	0	Lopez, Albie	.000	12	0	0	0
Arrojo, Rolando	.000	3	0	0	0	Mecir, Jim	.000	- 1	0	0	0
Bell, Rob	.143	7	- 1	0	0	Rekar, Bryan	.200	10	2	0	- 1
Brazelton, Dewon	.000	- 1	0	0	0	Reyes, Carlos	.000	- 1	0	0	0
Callaway, Mickey	.667	3	2	0	- 1	Rupe Ryan	.111	9	- 1	0	0
Colome, Jesus	.000	- 1	0	0	0	Santana, Julio	.200	5	- 1	0	- 1
Creek, Doug	.000	- 1	0	0	0	Saunders, Tony	1.000	2	2	0	0
Duvall, Mike	.000	0	0	0	0	Springer, Dennis	.000	- 1	0	0	0
Eiland, Dave	.000	- 1	0	0	0	Sturtze, Tanyon	.083	12	- 1	0	0
Gaudin, Chad	.000	- 1	0	0	0	Trachsel, Steve	.250	4	- 1	0	0
Gonzalez, Jeremi	.000	6	0	0	0	White, Rick	.333	3	- 1	0	0
Halama, John	.000	3	0	0	0	Wilson, Paul	.000	5	0	0	0
Hendrickson, Mark	.200	5	- 1	0	0	Witt, Bobby	.000	2	0	0	0
Kennedy, Joe	.364	Ш	4	0	- 1	Yan, Esteban	1.000	- 1	- 1	- 1	- 1
Johnson, Jason	.000	2	0	0	0	Zambrano, Victor	.111	9	- 1	0	- 1
Lidle, Cory	.000	2	0	0	0	Totals	.145	131	19	- 1	6

All-timeRays LeadingPinch-Hitter(Min 10 ABs)

	<u>AVG</u>	<u>AB</u>	<u>H</u>	<u>HR RBI</u>			<u>AVG</u>	<u>AB</u>	<u>H</u>	<u>HR</u>	<u>RBI</u>
Randy Winn	.400	30	12	- 1	9	Bobby Smith	.308	13	4	0	2
Marlon Anderson	.353	17	6	- 1	6	Steve Cox	.270	37	10	0	4
Bubba Trammell	.333	21	7	4	12	Aaron Ledesma	.267	15	4	0	3
Mike Kelly	.333	15	5	0	2	Fred McGriff	.238	21	5	0	3
Robert Fick	.333	15	5	- 1	4	Q. McCracken	.200	10	2	0	- 1
Russ Johnson	.316	38	12	0	2	Al Martin	.194	31	6	- 1	- 11

Tropicana Field Firsts

	D T C
	Detroit's Tony Clark single off Wilson Alvarez on 3/31/98 (2nd inning)
Double	Detroit's Joe Randa off Wilson Alvarez on 3/31/98 (2nd inning)
Triple	Kevin Stocker off Detroit's Brian Moehler on 4/1/98 (2nd inning)
	Detroit's Luis Gonzalez off Dan Carlson on 3/31/98 (5th inning)
Grand Slam	Kansas City's Johnny Damon off Dennis Springer on 5/14/98 (2nd inning)
Run	Detroit's Tony Clark off Wilson Alvarez on 3/31/98 (2nd inning)
RBI	Detroit's Joe Randa off Wilson Alvarez on 3/31/98 (2nd inning)
Baseon Balls	Detroit's Billy Ripken off Dan Carlson on 3/31/98 (7th inning)
Strileout	Wilson Alvarez struckout Detroit's Bip Roberts on 3/31/98 (1st inning)
Stolen Base	McCracken/Cairo double-steal vs Detroit on 4/1/98 (6th inning)
Caught Stealing	Detroit's Billy Ripken by John Flaherty on 4/1/98 (6th inning)
Sac Fly	Chicago's Albert Belle off Rick Gorecki on 4/3/98 (first inning)
Hit By Pitch	Fred McGriff by Detroit's Roberto Duran on 3/31/98 (8th inning)
	Quinton McCracken by Detroit's Justin Thompson on 3/31/98 (3rd inning)
Error	Rolando Arrojo vs. Detroit on 4/1/98 (1st Inning)
Wild Pitch	Detroit's Doug Brocail on 4/1/98 (8th inning)
Win	Detroit's Justin Thompson on 3/31/98
Loss	Wilson Alvarez vs Detroit on 3/31/98
Save	Anaheim's Troy Percival on 4/26/98
CompleteGame	Minnesota's Brad Radke on 4/14/98
CompleteGame Shutout	Baltimore's Mike Mussina on 5/9/98

Devil Rays Firsts

Pitch/Batter	
Hit	Dave Martinez single off Detroit's Justin Thompson on 3/31/98 (3rd inning) at Tropicana Field
Double	
•	
	Paul Sorrento off Cleveland's Charles Nagy on 5/3/98 (3rd inning) at Cleveland
	Quinton McCracken vs Detroit on 3/31/98 (6th inning) at Tropicana Field
RBI	
Strileout(Pitcher)	
	Tropicana Field
Strileout(Batter)	Mike Kelly struckout vs Detroit's Justin Thompson on 3/31/98 (6th inning) at
	Tropicana Field
StolenBase	McCracken/Cairo double-steal vs Detroit on 4/1/98 (6th inning) at Tropicana Field
Caught Stealing	
Sac Fly	Rich Butler off Chicago's Jason Bere on 4/5/98 (4th inning) at Tropicana Field
Sac Bunt	John Flaherty off Chicago's Carlos Castillo on 4/12/98 (7th inninng) at Chicago
Hit By Pitch	Fred McGriff by Detroit's Roberto Duran on 3/31/98 (8th inning) at Tropicana Fiel
GIDP	Quinton McCracken by Detroit's Justin Thompson on 3/31/98 (3rd inning) at
	Tropicana Field
Error	Rolando Arrojo vs Detroit on 4/1/98 (1st inning) at Tropicana Field
Wild Pitch	Ramon Tatis vs Chicago on 4/3/98 (8th inning) at Tropicana Field
Balk	Tony Saunders vs Detroit on 4/2/98 (5th inning) at Tropicana Field
Win	Rolando Arrojo vs Detroit on 4/1/98 at Tropicana Field
Loss	Wilson Alvarez vs Detroit on 3/31/98 at Tropicana Field
Save	Roberto Hernandez vs Chicago on 4/12/98 at Chicago
	Rolando Arrojo vs Minnesota on 4/30/98 at Minnesota
CompleteGame Shut	coutRolando Arrojo vs Minnesota on 4/30/98 at Minnesota
/ild Pitch	

Rays All-TimeRoster

FIELD STAFF	BORN	BIRTHPLACE	TITLE	YEARS	UNIFORM#
Boggs,Wade	6/15/58	Omaha, Nebraska	Hitting Coach	2001	12
Bosig Chris	4/3/63	Carmichael, California	Pitching Coach	2003	29
Brown, Jackie	5/31/43	Holdenville, Oklahoma	Pitching Coach	2002	50
Cardenal, Jose	10/7/43	Matanzas, Cuba	First Base Coach	2000-01	7
Collins,Terry	5/27/49	Midland, Michigan	Bullpen Coach	2001	5
			Third Base Coach	2001	
Daulton,Darren	1/3/62	Arkansas City, Kansas	Bullpen Coach	2001	10
Elia,Lee	7/26/37	PhiladelphiaPenn.	HittingCoach	2003-pesent	4
Ezell,Glenn	10/29/44	Kentwood, Louisiana	Bullpen Coach	2001-02	55
Fischer Bill	10/11/30	Wausau, Wisconsin	Pitching Coach	2000-01	35,54
Foley, Tom	9/9/59	Columbus, Georgia	Third Base Coach	2002-pesent	15, 16, 30,6
Gomez,Orlando	6/24/46	Juan Diaz, Puerto Rico	Bullpen Coach	1998-00	6, 23, 25
HatcherBilly	10/4/60	Williams, Arizona	FirstBaseCoach	1998-99,2003-pi	esent 22,2,20
			Third Base Coach	2000-01	
			Bench Coach	2001-02	
Henderson\$teve	11/18/52	Houston, Texas	Hitting Coach	1998	5
Hernandez, Chuck	11/11/60	Tampa,FL	PitchingCoach	2004-pesent	55
Howard, Frank	8/8/36	Columbus, Ohio	Bench Coach	1998-99	33, 25
May, Lee	3/23/43	Birmingham, Alabama	First Base Coach	2001-02	47
May, Milt	8/1/50	Gary, Indiana	Hitting Coach	2002	35
McLaren, John	9/29/51	Galveston,TX	Bench Coach	2003-pesent	7
McRae, Hal	7/10/45	Avon Park, Florida	Bench Coach	2001	56, 11
			Manager	2001-02	
Piniella,Lou	8/28/43	Tampa,Florida	Manager	2003-pesent	14
Riddoch, Greg	7/17/45	Greeley, Colorado	Third Base Coach	1998-99	7
Roberts, Leon	1/21/51	Vicksburg, Michigan	Hitting Coach	1999-00	5
RothschildLarry	3/12/54	Chicago, Illinois	Manager	1998-01	11
Russell,Bill	10/21/48	Pittsburg, Kansas	Bench Coach	2000	18
Sinatio, Matt	3/22/60	West Hartford, Conn.	BullpenCoach	2003-pesent	15,56
Williams,Rick	11/21/56	Ft. Worth, Texas	Pitching Coach	1998-00	38
Zimmer, Don	1/17/31	Cincinnati,OH	Sr. BaseballAdvisor	2004-pesent	56,57

PLAYERS

Abbott,Paul	YEAF	R W/L	/SG/G	S ERA	\ I	P	н	ER	BB	so	UNIFORM#
RHP	2004	2-5-0	10/9	6.70	4	7.0	49	35	27	25	34
9/15/67	Total	2-5-	0 10/9	6.70	4	7.0	49	35	27	25	
Van Nuys, CA											
How Acquired	Signed	as a fre	e agent (on Nov	emb	er 14	, 200	3			
Abernatly, Brent	YEAR	G	Avg.	AB	R	н	2B	3B	HR	RBI	UNIFORM#
2B	2001	79	.270	304	43	82	17	- 1	5	33	3
9/23/77	2002	117	.242	463	46	112	18	4	2	40	
Atlanta, Georgia	2003	2	.000	7	-	0	0	0	0	0	
_	Total	198	.251	774	90	194	35	5	7	73	
How Acquired			the Ton and LHF		•	,	_			excha	inge for RHP
Aldred, Scott	YEAF	R W/L	/SG/G	S ERA		IP	н	ER	ВВ	so	UNIFORM#
LHP	1998	0-0-0) 48/-	3.73	3	1.1	33	13	21	12	37, 30
6/12/68	1999	3-2-0	36/-	5.18	2	4.1	26	14	22	14	.,
Flint, Michigan	Total	3-2-	0 84/	- 4.37	5	5.2	59	27	43	26	
How Acquired	Signed	as a fre	e agent (on Dec	emb	er 19	, 199	7			



Alvarez, Wilson	YEAR	W/I	L/S G/	GS ER	A	IP	н	ER	вв	so	UNIFORM#
LHP	1998	6-14	1-0 25/	25 4.7	3 I	42.2	130	75	68	107	40
3/24/70	1999	9-9	9-0 28/	28 4.2	2	60.0	159	75	79	128	
Maracaibo, Venezuela	2000				-	_	_	_	-	_	
	2001				-	_	-	_	-	_	
	2002	2-3	3-1 23-	10 5.2	8	75.0	80	44	36	56	
	Total	17-2	6-176-	63 4.6	2 3	77.2	369	194	183	291	
How Acquired	Signed	as a fr	ee agent	on De	cem	ber 7,	1997				
Anderson Marlon	YEAR	G	Avg.	AB	R	н	2B	3B	Н	R RB	I UNIFORM#
2B	2003	145	.270	482	59	130	27	3	6	67	8
1/6/74	Total	145	.270	482	59	130	27	3	6	67	
Montgomery, AL											
How Acquired	Signed a	as a fre	e agent	January	16,	2003					
Arrojo, Rolando	YEAR	W/I	L/SG/0	GS ER	A	IP	н	ER	ВВ	so	UNIFORM#
RHP	1998	14-12-	-0 32/3	3.5	6 2	02.0	195	80	65	152	30,17
7/14/68	1999	7-12-	-0 24/2	24 5.1	8 I	40.2	162	81	60	107	
Havana, Cuba	Total	21-24	1-0 56/	56 4.2	3 3	42.2	357	161	125	259	
How Acquired	Signed	as a fr	ee agent	on Apı	ril 21	, 1997	7				
Backe, Brandon	YEAR	w/I	L/SG/G	GS ER	A	IP	н	ER	ВВ	so	UNIFORM#
RHP	2002	0-0-	-0 9/0	6.9	2	13.0	15	10	7	6	37,30
4/5/78	2003	- -	-0 28/	0 5.4	4	44.2	40	27	25	36	
Galveston, Texas	Total	1-1	-0 37	0 5.7	7 !	57.2	55	37	32	42	
How Acquired	Selecte	ed by t	he Rays	in the I	8th	round	of th	e199	8 June	e Draf	t
Baez, Danys	YEAR	w/i	L/SG/0	GS ER	Α	IP	н	ER	ВВ	so	UNIFORM#
RHP	2004	4-4-3	30 62/	0 3.5	7	68.0	60	27	29	52	28
9/10/77	Total	4-4-	30 62	0 3.5	7 (58.0	60	27	29	52	
Pinar Del Rio, Cuba											
How Acquired	Signed	as a fr	ee agent	on Jan	uary	6, 200)4				
Baldelli,Rocco	YEAR	G	Avg.	AB	R	н	2B	3B	Н	R RB	I UNIFORM#
CF	2003	156	.289	637	89	184	32	8	П	78	5
9/25/81	2004	136	.280	518	79	145	27	3	16	74	
Woonsocket, RI	Total			1155				ш		152	
How Acquired	Selecte	d in the	e first ro	ound (6t	:h ov	rerall)	in the	200) June	Free	Agent Draft
Bautista J ose	YEAR	G	Avg.	AB	R	н	2B	3B	Н	R RB	I UNIFORM#
INF	2004	12	.167	12	- 1	2	0	0	0	I	59
10/19/80	Total	12	.167	12	- 1	2	0	0	0	- 1	
Santo Domingo, DR											
How Acquired											Originally selected Pittsburgh Pirates
Bell,Rob	YEAR	w/I	L/SG/0	GS ER	A	IP	н	ER	ВВ	so	UNIFORM#
RHP	2003	5-4-	-0 19/1	8 5.5	2 1	01.0	103	62	39	44	41
1/17/77	2004	8-8-	-0 24/1	9 4.4	6 I	23.0	121	61	41	57	
Newburgh, NY	Total	13-12	-0 43/	37 4.9	4 2	24.0	224	123	80	101	
How Acquired	Signed	as a fr	ee agent	March	17,	2003.					

Bierbiodt, Nick	YEAF	R W/L	/SG/0	GS ER	RA I	IP	н	ER	ВВ	so	UNIFORM#
LHP	2001	3-4-0				51.I	71	31	27	56	32
5/16/78	2003	0-2-0				35.1	59	38	23	20	32
Tarzana, California	Total		0 24/			6.2		69	50	76	
How Acquired									vith O	F laso	n Conti and
•											ly 25, 200 l
Blum,Geoff	YEAR	G	Avg.	AB	R	н	2B	3B	HR	RBI	UNIFORM#
INF	2004	112	.215	339	38	73	21	0	8	35	11, 27
4/26/73	Total	112	.215	339	38	73	21	0	8	35	
Redwood City, CA											
How Acquired		de from iber 14,		ouston	Astro	s in ex	xchan	ge foi	r RHP	Brand	don Backe on
Boggs,Wade	YEAR	G	Avg.	AB	R	н	2B	3B	HR	RBI	UNIFORM#
3B	1998	123	.280	435	51	122	23	4	7	52	12
6/15/58	1999	90	.301	292	40	88	14	- 1	2	29	
Omaha, Nebraska	Total	213	.289	727	91	210	37	5	9	81	
How Acquired	Signed	as a free	e agent	on De	cemb	er 9, I	997				
Brazelton,Dewon	YEAF	R W/L	/SG/0	GS ER	A	IP	н	ER	ВВ	so	UNIFORM#
RHP	2001				-	-	-	-	-	-	45
6/16/80	2002	0-1-0				3.0	12	7	6	5	
Tullahoma, Tennessee	2003	1-6-0				18. I	57	37	23	24	
	2004	6-8-0				20.2	121	64	53	64	
		s7-15-							82	93	
How Acquired	The D	evil Ray	s' Ist r	ound s	electic	on in t	the 20	001 Ju	ne Dr	aft	
Brewer, Jace	YEAR	G	Avg.	AB	R	н	2B	3B	HR	RBI	UNIFORM#
INF	2000	-	-	-	-	-	-	-	-	-	66
6/6/78	Total	-	-	-	-	-	-	-	-	-	
Washington, Oklahoma									_		
How Acquired	The D	evil Rays	3' 5th ro	ound se	electio	n in t	he 20	00 Jui	ne Dr	aft	
ButlerRich	YEAR	G	Avg.	AB	R	н	2B	3B	HR	RBI	UNIFORM#
OF	1998	72	.226	217	25	49	3	3	7	20	10
5/1/73	1999	7	.150	20	2	3	I	0	0	0	
Toronto, ON	Total	79	.114	237	27	52	. 4	3	7	20	
How Acquired	Blue Ja		s' 5th se	election	in th	e 199	8 Exp	ansio	n Dra	tt fron	n the Toronto
Cairo, Miguel	YEAR	G	Avg.	AB	R	н	2B	3B	HR	RBI	UNIFORM#
2B	1998	150	.268	515	49	138	26	5	5	46	13,1
5/4/74	1999	120	.295	465	61	137	15	5	3	36	
Anaco, Venezuela	2000	117	.261	375	49	98	18	2	I	34	
	Total		.275		159			12	-	116	
How Acquired	The De	evil Rays	s' 4th se	election	in th	e 199	8 Ехр	ansio	n Dra	ft fron	n the Chicago
Cantu, Jorge	YEAR	G	Avg.	AB	R	н	2B	3B	HR	RBI	UNIFORM#
INF	2004	50	.301	173	25	52	20	1	2	17	59
1/30/82	Total	50	.301	173	25	52	20		2	17	3,
Reynosa, Tamulipas, Mexic								•	-	• •	
How Acquired		as a free	e agent	on July	2, 19	98					



Callaway, Mickey	YEAR	W/L/	SG/G	S ERA	ı	P	н	ER	ВВ	so	UNIFORM#
RHP	1999	1-2-0	5/4	7.45	- 1	9.1	30	16	14	Ш	61,59
5/13/75	2001	0-0-0	2/0	7.20		5.0	3	4	2	2	,-,-
Memphis, Tennessee	Total	1-2-0	7/4	7.40	24	4. I	33	20	16	13	
How Acquired	Selecte	d in the	seventl	n round	of t	he 19	96 Ju	ine D	Praft		
Canseco Jose	YEAR	G	Avg.	AB	R	н	2B	3B	н	R RB	I UNIFORM#
DH	1999		.279	430	75	120	18	Т	34	95	33
7/2/64	2000		257	218	31	56	15		9		33
Havana, Cuba	Total			648 I				-	43		
How Acquired		as a free						-		. 20	
Carlson,Dan	YEAR	W/L/	SG/G	S ERA	<u> </u>	P	н	ER	ВВ	so	UNIFORM#
RHP	1998	0-0-0	10/0	7.64	- 1	7.2	20	15	8	16	46
1/26/70	Total	0-0-0		7.64 0 7.64		7. <u>2</u> 7.2	20	15	8	16	70
Portland, Oregon	iotai	0-0-0	10/	0 7.04	•		20	13	0	10	
How Acquired	The D	evil Rays'	I4th c	alaction	in t	ho 19	990 E	voan	cion F)raft fi	rom the
How Acquired		o Cubs	i Tui S	electioi	1 111 0	iie i i	//O L	хран	SIOII L	Ji ail ii	om die
Contantana	VEAD	NA//L /	00/0	C EDA		_					LINUTODM#
Carter, Lance		W/L/				P	H	ER	BB	SO	UNIFORM#
RHP	2002	2-0-2	8/0	1.33		0.1	15	3	5	14	38
12/18/74	2003	7-5-26	62/0			9.0	72	38	19	47	
Bradenton, Florida	2004	3-3-0	56/0			0.1	77	31	23	36	
		12-8-28						72	47	97	
How Acquired	Signed	as a Free	e Agent	on Jani	uary	1, 20	02				
Castilla, Vinny	YEAR	G .	Avg.	AB	R	н	2B	3B	н	R RB	I UNIFORM#
3B	2000	85 .	.221	331	22	73	9	- 1	6	42	20, 9
7/4/67	2001	24	.215	93	7	20	6	0	2	9	
Oaxaca, Mexico	Total	109 .	219	424	29	93	15	- 1	8	51	
How Acquired	Via trad	le from t	he Col	orado F	Rocki	ies fo	r RH	P Ro	lando	Arroj	o and INF Aaron
	Ledesm	a on De	cembe	r 13, 19 ⁶	99						
Charlton,Norm	YEAR	W/L/	SG/G	S ERA	\ I	P	н	ER	ВВ	so	UNIFORM#
LHP	1999	2-3-0	42/0	4.44	5	0.2	49	25	36	45	37
1/6/63	Total	2-3-0		0 4.44		0.2	49	25	36	45	
Fort Polk, Louisiana											
How Acquired	Signed a	as a free	agent o	on Janua	ry 2	0, 199	99				
Clyburn, Danny	YEAR	G	Avg.	AB	R	н	2B	3B	Н	R RB	I UNIFORM#
OF	1999	28	.198	81	8	16	4	0	3	5	41
4/6/74	Total		198	81	8	16	4		3	5	
Lancaster, South Carolina											
How Acquired	Via trad	le from t	he Balt	imore (Oriol	les ald	ong w	vith II	NF Ar	ngel Vo	lquez for RHP
-		hnson o									
Colome, Jesus	YEAR	W/L/	SG/G	S ERA	. 1	P	н	ER	ВВ	so	UNIFORM#
RHP	2001	2-3-0	30/	3.33		8.2	37	18	25	31	46, 49
6/2/80	2001	2-7-0	32/0			1.1	56	38	33	33	70,77
San Pedro de Macoris, DR		3-7-2	54/0			4.0	69	37	46	69	
Jan redro de Macoris, DR	2003	2-2-3				1.1	28	15	18	40	
		9-19-5								173	
How Acquired											nge for RHP
. Iow Acquired	Jim Mec								2311 111	CACIId	inge ioi ivitir



Conti, Jason	YEAF	R G	Av	g. A	В	R	н	2B	3B	HR	UNIFORM#
OF	2002	7	'I .25	7 2	22	26	57	15	2	3	4
1/27/75	Total	7	ı .25	7 2	22	26	57	15	2	3	
Pittsburgh, Pennsylvania											
How Acquired											k Bierbrodt
	and cas	n in ex	change 1	OI. KL	IF AIDI	е сор	ez and	3 C I	TIKE L	relice	e
Cox, Steve	YEAR	G	Avg.	AB	R	н	2B	3B	HR	RBI	UNIFORM#
IB	1999	6	.211	19	0	4	I	0	0	0	71, 28
10/31/74	2000	115	.283	318	44	90	19	- 1	П	35	
Delano, California	2001	108	.257	342	37	88	22	0	12	51	
	2002	148	.259	560	65	142	30	- 1	16	72	
	Total		.262				72			158	
How Acquired			s' 23rd s	electio	on in t	the 19	98 Ex	pansi	on Dr	aft fro	m the
	Oaklan	a Atnie	tics								
Crawford, Carl	YEAR	G	Avg.	AB	R	н	2B	3B	HR	RBI	UNIFORM#
OF	2002	63	.259	259	23	67	- 11	6	2	30	8, 13
8/5/81	2003	151	.281	630	80	177	18	9	5	54	
Houston, Texas	2004	152	.296	626	104	185		19	П	55	
	Total		.283					34		139	
How Acquired	Selecte	d in the	secono	roun	d of th	ne 199	9 Jun	e Dra	ift		
Creek,Doug	YEAF	R W/L	_/SG/0	GS EF	RA	IP	н	ER	ВВ	so	UNIFORM#
LHP	2000	1-3-	·I 45/	0 4.	60	60.2	49	31	39	73	38
3/1/69	2001	2-5-	0 66/	0 4.	31	62.2	51	30	49	66	
Winchester, Virgina	2002	2-1-				37. I	39	26	21	37	
	Total		-1 140					87	109	146	
How Acquired	Signed	l as a fr	ee agent	t on Fe	ebruar	y 1, 20	000				
Cruz, Jr., Jose	YEAR	G	Avg.	AB	R	н	2B	3B	HR	RBI	UNIFORM#
RF	2004	153	.242	545	76	132	25	8	21	78	22
4/19/74	Total	153	.242	545	76	132	25	8	21	78	
Arroyo, PR				_							
How Acquired	Signed	as a fre	e agent	on De	cemb	er 16,	2003				
Cummings,Midre	YEAR	G	Avg.	AB	R	н	2B	3B	HR	RBI	UNIFORM#
OF	2004	22	.278	54	10	15	4	0	2	7	20
10/14/71	Total	22	.278	54	10	15	4	0	2	7	
St Croix, Virgin Islands											
How Acquired	Signed	as a fre	e agent	on Fel	bruary	/ 13, 2	004				
De Los Santos,Luis	YEAF	R W/L	_/SG/0	GS EF	RA	IP	н	ER	ВВ	so	UNIFORM#
RHP	2002	0-3-	0 3/3	B 11.	57	14.0	24	18	4	7	36
11/1/77	Total			3 11.		14.0	24	18	4	7	
Santo Domingo, DR											
How Acquired	Signed	l as a fr	ee agent	t on N	lovem	ber 7,	2001				
Diaz,Matt	YEAR	G	Avg.	AB	R	н	2B	3B	HR	RBI	UNIFORM#
OF	2003	4	.	9	2	1	0	0	0	0	25
3/3/78	2004	10	.190	21	3	4	Ĭ	Ĭ	Ĭ	3	
Winter Haven, FL	Total	14	.167	30	5	5	- 1	-1	- 1	3	
How Acquired	Selecte	d in the	e I7th n	ound o	of the	1999	June F	ree A	\gent	Draft.	



DiFelice, Mike	YEAR	G	Avg.	AB	R	н	2B	3B	HR	RBI	UNIFORM#
С	1998	84	.230	248	17	57	12	3	3	23	8
5/28/69	1999	51	.307	179	21	55	- 11	0	6	27	
Philadelphia, Pennsylvania	2000	60	.240	204	23	49	13	- 1	6	19	
	2001	47	.208	149	13	31	5	- 1	2	9	
	Total .		.246	780		192	41	5	17	78	
How Acquired		,	s' 10th s	election	n in t	he 19	98 Ex	pansi	on Dr	aft fro	om the St. Louis
	Cardina	IS									
Duvall,Mile	YEAR	W/I	L/SG/C	S ER	A	IP	н	ER	ВВ	so	UNIFORM#
LHP	1998	0-0-	-0 3/0	6.7	5	4.0	4	3	2	- 1	47
10/11/74	1999	1-1-	-0 40/0	4.0.	5 4	10.0	46	18	27	18	
Warrenton, Virgina	2000	0-0-				2.1	5	2	I	0	
	Total		-0 45/			6.1	55	23	30	19	
How Acquired		vil Ray	's' 16th s	election	n in t	he 19	98 Ex	pansi	on Dr	aft fro	m the Florida
	Marlins										
Easley, Damian	YEAR	G	Avg.	AB	R	Н	2B	3B	HR	RBI	UNIFORM
INF	2003	36	.187	107	8	20	3	- 1	- 1	7	25
11/11/69	Total	36	.187	107	8	20	3	ı	I	7	
New York, NY	C: 1	,				000					
How Acquired	Signed a	s a fre	e agent	on Apri	1 2, 20	003					
Eiland,Dave	YEAR	W/I	L/SG/C	S ER	Α	IP	н	ER	ВВ	SO	UNIFORM#
RHP	1998	0-1-	-0 1/1	20.2	5	2.2	6	6	3	- 1	48
7/5/66	1999	4-8-				30. I	59	50	27	53	
Dade City, Florida	2000	2-3-				54.2	77	44	18	17	
Harris A construct			-0 39/					100	48	71	
How Acquired	Signed a	is a tre	ee agent	on Dec	emb	er 19,	1997				
Enders,Trevor	YEAR	W/I	L/SG/C	S ER	A	IP	н	ER	ВВ	so	UNIFORM#
LHP	2000	0-1-	,			9.1	14	П	5	5	45
12/22/74	Totals	0-I	-0 9/	- 10.6	ı	9. I	14	П	5	5	
Milwaukee, Wisconsin How Acquired	Signed	as a fr	ee agent	on July	7, 19	996					
	VE 4 D	_	_	•••	_		•				
Escalona,Felix	YEAR	G	Avg.	AB	R	Н	2B	3B		RBI	
INF	2002	56	.217	157	17	34	8	2	0	9	5
3/12/79	2003	10 66	.185 .212	27 1 84	2 19	5 39	2 10	0 2	0	2 11	
Puerto Cabello, Venezuela How Acquired	iotai	00						_	-	- 11	, 2002. Selected
	Claimed	off w					ca G	iants	on M	arch 7	, zooz. ociccica
now Acquiled			aivers fro	om the	San F	rancis					ouston Astros
	by the C	Giants	aivers fro in the R	om the ule V Di	San F raft o	rancis on Dec	c. 13, i	2001,	, from	the H	
Fick,Robert	by the C	Giants	aivers from the Ro	om the ule V Di	San Fraft o	rancis on Dec	2B	2001, 3B	from	the H	UNIFORM
Fick,Robert INF/OF	yEAR 2004	Giants G 89	Avg.	om the ule V Di	San Fraft o	rancis on Dec	2B 5	3B 2	from HR 6	RBI 26	
Fick,Robert INF/OF 3/15/74	by the C	Giants	aivers from the Ro	om the ule V Di	San Fraft o	rancis on Dec	2B	2001, 3B	from	the H	UNIFORM
Fick,Robert INF/OF	yEAR 2004	G 89 89	Avg199	AB 226 226	San Fraft o	H 45	2B 5 5	3B 2	from HR 6	RBI 26	UNIFORM
Fick,Robert INF/OF 3/15/74 Torrence, CA How Acquired	YEAR 2004 Total Signed a	G 89 89 ss a fre	Avg199 .199	AB 226 226 on Januar	San Fraft of R 14 14 ary 9	H 45 45	2B 5 5	3B 2 2	HR 6 6	26 26	UNIFORM 9
Fick,Robert INF/OF 3/15/74 Torrence, CA How Acquired Fiore,Tony	YEAR 2004 Total Signed a	G 89 89 s a fre	Avg199 .199 ee agent	AB 226 226 on Janua	R I4 I4 ary 9	H 45 45 , 2004	2B 5 5	3B 2 2 2	HR 6 6	26 26 SO	UNIFORM#
Fick,Robert INF/OF 3/15/74 Torrence, CA How Acquired Fiore,Tony RHP	YEAR 2004 Total Signed a YEAR 2000	89 89 89 ss a fre	Avg199 .199 ee agent L/SG/C	AB 226 226 on Januar SS ERA - 8.44	R 14 14 ary 9	H 45 45 , 2004	2B 5 5 1	3B 2 2 2 ER	HR 6 6 6 BB 9	RBI 26 26 SO 8	UNIFORM 9
Fick,Robert INF/OF 3/15/74 Torrence, CA How Acquired Fiore,Tony	YEAR 2004 Total Signed a	89 89 89 8 a fre	Avg199 .199 ee agent L/SG/C	AB 226 226 on Janua GS ERA - 8.44 5.44	R 14 14 ary 9	H 45 45 , 2004	2B 5 5	3B 2 2 2	HR 6 6	26 26 SO	UNIFORM#
Fick,Robert INF/OF 3/15/74 Torrence, CA How Acquired Fiore,Tony RHP 10/12/71	YEAR 2004 Total Signed a YEAR 2000 2001 Total	89 89 89 8 a free W/I	Avg	AB 226 226 on January 5.44/- 7.86	R 14 14 14 14 16 16 16 16	H 45 45 45 1,2004 IP 15.0 3.1 8.1	2B 5 5 5 4 21 4 25	2001, 3B 2 2 2 ER 14 2	#R 6 6 6 8 9 1	26 26 26 SO 8 3	UNIFORM#

Flaherty, John	YEAR	G	Avg.	AB	R	н	2B	3B	HR	RBI	UNIFORM#
С "	1998	91	.207	304	21	63	П	0	3	24	23,6
10/21/67	1999	117	.278	446	53	124	19	0	14	71	23,0
New York, New York	2000	105	.261	394	36	103	15	0	10	39	
New IOIR, New IOIR	2001	72	.238	248	20	59	17	Ī	4	29	
	2001	74	.260	281	27	73	20	0	4	33	
	Total			1673			82	-	-	196	
How Acquired								-			n exchange for
1 low Acquired			ets and I	_				inde	1 10, 1	//O II	r exchange for
Fordyce, Brook	YEAR	G	Avg.	AB	R	н	2B	3B	HR	RBI	UNIFORM#
C	2004	54	.205	151	14	31	6	0	2	9	26
5/7/70	Total	54	.205	151	14	31	6	Ŏ	2	ģ	20
New London, CT	iotai	5 4	.205			٠.	•	·	-	•	
How Acquired	Signed a	as a fr	ee agent	on Dec	emb	er 29,	2003				
Fortunato Bartolome	ΥFΔR	W/	L/SG/C	S FR	Δ	IP	н	ER	ВВ	so	UNIFORM#
RHP	2004	0-0				7.1	10	3	2	7	57
8/24/74	Total	0-0			-	7.1	10	3	2	7	3/
	iotai	0-0	J-U 3/	0 3.0	D	7.1	10	3	4	′	
Santo Domingo, DR How Acquired	Signed	as a fi	ee agent	on Aug	gust	15, 19	96				
Franco, Julio	YEAR	G	Avg.	AB	R	н	2B	3B	HR	RRI	UNIFORM#
INF	1999	Ť	.000		0	0		0			
		i	.000		0	0	0	0	0	0	18
8/23/61	Total		.000	٠,	U	U	U	U	U	U	18
Hato Mayo, DR	Cianad a			an Eab		. 10 1	000				
How Acquired	Signed	is a in	ee agent	on rebi	uary	/ 17, 1	777				
Gaillard, Eddie	YEAR	VA/ /	1/86/6	36 ED		IP	н	ER	BB	SO	LINUFORM#
											UNIFORM#
RHP	1998	0-0	-0 6/0	5.8	7	7.2	4	5	3	5	28
8/13/70		0-0 I-0	-0 6/0 -0 8/0	5.87	7 3	7.2 8.2	4 12	5 2	4	5 7	
8/13/70 Camden, New Jersey	1998 1999 Total	0-0 1-0	-0 6/0 -0 8/0)-0 14 /	5.83 2.08 70 3.86	7 8 6 I	7.2 8.2 6.1	4 12 16	5 2 7	4 7	5 7 12	
8/13/70	1998 1999 Total	0-0 1-0	-0 6/0 -0 8/0	5.83 2.08 70 3.86	7 8 6 I	7.2 8.2 6.1	4 12 16	5 2 7	4 7	5 7 12	
8/13/70 Camden, New Jersey	1998 1999 Total Claime	0-0 1-0 1-0 d off v	-0 6/0 -0 8/0)-0 14 /	5.83 2.08 70 3.8 6 rom the	7 8 6 I e Det	7.2 8.2 6.1	4 12 16	5 2 7	4 7	5 7 12	
8/13/70 Camden, New Jersey How Acquired	1998 1999 Total Claime	0-0 1-0 1-0 d off v	-0 6/0 -0 8/0)-0 14 / waivers fi	5.83 2.08 70 3.8 6 rom the	7 8 6 I • Det	7.2 8.2 6.1 troit T	4 12 16 igers	5 2 7 on A	4 7 pril 2,	5 7 12 1998	28
8/13/70 Camden, New Jersey How Acquired Gardney Lee	1998 1999 Total Claime	0-0 1-0 1-0 d off v	-0 6/0 -0 8/0)-0 14 / waivers fi	5.83 2.04 70 3.84 rom the	7 8 6 I • Det	7.2 8.2 6.1 troit T	4 12 16 igers	5 2 7 on A	4 7 pril 2, BB	5 7 12 1998	28 UNIFORM#
8/13/70 Camden, New Jersey How Acquired Gardney Lee RHP	1998 1999 Total Claime YEAR 2002	0-0 1-0 1-0 d off v	-0 6/0 -0 8/0)-0 14/ waivers fi L/SG/0	5.83 2.04 70 3.84 rom the	7 8 6 I • Det	7.2 8.2 16.1 troit T	4 12 16 igers H	5 2 7 on A	4 7 pril 2, BB 8	5 7 12 1998 SO 8	28 UNIFORM#
8/13/70 Camden, New Jersey How Acquired Gardney Lee RHP 1/16/75	1998 1999 Total Claime YEAR 2002 Total	0-0 1-0 1-0 d off v	-0 6/0 -0 8/0)-0 14/ waivers fi L/SG/0	5.8.0 70 3.80 70 3.80 70 3.80 70 4.00 70 4.00	7 8 6 I e Det A 5	7.2 8.2 8.1 16.1 1roit T	4 12 16 igers H	5 2 7 on A	4 7 pril 2, BB 8	5 7 12 1998 SO 8	28 UNIFORM#
8/13/70 Camden, New Jersey How Acquired Gardney Lee RHP 1/16/75 Hartland, Michigan	1998 1999 Total Claime YEAR 2002 Total	0-0 1-0 1-0 d off v	-0 6/0 -0 8/0)-0 14/ waivers fi L/SG/0 -0 12/0	5.8.0 70 3.80 70 3.80 70 3.80 70 4.00 70 4.00	7 8 6 I e Det A 5	7.2 8.2 8.1 16.1 1roit T	4 12 16 igers H	5 2 7 on A	4 7 pril 2, BB 8	5 7 12 1998 SO 8	28 UNIFORM#
8/13/70 Camden, New Jersey How Acquired Gardney Lee RHP 1/16/75 Hartland, Michigan How Acquired	1998 1999 Total Claime YEAR 2002 Total Signed	0-0 1-0 1-0 d off v W/ 1-1 1-1	-0 6/0 -0 8/0 0-0 14/ waivers fi L/SG/C -0 12/0 -0 12/0	5.88 2.00 70 3.86 70 4.01 70 4.01 70 4.01 70 4.01	7 8 6 I e Det A 5 5 I	7.2 8.2 8.1 6.1 troit T IP 13.1 1998	4 12 16 igers H 12	5 2 7 on A ER 6 6	4 7 pril 2, BB 8	5 7 12 1998 SO 8	28 UNIFORM# 39
8/13/70 Camden, New Jersey How Acquired Gardney Lee RHP 1/16/75 Hartland, Michigan How Acquired Gathright Joey	1998 1999 Total Claime YEAR 2002 Total Signed	0-0 1-0 1-0 d off v	-0 6/0 -0 8/0 0-0 14/ waivers fi L/SG/C -0 12/0 -0 12/ tree agent	5.83 2.00 70 3.86 70 4.01 70 4.03 70 4.03 70 A.03 AB	7 8 8 66 I 9 Det 7 7 8	7.2 8.2 6.1 troit T IP 13.1 1998	4 12 16 igers H 12 12	5 2 7 on A ER 6 6	4 7 pril 2, BB 8 8	5 7 12 1998 SO 8 8	28 UNIFORM# 39
8/13/70 Camden, New Jersey How Acquired Gardney Lee RHP 1/16/75 Hartland, Michigan How Acquired Gathright Joey OF	1998 1999 Total Claime YEAR 2002 Total Signed YEAR 2004	0-0 I-0 I-0 d off v I-1 I-1 as a fr	-0 6/0 -0 8/0 -0 14/ waivers fi L/SG/C -0 12/0 -0 12/ ree agent Avg.	5.83 2.00 70 3.84 rom the GS ER/ 0 4.03 70 4.03 c on May	7 8 66 I 9: Der A 55 55 I 7/ 19,	7.2 8.2 8.1 troit T IP 13.1 1998 H	4 12 16 igers H 12 12	5 2 7 on A ER 6 6	4 7 pril 2, BB 8 8	5 7 12 1998 SO 8 8	28 UNIFORM# 39
8/13/70 Camden, New Jersey How Acquired Gardner, Lee RHP 1/16/75 Hartland, Michigan How Acquired GathrightJoey OF 4/27/81	1998 1999 Total Claime YEAR 2002 Total Signed YEAR 2004 Total	0-0 1-0 1-(d off v 1-1 1-1 as a fi G	-0 6/0 -0 8/0 -0 14/ waivers fi L/SG/C -0 12/0 -0 12/ ree agent Avg.	3.86 3.86 70 3.86 70 4.02 70 4.02 70 4.03 70 5.03 70 5.03	7 8 8 66 I 1 Det 7 7 19,	7.2 8.2 16.1 troit T IP 13.1 1998 H	4 12 16 igers H 12 12	5 2 7 on A ER 6 6 6 0 0	4 7 pril 2, BB 8 8	5 7 12 1998 SO 8 8 8	28 UNIFORM# 39 UNIFORM# 43
8/13/70 Camden, New Jersey How Acquired Gardner, Lee RHP 1/16/75 Hartland, Michigan How Acquired Gathright Joey OF 4/27/81 Hattiesburg, MS	1998 1999 Total Claime YEAR 2002 Total Signed YEAR 2004 Total Selected	0-0 1-0 1-C d off v 1-1 1-1 1-1 19	-0 6/0 -0 8/0 -0 14/ waivers fi -0 12/ -0 12/ ree agent Avg. .250 .250	5.8 2.00 (0 3.8 room the common t	7 33 6 I Det A Det 7 7 9 19,	7.2 8.2 16.1 troit T IP 13.1 1998 H	4 12 16 igers H 12 12	5 2 7 on A ER 6 6 6 0 0	4 7 pril 2, BB 8 8	5 7 12 1998 SO 8 8 8	28 UNIFORM# 39 UNIFORM# 43
8/13/70 Camden, New Jersey How Acquired Gardner, Lee RHP 1/16/75 Hartland, Michigan How Acquired Gathright Joey OF 4/27/81 Hattiesburg, MS How Acquired	1998 1999 Total Claime YEAR 2002 Total Signed YEAR 2004 Total Selected	0-0 1-0 1-C d off v 1-1 1-1 1-1 19	-0 6/0 -0 8/0 0-0 14/ waivers fi L/SG/C -0 12/C -0 12/C ree agent Avg. .250 .250 e 32nd r	5.8 2.00 3.8 rom the common the c	7 3 6 I Der A 5 5 5 I 19,	7.2 8.2 8.2 16.1 troit T IIP 13.1 13.1 1998 H 13 13	4 12 16 iggers H 12 12	5 2 7 on A ER 6 6 6 0 0 Free 2	4 7 7 7 8 8 8 8 8 8 8 8 8 8 8 8 8 8 8 8	5 7 12 1998 SO 8 8 8	28 UNIFORM# 39 UNIFORM# 43
8/13/70 Camden, New Jersey How Acquired Gardner, Lee RHP 1/16/75 Hartland, Michigan How Acquired Gathright Joey OF 4/27/81 Hattiesburg, MS How Acquired Gaudin,Chad	1998 1999 Total Claime YEAR 2002 Total Signed YEAR 2004 Total Selected	0-0 1-0 1-0 1-1 0 1-1 1-1 1-1 1-	-0 6/0 -0 8/0 0-0 14/ waivers fi L/SG/C -0 12/0 -0 12/0 ree agent Avg. .250 .250 e 32nd r	5.8 2.00 2.00 3.84 rom the GS ER. 0 4.00 4.00 con Mag 52 52 round or GS ER. 3 3.60 3.60 3.60 3.60 3.60 3.60 3.60 3	7 33 6 I Per A 5 5 7 19, R II II	7.2 8.2 16.1 troit T 11P 13.1 13.1 1998 H 13 13	4 12 16 igers H 12 12 2B 0 0	5 2 7 on A ER 6 6 6 0 0 Free .	4 7 7 Pril 2, BB 8 8 8 8 Pril 2 Pril	5 7 12 1998 SO 8 8 RBI 1	28 UNIFORM# 39 UNIFORM# 43
8/13/70 Camden, New Jersey How Acquired Gardner, Lee RHP 1/16/75 Hartland, Michigan How Acquired Gathright Joey OF 4/27/81 Hattiesburg, MS How Acquired Gaudin,Chad RHP	1998 1999 Total Claime YEAR 2002 Total Signed YEAR 2004 Total Selected YEAR 2003	0-0 1-0 1-1 1-1 d off v 1-1 1-1 as a fin G 19 19 19 19 19 19 1-1 1-1	-0 6/0 -0 8/0 0-0 14/ waivers fi L/SG/C -0 12/0 -0 12/0 ree agent Avg. .250 .250 e 32nd r	5.8 2.00 3.84 com the common the	7 8 8 6 I e Det A 5 5 7 19, R II II II	7.2 8.2 16.1 troit T 11P 13.1 13.1 13.1 13.1 13.1 13.1 14.0 10.1	4 12 16 igers H 12 12 12 19 10 10 10 10 10 10 10 10 10 10 10 10 10	5 2 7 on A ER 6 6 6 0 0 Free A ER 16	4 7 7 8BB 8 8 8 8 8 8 8 8 8 8 8 8 8 8 8 8	5 7 12 1998 SO 8 8 8 RBI I I Draft	28 UNIFORM# 39 UNIFORM# 43
8/13/70 Camden, New Jersey How Acquired Gardner, Lee RHP 1/16/75 Hartland, Michigan How Acquired Gathright Joey OF 4/27/81 Hattiesburg, MS How Acquired Gaudin,Chad RHP 3/24/83	1998 1999 Total Claime YEAR 2002 Total Signed YEAR 2004 Total Selected YEAR 2003 2004 Total	0-0 1-0 1-1 1-1 1-1 1-1 as a fir G 19 19 19 19 19 19 2-0 1-2 3-2	-0 6/0 -0 8/0 -0 14/ waivers fi -0 12/0 -0 12/0 ree agent Avg. .250 .250 e 32nd r L/SG/C	5.8 ERA 0 4.00 A.00 A.00 A.00 A.00 A.00 A.00 A.0	7 8 8 6 I 9 Det A 7 9 19, R 11 11 11 11 15 5 5 8 11 11 11 15 15 15 16 17 18 18 18 18 18 18 18 18 18 18 18 18 18	7.2 8.2 6.1 troit T IP 13.1 1998 H 13 13 2001 IP 40.0 42.2 32.2	4 12 16 16 12 12 12 2B 0 0 0 1 June	5 2 7 on A ER 6 6 6 0 0 Free 2 ER 16 23 39	4 7 7 FBB 8 8 8 8 8 FFB 16 16 32	5 7 12 1998 SO 8 8 8 RBI I I Draft	28 UNIFORM# 39 UNIFORM# 43

Gipson,Charles	YEAR	G	Avg.	AB	R	Н	2B	3B	HR	RBI	UNIFORM#
INF/OF	2004	5	.500	4	- 1	2	0	0	0	0	17
12/16/72	Total	5	.500	4	- 1	2	0	0	0	0	
Orange, CA											
How Acquired	Signed a	as a fre	e agent	on Feb	ruary	/ 13, 20	004				
Gomes, Jonny	YEAR	G	Avg.	AB	R	н	2B	3B	HR	RBI	UNIFORM#
OF	2003	8	.133	15	- 1	2	- 1	0	0	0	60
11/22/80	2004	5	.071	14	0	- 1	0	0	0	- 1	
San Francisco, CA	Total	13	.103	29	ı	3	- 1	0	0	ı	
How Acquired	Selected	d in th	e 18th re	ound o	f the	2001 J	une [Oraft			
Gomez,Chris	YEAR	G	Avg.	AB	R	н	2B	3B	HR	RBI	UNIFORM#
SS	2001	58	.302	189	31	57	16	0	8	36	9
6/16/71	2002	129	.265	461	51	122	31	3	10	46	
Los Angeles, California	Total		.275	650	82		47	_	18	82	
How Acquired	Signed 1	to a m	inor leag	gue con	itract	on Jur	ne 27,	200	l		
Gonzalez,Dicky	YEAR	w/	L/SG/0	GS ER	RA	IP	н	ER	ВВ	so	UNIFORM#
RHP	2004	0-0	-0 4/0	6.1	14	7.1	9	5	2	7	43
12/21/78	Total	0-0	-0 4/	0 6.	14	7. I	9	5	2	7	
Bayamon, Puerto Rico											
How Acquired	Signed	as a fr	ee agen	t on N	ovem	ber 24	l, 2003	3			
Gonzalez, j eremi	YEAR	w /	L/SG/	GS ER	RA	IP	н	ER	ВВ	so	UNIFORM#
RHP	2003	6-11	-0 25/2	25 3.9	PΙΙ	56. l	131	68	69	97	54
1/8/75	2004	0-5	-0 11/	8 6.9	97	50. l	72	39	20	22	
Maracaibo, Venzuela			-0 36/						89	119	
How Acquired	signed	as a fr	ee agent	on No	ovem	ber 21	, 2002	2			
Gooden,Dwight	YEAR	w/	L/SG/	GS ER	RA	IP	н	ER	ВВ	so	UNIFORM#
RHP	2000	2-3	-0 8/8	6.6	63	36.2	47	27	20	23	16
11/16/64	Total	2-3	-0 8/	8 6.6	53 3	36.2	47	27	20	23	
Tampa, Florida											
How Acquired	Via tra	de fro	m the H	ouston	Astr	os on	April	13, 20	000, fo	r cash	
Gorecki,Rick	YEAR	w/	L/SG/	GS ER	RA	IP	н	ER	ВВ	so	UNIFORM#
RHP	1998	1-2				16.2	15	9	10	7	55
8/27/73	Total	1-2	-0 3/	3 4.8	36	16.2	15	9	10	7	
Evergreen, Illinois How Acquired	The D	ovil Da	vc' 20th	colocti	on in	tha 10	000 E	voons	ion D	nost fra	om the
How Acquired			ys' 20th Dodgers		OII III	uie i a	//O L	кранз	ם ווטונ	i ait ii (om the
GraffaninoTony	YEAR	G	Avg.	AB	R	н	2B	3B	HR	RBI	UNIFORM#
INF	1999	39	315	130	20	41	9	4	2	19	62, 26
6/6/72	2000	11	.300	20			ĺ	-	0	1	<i>52, 20</i>
Amityville, New York	Total			150				4	2	20	
How Acquired			ee agent								
Grieve, Ben	YEAR	G	Avg.	AB	R	н	2B	3B	HR	RBI	UNIFORM#
OF	2001	154	.264	542	72	143	30		П	72	18
5/4/76	2002	136	.251	482	62	121	30		19	64	.5
	2003	55	.230	165	28	38	7		4	17	
Arlington, lexas				103							
Arlington, Texas	Total			1189						153	
Arlington, lexas How Acquired	Total	345	.253	1189	162	302	67	2	34	153	nge for RHP



Guillen, Jose	YEAR	G	Avg.	АВ	R	н	2B	3B	HR	RBI	UNIFORM#
OF	1999	47	.244	168	24	41	10	0	2	13	30
5/17/76	2000	97	.253	316	40	80	16	5	10	41	
San Cristobal, DR	2001	41	.274	135	14	37	5	0	3	Ш	
	Total		.255	619		158		5	15	65	
How Acquired	Via trad	e with t	he Pitt	sburgh	Pirat	tes alo	ng wi	h RH	IP Jeff	Spark	s for C Joe
	Oliver a	ind C H	umber	to Cot	a on	July 23	3, 199	9			
Guillen,Ozzie	YEAR	G	Avg.	AB	R	н	2B	3B	HR	RBI	UNIFORM#
INF	2000	41	.243	107	22	26	4	0	2	12	13
1/20/64	Total	41	.243	107	22	26	4	0	2	12	
Ocumare del Tuy, Venezue	la										
How Acquired	Signed a	ıs a free	agent	on Apr	il 5, 2	2000					
Guthrie Mark	YEAR	W/L/	/SG/C	SS ER	Α	IP	н	ER	вв	so	UNIFORM#
LHP	2000	1-1-0	34/	0 4.5	0	32.0	30	17	15	14	36
9/22/65	Total	1-1-0	0 34/	0 4.5	0	32.0	30	17	15	14	
Buffalo, New York											
How Acquired				_		along	with	cash (consid	eratio	ns for OF
	Dave N	1artinez	on Ma	y 12, 2	000						
Guzman,Juan	YEAR	W/L	/SG/C	GS ER	Α	IP	н	ER	ВВ	so	UNIFORM#
RHP	2000	0-1-0	1/1	43.2	0	1.2	7	8	2	3	57
10/28/66	Total	0-1-0	0 I/	I 43.2	20	1.2	7	8	2	3	
Santo Domingo, DR											
How Acquired	Signed	as a free	e agent	on Jan	uary	7, 200	00				
Halama, j ohn	YEAR	W/L/	/SG/C	SS ER	Α	IP	н	ER	ВВ	so	UNIFORM#
LHP	2004	7-6-0	, .			18.2	134	62	27	59	52
2/22/72	Total	7-6-	0 34/	14 4.7	0 I	18.2	134	62	27	59	
Brooklyn, NY	C: 1	,		N.I.			. 200	,			
How Acquired	Signed	as a free	e agent	on INC	ovem	iber, 14	+, 200.	3			
Hall,Toby	YEAR	G	Avg.	AB	R	Н	2B	3B	HR	RBI	UNIFORM#
С	2000	4	.167	12	2	I	0	0	- 1	- 1	81,44
10/21/75	2001	49	.298	188	28		16	0	4	30	
Tacoma, Washington	2002	85	.258	330	37		19	I	6	42	
	2003	130	.253	463	50		23	0	12	47	
	2004 Total	119	.255	404	35		21 79	0 I	8 31	60 180	
How Acquired		in the		1397					31	100	
	Selected	ı ııı uıe	7u110t	illa oi i	uie i	777 Ju	ille D	ait			
HarperTravis	YEAR	W/L/	/SG/C	SS ER	Α	IP	Н	ER	BB	SO	UNIFORM#
RHP	2000	1-2-0				32.0	30	17	15	14	58
5/21/76	2001	0-2-0				7.0	15	5	3	2	
Harrisonburg, Virginia	2002	5-9-1				85.2	101	52	27	60	
	2003	4-8-1	61/			93.0	86	39	31	64	
	2004	6-2-0				78.2	69	34	23	59	
Hay Acquired		16-23-					301	14/	99	199	
How Acquired	Signed	as a free	agent	. june 2	., 17	70					



Hernandez/Roberto	YEAR	W/L	/SG/G	S ERA	۱	IP	н	ER	вв	so	UNIFORM#
RHP	1998	2-6-26	67/0	4.04	- 7	71.1	55	32	41	55	39
11/11/64	1999	2-3-43	72/0	3.07	7	73.I	68	25	33	69	
Santucre, Puerto Rico	2000	4-7-32	68/0	3.19	7	73.I	76	26	23	61	
	Total	-16-10	1 207/	0 3.43	3 21	18.0	199	83	97	185	
How Acquired	Signed	as a fre	e agent o	on Nov	/emb	oer 18	3, 199	7			
HendricksonMark	YEAR	W/L	/SG/G	S ERA	۱ ا	IP	н	ER	вв	so	UNIFORM#
LHP	2004	10-15-0	32/30	4.81	18	33. I	211	98	46	87	30
6/23/74	Total	10-15-	0 32/3	0 4.81	18	3.I	211	98	46	87	
Mount Vernon, WA											
How Acquired		de from e Kenn		orado	Roc	kies c	n De	cemb	er I4	1, 2003	3, in exchange for
Hill,Ken	YEAR	W/L	/SG/G	S ERA	١ .	IP	н	ER	ВВ	so	UNIFORM#
RHP	2001	0-1-0	5/0	12.27	,	7.1	10	10	5	2	44
12/14/65	Total	0-1-	0 5/0	12.27	7	7.1	10	10	5	2	
Lynn, Massachusetts											
How Acquired	Signed	as a fre	e agent o	on Feb	ruar	y 8, 20	001				
Hoover, Paul	YEAR	G	Avg.	AB	R	н	2B	3B	Н	R RB	I UNIFORM#
С	2001	3	.250	4	Π	I	0	0	0	0	15
4/14/76	2002	5	.176	17	- 1	3	0	0	0	2	
Columbus, Ohio	Total	8	.190	21	2	4	0	0	0	2	
How Acquired	Selected	in the	5th rour	nd of th	ne IS	998 Ju	ne D	raft			
Huff,Aubrey	YEAR	G	Avg.	AB	R	н	2B	3B	Н	R RB	I UNIFORM#
INF/OF	2000	39	.287	122	12	35	7	0	4	14	21,19
12/20/76	2001	Ш		411	42	102	25	- 1	8	45	
Marion, Ohio	2002	113		454	67	142	25		23	59	
	2003	162		636	91	198	47		34	107	
	2004	157		600	92	178	27	_	29	104	
Harris A annotation of	Total		.295 2						98	329	
How Acquired	Selected	in the	5th rour	nd of tr	ne is	998 Ju	ne D	ratt			
James,Delvin			/SG/G			IP	н	ER	ВВ	SO	UNIFORM#
RHP	2002	0-3-0		6.55		34.1	40	25	15	17	48
1/3/78	Total	0-3-	0 8/6	6.55	3	4.I	40	25	15	17	
Nacogdoches, Texas How Acquired	Selecte	ed in the	14th ro	und of	the	1996	June	Draft	t		
Jimenez, Jason	YEAR	W/L	/SG/G	S ERA	\	IP	н	ER	ВВ	so	UNIFORM#
LHP	2002	0-0-0	5/0	5.40)	6.2	9	4	1	5	54
1/10/76	Total	0-0-	0 5/0	5.40)	6.2	9	4	- 1	5	
Modesto, California											
How Acquired	Selecte	ed in the	28th ro	und in	the	1997	June	Draft	:		
Johnson, Jason	YEAR	W/L	/SG/G	S ERA	\	IP	н	ER	ВВ	so	UNIFORM#
RHP	1998	2-5-0	13/13	5.70) 6	50.0	74	38	27	36	41
10/27/73	Total	2-5-	0 13/1	3 5.70) 6	0.0	74	38	27	36	
Santa Barbara, California How Acquired	,		d slectio	n in th	e 19	98 Ex	pansi	on D	raft fr	om th	ne Pittsburgh
	Pirates										

Johnson,Russ	YEAR	G	Avg.	AB	R	н	2B	3B	HR	RBI	UNIFORM#
INF	2000	65	.254	185	28	47	8		2	17	10, 25
2/2/73	2001	85	.294	248	32	73	19	-	4	33	. 0, 20
Baton Rouge, Louisiana	2002	44	.216	111	15	24	5	0	- 1	12	
	Total		.265	544	75	144		_	7	62	
How Acquired	Via trac	de from	the Ho	uston A	stro	s for I	1 PH	Marc\	Valdes	on M	ay 27, 2000
Judd, Mile	YEAR	R W/I	L/SG/C	S ER/	Α	IP	н	ER	ВВ	so	UNIFORM#
RHP	2001	1-0-	0,-			20.0	19	9	10	П	50
6/30/75	Total	1-0	-0 8/	2 4.05	5 2	20.0	19	9	10	Ш	
San Diego, California How Acquired	Via tra	de fror	n the Lo	s Angele	es D	odger	s in e	xchar	nge for	cash,	March 28, 2001
KazmirScott			L/SG/C			IP	<u>H</u>	ER	BB	SO	UNIFORM#
LHP 1/24/84	2004 Total	2-3- 2-3	, -			33.1 33.1	33 33	21 21	21 21	41 41	57
Houston,TX	iotai	2-3	-0 0/	/ 3.0/	, 3	3.1	33	41	41	41	
How Acquired	Via tra	de fror	n the Ne	w York	Met	s on I	ulv 30	. 200	4. alon	g with	RHP Jose Diaz
	in excl	nange f	or RHP\	/ictor Z	amb	rano a	and R	HP B	artolo	me Fo	ortunato
Kelly, Kenny	YEAR	G	Avg.	AB	R	н	2B	3B	HR	RBI	UNIFORM#
OF	2000	- 1	.000	-	0	0	0	0	0	0	15
1/26/79	Total	ı	.000	ı	0	0	0	0	0	0	
Plant City, Florida How Acquired	Rays' 2r	nd rour	nd select	ion in th	ne I	997 Ju	ine D	raft			
Kelly, Mile	YEAR	G	Avg.	AB	R	н	2B	3B	HR	RBI	UNIFORM#
OF	1998	106	.240	279	39	67	П	2	10	33	24
6/2/70	Total	106	.240	279	39	67	- 11	2	10	33	
Los Angeles, California											
How Acquired			n the C				r a p	layer	to be	nam	ed later
	(Dmitri	Young)	on Nov	/ember	11, 1	1997					
Kennedyjoe	YEAR	W/I	L/SG/C	S ER/	4	IP	н	ER	BB	so	UNIFORM#
LHP	2001	7-8-				17.2	122	58	34	78	50, 17
5/24/79	2002	8-11-				96.2	204	99	55	109	
La Mesa, California	2003	3-12-				33.2	167	91	47	77	
How Acquired			-1 82/ nd choic						130	204	
	•								DP.		LINIEGDM#
Kent,Steve	YEAR		L/SG/C			IP .	<u>H</u>	ER		SO	UNIFORM#
LHP	2002 Total	0-2- 0-2) 5.65 '0 5.6 5		57.1	67 67	36 36	38 38	41 41	51
10/3/78 Frankfurt, Germany	iotai	0-2	-1 34/	0 3.03	, ,	7.1	67	30	30	41	
How Acquired	Via tra	de froi	n the Ar	aheim A	Ange	ls in e	xchar	nge fo	or cash	on D	ecember 13,
			lected by								
			3, 2001 fi								
Laforest,Pete	YEAR	G	Avg.	AB	R	н	2B	3B	HR	RBI	UNIFORM#
С	2003	19	.167	48	0	8	2	0	0	6	39
1/17/78	Total	19	.167	48	0	8	2	0	0	6	
Hull, PQ, Quebec		_									
How Acquired	Signed :	as a fre	e agent	on May	10.	1997					



Laker,Tim	YEAR	G	Avg.	AB	R	н	2B	3B	HR	RBI	UNIFORM#
С	1998	3	.200	5	I	- 1	0	0	0	0	26, 16
11/27/69	Total	3	.200	5	ı	I	0	0	0	0	
Encino, California How Acquired	Signod	mino	r league	contrac	t sadit	h tho	Pave	on D	ocomi	hor 19	1997
	Signed a	1111110	i league	COILLAC	L WIL	ii uie	Nays	OII D	ecem	Del 17	, 1777
Lamb, David	YEAR	G	Avg.	AB	R	Н	2B	3B	HR	RBI	UNIFORM#
INF	1999	55	.226	124	18	28	5	I	I	13	15
6/6/75	Total	55	.226	124	18	28	5	I	ı	13	
West Hills, California	C 1 .			. ,				/.		_	1 14 1000
How Acquired	Selected	1 from	the Balt	imore C	Priol	es in t	he Ku	ile V I	Draft,	Decer	mber 14, 1998
Ledesma _A aron	YEAR	G	Avg.	AB	R	н	2B	3B	HR	RBI	UNIFORM#
INF	1998	95	.324	299	30	97	16	3	0	29	4
6/3/71	1999	93	.265	294	32	78	15	0	0	30	
Union City, California	Total		.295	593		175	31	3	0	59	
How Acquired	Rays' 31	st sel	ection in	the 199	8 Ex	pansio	on Dr	aft fro	om th	e Balti	more Orioles
Lee, Travis	YEAR	G	Avg.	AB	R	н	2B	3B	HR	RBI	UNIFORM#
IB	2003	145	.275	542	75	149	37	3	19	70	16
5/26/75	Total		.275	542	75	149	37	3	19	70	
San Diego, CA											
How Acquired	Signed a	as a fre	ee agent	on Febr	uary	6, 20	03				
Levine, Al	YEAR	w/	L/SG/0	GS ER/	Δ.	IP	н	ER	ВВ	so	UNIFORM#
RHP	2003	3-5	-0 36/	0 2.90) 4	19.2	45	16	18	25	40
5/22/68	Total	3-5	-0 36/		0 4	9.2	45	16	18	25	
Park Ridge, IL											
How Acquired	Signed	as a fi	ee agent	on Apr	il 2, 2	2003					
			ree agent			2003 IP	н	ER	ВВ	so	UNIFORM#
How Acquired			L/SG/C	GS ER/	4		H	ER 4	BB 2	SO 4	UNIFORM#
How Acquired Lidle, Cory	YEAR	W /	L/SG/0	7.20	A	IP					
How Acquired Lidle, Cory RHP	YEAR	1-0 4-6	L/SG/ 0	7.20 1 5.03	A	5.0 96.2	8 114	4 54	2	4	
Lidle, Cory RHP 3/22/72	YEAR 1999 2000 Total	I-0 4-6 5-6	L/SG/0 -0 5/I -0 31/I 5-0 36/	7.20 1 5.03	3 10	5.0 96.2	8 114 122	4 54 58	2 32 34	4 62 66	
Lidle, Cory RHP 3/22/72 Hollywood, California	YEAR 1999 2000 Total	I-0 4-6 5-6	L/SG/0 -0 5/I -0 31/I 5-0 36/	7.20 1 5.03	3 10	5.0 96.2	8 114 122	4 54 58	2 32 34 cks or	4 62 66 Octo	27 ober 7, 1998
How Acquired Lidle, Cory RHP 3/22/72 Hollywood, California How Acquired	YEAR 1999 2000 Total Claime	I-0 4-6 5-6 ed off v	L/SG/(i-0 5/l i-0 31/l 6-0 36/ waivers fi	7.20 1 5.03 12 5.13 rom the	A) 3 9 4 Ariz	5.0 96.2 01.2 cona	8 114 122 Diamo	4 54 58 ndba	2 32 34 cks or	4 62 66 Octo	27 ober 7, 1998
How Acquired Lidle, Cory RHP 3/22/72 Hollywood, California How Acquired Liefer, Jeff	YEAR 1999 2000 Total Claime	1-0 4-6 5-6 ed off v	L/SG/6 -0 5/I -0 31/I 6-0 36/ waivers fi	7.20 1 5.03 12 5.13 rom the	A) 3 10 : Ariz	5.0 96.2 91.2 cona E	8 114 122 Diamo	4 54 58 ndba	2 32 34 cks or	4 62 66 Octo	27 ober 7, 1998 UNIFORM#
How Acquired Lidle, Cory RHP 3/22/72 Hollywood, California How Acquired Liefer, Jeff 3B	YEAR 1999 2000 Total Claime YEAR 2003	1-0 4-6 5-6 ed off v	L/SG/C -0 5/I -0 31/I 6-0 36/ waivers fi Avg. .177	7.20 1 5.03 12 5.13 rom the	A) (3) (4) (4) (4) (4) (4) (4) (4	5.0 96.2 01.2 cona E	8 114 122 Diamo	4 54 58 ndba	2 32 34 cks or HR	4 62 66 Octo	27 ober 7, 1998 UNIFORM#
How Acquired Lidle, Cory RHP 3/22/72 Hollywood, California How Acquired Liefer, Jeff 3B 8/17/74	YEAR 1999 2000 Total Claime YEAR 2003 Total	1-0 4-6 5-6 ed off v	L/SG/C -0 5/I -0 31/I 6-0 36/ waivers fi Avg. .177	7.20 1 5.03 12 5.13 rom the	A 9 9 9 9 9 9 9 9 9 9 9 9 9 9 9 9 9 9 9	5.0 96.2 01.2 cona E	8 114 122 Diamo	4 54 58 ndba	2 32 34 cks or HR	4 62 66 Octo	27 ober 7, 1998 UNIFORM#
How Acquired Lidle, Cory RHP 3/22/72 Hollywood, California How Acquired Liefer, Jeff 3B 8/17/74 Fontana, CA	YEAR 1999 2000 Total Claime YEAR 2003 Total	1-0 4-6 5-6 ed off v	L/SG/0 -0 5/1 -0 31/1 6-0 36/ waivers fi Avg. .177	7.20 1 5.03 12 5.13 rom the AB 113 113	A 9 9 9 9 9 9 9 9 9 9 9 9 9 9 9 9 9 9 9	5.0 96.2 01.2 cona E	8 114 122 Diamo	4 54 58 ndba	2 32 34 cks or HR 4	4 62 66 Octo	27 ober 7, 1998 UNIFORM#
How Acquired Lidle, Cory RHP 3/22/72 Hollywood, California How Acquired Liefer, Jeff 3B 8/17/74 Fontana, CA How Acquired	YEAR 1999 2000 Total Claime YEAR 2003 Total Signed a	1-0 4-6 5-6 ed off v	L/SG/6-0 5/1-0 31/16-0 36/waivers fi Avg	7.20 1 5.03 12 5.13 rom the AB 113 113	R 10 7,20	5.0 96.2 01.2 cona E H 20 20	8 114 122 Diamo 2B 4	4 54 58 ndbad 3B 0 0	2 32 34 cks or HR 4	4 62 66 Octo	27 ober 7, 1998 UNIFORM# 36
How Acquired Lidle, Cory RHP 3/22/72 Hollywood, California How Acquired Liefer, Jeff 3B 8/17/74 Fontana, CA How Acquired Lombard, George	YEAR 1999 2000 Total Claime YEAR 2003 Total Signed a	1-0 4-6 5-6 ed off v	L/SG/6 -0 5/1 -0 31/1 6-0 36/ waivers fi Avg. .177 .177 the agent	7.20 1 5.03 12 5.13 rom the AB 113 on June AB	A) 3 10 Ariz R 10 10 7,20	5.0 96.2 91.2 cona E H 20 20	8 114 122 Diamo 2B 4 4	4 54 58 ndbac 3B 0 0	2 32 34 cks or HR 4 4	4 62 66 Octo RBI 21 21	27 ober 7, 1998 UNIFORM# 36 UNIFORM#
How Acquired Lidle, Cory RHP 3/22/72 Hollywood, California How Acquired Liefer, Jeff 3B 8/17/74 Fontana, CA How Acquired Lombard, George OF	YEAR 1999 2000 Total Claime YEAR 2003 Total Signed a	1-0 4-6 5-6 ed off v G 44 44 45	L/SG/6 -0 5/1 -0 31/1 6-0 36/ waivers fi Avg. .177 .177 ee agent Avg. .216	7.20 1 5.03 12 5.13 rom the AB 113 113 on June AB 37	A)) 3 5 5 5 6 7 7 20 R 8	1P 5.0 96.2 11.2 cona E 20 20 20 3. H 8	8 14 122 Diamo 2B 4 4	4 54 58 ndba 3B 0 0	2 32 34 cks or HR 4 4	4 62 66 Octo RBI 21 21	27 ober 7, 1998 UNIFORM# 36 UNIFORM#
How Acquired Lidle, Cory RHP 3/22/72 Hollywood, California How Acquired Liefer, Jeff 3B 8/17/74 Fontana, CA How Acquired Lombard, George OF 9/14/75	YEAR 1999 2000 Total Claime YEAR 2003 Total Signed a YEAR 2003 Total	I W// I-0 4-6-6-6-6-6-6-6-6-6-6-6-6-6-6-6-6-6-6-6	L/SG/6 -0 5/1 -0 31/1 6-0 36/ waivers fi Avg. .177 .177 ee agent Avg. .216	7.20 1 5.03 12 5.11 room the AB 113 113 on June AB 37	R 10 10 7,20 R 8	Section Sect	8 4	4 54 58 ndbaa 3B 0 0	2 32 34 cks or HR 4 4	4 62 66 Octo RBI 21 21	27 ober 7, 1998 UNIFORM# 36 UNIFORM#
How Acquired Lidle, Cory RHP 3/22/72 Hollywood, California How Acquired Liefer, Jeff 3B 8/17/74 Fontana, CA How Acquired Lombard, George OF 9/14/75 Atlanta, GA	YEAR 1999 2000 Total Claime YEAR 2003 Total Signed a YEAR 2003 Total Claimeo	I-0 4-6 5-6 5-6 G 44 44 13 I3	L/SG/6 -0 5/1 -0 31/1 6-0 36/ waivers f Avg177 .177 ee agent Avg216	7.20 1 5.03 12 5.13 rom the AB 113 113 on June AB 37 37	R 10 10 7,20 R 8 8	Section Sect	8 4	4 54 58 ndbaa 3B 0 0	2 32 34 cks or HR 4 4	4 62 66 Octo RBI 21 21	27 ober 7, 1998 UNIFORM# 36 UNIFORM#
How Acquired Lidle, Cory RHP 3/22/72 Hollywood, California How Acquired Liefer, Jeff 3B 8/17/74 Fontana, CA How Acquired Lombard, George OF 9/14/75 Atlanta, GA How Acquired	YEAR 1999 2000 Total Claime YEAR 2003 Total Signed a YEAR 2003 Total Claimed	I-0	L/SG/6 -0 5/1 -0 31/1 6-0 36/ waivers f Avg177 .177 ee agent Avg216 .216 vaivers fro	7.20 1 5.03 12 5.13 rom the AB 113 113 on June AB 37 37 om Det	R 10 10 7,20 R 8 8	1P 5.0 66.2 11.2 12.2 12.2 12.2 12.2 12.2 12.2	8 14 122 Diamo 2B 4 4 4 1 1 1 1 1 1 1	4 54 558 ndbac 3B 0 0 0 3B 0 0 arch	2 32 34 34 cks or HR 4 4 1 1	4 62 66 Octo RBI 21 21 RBI 4 4	27 ober 7, 1998 UNIFORM# 36 UNIFORM# 24
How Acquired Lidle, Cory RHP 3/22/72 Hollywood, California How Acquired Liefer, Jeff 3B 8/17/74 Fontana, CA How Acquired Lombard, George OF 9/14/75 Atlanta, GA How Acquired Lopez, Albie	YEAR 1999 2000 Total Claime YEAR 2003 Total Signed a YEAR 2003 Total Claimeo	G 44 44 44 13 13 13 14 off w	L/SG/6 -0 5/1 -0 31/1 6-0 36/ waivers fr Avg177 -177	AB 37 37 37 37 37 37 37 37 37 37 37	R 10 7, 20 R 8 8	P 5.0 96.2 11.2 20 20 20 8 8 8 8 Figers 1P 79.2 20 20 3 3 4 4 4 4 4 4 4 4	8 4	4 54 58 ndbar 3B 0 0 0 3B 0 0 0 0 0 0 0 0 0 0 0 0 0 0	2 32 34 cks or HR 4 4	4 62 66 Octo RBI 21 21 RBI 4	27 ober 7, 1998 UNIFORM# 36 UNIFORM# 24
How Acquired Lidle, Cory RHP 3/22/72 Hollywood, California How Acquired Liefer, Jeff 3B 8/17/74 Fontana, CA How Acquired Lombard, George OF 9/14/75 Atlanta, GA How Acquired Lopez, Albie RHP	YEAR 1999 2000 Total Claime YEAR 2003 Total Signed a YEAR 2003 Total Claimed	G 13 13 13 13 13 13 13 13 14 Off w	L/SG/6 -0 5/1 -0 31/1 6-0 36/ waivers fr Avg177 -177	AB 37 37 37 37 37 37 37 37 37 3	R 10 7, 20 R 8 8	1P 5.0 96.2 11.2 10.00 12.	8 1 4 1 2 2 2 4 4 4 4 4 4 4	4 54 58 ndbad 3B 0 0 0 arch ER 23	2 32 34 34 cks or HR 4 4 4 1 1 28.	4 62 66 n Octoo	27 ober 7, 1998 UNIFORM# 36 UNIFORM# 24
How Acquired Lidle, Cory RHP 3/22/72 Hollywood, California How Acquired Liefer, Jeff 3B 8/17/74 Fontana, CA How Acquired Lombard, George OF 9/14/75 Atlanta, GA How Acquired Lopez,Albie RHP 8/18/71	YEAR 1999 2000 Total Claime YEAR 2003 Total Signed a YEAR 2003 Total Claime YEAR 1998 1999	G 13 13 13 13 13 13 13 13 14 Off w	L/SG/0 -0 5/1 -0 31/1 6-0 36/ waivers fr Avg177 -177 ee agent Avg216 -216 -1 54/6 -1 54/6 -2 45/2	AB 113 113 on June AB 37 37 om Det 0 2.66 0 5.46 14 4.13	R 10 7, 20 R 8 8	Section Sect	8 14 122 2iamo 2B 4 4 4 4 1 1 1 1 1 1	4 54 58 ndbad 3B 0 0 0 arch ER 23 33	2 32 34 cks or HR 4 4 1 1 28.	RBI 4 4 4 SO 62 37	27 ober 7, 1998 UNIFORM# 36 UNIFORM# 24
How Acquired Lidle, Cory RHP 3/22/72 Hollywood, California How Acquired Liefer, Jeff 3B 8/17/74 Fontana, CA How Acquired Lombard, George OF 9/14/75 Atlanta, GA How Acquired Lopez,Albie RHP 8/18/71	YEAR 1999 2000 Total Claime YEAR 2003 Total Signed a YEAR 2003 Total Claimed YEAR 1998 1999 2000 2001 Total	G H3 H3 H	L/SG/0 -0 5/1 -0 31/1 -0 36/ waivers fr Avg177 .177 ee agent Avg216 .216 vaivers fr -1 51/1 -1 51/1 -2 45/2 -0 20/2	7.20 1 5.03 12 5.13 rom the AB 113 113 on June AB 37 37 om Det GS ER 0 2.60 0 5.40 1.4 4.13 1.0 5.34 7444.2	R 10 10 7,20 R 8 8 18 14 12 7 45	1P 5.0 6.2 11.2 12.0	8 14 122 Diamo 2B 4 4 4 4 4 4 4 6 6 6	4 54 58 ndbad 3B 0 0 0 arch ER 23 33 85 74 215	2 32 34 cks or HR 4 4 4 1 1 28. BB 32 24 73 51	RBI 4 4 SO 62 62 37 96 67 262	27 ober 7, 1998 UNIFORM# 24 UNIFORM#

Lowery, Terrell YEAR G Avg. AB R H 2B 3B HR OF 1999 66 .259 185 25 48 15 1 2 10/25/70 Total 66 .259 185 25 48 15 1 2 Oakland, California	DRI LINIEODM#
10/25/70 Total 66 .259 185 25 48 15 1 2	RBI UNIFORM#
10,12,7,10	17 50
Oakland, California	17
Lieux A amaina de Ciana de la face acomp Neuropheu IO 1000	
How Acquired Signed as a free agent November 19, 1998	
Lugo, Julio YEAR G Avg. AB R H 2B 3B HR	RBI UNIFORM#
SS 2003 117 .275 433 58 119 13 4 15	53 23
11/16/75 2004 157 .275 581 83 160 41 4 7	75
	128
How Acquired Signed as a free agent on May 15, 2003	
Malaska,Mark YEAR W/L/SG/GS ERA IP H ER BB S	 so
LHP 2003 2-1-0 22/0 2.81 16.0 13 5 12	17 46
	17
Youngstown, OH	
How Acquired Selected in the 8th round of the 2000 June Draft.	
Martin,Al YEAR G Avg. AB R H 2B 3B HR	RBI UNIFORM#
OF 2003 100 .252 238 19 60 12 2 3	26 9
11/24/67 Total 100 .252 238 19 60 12 2 3	26
West Covina, CA	
How Acquired Signed as a free agent on March 28, 2003.	
Martin,Tom YEAR W/L/SG/GS ERA IP H ER BB S	so
LHP 2002 0-0-0 2/0 16.20 1.2 5 3 I	1
5/21/70 Total 0-0-0 2/0 16.20 1.2 5 3 1	1
Charleston, South Carolina	
onal local, odd. od. oma	
How Acquired Signed as a Free Agent on November 29, 2001	
How Acquired Signed as a Free Agent on November 29, 2001	RBI UNIFORM#
How Acquired Signed as a Free Agent on November 29, 2001	RBI UNIFORM# 20 14
How Acquired Signed as a Free Agent on November 29, 2001 Martinez, Dave YEAR G Avg. AB R H 2B 3B HR	
How Acquired Signed as a Free Agent on November 29, 2001 Martinez,Dave YEAR G Avg. AB R H 2B 3B HR OF 1998 90 .256 309 31 79 11 0 3 9/26/64 1999 143 .284 514 79 146 25 5 6 Brooklyn, New York 2000 28 .260 104 12 27 4 2 I	20 I4 66 I2
How Acquired Signed as a Free Agent on November 29, 2001 Martinez,Dave YEAR G Avg. AB R H 2B 3B HR OF 1998 90 .256 309 31 79 11 0 3 9/26/64 1999 143 .284 514 79 146 25 5 6 Brooklyn, New York 2000 28 .260 104 12 27 4 2 1 Total 261 .272 927 122 252 40 7 10	20 I4 66
How Acquired Signed as a Free Agent on November 29, 2001 Martinez,Dave YEAR G Avg. AB R H 2B 3B HR OF 1998 90 .256 309 31 79 11 0 3 9/26/64 1999 143 .284 514 79 146 25 5 6 Brooklyn, New York 2000 28 .260 104 12 27 4 2 I	20 I4 66 I2
How Acquired Signed as a Free Agent on November 29, 2001 Martinez,Dave YEAR G Avg. AB R H 2B 3B HR OF 1998 90 .256 309 31 79 11 0 3 9/26/64 1999 143 .284 514 79 146 25 5 6 Brooklyn, New York 2000 28 .260 104 12 27 4 2 1 Total 261 .272 927 122 252 40 7 10 How Acquired Signed as a free agent on December 4, 1997	20 I4 66 I2
How Acquired Signed as a Free Agent on November 29, 2001 Martinez,Dave YEAR G Avg. AB R H 2B 3B HR OF 1998 90 .256 309 31 79 11 0 3 9/26/64 1999 143 .284 514 79 146 25 5 6 Brooklyn, New York 2000 28 .260 104 12 27 4 2 1 Total 261 .272 927 122 252 40 7 10 How Acquired Signed as a free agent on December 4, 1997	20 14 66 12 98
How Acquired Signed as a Free Agent on November 29, 2001 Martinez,Dave YEAR G Avg. AB R H 2B 3B HR OF 1998 90 .256 309 31 79 11 0 3 9/26/64 1999 143 .284 514 79 146 25 5 6 Brooklyn, New York 2000 28 .260 104 12 27 4 2 1 Total 261 .272 927 122 252 40 7 10 How Acquired Signed as a free agent on December 4, 1997 Agency Agency AB R H 2B 3B HR	20 14 66 12 98 RBI UNIFORM#
Martinez,Dave YEAR G Avg. AB R H 2B 3B HR	20 14 66 12 98 FBI UNIFORM# 17 16 14 31 14 15 16 16 16 16 16 16 16
November 29, 2001 Martinez, Dave YEAR G Avg. AB R H 2B 3B HR	20 14 66 12 98 FBI UNIFORM# 17 16 14 31 14 15 16 16 16 16 16 16 16
Martinez,Dave YEAR G Avg. AB R H 2B 3B HR	20 14 66 12 98 FBI UNIFORM# 17 16 14 31 14 15 16 16 16 16 16 16 16
Martinez,Dave YEAR G Avg. AB R H 2B 3B HR	20 14 66 12 98
Martinez, Dave YEAR G Avg. AB R H 2B 3B HR	20 14 66 12 98
Martinez, Felix YEAR G Avg. AB R H 2B 3B HR	20 14 66 12 98
Martinez,Felix YEAR G Avg. AB R H 2B 3B HR	20 14 66 12 98
Martinez,Dave YEAR G Avg. AB R H 2B 3B HR	20 14 66 12 98
Martinez,Dave YEAR G Avg. AB R H 2B 3B HR	20 14 66 12 98
Martinez,Dave YEAR G Avg. AB R H 2B 3B HR	20 14 66 12 98
Martinez,Dave YEAR G Avg. AB R H 2B 3B HR	20 14 66 12 98



McClain,Scott	YEAR	G	Avg.	AB	R	н	2B	3B	HR	RBI	UNIFORM#
INF	1998	9	.100	20	2	2	0	0	0	0	20
5/19/72	Total	9	.100	20	2	2	0	0	0	0	
Simi Valley, California											
How Acquired	Signed	as a fre	e agent	on Janu	uary 2	27, 199	98				
McClung,Seth	YEAF	R W/	L/SG/	GS ER	Α	IP	н	ER	вв	so	UNIFORM#
RHP	2003	4-1	-0 12/	5 5.3	35	38.2	33	23	25	25	37
2/7/81	Total	4-I	-0 12	/5 5. 3	35	38.2	33	23	25	25	
Lewisburg, WV											
How Acquired	Selecti	ed in th	ne 5th re	ound of	the	1999 J	une [Draft.			
McCraclen,Quinton	YEAR	G	Avg.	AB	R	н	2B	3B	HR	RBI	UNIFORM#
OF	1998	155	.292	614	76	179	38	-	7	59	3
8/16/70	1999	40	.250	148	20	37	6	- 1	- 1	18	
Wilmington, NC	2000	15	.129	31	5	4	0	-	0	2	
	Total		.277	793	101		44	_	8	79	
How Acquired	,		nd selec	tion in	the I	998 E	kpans	ion D	Praft fr	om th	ne Colorado
	Rockies	5									
McGriff,Fred	YEAR	G	Avg.	AB	R	н	2B	3B	HR	RBI	UNIFORM#
IB	1998	151	.284	564	73	160	33	0	19	81	29
10/31/63	1999	144	.310	529	75	164	30	- 1	32	104	
Tampa, Florida	2000	158	.277	566	82	157	18	0	27	106	
	2001	97	.318	343	40	109	18		19	61	
	2004	27	.181	72	7	13	3	-	2	7	
	Total			2002						352	
How Acquired			the Atlanta		aves f	for cas	h No	vemb	er 18	, 1997	Signed as a
Meacham,Rusty	YEAF	R W/	L/SG/	GS ER	A	IP	н	ER	ВВ	so	UNIFORM#
RHP	2001	1-3	-0 24/	0 5.6	50	35.1	39	22	10	13	37
1/27/68	Total	1-3	-0 24			35.1	39	22	10	13	-
Stuart, Florida											
How Acquired	Signed	as a fr	ee agen	t on Jar	nuary	31, 20	100				
Meciŗ Jim	YEAF	R W/	L/SG/	GS ER	Α	IP	н	ER	ВВ	so	UNIFORM#
RHP	1998	7-2	-0 68/	0 3.1	1	84.0	68	29	33	77	45
5/16/70	1999	0-1	-0 17/	0 2.6	i l	20.2	15	6	14	15	
Queens, New York	2000	7-2	-I 38/	0 3.0	8	49.2	35	17	22	33	
• /	Total	14-4	-1 123	3.0	3 1	54. I	118	52	69	125	
How Acquired	Rays'	8th se	lection i	in the I	998 I	Expans	ion [Oraft 1	from t	he Bo	ston Red Sox
MillerTrever	YEAF	R W/	L/SG/	GS ER	Α	IP	н	ER	ВВ	so	UNIFORM#
LHP	2004	1-1-	-I 60/	0 3.1	2	49.0	48	17	15	43	51
5/29/73	Total		-1 60			19.0	48	17	15	43	•
Louisville, KY											
How Acquired	Signed	as a fr	ee agen	t on Jar	nuary	6, 200)4				
Morris, Jim	YEAF	R W/	L/SG/	GS ER	Α	IP	н	ER	ВВ	so	UNIFORM#
Morris,Jim			L/SG/								
LHP	1999	0-0	-0 5/0	5.7	79	4.2	3	3	2	3	UNIFORM#
LHP 1/19/64	1999 2000	0-0 0-0	-0 5/0 -0 16/	0 5.7 0 4.3	79 85	4.2 10.1	3 10	3 5	2	3 10	
LHP	1999 2000 Total	0-0 0-0 0-0	-0 5/0	0 5.7 0 4.3 /0 4.8	79 85 80	4.2 10.1 15.0	3	3	2	3	

Moss,Damian	YEAR	W/I	L/SG/G	S ER	Δ	IP	н	ER	ВВ	so	UNIFORM#
LHP	2004	0-1-				8.0	13	15	5	6	32
11/24/76	Total			2 16.8		8.0	13	15	5	6	32
Darlinghurst, Australia											
How Acquired	Signed	as a fn	ee agent	on Janı	uary	22, 20	04				
Newman,Alan	YEAR	W/I	L/SG/G	S ER	A	IP	н	ER	ВВ	so	UNIFORM#
LHP	1999	2-2-	-0 18/0	6.89	9	15.2	22	12	9	20	46
10/2/69	Total	2-2	-0 18/	0 6.8	9 I	5.2	22	12	9	20	
La Habra, CA	C: 1	,				10.10	00				
How Acquired	Signed	as a tn	ee agent	Noven	nber	19,19	98				
Nunez,Franklin	YEAR	W/I	L/SG/G	S ER	A	IP	н	ER	BB	so	UNIFORM#
RHP	2004	0-3-				10.2	П	7	7	14	47
1/18/77	Total	0-3	-0 8/0	5.9	ı	0.2	Ш	7	7	14	
Nagua, DR How Acquired	Signed	as a fn	ee agent	Noven	nhar	19 19	92				
	Signed	as a 11	ee agent	INOVEII	ibei	17,17	70				
Ordoñez,Rey	YEAR	G	Avg.	AB	R	Н	2B				UNIFORM#
SS	2003	34	.316	117	14	37	11	0	3	22	10
1/11/71	Total	34	.316	117	14	37	Ш	0	3	22	
Havana, Cuba How Acquired	Acquire	d from	the Ne	w York	Moto	on F)ecen	her	15 20	N2 wit	h cash
110WAcquileu	consider										ii casii
				,							
Parque, Jim			L/SG/G			IP	Н	ER	BB	SO	UNIFORM#
LHP	2003	1-1-				17.1	27	23	16	8	28
2/8/76 Norwalk, CA	Total	1-1	-0 5/:	5 11.9	4 I	7. I	27	23	16	8	
How Acquired	Signed	as a fn	ee agent	on lan	ıarv	20.20	03				
	0.802			ja							
Parris,Steve			L/SG/G			IP	Н	ER		SO	UNIFORM#
RHP	2003	0-3-				43.2	60	30	13	14	39
12/16/67	Total	0-3	-0 10/	/ 6.1	8 4	3.2	60	30	13	14	
Norwalk, CA How Acquired	Signed	as a fn	ee agent	on lan	ıarv	16 20	03				
	Jigirica	as a 11	ec agent	On Jan	Jan 7	10, 20					
Pennington,Brad	YEAR	W/I	L/SG/G	S ER	A	IP	Н	ER	BB	SO	UNIFORM#
LHP	1998	0-0-			-	0.0	I	I	3	0	57
4/14/69	Total	0-0	-0 1/0)	-	0.0	ı	- 1	3	0	
Salem, Indiana How Acquired	Signed	as a fn	ee agent	lanuar	, 27	1998					
	0.802			jaaa. j							
Perez, Antonio	YEAR	G	Avg.	AB	R	Н	2B	3B	HR	RBI	UNIFORM#
INF	2003	48	.248	125	19	31	13		6	18	I
1/26/80	Total	48	.248	125	19	31	13	0	6	18	
Bani, DR	F 4	o Soat	tla Marir	ore wit	h Ma	nagor	· I میں	Pinio	lla in d	vchan	go for
	From the Seattle Mariners with Manager Lou Piniella in exchange for Randy Winn, Oct. 28, 2002.										
How Acquired			Oct. 28, 2	.002.							
How Acquired	Randy V	√inn, C			_						LINIES DATE
How Acquired Perez, Eduardo	Randy V	Vinn, C	Avg.	AB	R	н	2B		HR		UNIFORM#
How Acquired Perez, Eduardo INF/OF	YEAR 2004	Vinn, C G 13	Avg. .211	AB 38	2	8	2	0	I	7	UNIFORM#
How Acquired Perez, Eduardo	Randy V	Vinn, C	Avg.	AB				0	HR		



YEAR 2001 2002 Total Signed YEAR 2003 Total	2-2 1-2 3- 4	.2 ection L/S -5 -0 I-5 ree a	G/G 49/0 26/0 75/0	3.48 4.78 0 3.97 on May	A 8 6 3 7 9	IP 62.0 37.2	10 11 on Di H 53 30 83	0 I raft fr ER 24 20 44	BB 24 27	SO 54 36	yeland Indians UNIFORM# 61
Total Rays' 34 YEAR 2001 2002 Total Signed YEAR 2003 Total	73 th sel W/ 2-2 1-2 3-4 as a fi	-5 -0 -5	G/G 49/0 26/0 75/0	237 the 199 S ERA 3.48 4.78 D 3.97 on May	31 8 Ex	59 cpansic IP 62.0 37.2	H 53 30	eraft fr	6 om th	33 se Clev SO 54 36	UNIFORM#
YEAR 2001 2002 Total Signed YEAR 2003 Total	w/ 2-2 1-2 3-4 as a fi	L/S -5 -0 I-5 ree a	G/G: 49/0 26/0 75/ 0	3.48 4.78 0 3.97 on May	A (3)	(pansional) IP 62.0 37.2 99.2	on Dr	ER 24 20	BB 24 27	SO 54 36	UNIFORM#
YEAR 2001 2002 Total Signed YEAR 2003 Total	2-2 1-2 3-4 as a fi	L/S -5 -0 I-5 ree a	49/0 26/0 75/(3.48 4.78 0 3.97 on May	A 8 6 3 7 9	IP 62.0 37.2	H 53 30	ER 24 20	BB 24 27	SO 54 36	UNIFORM#
2001 2002 Total Signed YEAR 2003 Total	2-2 1-2 3- 4 as a fi	-5 -0 I-5 ree a	49/0 26/0 75/0 gent	3.48 4.78 0 3.97 on May	3 (62.0 37.2 99.2	53 30	24 20	24 27	54 36	
2002 Total Signed : YEAR 2003 Total	1-2 3-4 as a fi G	-0 I-5 ree a	26/0 75/0 gent o	4.78 0 3.97 on May	7 9	37.2 99.2	30	20	27	36	61
YEAR 2003 Total	3-4 as a fi	ree a	75/0 gent (0 3.97 on May	7 9	9.2					
YEAR 2003 Total	as a fr G 14	ree a	igent (on May			83	11			
YEAR 2003 Total	G	A			24,	1997		77	5 I	90	
2003 Total	14		vg.	4.5		1771					
Total		- 13		AB	R	н	2B	3B	HR	RBI	UNIFORM#
	14		88	32	5	6	3	0	2	3	32
Claimed		.18	88	32	5	6	3	0	2	3	
Claimed											
Claimed	off w	aive	rs fro	m the (Oak	land A	thleti	cs on	Augu	st 18, 1	2003.
YEAR	W/	L/S	G/G	S ERA	١.	IP	н	ER	вв	so	UNIFORM#
2001	0-0	-0	3/0	2.45	;	3.2	6	- 1	2	2	48
Total	0-0)-0	3/0	2.45	5	3.2	6	- 1	2	2	
Signed	as a fi	ee a	gent (on Mar	ch 2	28, 200)				
YEAR	W/	L/S	G/G	S ERA	١	IP	н	ER	ВВ	so	UNIFORM#
1998	2-8	-0	16/15	4.98	} {	86.2	95	48	21	55	56, 35
1999	6-6					94.2	121	61	41	55	
2000							200	-	•		
								. –			
				the 19	98 E	expans	ion L	raft f	rom t	he	
VEAD	\A//	I /S	G/G	C EDA	_	ID.	_	ED	DD	50	UNIFORM#
		-							-		57
iotai	0-3	5-U	10/3	3 3.22	2 3	9.2	40	23	3	13	
Signed	as a fi	ee a	igent (on Janu	ary	29, 20	03				
YEAR	W/	L/S	G/G	S ERA	<u>, </u>	IP	н	ER	ВВ	so	UNIFORM#
2004	0-2	-0	4/2	9.00)	8.0	12	8	6	4	31
Total	0-2	2-0	4/2	9.00)	8.0	12	8	6	4	
Signed	as a fi	ee a	gent (on Janu	ary	23, 20	04				
YEAR	G	A	vg.	AB	R	н	2B	3B	HR	RBI	UNIFORM#
1998	2	.0	00	3	0	0	0	0	0	0	15
Total	2	.00	00	3	0	0	0	0	0	0	
Ray's 22	nd se	lectio	on in	the 199	98 E	xpansi	on D	raft fi	om th	ne St. I	_ouis
	YEAR 2001 Total Signed YEAR 1998 1999 2000 2001 Total Rays' I' Colora YEAR 2003 Total Signed YEAR 2004 Total Signed YEAR 1998 Total	YEAR W/ 2001 0-0 Total 0-0 Signed as a fi YEAR W/ 1998 2-8 1999 6-6 2000 7-10 2001 3-13 Total 18-3: Rays' 19th se Colorado Ro YEAR W/ 2003 0-3 Total 0-3 Signed as a fi YEAR W/ 2004 0-2 Total 0-2 Signed as a fi YEAR G 1998 2 Total 2	YEAR W/L/S 2001 0-0-0 Total 0-0-0 Signed as a free a YEAR W/L/S 1998 2-8-0 1999 6-6-0 2000 7-10-0 2001 3-13-0 Total 18-37-0 Rays' 19th selectic Colorado Rockie YEAR W/L/S 2003 0-3-0 Total 0-3-0 Signed as a free a YEAR W/L/S 2004 0-2-0 Total 0-2-0 Signed as a free a 1998 2 0 Total 2 0	YEAR W/L/SG/G 2001 0-0-0 3/0 Total 0-0-0 3/0 Signed as a free agent YEAR W/L/SG/G 1998 2-8-0 16/15 1999 6-6-0 27/12 2000 7-10-0 30/27 2001 3-13-0 25/25 Total 18-37-0 98/7 Rays' 19th selection in Colorado Rockies YEAR W/L/SG/G 2003 0-3-0 10/3 Total 0-3-0 10/3 Total 0-3-0 10/3 Signed as a free agent YEAR W/L/SG/G 2004 0-2-0 4/2 Total 0-2-0 4/2 Signed as a free agent YEAR G Avg. 1998 2 .000 Total 2 .000	YEAR W/L/SG/GS ERA 2001 0-0-0 3/0 2.45 Total 0-0-0 3/0 2.45 Signed as a free agent on Mar YEAR W/L/SG/GS ERA 1998 2-8-0 16/15 4.96 1999 6-6-0 27/12 5.80 2000 7-10-0 30/27 4.41 2001 3-13-0 25/25 5.89 Total 18-37-0 98/79 5.20 Rays' 19th selection in the 19 Colorado Rockies YEAR W/L/SG/GS ERA 2003 0-3-0 10/3 5.22 Total 0-3-0 10/3 5.22 Total 0-3-0 10/3 5.22 Signed as a free agent on Janu YEAR W/L/SG/GS ERA 2004 0-2-0 4/2 9.00 Signed as a free agent on Janu YEAR G Avg. AB 1998 2 .000 3 Total 2 .000 3	YEAR W/L/SG/GS ERA 2001 0-0-0 3/0 2.45 Total 0-0-0 3/0 2.45 Signed as a free agent on March 2 YEAR W/L/SG/GS ERA 1998 2-8-0 16/15 4.98 8 1999 6-6-0 27/12 5.80 9 2000 7-10-0 30/27 4.41 17 2001 3-13-0 25/25 5.89 14 Total 18-37-0 98/79 5.20 49 Rays' 19th selection in the 1998 E Colorado Rockies YEAR W/L/SG/GS ERA 2003 0-3-0 10/3 5.22 Total 0-3-0 10/3 5.22 3 Signed as a free agent on January YEAR W/L/SG/GS ERA 2004 0-2-0 4/2 9.00 Total 0-2-0 4/2 9.00 Signed as a free agent on January YEAR G Avg. AB R 1998 2 .000 3 0 Total 2 .000 3 0	YEAR W/L/SG/GS ERA IP 2001 0-0-0 3/0 2.45 3.2 Total 0-0-0 3/0 2.45 3.2 Signed as a free agent on March 28, 200 YEAR W/L/SG/GS ERA IP 1998 2-8-0 16/15 4.98 86.2 1999 6-6-0 27/12 5.80 94.2 2000 7-10-0 30/27 4.41 173.1 2001 3-13-0 25/25 5.89 140.2 Total 18-37-0 98/79 5.20 495.1 Rays' 19th selection in the 1998 Expans Colorado Rockies Colorado Rockies YEAR W/L/SG/GS ERA IP 2003 0-3-0 10/3 5.22 39.2 Total 0-3-0 10/3 5.22 39.2 YEAR W/L/SG/GS ERA IP 2004 0-2-0 4/2 9.00 8.0 Total 0-2-0 4/2 9.00 8.0 Total 0-2-0 4/2 9.00 8.0	YEAR W/L/SG/GS ERA IP H 2001 0-0-0 3/0 2.45 3.2 6 Total 0-0-0 3/0 2.45 3.2 6 Signed as a free agent on March 28, 2001 YEAR W/L/SG/GS ERA IP H IP H 1998 2-8-0 16/15 4.98 86.2 95 1999 6-6-0 27/12 5.80 94.2 121 2000 7-10-0 30/27 4.41 173.1 200 2001 3-13-0 25/25 5.89 140.2 167 Total 18-37-0 98/79 5.20 495.1 583 Rays' 19th selection in the 1998 Expansion D Colorado Rockies YEAR W/L/SG/GS ERA IP H 2003 0-3-0 10/3 5.22 39.2 40 Total 0-3-0 10/3 5.22 39.2 40 Total 0-3-0 10/3 5.22 39.2 40 Total 0-3-0 4/2 9.00 8.0 12 Total 0-2-0 4/2 9.00	YEAR W/L/SG/GS ERA IP H ER 2001 0-0-0 3/0 2.45 3.2 6 I Total 0-0-0 3/0 2.45 3.2 6 I Signed as a free agent on March 28, 2001 YEAR W/L/SG/GS ERA IP H ER 1998 2-8-0 16/15 4.98 86.2 95 48 1999 6-6-0 27/12 5.80 94.2 121 61 2000 7-10-0 30/27 4.41 173.1 200 85 2001 3-13-0 25/25 5.89 140.2 167 92 Total 18-37-0 98/79 5.20 495.1 583 286 Rays' 19th selection in the 1998 Expansion Draft of Colorado Rockies YEAR W/L/SG/GS ERA IP H ER 2003 0-3-0 10/3 5.22 39.2 40 23 Total 0-3-0 10/3 5.22 39.2 40 23 <	YEAR W/L/SG/GS ERA IP H ER BB 2001 0-0-0 3/0 2.45 3.2 6 I 2 Total 0-0-0 3/0 2.45 3.2 6 I 2 Signed as a free agent on March 28, 2001 YEAR W/L/SG/GS ERA IP H ER BB 1998 2-8-0 16/15 4.98 86.2 95 48 21 1999 6-6-0 27/12 5.80 94.2 121 61 41 2000 7-10-0 30/27 4.41 173.1 200 85 39 2001 3-13-0 25/25 5.89 140.2 167 92 45 Total 18-37-0 98/79 5.20 495.1 583 286 146 Rays' 19th selection in the 1998 Expansion Draft from the Colorado Rockies Draft from the Colorado Rockies 40 23 5 YEAR W/L/SG/GS ERA IP H ER BB BB	2001 0-0-0 3/0 2.45 3.2 6 I 2 2 Total 0-0-0 3/0 2.45 3.2 6 I 2 2 Signed as a free agent on March 28, 2001 YEAR W/L/SG/GS ERA IP H ER BB SO 1998 2-8-0 16/15 4.98 86.2 95 48 21 55 1999 6-6-0 27/12 5.80 94.2 121 61 41 55 2000 7-10-0 30/27 4.41 173.1 200 85 39 95 2001 3-13-0 25/25 5.89 140.2 167 92 45 87 Total 18-37-0 98/79 5.20 495.1 583 286 146 292 Rays' 19th selection in the 1998 Expansion Draft from the Colorado Rockies YEAR W/L/SG/GS ERA IP H ER BB SO 2003 0-3-0 10/3 5.22 39.2 40 23 5 13 Total 0-3-0 10/3 5.22 39.2 40 23 5 13 Signed as a free agent on January 29, 2003 YEAR W/L/SG/GS ERA IP H ER BB SO 2004 0-2-0 4/2 9.00 8.0 12 8 6 4 Total 0-2-0 4/2 9.00 8.0 12 8 6 4 Signed as a free agent on January 23, 2004 YEAR G Avg. AB R H 2B 3B HR RBI 1998 2 .000 3 0 0 0 0 0 0 0

Rocker, John	YEAR	W/L	/SG/0	GS ER	ŁΑ	IP	н	ER	ВВ	so	UNIFORM#
LHP	2003	0-0-0) 2/0	9.0	20	1.0	2	Т	3	0	48
10/17/74	Total	0-0-				1.0	2	- i	3	Ŏ	10
Statesboro, GA			-				_	-	•	•	
How Acquired	Signed	as a fre	e agent	on Ap	oril 10	0, 2003					
Rolls,Damian	YEAR	G	Avg.	AB	R	н	2B	3B	HR	RBI	UNIFORM#
INF	2000	3	.333	3	0	- 1	0	0	0	0	71,33
9/15/77	2001	81	.262	237	33	62	П	- 1	2	12	
Kansas City, Kansas	2002	21	.292	89	15	26	6	- 1	0	6	
	2003	107	.255	373	43		20		7	46	
	2004	53	.162	117	12		5	-	0	9	
	Total		.248			203	42	_	9	73	1000
How Acquired	selected							ash D	ecem	ber 13	,1999was
Romano Jason	YEAR	G	Avg.	AB	R	н	2B	3B	HR	RBI	UNIFORM#
INF	2004	4	.125	8	0		0	0	0	I	8
6/24/79	Total	4	.125	8	0	- 1	0	0	0	ı	
Tampa, FL How Acquired	Via trad INF Ant			s Angel	es D	odgers	on A	pril 3	3, 2004	4 in ex	change for
Rose, Brian	YEAR	W/L	/SG/C	SS ER	A	IP	н	ER	ВВ	so	UNIFORM#
RHP	2001	0-2-0	7/3	8.8	35	20.1	31	20	12	Ш	52
2/13/76	Total	0-2-	0 7/	3 8.8	35	20. I	31	20	12	П	
New Bedford, Massachus How Acquired		ed off w	aivers fi	rom th	e Ne	ew Yorl	k Met	s on /	April 2	24, 200)I
Ruebel, Matt		W/L				IP	н	ER	ВВ	so	UNIFORM#
LHP	1998	0-2-0				8.2	Ш	6	4	6	36, 53
10/16/69	Total	0-2-	0 7/	I 6.2	23	8.2	Ш	6	4	6	
Cincinnati, Ohio How Acquired	Signed	as a fre	e agent	on Jar	nuary	27, 19	98				
Rupe, Ryan	YEAR	W/L	/SG/C	GS ER	A	IP	н	ER	вв	so	UNIFORM#
RHP	1999	8-9-0	24/2	4 4.5	55 I	42.I	136	72	57	97	24
3/31/75	2000	5-6-0	18/1	8 6.9	92	91.0	121	70	34	61	
Houston, Texas	2001	5-12-0				43.1		105	48	123	
	2002	5-10-0				90.0	83	56	25	67	
How Acquired		23-3 th roun							164	348	
Sanchez,Rey	YEAR	G	Avg.	AB	R	н	2B	3B	HR	RBI	UNIFORM#
INF	2004	91	.246	285	23		14	-	2	26	I
10/5/67	Total	91	.246	285	23	70	14	3	2	26	
Rio Piedras, PR				_							
How Acquired	Signed a	is a free	agent	on De	cemb	per 16,	2003				
Sandberg.Jared	YEAR	G	Avg.		R		2B				UNIFORM#
3B	2001	39	.206	136	13		7		- 1	15	10, 26
3/2/78 Olympia Washington	2002	102 55	.229 .213	358	55		21 10		18	54	
Olympia, Washington	2003 Total		.213	136 630	15 83				6 25	23 92	
How Acquired	Rays' 16										



Santana, j ulio	YEAR	W/L/	SG/G	S ERA	<u> </u>	IP	Н	ER	BB	so	UNIFORM#
RHP	1998	5-6-0	32/19	4.23	14	10. I	144	66	60	60	60
1/20/74	1999	1-4-0		7.32		55.1	66	45	32	34	
San Pedro de Marcoris, DR									92	94	
How Acquired	Claime	d off wa	ivers fro	om the	Texa	is Ran	ngers	on A	ypril 2	7, 1998	3
SaundersJony	YEAR	W/L/	'SG/G	S ERA	ı I	IP	н	ER	ВВ	so	UNIFORM#
LHP	1998	6-15-0	31/31	4.12	19	92. I	191	88	Ш	172	31
4/29/74	1999	3-3-0	9/9	6.43		12.0	53	30	29	30	
Baltimore, Maryland		9-18-0									
How Acquired	Rays' I	st round Marlins	selection	on in th	e I	998 E	xpans	ion L	Oraft fi	om th	e Florida
Seay, Bobby	YEAR	W/L/	'SG/G	S ERA	<u> </u>	IP	н	ER	ВВ	so	UNIFORM#
LHP	2001	1-1-0	12/0	6.23		3.0	13	9	5	12	27, 46
6/20/78	2003	0-0-0	12/0	3.00		9.0	7	3	6	5	27, 10
Sarasota, Florida	2004	0-0-0	21/0	2.38	2	22.2	21	6	5	17	
	Total	1-1-0	45/0	3.63	4	4.2	41	18	16	34	
How Acquired	Signed	as a free	agent o	on Nov	emb	er 8,	1996				
Sheets, Andy	YEAR	G	Avg.	AB	R	н	2B	3B	HR	RBI	UNIFORM#
INF	2001	49	.196	153	10	30	8	0	- 1	14	26
11-19-71	2002			149	18	37	4		4	22	
Baton Rouge, Louisiana	Total				28	67	12	-	5	36	
How Acquired	Signed a	s a free	agent o	n Nove	mbe	er 15,	2000				
Shumpert, Terry	YEAR	G	Avg.	AB	R	н	2B		HR	RBI	UNIFORM#
INF/OF	2003		.190	84	14	16	5	2	2	7	22
8/16/66	Total	59 .	190	84	14	16	5	2	2	7	
Paducah, KY	c. 1	,		м	20	200	,				
How Acquired	Signed a	s a free	agent o	n Marc	n 29	, 2003	3				
Silvestri,Dave	YEAR	G	Avg.	AB	R	н	2B	3B	HR	RBI	UNIFORM#
INF	1998		.071	14	0	- 1	0	0	0	0	17
9/29/67	Total	8.	071	14	0	I	0	0	0	0	
St. Louis, Missouri How Acquired	Signed a	s a free	agent o	n Janua	ry 2	7, 199	98				
Simon,Randall	YEAR	G	Avg.	AB	R	н	2B	3B	HR	RBI	UNIFORM#
INF	2004		.118	17	2	2	0	0	0	0	35
		_		17	2	2	0	0	0	0	
5/26/75	Total	8.	118	17	_						
5/26/75 Willemstad, Curacao	Total	8.	118	17	-						
	Total Signed a					9, 200	4				
Willemstad, Curacao		s a free	agent o			9, 200 H	4 2B	3B	HR	RBI	UNIFORM
Willemstad, Curacao How Acquired Smith, Bobby INF	Signed a	G I I 7	Avg. .276	n Augus AB 370	R 44	H	2B	3	П	55	UNIFORM # 9, 20
Willemstad, Curacao How Acquired Smith, Bobby INF 5/10/74	Signed a YEAR 1998 1999	G 117 68	Avg. .276 .181	n Augu: AB 370 199	R 44 18	H 102 36	2B	3 I	11	55 19	
Willemstad, Curacao How Acquired Smith, Bobby INF	Signed a YEAR 1998 1999 2000	G 117 68 48	Avg. .276 .181 .234	AB 370 199	R 44 18 21	H 102 36 41	2B 15 4 8	3 I 0	11 3 6	55 19 26	
Willemstad, Curacao How Acquired Smith, Bobby INF 5/10/74	Signed a YEAR 1998 1999 2000 2001	s a free G 117 68 48 6	Avg. .276 .181 .234 .105	AB 370 199 175 19	R 44 18 21	H 102 36 41 2	2B 15 4 8 0	3 1 0 0	11 3 6 0	55 19 26 1	
Willemstad, Curacao How Acquired Smith, Bobby INF 5/10/74	Signed a YEAR 1998 1999 2000	G 117 68 48 6 17	Avg. .276 .181 .234 .105	AB 370 199 175 19 63	R 44 18 21 1	H 102 36 41	2B 15 4 8	3 1 0 0	11 3 6	55 19 26	

Smith, Jason	YEAR	G	Avg.	AB	R	н	2B	3B	HR	RB	UNIFORM#
INF	2002	24	.200	65	9	13	I	2	- 1	6	29, 3
7/24/77	2003	- 1	.250	4	0	- 1	0	0	0	0	
Meridian, Mississippi	Total	25	.212	66	9	14	- 1	2	- 1	6	
How Acquired											to be named
											ay in exchange
	for IB I	red Mc	Griff an	nd cash	con	sidera	tions	July 2	7, 200	01.	
Sorrento Paul	YEAR	G	Avg.	АВ	R	н	2B	3B	HF	RB	UNIFORM#
IB/OF	1998	137	.225	435	40	98	27	0	17	57	44
11/17/65	1999	99	.235	294	40	69	14	- 1	Ш	42	
Somerville, Massachusetts	Total	236	.229	729	80	167	41	- 1	28	99	
How Acquired	Signed a	as a free	agent	on Dec	emb	er 9, I	998				
Sosa, Jorge	YEAR	W/L	/SG/C	S ER	A	IP	н	ER	ВВ	so	UNIFORM#
RHP	2002	2-7-0	31/1	4 5.5	3 9	99.1	88	61	54	48	59, 36
4/28/77	2003	5-12-0	29/1	9 4.6	2 12	28.2	137	66	60	72	ŕ
Santo Domingo, DR	2004	4-7-I	43/8	3 5.5	3 9	99.1	100	61	54	94	
· ·	Total	11-26-	1 5.1	7103/	4132	27. I	325	188	168	214	
How Acquired	Was c	laimed fi	rom the	e Milwa	ukee	Brew	ers o	n Ma	rch 18	3, 200	2.Was
	selecte	ed by the	e Milwa	ukee B	rewe	rs in t	he Ru	ıle V	Draft	on D	ecember 13,
	2001, f	rom the	Seattle	e Marin	ers						
Sparks, Jeff	YEAR	W/L	/SG/C	S ER	A	IP	н	ER	ВВ	so	UNIFORM#
RHP	1999	0-0-I	8/0	5.4	0	10.0	6	6	12	17	62
4/4/72	2000	0-1-0	15/0	3.5	4 2	20.1	13	8	19	24	
Houston, Texas	Total	0-1-	I 23/	0 4.1	5 3	0. I	19	14	31	41	
How Acquired	Via tra	de with	the Pit	tsburgh	Pira	tes ald	ong w	ith Jo	se G	uillen f	for C Joe
	Oliver	and C I	Humbe	rto Cot	a on	July 2	3, 199	99			
Springer, Dennis	YEAR	W/L	/SG/C	S ER	A	IP	н	ER	ВВ	so	UNIFORM#
RHP	1998	3-11-0	29/1	7 5.4	5 I	15.2	120	70	61	46	35
2/12/65	Total	3-11-	0 29/	17 5.4	5 11	5.2	120	70	61	46	
Fresno, California											
How Acquired	Rays' I	3th sele	ection ir	the I	998 E	xpans	ion D	Praft f	rom 1	the Ar	naheim Angels
Standridge, Jason	YEAR	W/L	/SG/C	S ER	A	IP	н	ER	ВВ	so	UNIFORM#
RHP	2001	0-0-0	9/1	4.6	6	19.1	19	10	14	9	53
11/9/78	2002	0-0-0	1/0	9.0	0	3.0	7	3	4	- 1	
Birmingham, Alabama	2003	0-5-0	8/7	6.3	7 3	35. I	38	25	16	20	
· ·	2004	0-0-0	3/1	9.0	0	10.0	14	10	4	7	
	Total	0-5-	0 21/	9 6.3	8 6	7.2	78	48	38	37	
How Acquired	Rays' fi	rst rour	nd selec	tion of	the	1997 J	une [Oraft			
Stocker, Kevin	YEAR	G	Avg.	AB	R	н	2B	3B	HR	RB	UNIFORM#
SS	1998	112	.208	336	37	70	- 11	3	6	25	19
2/13/70	1999	79	.299	254	39	76	- 11	2	- 1	27	
Spokane, Washington	2000	40	.263	114	20	30	7		2	8	
	Total		.250	704		176	29	_	9	60	
How Acquired		le from the Expa			a Phi	llies fo	or OF	Bob	by Ab	reu, th	ne Rays' 3rd

Sturtze, Tanyon	YEAR	W/L/	SG/GS	ERA	IP	н	ER	ВВ	so	UNIFORM#
RHP	2000	4-0-0	19/5	2.56	52.2	47	15	15	38	49
10/12/70	2001	11-12-1	39/27	4.42	195.1	200	96	79	110	
Worcester, Massachusetts	2002	4-18-0	33/33	5.18	224.0	271	129	89	137	
	Total I	9-30-I	91/65	4.58	472.0	518	240	183	285	
How Acquired	Via trac	le with t	he Chica	ago W	nite Sox	for IN	VF Tor	ny Gra	ıffanin	o on
	May 31	, 2000								
Switzer, Jon	YEAR	W/L/	sg/gs	ERA	IP	н	ER	ВВ	so	UNIFORM#
LHP	2003	0-0-0	5/0	7.45	9.2	13	8	3	7	43
8/13/79	Total	0-0-0	5/0	7.45	9.2	13	8	3	7	
Houston,TX										
How Acquired	Selecte	d in seco	and roun	ıd (47t	h overal	ll) in th	ne 200) I Jun	e Free	Agent Draft.
Tatis,Ramon	YEAR	W/L/	SG/GS	ERA	IP	н	ER	ВВ	so	UNIFORM#
LHP	1998	0-0-0	22/0	13.89	11.2	23	18	17	5	52
5/2/73	Total	0-0-0			11.2	23	18	17	5	
Guayubin, DR									•	
How Acquired	Rays' 2	lst selec	tion in tl	ne 199	8 Expan	sion D	Oraft f	rom t	he Ch	icago Cubs
Taylor, Billy	YEAR	W/L/	SG/GS	ERA	IP	н	ER	ВВ	so	UNIFORM#
RHP	2000	1-3-0	17/0	8.56	13.2	13	13	Ш	13	37
10/16/61	Total	1-3-0	17/0	8.56	13.2	13	13	П	13	
Monticello, Florida										
How Acquired	Signed	as a free	agent M	larch 3	1, 2000					
Timmons,Ozzie	YEAR	G A	Avg. A	λB	R H	2B	3B	HR	RBI	UNIFORM#
OF	2000	12 .	341	41	9 14			4	13	44
9/18/70	Total	12 .:	341	4 I	9 14	4 3	0	4	13	
Tampa, Florida										
How Acquired	Signed a	s a free a	agent on	Octo	ber 29,	1999				
Trachsel,Steve	YEAR	W/L/	sg/gs	ERA	IP	н	ER	ВВ	so	UNIFORM#
RHP	2000	6-10-0	23/23	4.58	137.2	160	70	50	78	46
10/31/70	Total	6-10-0	23/23	4.58	137.2	160	70	50	78	
Oxnard, California										
How Acquired	Signed	as a free	agent o	n Janua	ıry 13, 2	2000				
Trammell,Bubba	YEAR	G A	Avg. A	λB	R H	2B	3B	HR	RBI	UNIFORM#
OF	1998	59 .	286 I	99	28 57	7 18	1	12	35	21
11/6/71	1999				49 82			14	39	
Knoxville, Tennessee	2000				19 52		_	7	33	
	Total 2				96 19			33	107	
How Acquired	Rays' 11	th select	ion in th	e 1998	3 Expans	sion D	raft fr	om th	ne Det	roit Tigers
Truby, Chris	YEAR	G A	Avg. A	λB	R H	2B	3B	HR	RBI	UNIFORM#
INF	2003	13 .	279	43	4 12	2 3	0	0	3	25
12/9/73	Total	13 .	279	43	4 12	2 3	0	0	3	
Palm Springs, CA										
Palm Springs, CA How Acquired	Signed a	s free ag	ent on Ja	anuary	6, 2003					

Tyner, Jason	YEAR	G A	Avg.	AB	R	Н	2B	3B	HR	RBI	UNIFORM#
OF	2000		241	83	6	20	2	0	0	8	14, 11
4/23/77	2001			396		Ш	8	5	0	21	
Beaumont, Texas	2002		214	168	17	36	2	I	0	9	
	2003 Total		278 263 (90 654	12 80	25 1 72	7 17	0 6	0	6 36	
How Acquired								_	_		OF Bubba
1 low Acquired		ell and RH							* * 1130	11 101 \	OI Bubba
Upton,B.J.	YEAR	G A	Avg.	AB	R	н	2B	3B	HR	RBI	UNIFORM#
INF	2004	45 .:	258	159	19	41	8	2	4	12	9
8/21/84	Total	45 .	258	159	19	41	8	2	4	12	
Norfolk,VA											
How Acquired	Selected	d in the fi	rst rou	nd (2nc	l ove	all) o	of the	2002	2 June	Free	Agent Draft
Valentine Javier	YEAR	G A	Avg.	AB	R	н	2B	3B	HR	RBI	UNIFORM#
С	2003			135	13	30	7	I	3	15	20
9/19/75	Total	49 .	222	135	13	30	7	- 1	3	15	
Manati, PR How Acquired	From th	ne Milwual	kee Bre	wers o	n Mar	rch 24	4, 200	3 in e	exchar	nge for	OF Jason Conti.
Vaughn, Greg	YEAR	G A	Avg.	AB	R	н	2B	3B	HR	RBI	UNIFORM#
OF	2000	127 .:	254	461	83	117	27	Т	28	74	23
7/3/65	2001	136 .:	233	485	74	113	25	0	24	82	
Sacramento, California	2002	69 .	163	251	28	41	10	2	8	29	
	Total			736 I			35	2	32	Ш	
How Acquired	Signed a	as a free a	igent o	n Dece	mber	13,	1999				
Venafio, Mile	YEAR	W/L/						ER	BB	so	UNIFORM#
LHP	2003	1-0-0	24/0	4.74		0.0	24	10	3	9	43
8/02/73	Total	1-0-0	24/0	4.74	19	.0	24	10	3	9	
Tacoma Park, MD How Acquired	Signed	as a free	agent o	on Mare	ch 28	, 200	3				
Wade, Terrell	YEAR	W/L/S	SG/G	S ERA	\	•	н	ER	ВВ	so	UNIFORM#
LHP	1998	1-1-0	2/2	5.06	10).2	14	6	2	8	36
1/25/73	Total	1-1-0	2/2	5.06	10	.2	14	6	2	8	
Rembert, South Carolina							_				_
How Acquired	Rays' 3	0th selec	tion in	the 199	98 Ex	pansi	on D	raft f	rom t	he Atl	anta Braves
WaechterDoug	YEAR	W/L/	SG/G	S ERA	. II	•	н	ER	ВВ	so	UNIFORM#
RHP	2003	3-2-0	6/5	3.31	35		29	13	15	29	40
1/28/81	2004	5-7-0	14/14		70		68	47	33	36	
St. Petersburg, FL	Total			9 5.11			97	60	48	65	
How Acquired	Selecte	ed in the 1	third ro	ound of	the I	999	June	Draft			
Wallace, Jeff		W/L/						ER	ВВ	so	UNIFORM#
LHP	2001	0-3-0	29/1	3.40	50		43	19	37	38	51
4/12/76	Total	0-3-0	29/1	3.40	50). I	43	19	37	38	
Wheeling, West Virginia How Acquired	Signed	as a free	agent (on Janu	ary I	0, 20	01				



Walton, Jerome	YEAR	G	Avg.	AB	R	н	2B	3B	HF	R RB	UNIFORM#
OF	1998	12	.324	34	4		3	0	0	3	27
7/8/65	Total	12	.324	34	4		3	-	ŏ	3	21
Coweta County, Georgia	1000			٠.		• • • • • • • • • • • • • • • • • • • •	•	•	•	-	
How Acquired	Signed a	as a fre	ee agent	on lan	uarv	27, 199	98				
				,	/						
Webb, John			L/SG/G			IP	Н	ER		SO	UNIFORM#
RHP	2004	0-0				9.0	12	7	7	9	53
5/23/79	Total	0-0	0-0 4/	0 7.0	00	9.0	12	7	7	9	
Pensacola, FL	C I ·				٠.					24.2	004
How Acquired	Claime	ed off v	waiver fr	om the	e Chi	cago C	ubs c	n Fel	oruar	y 2 4 , 2	004
WheelerDan	YEAF	R W/	L/SG/0	GS ER	RA	IP	н	ER	вв	so	UNIFORM#
RHP	1999	0-4	-0 6/6	5.8	37	30.2	35	20	13	32	34
12/10/77	2000	1-1	-0 11/2	2 5.4	18	23.0	29	14	13	17	
Providence, Rhode Island	2001	1-0	-0 13/	0 8.6	66	17.2	30	17	5	12	
	Total	2-5	-0 30/	/8 6. 4	13	71.1	94	51	31	61	
How Acquired	Signed	as a fr	ree agent	on M	ay 7,	1999					
White Rick	YEAF	R W/	L/SG/0	GS ER	ΙA	IP	н	ER	ВВ	so	UNIFORM#
RHP	1998	2-6	-0 38/	3 3.8	30	68.2	66	29	23	39	51
12/23/68	1999	5-3	-0 63/	1 4.0	08	0.80	132	49	38	81	
Springfield, Ohio	2000	3-6	-2 44/	0 3.4	41	71.1	57	27	29	47	
	Total	10-15	5-2 145	/4 3.8	31 2	48.0	255	105	90	167	
How Acquired	Signed	as a fr	ree agent	on Jar	nuary	25, 19	997				
Williams, Gerald	YEAR	G	Avg.	AB	R	н	2B	3B	HF	RB	UNIFORM#
OF	2000	146	.274	632	87	173	30	2	21	89	4
8/10/66	2001	59	.207	232	30	48	17	0	4	17	
New Orleans, Louisiana	Total	205	.256	864	117	221	47	2	25	116	
How Acquired	Signed a	as a fre	ee agent	Decen	nber	20, 199	99				
Wilson,Paul	YEAR	R W/	L/SG/0	GS ER	A	IP	н	ER	ВВ	so	UNIFORM#
RHP	2000	1-4	-0 11/	7 3.3	35	51.0	38	19	18	40	41
3/28/73	2001	8-9	•			51.1	165	82	52	119	
Orlando, Florida	2002	6-12				93.2	219		67	III	
,	Total	15-25	5-0 78/	61 4.2	23 3	96.0	384	186	119	230	
How Acquired	Via tra	de wit	h the Ne	ew Yor	k Me	ts alon	g with	n OF	lason	Tyner	for OF Bubba
•	Tramn	nell and	RHP R	ick Wh	ite c	n Augu	ust 28	, 200	Ď	,	
Winn,Randy	YEAR	G	Avg.	AB	R	н	2B	3B	НЕ	RB	UNIFORM#
OF	1998	109	.278	338	51		9	9		17	2
6/9/74	1999	79	.267	303	44		16	4	2	24	_
Los Angeles, California	2000	47	.252	159	28		5	0	ī	16	
_007.00,000,0000001110	2001	128	.273	429	54			6	6	50	
	2002	152	.298	607	87		39	9	14	75	
	Total		.288		141			15		125	
How Acquired	Rays' 29	th sel	ection in	the 19	998 E	xpansi	on Di	raft fr	om tl	ne Floi	rida Marlins

Witt,Bobby	YEAR	W/L/	SG/GS	ERA	IP	Н	ER	BB	SO	UNIFORM#
RHP	1999	7-15-0	32/32	5.84	180.1	213	117	97	123	53
5/11/64	Total	7-15-0	32/32	5.84	180.1	213	117	97	123	
Arlington, Virginia										
How Acquired	Signed	as a free	agent Ja	nuary 2	.0, 1999					
Yan, Esteban	YEAR	W/L/:	sg/gs	ERA	IP	н	ER	вв	so	UNIFORM#
RHP	1998	5-4-	I 64/0	3.86	88.2	78	38	3 41	77	43
6/22/74	1999	3-4-	0 50/1	5.90	61.0	77	40	32	46	•
Campina del Seibo, DR	2000	7-8-	0 43/2	0 6.2	1 137.2	158	95	42	. 111	
	2001	4-6-2	2 54/0	3.90	62.1	64	27	<i>'</i> 11	64	}
	2002	7-8-I								
		26-30-								
How Acquired	Rays' 9	th selecti	on in the	e 1998	Expansi	on Dr	aft fr	om th	ne Balt	imore Orioles
ZambrangVictor	YEAR	W/L/:	sg/gs	ERA	IP	н	ER	вв	so	UNIFORM#
RHP	2001	6-2-2	36/0	3.16	51.1	38	18	18	58	60, 47
8/6/75	2002	8-8-I	42/11	5.53	114.0	120	70	68	73	
Los Teques, Venezuela	2003	12-10-0	34/28	4.21	188.1	165	88	106	132	
	2004	9-7-0	23/22	4.43	128.0	107	63	96	109	
		35-27-3					239	288	372	
How Acquired	Signed	as a free	agent oi	n March	n 14, 19	96				

TAMPA BAY DEVIL RAYS **EXPANSION DRAFT SELECTIONS** Date: November 18, 1997 Site:PhoenixAZ Round I: 18. Jim Mecir, RHP Boston 19. Bryan Rekar, RHP I. Tony Saunders, LHP Florida Colorado 2. Quinton McCracken, OF Colorado 20. Rick Gorecki, RHP Los Angeles 3. Bobby Abreu, OF Houston 21. Ramon Tatis, LHP Chicago St. Louis 4. Miguel Cairo, 2B Chicago 22. Kerry Robinson, OF 23. Steve Cox, IB Oakland 5. Rich Butler, OF Toronto 6. Bobby Smith, 3B Atlanta 24. Albie Lopez, RHP Cleveland 7. Jason Johnson, RHP Pittsburgh 25. Jose Paniagua, RHP Montreal 26. Carlos Mendoza, OF New York 8. Dmitri Young, OF/1B Cincinnati 9. Esteban Yan, RHP **Baltimore** Round3: 10. Mike Difelice, C St. Louis 27. Ryan Karp, LHP Philadelphia San Fran. 11. Bubba Trammell, OF Detroit 28. Santos Hernandez, RHP Seattle 29. Randy Winn, OF Florida 12. Andy Sheets, SS Anaheim 30. Terrell Wade, LHP Atlanta 13. Dennis Springer, RHP Round2: 31. Aaron Ledesma, SS **Baltimore** 14. Dan Carlson, RHP San Fran. 32. Brooks Kieschnick, IB Chicago New York 33. Luke Wilcox, OF New York 15. Brian Boehringer, RHP 16. Mike Duvall, LHP Florida 34. Herbert Perry, IB Cleveland 35. Vaughn Eshelman, LHP Oakland 17. John LeRoy, RHP Atlanta

Opposing Pitchers vs. Rays

Pitcher	2004 W-L	Career W-L	Career at Tropicana Field	Pitcher	2004 W-L	Career W-L	Career at Tropicana Field
Abbott, Paul				Cloude, Ken			
Acevedo, Juan				Coco, Pascual			
Adkins, Jon				Colon, Bartolo			
Alfonseca, Antonio				Cone, David			
Almanza, Armando				Contreras, Jose			
Anderson, Brian				Corderdo, Francisco			
Anderson, Matt				Cormier, Rheal			
Appier, Kevin Armas, Tony				Cornejo, Nate Cornelius, Reid			
Arrojo, Rolando				Crabtree, Tim			
Arroyo, Bronson				Crawford, Paxton			
Ashby, Andy				Croushore, Rick	0-0	0-1	0-1
Assenmacher, Paul				Daal, Omar			
Atchison, Scott				Davis, Doug			
Avery, Steve				DeJean, Mike			
Ayala, Bobby Baez, Danys				Dempster, Ryan Dickey, R.A			
Baldwin, James				Dickson, Jason			
Bale, John				Dingman, Craig			
Batista, Miguel				Dotel, Octavio			
Bauer, Rick				Douglass, Seann	0-1	0-1	0- I
Bautista, Denny				Drabek, Doug			
Beck, Rod				Drese, Ryan			
Bedard, Erik				Driskill, Travis			
Belcher, Tim				Dubose, Eric Duchscherer, Justin .			
Benes, Alan				Durbin, Chad			
Benitez, Amando				Eaton, Adam			
Benoit, Joaquin				Embree, Alan			
Bere, Jason				Erickson, Scott			
Benero, Adam				Escobar, Kelvim			
Biddle, Rocky				Estes, Shawn			
Blair, Willie				Etherton, Seth			
Bonderman, Jeremy . Bones, Ricky				Eyre, Scot Farnsworth, Jeff			
Borbon, Pedro				Fassero, Jeff			
Borkowski, Dave				Fernandez, Alex			
Bottalico, Ricky				Finley, Chuck			
Bottenfield, Kent	0-0	I-0	0-0	Fiore, Tony			
Boyd, Jason				Florie, Bryce			
Bradford, Chad				Fogg, Josh	0-0	I-0	1-0
Brantley, Jeff				Fossum, Casey			
Brocail, Doug Brock, Chris				Foster, Kevin Foulke, Keith			
Brown, Kevin				Fox, Chad			
Bruske, Jim				Franklin, Ryan			
Buddie, Mike				Frascatore, John			
Buehrle, Mark	0-0	5-1	4-1	Frasor, Jason	1-0	I-0	0-0
Bukvich, Ryan				Garces, Rich			
Burba, Dave				Garcia, Freddy			
Burkett, John				Garland, Jon			
Burnett, A.J				Glover, Gary Gobble, Jimmy			
Cabrera, Daniel				Gomes, Wayne			
Camp, Sean				Gooden, Dwight			
Candiotti, Tom				Gordon, Tom			
Carpenter, Chris				Green, Tyler	0-0	I-0	0-0
Carrasco, Hector				Greisinger, Seth			
Castillo, Carlos				Groom, Buddy			
Castillo, Frank				Guardado, Eddie			
Chacon, Shawn Charlton, Norm				Guzman, Juan Halama, John			
Cho, Jin Ho				Halladay, Roy			
Chulk, Vinny				Hamilton, Joey			
Clark, Mark				Hammond, Chris			
Clemens, Roger				Haney, Chris			
Clement, Matt	0-0	I-0	0-0	Harden, Rich			

Pitcher	2004 W-L	Career W-L	Career at Tropicana Field	Pitcher	2004 W-L	Career W-L	Career at Tropicana Field
Harrang, Aaron			0-0	Madritsch, Bobby			
Harikkala, Tim	0- I		0-1	Maduro, Calvin			
Hasegawa, Shigetoshi	0-0		2-1	Mahay, Ron			
Haynes, Jimmy	0-0		0-0	Magnante, Mike			
Hawkins, LaTroy	0-0		0-2	Mairena, Ozwaldo			
Helling, Rick	0-0		5-2	Manzanillo, Josias			
Hendrickson, Mark .				Maroth, Mike			
Henry, Butch				Martinez, Pedro			
Hentgen, Pat				Martinez, Ramon			
Heredia, Felix				Mathews, TJ			
Heredia, Gil Hermanson, Dustin .				Mathews, Terry	0.0-0	Λ I	1-0
Hernandez, Adrian				May, Darrell			
Hernandez, Livan				Mays, Joe			
Hernandez, Orlando				McDowell, Jack			
Hernandez, Roberto				Meadows, Brian			
Hernandez, Runelvys				Meche, Gil			
Hershiser, Orel				Mecir, Jim			
Hiljus, Erik				Mendoza, Ramiro			
Hill, Ken				Mercker, Kent			
Hitchcock, Sterling				Mercedes, Jose			
Holt, Chris				Mesa, Jose			
Holtz, Mike				Michalak, Chris			
Howry, Bob	0-0		0-2	Miller, Justin	.0-0	3-0	2-0
Hudek, John	0-0		0-0	Miller, Travis	.0-0	0-1	0- I
Hudson, Tim				Miller, Trever			
Irabu, Hideki				Mills, Alan			
Jackson, Mike				Milton, Eric			
Jimenez, Jose				Mlicki, Dave			
Johns, Doug	0-0	<u>I</u> -0	0-0	Moehler, Brian			
Johnson, Jason	0-0		2-2	Montgomery, J			
Johnson, Randy	0-1		-	Moreno, Juan			
Jones, Bobby				Morgan, Mike			
Jones, Todd Juden, Jeff	0-0	0.2	0.2	Mormon, Alvin			
Julio, Jorge	0-0.	3 3	2.2	Mounce, Tony			
Kamieniecki, Scott	0-0	1-0	1-0	Moyer, Jamie			
Karsay, Steve				Mulder, Mark			
Kershner, Jason				Mulholland, Terry			
Key, Jimmy				Mullen, Scott			
Kim, Byung-Hyun				Mussina, Mike			
Kim, Sun-Woo				Myers, Mike			
Kline, Steve				Myers, Randy			
Knotts, Gary				Nageotte, Clint	1-0.	0-1	0-1
Koch, Billy	1-0		0-I	Nagy, Charles	.0-0	4-1	2-0
Kolb, Danny	0-0		I - 0	Navarro, Jaime			
Lackey, John				Neagle, Denny			
Lawrence, Brian				Nelson, Jeff			
Ledezma, Wilfredo				Nitkowski, CJ			
Lee, Cliff				Nomo, Hideo			
Leiter, Al				Nunez, Vladimir			
Leskanic, Curt				Ogea, Chad			
Levine, Al				Ohka, Tomo Olivares, Omar			
Lewis, Colby Lidle, Cory				Oliver, Darren			
Lieber, Jon				Oguist, Mike			
Lilly, Ted				Ortiz, Ramon			
Lima, Jose				Ortiz, Russ			
Linebrink, Scot				Osuna, Antonio			
Lira, Felipe				Paniagua, Jose			
Lloyd, Graeme				Park, Chan Ho			
Lohse, Kyle				Paronto, Chad			
Loiaza, Esteban				Parque, Jim			
Looper, Braden				Parris, Steve			
Lopez, Rodrigo	2-I		3-1	Parrish, John	.1-2	I-2	0- I
Lowe, Derek	3-0		6-0	Patterson, Danny			
Lowe, Sean				Pavano, Carl			
Lyon, Brandon				Penny, Brad			
MacDougal, Mike				Percival, Troy			
Maddux, Greg	0-0		1-0	Perez, Odalis	.0-0	I - I	0-0



Pitcher	2004 W-L	Career W-L	Career at Tropicana Field	Pitcher	2004 W-L	Career W-L	Career at Tropicana Field
Perisho, Matt	0-0		I -0	Spradlin, Jerry	0-0	0-1	0-0
Petkovsek, Mark				Springer, Dennis			
Pettitte, Andy				Springer, Russ			
Pichardo, H				Spurgeon, Jay			
Pineiro, Joel				Stanton, Mike			
Politte, Cliff				Stein, Blake			
Ponson, Sidney				Stephens, John			
Portugal, Mark Powell, Brian				Stottlemyre, T Sturtze, Tanyon			
Prokopec, Luke				Suppan, Jeff			
Quantrill, Paul				Suzuki, Mac			
Radke, Brad				Swift, Bill			
Radlosky, Bob				Tam, Jeff			
Ramirez, Erasmo	1-0	1-0	I -0	Tavarez, Julian			
Ramirez, Horacio	0-0	1-0	I - 0	Telemaco, Amaury	0-0	0-1	0-I
Ramsay, Rob				Telford, Anthony			
Rapp, Pat				Tewksbury, Bob			
Redman, Brian	-	3-1	2-1	Thomas, Brad			
Redding, Tim				Thompson, Justin			
Reed, Rick				Thomson, John			
Reichert, Dan				Timlin, Mike			
Reitsma, Chris				Tomko, Brett			
Remlinger, Mike				Towers, Josh			
Reuter, Kirk Reyes, Carlos				Trachsel, Steve Urbina, Ugueth			
Reyes, Dennys				Valdes, Ismael			
Reynolds, Shane				Van Poppel, Todd			
Riley, Matt				Van Ryn, Ben			
Rincon, Juan	0-0	2-0	I -0	Vazquez, Javier			
Risley, Bill				Venafro, Mike			
Rhodes, Arthur				Villone, Ron			
Riske, David	0-1	0-1	0-1	Vizcaino, Luis			
Ritchie, Todd				Wagner, Paul	0-0	1-0	0-0
Roberts, Willis				Wakefield, Tim			
Robertson, Nate				Walker, Pete			
Rocker, John				Walker, Tyler			
Rodriguez, Frankie				Washburn, Jarrod			
Rogers, Kenny Romero, JC	2-0	8-1	I - I	Wasdin, John			
Rosado, Jose				Watson, Allen Watson, Mark			
Rose, Brian				Weaver, Jeff			
Rusch, Glendon				Webb, Brandon			
Ryan, B.J.				Weber, Ben			
Saarloos, Kirk				Wells, Bob			
Sabathia, C.C.				Wells, David			
Saberhagen, Bret	0-0	I-2	0-I	Wells, Kip			
Sanchez, Jesus				Westbrook, Jake			
Santana, Johan	0-1	0-1	0-0	Whisenant, Matt			
Santiago, Jose				White, Gabe			
Santos, Victor				White, Rick			
Sauerbeck, Scott				Wickman, Bob			
Schilling, Curt				Williams, Jerome Williams, Woody			
Schmidt, Jason Schoeneweis, Scott .				Willis, Dontrelle			
Schourek, Pete				Wilson, Paul			
Schrenk, Steve				Wise, Matt			
Sedlacek, Shawn				Witasick, Jay			
Sele. Aaron				Witt, Bobby			
Serafini, Dan				Wohlers, Mark			
Serrano, James				Wolf, Randy			
Service, Scott				Wood, Mike			
Shields, Scot	0-0	1-0	0-0	Worrell, Tim	0-0	0-1	0- I
Silva, Carlos				Wright, Dan			
Sirotka, Mike				Wright, Jaret			
Small, Aaron				Wunsch, Kelly			
Smoltz, John				Zimmerman, Jeff			
Snyder, John				Zito, Barry	0		3-1
Sparks, Steve Speier, Justin	0-0 0-0	2-n	u-u I-N				
, , 400111				I			

All-TimeHome Runs vs. Devil Rays

	_				_			_			
		Career Trop-Away			Career Trop-Away			Career Trop-Away			Career Trop-Away
Abbott, Jeff	0-0	1-1	Edmonds, Jim	0-0	1-0	Kennedy, Adam	0-0	1-2	Piazza, Mike	0-0	1-1
Abreu, Bobby	0-0	1-1	Enacarnacion, Juan	0-0	1-1	Kent leff	0-0	0-3	Pickering, Calvin Pierzynski, A.J.	1-0	2-1
Alicea, Luis Alomar, Roberto	0-0 0-0	I-I 2-4	Ensberg, Morgan Erstad, Darin	0-0 2-0	0-1 3-2		0-0	2-0 1-0	Pierzynski, A.J.	0-0 0-4	I-0
Alomar, Sandy	0-0	I-2	Escobar, Alex	1-0	3-2 -		0-0	1-3	Posada, Jorge Pratt, Todd	0-4	5-7 0-1
Anderson, Brady	0-0	2-3	Everett, Carl	0-0	4-4	Konerko, Paul	1-1	4-5 5-9	Prince, Tom	0-0	0-1
Anderson, Garret	t 0-0 0-0	6-6 1-0	Fassano, Sal Febles, Carlos	0-0	1-1 0-1	Koskie, Ćorey	1-3 1-0	5-9 3-1	Punto, Nick	0-1 0-0	0-1 1-1
Ardoin, Danny Aurilia, Rich	0-0	0-I	Fernandez, Tony	0-0	I-0	Kotsay, Mark Kreuter, Chad	0-0	1-0	Quinn, Mark Radmanovich, Ryan	0-0	0-1
Aven, Bruce	0-0	2-0	Fick, Robert	0-0	1-0	Lamb, Mike	0-0	1-2	Raines, I im	0-0	0-1
Baines, Harold Barajas, Rod	0-0 0-1	1-1 0-1	Fielder, Cecil Flaherty, John	0-0 0-1	0-1 1-1	Lansing, Mike Lawrence, Joe	0-0 0-0	0-1 1-0	Ramirez, Aramis Ramirez, Manny	0-0 2-0	1-0 15-12
Batista, Tony	0-0	9-6	Flanerty, John Fletcher, Darrin	0-0	0-2	Lawton Matt	1-1	2-4	Ramirez, Manny Randa, Joe	1-0	13-12
Bellhorn, Mark	1-1	2-I	Fletcher, Darrin Floyd, Cliff	0-0	2-2	Lecroy, Matthew	0-I	0-1	Richard, Chris	0-0	5-1
Bell, David Belle, Albert	0-0 0-0	3-0 6-2	Ford, Lew Fordyce, Brooks	0-2 0-0	0-2 2-0	Ledee, Ricky	0-0	0-1 4-4	Rios, Alexis	I-0 0-0	1-0 2-3
Bellinger, Clay	0-0	2-3	Franco, Matt	0-0	I-0		0-0	2-1	Ripken, Cal Rivas, Luis	0-0	0-1
Beltran, Carlos	0-0	1-1	Fryman, Travis	0-0	0-3	Lee, Travis	0-0	1-0	Rivera, Juan	0-0	2-0
Berg, Dave Berkman, Lance	0-1 0-0	1-1 0-1	Fullmer, Brad Galarraga, Andres	1-0 0-0	4-1 2-0	Lewis, Darren Liefer, Jeff	0-0 0-0	1-0 0-2	Rivera, Mike Rodriguez, Alex	0-0 I-I	1-0 7-11
Berroa, Angel	0-0	0-1 0-1	Gaiarraga, Andres Gant, Ron	0-0	2-2	Lockhart, Keith	0-0	1-0	Rodriguez, Alex Rodriguez, Ivan	1-0	7-11
Bichette, Dante	0-0	1-1	Garcia, Karim	0-0	3-I	Long, Terrence	0-0	1-2 1-0	Rolen, Scott	0-0	4-0
Bigbie, Larry	2-0 0-1	4-1	Garciaparra, Nomar	0-0 0-1	8-7 I-I	Lopez, Felipe	0-0 1-0	1-0	Rowand, Aaron	0-0 0-0	0-3 I-0
Blake, Casey Blalock, Hank	2-0	1-1 2-2	Gerut, Jody Giambi, Jason	0-1	9-13	Lopez, Javy Lopez, Luis	0-0	2-0 1-0	Sadler, Donnie Saenz, Olmedo	0-0	2-1
Blanco, Henry	0-2	0-2	Gibbons, Jay	2-1	7-5	Lowell, Mike	0-1	2-3	Salmon, Tim	0-0	2-4
Bloomquist, Willie	0-0 0-0	0-1 2-0	Gil, Jerónimo	0-0	1-2		0-0	Ī-0	Santiago, Benito	0-0 I-I	0-1 1-1
Blowers, Mike Boone, Aaron	0-0	I-I	Giles, Brian Girardi, Joe	0-1 0-0	1-2 2-0		0-0	1-0 0-2	Scutaro, Marco Segui, David	0-0	5-0
Boone, Bret	0-0	3-5	Glaus, Troy	0-0	3-3	Machado, Robert	0-0	1-0	Sexon, Richie	0-0	0-1
Bordick, Mike	0-0	1-3	Gonzalez, Alex	0-1	4-4		0-0	0-1	Sheffield, Gary	3-2	4-2
Bradley, Milton Branyan, Russ	0-0 0-0	0-1 1-1	Gonzalez, Juan Green, Shawn	0-0 0-0	6-4 3-5		0-0 0-0	0-1 1-0	Sheldon, Scott Shinjo, Tsuyoshi	0-0 0-0	0-1 0-1
Brogna, Rico	0-0	0-I	Greene, Todd	0-0	1-3	Martinez, Dave	0-0	0-1 4-2	Sierra, Ruben	3-0	5-1
Brosius, Scott	0-0	3-0	Greer, Rusty	0-0	3-1	Martinez, Edgar	0-0	4-2	Simms, Mike	0-0	1-0
Brown, D Buchanan, Brian	0-0 0-0	1-0 0-1	Griffey Jr., Ken Grissom, Marquis	0-0 0-0	5-2 1-0	Martinez, Tino Martinez, Victor	0-0 1-0	3-5 1-0	Simon, Randall Singleton, Chris	0-0 0-0	0-2 I-I
Buck, John	0-1	0-I	Gross, Gabe	0-1	0-I	Marzano, John	0-0	1-0	Smoltz, John	0-0	0-1
Buhner, Jay	0-0	4-0	Guerrero, Vladimir	2-0	5-3	Mashore, Damon	0-0	I-0 I-0	Smith, Mark	0-0	0-1 1-0
Burkhart, Morgan Burks, Ellis	0-0 0-0	2-0 1-2	Guiel, Aaron Guillen, Carlos	0-0	0-2 I-I		0-0 0-1	0-1	Snelling, Chris Soriano, Alfonso	0-0 1-2	1-0 11-5
Burrell, Pat	0-0	1-0	Guillen, Jose	0-2	1-3	Matos, Julius	0-0	2-0	Spencer, Shane	0-0	2-5 2-2
Butler, Brent	0-0	0-1	Guzman, Christian	0-0	1-0	Matsui, Hideki	1-2	I-2 0-2	Spiezio, Scott	0-0	2-2
Byrnes, Eric Cabrera, Miguel	1-1 0-1	2-1 0-2	Hafner, Travis Hairston, Jerry	1-0 0-0	3-0 1-7	Matthews, Jr., Gary Mayne, Brent	0-0 0-0	U-2 I-0	Sprague, Ed Stanley, Mike	0-0 0-0	0-2 2-1
Cameron, Mike	0-0	2-3	Halter, Shane	0-1	0-1	McCarty, David	2-0	I-0 2-2	Stairs, Matt	0-0	2-4
Canseco, Jose	0-0	3-6	Hatteberg, Scott	0-0	5-2	McEwing, Joe	0-0	1-0	Steinbach, Terry	0-0	1-0
Carter, Joe Cash, Kevin	0-0 0-1	1-0 0-1	Helton, Todd Henderson, Rickey	1-0 0-0	I-I 3-4	McRae, Brian	0-0	0-1 1-0	Stevens, Lee Stewart, Shannon	0-0 0-0	3-2 3-4
Castilla.Vinny	0-0	1-0	Hernandez, Livan	0-0	0-I	Meares, Pat	0-0	1-0	Stinnett, Kelly	0-0	1-0
Castillo, Luis	0-0	I-0 I-2	Hernandez, Ramon	0-1 0-0	0-2 0-1	Melhuse, Adam Mench, Kevin	1-0 1-1	I-0 I-2	Strawberry, Darryl	0-0 0-0	I-0 I-0
Catalanotto, Frank Chavez, Eric	3-2	1-2 4-5	Hidalgo, Richard Higginson, Bobby	0-0	2-2		0-1	0-2	Stynes, Chris Surhoff, B.J.	0-0	5-2
Christenson, Ryan	0-0	1-0	Hill, Glenallen	0-0	2-0	Merloni, Lou	0-0	3-0	Suzuki, Ichiro	0-0	1-0
Clark, Howie	0-1 0-2	0-1	Hillenbrand, Shea	0-0 I-I	3-1		0-0	1-0	Sweeney, Mike	0-0	4-2 2-9
Clark, Tony Clark, Will	0-2	3-5 1-4	Hinske, Eric Hollandsworth, Tod		3-5 I-I	Mieske, Matt Millar, Kevin	0-0 1-3	0-1 6-4	Tejada, Miguel Texeira, Mark	0-0 0-3	1-4
Clayton, Royce	0-0	2-4	Holliday, Matt	1-0	1-0	Mirabelli, Doug	0-0	2-2 1-0	Thames, Marcus	0-2	1-2
Coomer, Ron	0-0	1-1	Hollins, Dave	0-0	1-0		0-0		Thomas, Frank	0-2	3-8
Conine, Jeff Cora, Joey	0-0 0-0	3-3 1-0	Huckaby, Ken Hudson, Orlando	0-0 0-1	1-0 2-3	Molina, Beniie	0-0 0-0	7-3 2-1	Thome, Jim Trammell, Bubba	0-0 0-0	6-4 I-0
Cora, Joey Cordero, Wil	0-0	1-2	Hunter, Brian L.	0-0	2-0	Monroe, Craig	0-1	0-3	Tucker, Michael	2-0	2-1
Cordova, Marty	0-0 0-0	3-2 1-2	Hunter, Torii Huskey, Butch	0-1 0-0	5-5 0-2		3-2 0-0	6-6 0-1	Uribe, Juan Valentin, John	0-I 0-0	0-2 I-I
Crede, Joe Crisp, Coco	0-0	0-1	Hyers, Tim	0-0	2-0	Morneau, Justin	1-0	1-0	Valentin, Jose	1-0	2-1
Crosby, Bobby	2-0	2-0	Hyzdu, Adam	1-0	1-0	Mueller, Bill	1-0	1-0	Vander Wal, John	0-0	1-1
Crozier, Eric Cruz, Deivi	1-1 0-0	1-1 3-0	Ibañez, Raul Inge, Brandon	0-0 0-1	3-2 0-1		0-0 0-0	2-0 3-6	Varitek, Jason Vaughn, Mo	3-2 0-0	7-4 5-4
Cruz Ir lose	0-0	8-9	Jackson, Darrin	0-0	1-0	Norton, Greg	0-0	1-0 1-2	Vazguez, Ramon	0-0	1-0
Cuddyer, Michael Curtis, Chad	0-1	0- I	Jacobsen, Bucky	0-I	0-1	Nix, Laynce	1-2	1-2	Velarde, Randy	0-0	1-1
Damon, Johnny	0-0 2-1	I-I 4.7	Jaha, John Javier, Stan	0-0 0-0	0-2 0-1	Nixon,Trot Ochoa, Alex	1-1 0-0	7-9 1-0	Ventura, Robin Veras, Wilton	0-0 0-0	5-0 1-0
Daubach, Brian	0-0	4-7 7-1	lefferies Gregg	0-0	1-0	Offerman, lose	0-0	0-1	Vidro, Jose	0-0	0-2
Davanon, Jeff	0-1	2-I	Jefferson, Reggie	0-0	0-1	Ojeda, Miguel	0-I	0-1	Vizguel, Omar	0-0	1-0
Davis, Ben Davis, Chili	0-0 0-0	1-0 2-0	Jeter, Derek Johnson, Charles	1-2 0-0	3-6 I-0	Oʻ Leary, Troy Olerud, John	0-0 0-0	2-3 2-1	Walker, Larry Walker, Todd	0-0 0-0	0-1 3-1
Davis, Eric	0-0	1-2	Johnson, Mark	0-0	2-1	Olivo, Miguel	1-0	1-0	Wells, Vernon	0-0	
Davis, Russ	0-0	1-2 2-1	Johnson, Nick	0-0	1-1		0-0	1-0 0-3	Widger, Chris	0-0	3-3 2-1
DeJesus, David Delgado, Carlos	2-0 2-2	2-0 14-17	Johnson, Reed Jones, Andruw	0-1 0-0	0-1 3-2	Ordoñez, Magglio Ortiz, David	0-0 0-1	5-3 6-3	Williams, Bernie Wilson, Dan	1-1 0-0	9-8 I-1
Dellucci, David	0-1	0-2	Jones, Chipper	0-0	4-3	Otanez, Willis	0-0	1-1	Wilson, Enrique	1-0	1-0
DeShields, Delino	0-0	1-0	Jones, Jacque	1-1	5-I	Palmer, David	0-0	6-5 6-9	Wilson, Preston	0-0	2-1
Diaz, Einar Disarcina, Gary	0-0 0-0	0-2 0-2	Jordan, Brian Jordan, Kevin	0-0	0-2 0-1		0-2	6-9 1-0	Wilson, Tom Woodward, Chris	0-0 0-0	1-1 0-2
Ducey, Rob	0-0	I-0	Jordan, Kevin Joyner, Wally	0-0	2-0	Paul, Josh Payton, Jay	0-0	0-2	Youkilis, Kevin	0-0 0-1	0-2 0-1
Durazo, Erubiel	4-1	4-2	Justice, David	0-0	4-6	Pena, Carlos	1-0	1-2	Young, Dmitri	1-0	1-0
Durham, Ray Dye, Jermaine	0-0 0-0	2-2 3-8	Kapler, Gabe Kearns, Austin	0-1 0-0	3-1 2-0	Perry, Herbert Phelps, Josh	0-0 3-0	I-I 6-3	Young, Michael Zaun, Greg	1-2 0-0	1-2 0-1
Easley, Damion	1-1	6-3	Kelly, Roberto	0-0	1-0	Piatt, Adam	0-0	6-3 0-3	Zeile, Todd	0-0	2-5
-,,			,,		-				, -		



ALL-STAR BALLOTING

Since the first All-Star Game in 1933, selection of the All-Stars has shifted from fans to managers on several occasions. In 1933 and 1934, selection of the All-Star teams was up to the fans, who could vote for the All-Star through newspaper ads featuring official ballots.

From 1935 to 1946, each league's eight managers selected the participants while the All-Star team managers chose the starters. Balloting for the starting lineups, tabulated by the Associated Press, was returned to the fans from 1947 to 1957. However, a case of ballot stuffing by Cincinnati fans in 1957 prompted Commissioner Ford Frick to make player selection the privilege of managers, players and coaches from 1958 to 1969.

Commissioner Bowie Kuhn returned voting to the fans in 1970. Since then, All-Star Fan Balloting has developed into the largest voter participation program in the U.S. outside state and national elections.

FUTUREMAJORLEAGUE ALL-STAR GAMES

2005 Detroit (Comerica Park)2006 Pittsburgh (PNC Park)2007 San Francisco (SBC Park)

TOP 10 HOME RUN DISTANCES ATTROPICANA FIELD

Name	Team	Distance	Locatio	on Date	Description
Vinny Castilla	Rays	478	LF	4/4/01	Beach
Ivan Rodriguez	Rangers	472	LC	7/22/01	
Jose Canseco	Rays	472	CF	4/22/00	C-Ring
Troy Glaus	Angels	470	LF	4/21/00	C-Ring
Fred McGriff	Rays	468	RC	5/05/99	D-Ring
Ben Grieve	Rays	463	CF	4/21/01	Batters Eye Roof
Jason Giambi	A's	463	RC	9/12/99	D-Ring
Greg Vaughn	Rays	462	LC	4/08/00	Above the Party Deck
Jose Canseco	Rays	456	LF	5/14/00	Beach Facing
Manny Ramirez	Red Sox	458	CF	9/27/04	Batters Eye Roof

- Tampa native Lou Piniella returned home and in his first year as Rays manager he led the club to its greatest improvement over previous year (55 wins to 63).
- Rays were just 7 games under .500 after the All-Star Break (31-38, .449) compared to 28 games under in the season's first half (32-60, .348).
- Rays played 90 games decided by one or two runs (39-51), most by a major league team since 1993...Rays also played in an AL-high 51 one-run games (23-28), 6 more than any other AL club and one shy of the club mark (52 in 2000, 26-26).

2003A	L Ea	st S	tand	ings
	W	L	Pct.	GB
New York	101	61	.623	
Boston	95	67	.586	6.0
Toronto	86	76	.531	15.0
Baltimore	71	91	.438	30.0
Tampa Bay	63	99	.389	38.0

- Rays finished with a club-record 142 stolen bases, 13 more than any other AL club...Only Florida stole more
 with 150...The Rays also finished with the 2nd best success rate in the majors (77.1%) behind Oakland (77.4%)
- Rays used 51 players on the season, one shy of the club record (2000)...15 of those were rookies...For most
 of the season, and for the 2nd straight year, the Rays were the youngest team in the majors (26.85 avg. age).

PLAYER	AVG	G	AB	R	Н	ТВ	2B		HR	RBI	SH	SF		ВВ	IBB			CS	DF		SLG		BP
Abemathy,M	.000	. 2	. 7	_1	. 0	0	0	0	0	0	0	0	0	0	0	0	1	0	0	_1	.000		000
Anderson,M	.270	145	482	59	130	181	27	3	6	67	4	5	3	41	5	60	19	3	6	15	.376		328
Backe,B	.000	29	0	1	0	0	0	0	0	0	0	0	0	0	0	0	0	0	0	0	.000		000
+Baldelli,R Bell,R	.289	156 19	637 2	89 0	184 0	265 0	32 0	8	11	78 0	3	6	8	30 0	0	128	27 0	10 0	10	5 1	.416		326 000
+Brazelton,D	.000	10	1	0	0	0	0	0	0	0	0	0	0	0	0	Ó	0	0	0	1	.000		000
Crawford.C	.281	151	630	80	177	228	18	9	5	54	1	3	1	26	4	102	55	10	5	3	.362		309
+Diaz.M	.111	4	9	2	1	1	0	Õ	0	0	ò	0	ò	1	0	3	0	0	0	1	.111		200
Easley,D	.187	36	107	8	20	28	3	ĭ	1	7	1	Ŏ	Ŏ	2	Ŏ	18	ŏ	ŏ	3	4	.262		202
Escalona,F	.185	10	27	2	5	7	2	0	0	2	0	0	0	2	0	6	1	0	0	0	.259	.2	241
+Gomes,J	.133	8	15	1	2	3	1	0	0	0	0	0	1	0	0	6	0	0	0	0	.200		188
Gonzalez,J	.000	25	6	0	0	_0	0	0	0	.0	0	0	0	0	0	3	0	0	0	1	.000		000
Grieve,B	.230	55	165	28	38	57	7	0	4	17	0	2	6	32	1	41	0	0	3	1	.345		371
Hall,T Huff.A	.253	130 162	463 636	50 91	117 198	176 353	23 47	0	12 34	47 107	0	5 9	7 8	23 53	4 17	40 80	0	1	14 19	9	.380		295 367
+Laforest.P	.167	19	48	91	198	აია 10	47	0	0	6	0	1	1	ეკ 1	0	14	0	0	19	0	.208		196
Lee.T	.275	145	542	75	149	249	37	3	19	70	1	6	Ó	64	4	97	6	2	13	3	.459		348
Liefer.J	.120	9	25	4	3	7	1	ő	1	3	ò	ő	Ö	3	1	13	Ö	ō	0	1	.280		214
Lombard,G	.216	13	37	8	8	12	1	Ō	1	4	Ō	Ō	1	Ō	Ó	6	1	Ō	Ō	1	.324		237
Lugo,J	.275	117	433	58	119	185	13	4	15	53	7	3	4	35	0	88	10	3	5	17	.427		333
Martin,A	.252	100	238	19	60	85	12	2	3	26	0	1	2	17	4	51	2	2	8	0	.357		306
Ordonez,R	.316	34	117	14	37	57	11	0	3	22	2	2	1	2	0	12	0	2	3	5	.487		328
Parris,S	.000	10	1	0	0	0	0	0	0	0	0	0	0	0	0	0 34	0	0	0	0	.000		000
+Perez,A	.248	48 14	125 32	19 5	31 6	45 15	6	1	2	12 3	2	1	1	18 3	0	34 16	4	1	1	2	.360		345 250
Piatt,A Reves.C	.188	10	32 1	0	0	0	0	0	0	0	0	0	0	ა 1	0	0	0	0	0	0	.000		250 500
Rolls.D	.255	107	373	43	95	136	20	Õ	7	46	2	3	7	19	1	84	11	3	5	7	.365		301
Sandberg,J	.213	55	136	15	29	59	10	1	6	23	2	ő	2	16	i	52	0	Ö	3	5	.434		305
Shumpert,T	.190	59	84	14	16	31	5	2	2	7	2	1	2	10	Ó	17	1	Ō	Ō	2	.369		289
+Smith,J	.250	1	4	0	1	1	Ō	0	0	Ö	0	Ó	0	0	Ō	0	0	Ō	Ō	2	.250		250
+Standridge,J	.000	8	0	0	0	0	0	0	0	0	0	0	0	1	0	0	0	1	0	0	.000		000
Truby,C	.279	13	43	4	12	15	3	0	0	3	1	0	0	5	0	13	0	0	1	1	.349		354
Tyner,J	.278	46	90	12	25	32	7	0	0	6	2	0	0	10	0	12	2	1	1	2	.356		350
Valentin,J Zambrano,V	.222	49 34	135	13	30	48 0	7	1	3	15 0	0	0	1	5 0	0	31	0	0	7	0	.356		254 000
TAMPA BAY	.265	162	5654	715	1501	2286	298	_	137	678	32	50	56	420			142	42	108	103	.404		320
OPPONENTS	.264	162	5502	852	1454	2423	319	31	196	809	39	65	95	639	37	877	65	41	124	111	.440		347
PITCHER	R/L	W L	ERA	G	GS	CG	GF S	ЭНО	SV	IP	- 1	Н	R	ER	HR	НВ	В	ВІІ	BB 9	0	WPI	BK .	AVG
Backe,B	R	1 1	5.44	28	0	0	8	0	0	44.2		10	28	27	6	2	25			36	3	0	.247
Bell,R	R	5 4	5.52	19	18	0	0	0	0	101.0			64	62	15	5	39			44	0	0	.263
Bierbrodt,N	L	0 2	9.68	13	5	0	1	0	0	35.1		59	41	38	9	5	23			20	4	1	.376
+Brazelton,D +Carter.L	R	1 6	6.89	10	10 0	0	0 55	0	0	48.1 79.0		57	49	37	9	3	23 19			24 47	1	0	.292
Colome, J	R R	7 5 3 7	4.33 4.50	62 54	0	0	24	0	26 2	74.0		72 59	39 37	38 37	12 9	3	46			47 69	7	0	.242
+Gaudin.C	R	2 0	3.60	15	3	Ö	5	Ö	0	40.0		37	18	16	4	1	16			23	1	0	.240
Gonzalez,J	R	6 11	3.91	25	25	2	Ö	Ö	Ö	156.1			71	68	18	12	69			97	3	2	.228
Harper,T	R	4 8	3.77	61	0	0	14	0	1	93.0		36	45	39	9	6	31	l	8	64	6	0	.252
Kennedy,J	L	3 12	6.13	32	22	1	7	1	1	133.2			101	91	19	11	47			77	3	1	.303
Levine,A	R	3 5	2.90	36	0	0	14	0	0	49.2		15	23	16	7	2	18			25	3	0	.243
+Malaska,D	L	2 1	2.81	22	0	0	3	0	0	16.0		13	7	5	0	1	12			17	0	0	.232
+McClung,M	R	4 1	5.35 11.94	12 5	5	0	2	0	0	38.2	2 3	33 27	23 23	23 23	6	3	25			25	2	0	.241
Parque,J Parris,S	L R	1 1 0 3	6.18	10	5 7	0	1	0	0	17.1 43.2		27 30	32	30	12	1	16 13		0	8 14	2	0	.328
Reves.C	R	0 3	5.22	10	3	0	5	0	0	39.2		10	23	23	10	2	5			13	1	1	.265
Rocker,J	Ĺ	0 0	9.00	2	ő	Ö	Ö	ŏ	ŏ	1.0		2	1	1	0	1	3		Ö	0	ó	ó	.500
+Seav,R	Ĺ	0 0	3.00	12	Õ	Ö	2	Ö	ő	9.0		7	3	3	Ö	Ó	6		Ö	5	Õ	Ö	.226
Sosa,J	R	5 12	4.62	29	19	1	4	1	Ō	128.2		37	71	66	14	4	60)		72	8	1	.278
+Standridge,J	R	0 5	6.37	8	7	1	1	0	0	35.1		38	25	25	7	1	16			20	4	0	.275
+Switzer,J	Ļ	0 0	7.45	5	0	0	1	0	0	9.2		13	8	8	2	4	3		0	7	1	0	.342
Venafro,M	L	1 0	4.74	24	0	0	6	0	0	19.0		24	10	10	1	3	3		0	9	1	0	.308
+Waechter,D Zambrano.V	R R	3 2	3.31 4.21	6 34	5 28	1	0	1	0	35.1 188.1		29	13 97	13 88	4 21	1 20	15 106			29 32	0 15	0	.225
																					_		
TAMPA BAY OPPONENTS		33 99 99 63	4.93 4.06	162 162	162 162		55 53	7 10	30 47	1436.2 1456.0			852 715	787 657	196 137	95 56	639 420		7 8 6 10	77 30	65 47	9	.264
OFFUNERIS		,, ₀	4.00	102	102	9	00	10	41	1400.0	, 100	, 1	110	001	10/	50	420	, 4	10	JU	41	-	.203

											_						
Nα	Date			/ Winning Opp	Losing Pitcher	Pitcher	Pos. Rec.	GA/GB	No.	Date		icore/ W/L	Winning Opp	Losing Pitcher	Pitcher	Pos. Rec	GA/GB
1	3-31	H/N	W	6-4/BOS	McClung	Fox	1-0	TI/—	82	7-2	H/N	L	4-5/BOS	P.Martinez	Colome	27-55	5/24.5
2	4-1 4-2	H/N H/N	L	8-9/BOS (16) 5-7/BOS	Lyon	Sosa	I-I I-2	1-1 4/2.0	83 84	7-3 7-4	H/N H/N	W	6-5/BOS (10) 4-3/CWS	Harper Colome	Timlin Koch	28-55 29-55	5/24.0 5/23.0
4	4-2	H/D	i.	5-14/BOS	Lowe	Parque Bierbrodt	1-2	4/2.0	85	7-5	H/N	w	3-2/CWS	Sosa	Loaiza	30-55	5/22.0
5	44	H/N	ī	2-12/NYY	Wells	Parris	1-4	5/3.5	86	7-6	H/D	Ĺ	3-11/CWS	Buehrle	Standridg		5/23.0
6	4-5	H/N	W	6-5/NYY	Carter	Osuna	2-4	5/2.5	87	7-8	R/N	W	9-3/OAK	Bell	Zito	31-56	5/22.5
7	4-6	H/D	L	5-10/NYY	Clemens	Zambrano		5/3.5	88	7-9	R/D	L	3-6/OAK	Rincon	Colome	31-57	5/23.5
8	4-8	H/N	W	8-7/BAL (10)	Carter	Julio	3-5	4/3.5	89 90	7-10 7-11	R/D R/N	L	2-5/OAK 3-4/SEA	Mulder	Sosa	31-58	5/23.5 5/24.5
9	4-9 4-10	H/N H/D	L	10-7/BAL 3-4/BAL	Levine Ponson	Roberts Colome	4-5 4-6	4/3.5 4/4.5	91	7-11	R/N	W	6-5/SEA	Moyer Zambrano	Harper Meche	32-59	5/23.5
II	4-12	R/D	Ĺ	4-5/NYY	Osuna	Harper	4-7	5/5.5	92	7-13	R/D	ï	2-13/SEA	Pineiro	Standridg		5/24.5
12	4-13	R/D	W	2-I/NYY	Carter	Acevedo	5-7	T3/4.5	93	7-17	H/N	L	6-12/TEX	Thomson	Kennedy	32-61	5/25.5
13	4-15	R/N	L	5-6/BOS	Timlin	Levine	5-8	3/6.0	94	7-18	H/N	W	2-0/TEX	Gonzalez	Valdes	33-61	5/25.5
14	4-16 4-17	R/N	Ļ	4-6/BOS	Fox	Carter	5-9 5-10	5/6.0	95 96	7-19 7-20	H/N H/D	L W	3-7/TEX 15-4/TEX	Benoit Sosa	Zambran Mounce	o 33-62 34-62	5/26.5 5/26.5
15 16	4-18	R/N R/N	L	0-6/BOS 7-9/BAL	P Martinez Johnson	Kennedy Zambrano		5/8.0	97	7-21	H/N	W	3-2/ANA	Bell	Sele	35-62	5/25.5
17	4-19	R/D	w	8-7/BAL	Sosa	Lopez	6-11	4/8.0	98	7-22	H/D	ï	I-3/ANA	Ortiz	Kennedy	35-63	5/26.0
18	4-20	R/D	L	I-4/BAL	Daal	Bierbiodt	6-12	4/9.0	99	7-23	R/N	L	4-10/BOS	Wakefield	Harper	35-64	5/27.0
19	4-21	R/N	L	0-4/BAL	Helling	Parris	6-13	5/10.0	100	7/24	R/D	W	15-9/BOS	Zambrano		36-64	5/26.0
20	4-22	H/N	W	4-3/TOR	Kennedy	Kershner	7-13	4/9.5	101	7/25 7/26	R/N R/N	L W	2-7/CWS 10-6/CWS	Loaiza Malaska	Sosa White	36-65 37-65	5/27.0
21 22	4-23 4-24	H/N H/N	W	4-3/TOR 3-5/TOR	Venafio Sturtze	Hendrickson Sosa	8-13 8-14	4/9.5 4/10.0	102	7/26 7/27	R/D	L	10-6/CVVS 1-9/CWS	Maiaska Colon	VVhite Kennedy	37-65 37-66	5/26.0 5/26.0
23	4-25	H/N	w	2-1/BAL	McClung	Daal	9-14	4/10.0	103	7-29	R/N	w	9-8/TOR	Levine	Miller	38-66	5/26.0
24	4-26	H/N	w	10-7/BAL	Zambrano	Helling	10-14	4/10.0	105	7-30	R/N	W	5-3/TOR	Zambrano		39-66	5/26.0
25	4-27	H/D	L	4-7/BAL	Ponson	Kennedy	10-15	4/10.0	106	7-31	R/D	W	7-6/TOR	Sosa	Hendrickson	40-66	5/26.0
26	4-29	R/N	L	3-5/MIN	Rogers	Sosa	10-16	4/10.0	107	8-I	R/N	W	9-6/KC	Bacle	Lloyd	41-66	5/25.0
27	4-30	R/N	Ļ	5-8/MIN	Radke	McClung	10-17	4/11.0	108	8-2	R/N R/D	Ļ	8-10/KC	Leskanic	Malaska	41-67	5/26.0
28 29	5-1 5-2	R/D R/N	L W	5-6/MIN (13) 2-0/DFT	Fiore Kennedy	Harper Knotts	10-18	5/12.0 5/12.0	110	8-3 8-4	H/N	L W	0-2/KC 10-1/TOR	Gobble Zambrano	Gonzalez Lidle	41-68	5/26.0 5/25.5
30	5-3	R/D	W	8-6/DET (10)	Levine	Ledezma	12-18	5/11.0	111	8-5	H/N	w	5-4/TOR (10)	Colome	Acevedo	43-68	5/25.5
31	5-4	R/D	Ľ	3-7/DET	Bonderman	Sosa	12-19	5/11.0	112	8-6	H/D	L	3-7/TOR	Halladay	Kennedy	43-69	5/25.5
32	5-6	H/N	L	3-7/MIN	Radke	Parris	12-20	5/11.0	113	8-7	H/N	W	3-2/KC	Gaudin	MacDougal	44-69	5/25.5
33	5-7	H/N	Ļ	6-11/MIN	Rincon	Kennedy	12-21	5/12.0	114	8-8 8-9	H/N	W	4-0/KC	Gonzalez	Appier	45-69	5/25.5
34 35	5-8 5-9	H/N H/N	L W	0-5/MIN 2-0/DET	Lohse Parriue	Brazelton Bernero	12-22	5/13.0 5/12.0	115	8-10	H/N H/D	L	2-6/KC 3-7/KC	Gobble Hernandez	Zambran Sosa	45-71	5/25.5 5/25.5
36	5-10	H/N	W	3-1/DET	McClung	Bonderman		5/12.0	117	8-11	H/N	w	4-3/BAL	Harper	Carrasco	46-71	5/24.5
37	5-11	H/D	Ľ	2-9/DET	Cornejo	Sosa	14-23	5/12.0	118	8-12	H/N	W	4-2/BAL	Bell	Lopez	47-71	5/24.5
38	5-13	R/N	W	7-5/TOR	Kennedy	Sturtze	15-23	5/11.0	119	8-13	H/D	W	6-5/BAL	Carter	Ryan	48-71	5/23.5
39	5-14	R/N	L	6-7/TOR	Lidle	Brazelton		5/11.0	120	8-15	R/N	L	0-1/CLE	Sabathia	Harper	48-72	5/25.0
40 41	5-15 5-16	R/D R/N	W	9-5/TOR 5-1/BAL	Colome McClung	Davis Johnson	16-24 17-24	5/11.0 5/10.0	121 122	8-16 8-17	R/N R/D	W	5-3/CLE 4-5/CLE (12)	Malaska Mulholland	Lee Colome	49-72 49-73	5/25.0 5/26.0
42	5-16 5-17	R/N	L	0-2/BAL	Hentgen	Gonzalez		5/10.0	123	8-18	R/N	W	7-4/CLE (12)	Carter	Mulholland	50-73	5/26.0
43	5-18	R/D	w	9-8/BAL	Carter	lulio	18-25	5/10.0	124	8-19	R/N	W	9-2/BAL	Gonzalez	Dubose	51-73	5/26.0
44	5-20	R/N	L	2-5/TEX	Benoit	Brazelton	18-26	5/9.5	125	8-20	R/N	L	5-9/BAL	Moss	Zambran		5/27.0
45	5-21	R/N	L	7-8/TEX	Cordero	Colome	18-27	5/10.5	126	8-21	R/N	L	4-5/BAL (10)	Ryan	Colome	51-75	5/27.5
46	5-22 5-23	R/D	L W	8-10/TEX	Van Poppel	Harper	18-28	5/10.5	127	8-22 8-23	H/N H/N	L	3-8/CLE 5-7/CLE	Lee Sabathia	Kennedy Backe	51-76 51-77	5/27.5 5/27.5
47 48	5-23 5-24	R/N R/D	L	3-1/ANA 2-7/ANA	Gonzalez Lackey	Washburn Kennedy	19-28	5/10.0 5/11.0	128	8-23 8-24	H/IN	Ĺ	5-7/CLE 5-7/CLE	Sabatnia Westhrook	Gonzalez		5/2/.5
49	5-25	R/D	Ĺ	I-6/ANA	Appier	Brazelton		5/11.0	130	8-26	R/N	ī	3-9/SEA	Moyer	Zambran	0.70	5/29.0
50	5-27	H/N	Ē	2-4/TEX	Lewis	Reyes	19-31	5/11.5	131	8-27	R/N	W	8-4/SEA	Waechter	Pineiro	52-79	5/28.0
51	5-28	H/N	W	6-4/TEX	Gonzalez	Benes	20-31	5/10.5	132	8-28	R/D	W	3-2/SEA	Harper	Hasegawa	53-79	5/28.0
52	5-29	H/N	L	I-2/ANA	Washburn	Zambrano		5/11.0	133	8-29	R/N	Ļ	2-5/OAK	Hudson	Kennedy	53-80	5/28.0
53 54	5-30	H/N H/N	W	8-6/ANA I-6/ANA	Brazelton	Lackey	2I-32 2I-33	5/10.5 5/10.5	134 135	8-30 8-31	R/N R/D	L	2-4/OAK 3-4/OAK	Lilly Harden	Bell Gonzalez	53-81 53-82	5/29.0 5/30.0
55	5-31 6-1	H/D	Ĺ	1-6/ANA 4-9/ANA	Appier Sele	Kennedy Reyes	21-33	5/10.5	136	9-2	H/N	Ĺ	8-10/SEA (11)	Hasegawa	Carter	53-83	5/30.0
56	6-3	R/N	ī	2-3/CHC	Remlinger	Levine	21-35	5/11.5	137	9-3	H/N	w	7-0/SEA	Waechter	Garcia	54-83	5/29.0
57	6-4	R/N	W	5-2/CHC	Zambrano	Estes	22-35	5/11.0	138	9-4	H/N	W	I-0/SEA	Sosa	Franklin	55-83	5/29.0
58	6-5	R/D	L	I-8/CHC	Clement	Brazelton		5/11.5	139	9-5	H/N	L	I-3/OAK	Lilly	Gonzalez		5/29.0
59 60	6-6	R/N R/N	Ļ	8-11/HOU 4-5/HOU	Dotel	Harper	22-37	5/12.5 5/12.5	140 141	9-6 9-7	H/N H/D	W	7-4/OAK 11-2/OAK	Bell Zambrano	Harden Zito	56-84 57-84	5/28.0 5/28.0
6U 61	6-7 6-8	R/D	L	4-5/HOU I-2/HOU	Saarloos Redding	Levine Zambrano		5/12.5	142	9-7 9-9	H/N	W	11-2/OAK 11-6/TOR	Waechter	Lidle	57-84 58-84	5/28.5
62	6-10	H/N	ī	2-4/CIN	Wilson	Standridge		5/13.5	143	9-10	H/N	ï	5-6/TOR	Hendrickson	Sosa	58-85	5/29.5
63	6-11	H/N	Ĺ	6-7/CIN	Reitsma	Colome	22-41	5/14.0	144	9-11	H/D	L	I-3/TOR	Halladay	Gonzalez		5/30.5
64	6-12	H/N	L	I-2/CIN	Dempster	Gonzalez		5/14.5	145	9-12	R/N	L	4-10/NYY	Wells	Zambran		5/31.5
65	6-13	H/N	W	7-1/PIT	Zambrano	Wells	23-42	5/14.5	146 147	9-13	R/D R/N	L	5-6/NYY	White	Kennedy	58-88	5/32.5
66 67	6-14 6-15	H/N H/D	L	9-12/PIT 5-9/PIT	Fogg Sauerbeck	Bell Levine	23-43 23-44	5/15.5 5/16.5	14/	9-13 9-14	R/D	W	3-6/NYY 5-2/NYY	Mussina Harper	Reyes Heredia	58-89 59-89	5/33.5 5/32.5
68	6-17	R/D	W	3-7/F11 11-2/NYY	Gonzalez	Weaver	24-44	5/15.5	149	9-15	R/N	ĭ	2-8/BOS	Lowe	Sosa	59-90	5/33.5
69	6-17	R/N	ï	2-10/NYY	Wells		24-45	5/16.5	150	9-16	R/N	ī	2-3/BOS	Martinez	Harper	59-91	5/34.5
70	6-18	R/N	Ĺ	0-I/NYY (12)	Hammond	Carter	24-46	5/17.5	151	9-17	R/N	W	7-0/BOS	Zambrano	Suppan	60-91	5/33.5
71	6-20	R/N	Ļ	I-3/FLA (ÌI)	Almanza	Levine	24-47	5/18.5	152	9-18	R/N	L	3-4/BOS	Wakefield	Bell	60-92	5/34.0
72	6-21	R/N	L	0-2/FLA (5)	Willis	Standridg		5/19.0	123	9-19 9-20	H/N H/N	L	I-2/NYY	Contreras	Waechter	r 60-93 60-94	5/35.0
73 74	6-22 6-23	R/D H/N	L W	2-3/FLA 4-2/NYY	Pavano Zambrano	Gonzalez Clemens	24-49 25-49	5/20.0 5/19.0	154 155	9-20 9-21	H/N H/D	L	1-7/NYY 0-6/NYY	Pettitte Clemens	Sosa Gonzalez		5/36.0 5/37.0
/ 4 75	6-23	H/N	L	4-2/NTT 9-10/NYY	Anderson	Carter	25-50	5/20.0	156	9-22	R/N	W	5-2/TOR	Bell	Halladay	61-95	5/36.0
76	6-25	H/N	Ĺ	5-8/NYY	Pettitte	Bell	25-51	5/21.0	157	9-23	R/N	Ľ	5-8/TOR	Kershner	Zambran	0. 75	5/37.0
77	6-26	H/D	Ĺ	3-4/NYY	Mussina	Standridg	25-52	5/22.0	158	9-24	R/N	L	3-5/TOR	Escobar	Waechter		5/37.0
78	6-27	H/N	L	2-8/ATL	Ramirez	Gonzalez		5/23.0	159	9-25	R/N	Ļ	8-10/TOR	Miller	Carter	61-98	5/37.5
79 80	6-28 6-29	H/N H/D	W L	9-7/ATL 0-2/ATL	Zambrano Ortiz	Reynolds Sosa	26-53 26-54	5/23.5 5/24.5	160 161	9-26 9-27	H/N H/N	L W	2-7/BOS 5-4/BOS	Burkett Gaudin	Gonzalez Suppan	61-99	5/38.0 5/38.0
8U 81	7-1	H/N	W	4-3/BOS (11)	Carter	Lyon	26-5 4 27-54	5/24.0	162	9-28	H/D	W	3-4/BOS 3-1/BOS	Zambrano		63-99	5/38.0
٠.				. 5,255 (11)		-,	2.01	J. 2V		. 20			50		7		2.23.0

New York

Boston

Toronto

Baltimore

Tampa Bay

2002AL East Standings

58

69

84

95

Pct.

.640

.574

.481

.414

.342

GB

10.5

25.5

36.5

48.0

W

103

93

78

67

55 106

- The Devil Rays became the first team to lose 100+ games in back to back seasons since the 1977-78-79 Toronto Blue Jays...The Rays reached 100 losses quicker than any AL club since the 1949 Washington Senators, who lost #100 in their 147th game on Sept 23.
- For the 2nd straight year, the Rays had the youngest team in the majors for most of the season.
- The Rays used 14 rookies and 10 of them made their major league debuts in 2002.
- The Rays played a club record 19 extra inning games (9-10), tied for the most in the majors.
- Had 20 games decided in "walk-off" fashion, 2nd most in the majors...The Rays had 40 losses in which they
 had the tying or winning run at the plate in the 9th inning...34 games were decided in the 9th inning or later
 and lost 16 games after leading in the 8th of 9th inning including 10 with one or two outs in the 9th inning.
- On May 2-3-4, the Rays lost three straight games after leading with two outs in the 9th inning and July 3-7, the
 Rays lost five straight games in the opponent's last at-bat.
- •The Rays lost 15 straight games, April 25-May 10, longest in the majors since the 1988 Orioles lost an AL record 21 straight.

Alvarez, W OOD OOD OOD OOD OOD OOD OOD OOD OOD OO		SH S	RBI	3B HR	2B	ТВ	Н	R	AB	G	AVG	PLAYER
Contil 2 257 77 1 222 26 57 85 15 2 3 21 4 0 1 18 1 55 4 2 5 6 83 62 65 142 27 30 21 18 1 5 5 4 2 5 6 83 62 65 142 22 30 11 16 72 0 6 7 60 5 116 5 0 10 7 37 35 0 10 1 37 0 1 1 1 1 1 1 1 1 1 1 1 1 1 1 1 1 1 1									463			Abernathy,M
CaxS	000000010000.00	0	0	0 0	0	0	0	0	4	2	.000	Alvarez,W
Crawford C	3 21 4 0 1 18 1 55 4 2 5 6 .38	4	21	2 3	15	85	57	26	222	71	.257	Conti,J
Creek D	16 72 0 6 7 60 5 116 5 0 15 7 .39	0	72	1 16	30	222	142	65	560	148	.254	Cox,S
Escalona	2 30 6 1 3 9 0 41 9 5 0 1 .37	6	30	6 2	11	96	67	23	259	63	.259	Crawford,C
Flahetry	0 0 0 0 0 0 0 1 0 0 0 0.00	0	0	0 0	0	0	0	0	1	1	.000	Creek,D
Flahetry	0 9 3 1 7 3 0 44 7 2 2 11 .29	3	9	2 0	8	46	34	17	157	56	.217	
Gomezic 285 129 461 51 122 188 31 3 10 46 6 3 7 21 0 58 1 3 8 12 41 61 6 6 6 6 7 6 6 6 9 5 121 8 2 15 3 42 6 6 9 6 121 208 30 0 19 64 0 2 8 69 5 121 8 2 15 3 42 18 14 11 1 25 4 32 15 3 42 19 1 6 42 2 3 3 1 17 3 27 0 1 1 14 6 37 4 14 14 17 1 1 1 1 1 1 1 1 1 1 1 1 1 1												
Grieve,B 251 136 482 62 121 208 30 0 19 64 0 2 2 8 69 5 121 8 2 15 3 42 Houver,P 176 12 288 85 330 37 85 124 19 1 6 42 2 3 1 17 3 2 7 0 1 14 6 37 Hough,A 313 113 454 67 142 236 25 0 23 59 0 2 1 137 7 55 4 1 17 7 8 52 Hough,A 216 44 111 15 2 4 32 5 0 1 12 2 0 1 16 16 12 2 5 2 2 1 28 Kennedy,J 429 2 7 1 3 3 3 0 0 0 0 1 2 0 0 0 0 0 0 1 0 0 0 0 0 0 0												
Hall T												
Hoover P												
Huff A												
Johnson, R. 216 44 111 15 24 32 5 0 1 12 2 0 0 1 16 1 22 5 2 2 1 1 28 1 6 6 9 0 0 1 1 2 0 0 0 0 0 1 1 0 0 0 0 1 1 4 4 6 6 6 6 9 0 0 1 1 2 0 0 0 2 4 0 9 0 0 0 0 1 4 4 6 6 6 6 9 0 0 1 1 2 0 0 0 0 0 0 1 1 0 0 0 0 0 0 0												
Kennedy, J												
McCartýD 176 127 189 152 6 34 6 1 0 0 0 0 0 0 0 0 0 0 0 0 0 0 0 0 0 0												
Rolls DÍ Rolls DÍ Rolls DÍ Rupe, R Rolls DÍ Rupe, R Ru												
Rupe,R Sandberg,J Sand												
Sandbrag J 229 102 388 55 82 159 21 1 18 54 1 2 1 39 3 139 3 2 7 15 34 Sheets A 248 40 149 18 37 53 4 0 4 22 1 2 0 12 0 24 2 0 1 1 34 Sheets A 248 40 149 18 37 53 4 0 4 22 1 2 0 12 0 24 0 0 0 0 0 4 25 Smith B .175 17 63 4 11 16 2 0 1 6 0 0 0 3 0 25 0 0 0 4 25 Smith J 200 24 65 9 13 21 1 2 1 6 2 0 0 0 0 0 0 0 0 0												
Sheets A												
Smith B												
Smith_J 200												
Sturfize T												
Typer_J 214												
Vaughn,G. 163 69 251 28 41 79 10 2 8 29 0 2 3 41 1 82 3 2 5 1 31 Wilson,P. 000 2 5 5 0 0 0 0 0 0 0 0 1 0 0 0 0 5 0 0 0 0												
Wilson Pitche Wilson W		3			2		36				.214	Tyner,J
Winner 298 152 607 87 181 280 39 9 14 75 1 5 6 55 3 109 27 8 9 3 A6		0			10	79	41	28	251		.163	
Zambrano, V 000 1 1 0 <		1					0					
TAMPA BAY 283 161 5604 673 1418 2184 297 35 133 640 44 36 58 456 29 1115 102 45 116 106 .38 OPPONENTS 279 161 5618 918 1567 2599 337 25 215 876 35 57 94 620 24 925 92 53 140 102 .46 PITCHER R/L W L ERA G GS CG GF SHO SV IP H R ER HR HB BB IBB SO WF Alvarez,W L 2 3 5.28 23 10 0 0 0 3 1 75.0 80 47 44 13 4 36 3 56 2 Backe,B R 0 0 6 6.92 9 0 0 0 4 0 13.0 15 10 10 3 2 7 0 6 6 0 Carter,L R 2 0 1.33 8 0 0 0 0 7 2 2 20.1 15 3 3 3 2 0 5 1 14 0 0 0 Carter,L R 2 0 1.33 8 0 0 0 0 7 2 2 20.1 15 3 3 3 2 0 5 1 14 0 0 0 Carter,L R 2 0 1.33 8 0 0 0 0 6 0 3 37.1 39 27 26 8 3 3 21 1 37 2 De Los Santos R 2 7 8 27 32 0 0 0 0 15 0 41.1 56 41 38 6 2 33 5 33 5 Creek,D L 2 1 6.27 29 0 0 0 0 6 0 37.1 39 27 26 8 3 3 21 1 37 2 De Los Santos R 3 11.57 3 3 0 0 0 0 14.0 24 19 18 5 3 4 0 7 0 0 Carter,T R 1 1 4.05 12 0 0 0 3 0 13.1 12 11 6 3 3 8 8 0 8 0 0 0 0 7 2 2 3 3 5 3 5 0 2 3 3 5 3 5 0 2 3 3 5 3 5 0 3 5 0 0 0 0 16 0 3 37.1 39 27 26 8 3 3 21 1 1 37 2 2 3 3 5 3 5 0 3 5 0 3 5 0 0 0 0 16 0 3 37.1 39 27 26 8 3 3 21 1 1 37 2 2 0 0 0 0 16 0 3 3 1 1 7 1 1 1 1 1 1 1 1 1 1 1 1 1 1 1	14 75 1 5 6 55 3 109 27 8 9 3 .46	1	75	9 14	39	280	181	87	607	152	.298	Winn,R
OPPONENTS 279 161 5618 918 1567 2599 337 25 215 876 35 57 94 620 24 925 92 53 140 102 246 PITCHER R/L W L ERA G GS CG GF SHO SV IP H R ER HR HB BB IBB SO WIF Alvarez,W L 2 3 528 23 10 0 0 3 1 750 80 47 44 13 4 36 3 56 2 Backe,B R 0 0 692 9 0 0 0 13.0 15 10 10 3 2 7 0 6 0 5 0 0 0 0 0 13.0 12 7 7 3 2 6 0 5 0 0 0 0	000000010000.00	0	0	0 0	0	0	0	0	1	1	.000	Zambrano,V
PITCHER R/L W L ERA G GS CG GF SHO SV IP H R ER HR HB BB IBB SO WF Alvarez,W L 2 3 528 23 10 0 0 3 1 1750 80 47 44 13 4 36 3 56 2 Backe,B R 0 0 6.92 9 0 0 0 0 4 0 13.0 15 10 10 3 2 2 7 0 6 6 0 Brazellon,D R 0 1 4.85 2 2 0 0 0 0 0 13.0 12 7 7 3 2 6 0 5 5 0 6 0 5 Exarellon,D R 0 1 4.85 2 2 0 0 0 0 1 50 12 7 7 7 3 2 2 6 0 5 5 0 6 0 5 Carter,L R 2 0 1 3.3 8 0 0 0 7 2 20.1 15 3 3 2 0 0 5 1 14 0 Colome R 2 7 8.27 32 0 0 0 0 15 0 41.1 56 41 38 6 2 3 1 3 5 33 5 33 5 6 CEREN,D L 2 1 6.27 29 0 0 0 0 6 0 37.1 39 27 26 8 3 21 1 37 2 De Los Santos R 0 3 11.57 3 3 0 0 0 0 0 14.0 24 19 18 5 3 4 0 7 7 0 Gardner,T R 1 1 4.05 12 0 0 0 3 0 30 13.1 12 11 6 6 3 3 3 8 0 8 0 8 0 8 0 1 40 40 14 10 14 10 14 10 14 10 14 10 14 10 14 10 14 10 14 10 14 10 14 10 14 10 14 10 14 10 14 14 12 14 14 14 14 14 15 15 1 17 2 14 14 14 14 14 14 14 14 14 14 14 14 14	133 640 44 36 58 456 29 1115 102 45 116 106 .39	44 3	640	35 133	297	2184	1418	673	5604	161	.253	TAMPA BAY
Alvarez,W L 2 3 5.28 23 10 0 0 0 3 1 7.50 80 47 44 13 4 36 3 56 2 Backe,B R 0 0 6.92 9 0 0 0 4 0 13.0 15 10 10 3 2 7 0 6 6 0 Carter,L R 2 0 1.33 8 0 0 0 0 7 2 20.1 15 3 3 3 2 0 5 1 14 0 Colome R 2 7 827 32 0 0 0 15 0 41.1 56 41 38 6 2 33 5 33 5 30 5 Carter,L R 2 0 1.33 8 0 0 0 0 7 2 20.1 15 3 3 3 2 0 5 1 14 0 0 Colome R 2 7 827 32 0 0 0 15 0 41.1 56 41 38 6 2 33 5 33 5 33 5 0 0 0 0 0 15 0 41.1 56 41 38 6 2 33 5 33 5 33 5 0 0 0 0 0 15 0 0 14.0 24 19 18 5 3 4 0 7 0 0 0 0 0 0 0 0 0 0 0 0 0 0 0 0 0	215 876 35 57 94 620 24 925 92 53 140 102 .46	35	876	25 215	337	2599	1567	918	5618	161	.279	OPPONENTS
Backel Bn R O	DSV IP H R ER HR HB BB IBB SO WP	Р Н	/ IP	HO SV	GF S	CG	GS	G	ERA	W L	R/L	PITCHER
Brazelton,D R 0 1 4.85 2 2 0 0 0 13.0 12 7 7 3 2 6 0 5 0 Carter,L R 2 0 1.33 8 0 0 7 2 20.1 15 3 2 0 5 1 14 0 0 5 1 14 4 2 0 5 1 14 3 2 0 5 1 14 3 2 0 5 1 14 3 2 0 5 1 14 3 2 0 5 1 14 3 3 2 0 5 1 14 3 3 0 0 0 0 4 1 9 1 1 3 3 3 0 0 0 0 14 0 2 6 8 3												Alvarez,W
Carler, L. R. 2 0 1 133 8 0 0 0 0 7 2 2 20.1 15 3 3 2 0 5 1 14 0 0 Colome R 2 7 827 32 0 0 0 15 0 41.1 56 41 38 6 2 33 5 33 5 Creek, D L 2 1 627 29 0 0 0 6 6 0 37.1 39 27 26 8 3 21 1 37 2 De Los Santos R 0 3 11.57 3 3 0 0 0 0 0 14.0 24 19 18 5 3 4 0 7 7 0 Gardner, T R 1 1 4 405 12 0 0 0 3 0 3.3 1 11 16 3 3 3 8 0 0 8 0 1 Harper, T R 1 1 4 405 12 0 0 0 0 3 0 13.1 12 11 6 3 3 3 8 0 8 0 8 0 Harper, T R 1 1 4 405 12 0 0 0 0 3 0 13.1 12 11 6 3 3 3 8 0 8 0 8 0 1 Harper, T R 5 9 5.40 6 37 7 7 0 0 0 16 1 85.2 101 54 52 14 9 27 3 60 2 James, D R 0 3 6.55 8 6 0 0 2 2 0 34.1 40 0 25 5 5 1 1 15 1 17 2 0 0 0 0 0 0 0 0 0 0 0 0 0 0 0 0 0 0	0 13.0 15 10 10 3 2 7 0 6 0	.0 15	13.	4 0	0	0	0	9	6.92	0 0	R	Backe,B
Colome R 2 7 827 32 0 0 0 0 15 0 41.1 56 41 38 6 2 33 5 33 5 5 Creek,D L 2 1 627 29 0 0 0 0 6 0 37.1 39 27 26 8 3 21 1 37 2 Det Los Santos R 0 3 11.57 3 3 0 0 0 0 14.0 24 19 18 5 3 4 0 7 0 Gardner,T R 1 1 4.05 12 0 0 0 3 0 13.1 12 11 6 3 3 8 0 8 0 8 Det Los Santos R 0 3 6.55 8 6 0 0 2 2 0 34.1 40 25 25 5 1 15 1 7 17 2 James,D R 0 3 6.55 8 6 0 0 2 2 0 34.1 40 25 25 5 1 15 1 7 17 2 James,D R 0 3 6.55 8 6 0 0 0 2 0 34.1 40 25 25 5 1 1 15 1 17 2 James,D R 0 3 6.55 8 0 0 0 0 4 0 6.2 9 4 4 2 0 1 1 0 5 0 0 0 0 0 0 0 0 0 0 0 0 0 0 0	0 13.0 12 7 7 3 2 6 0 5 0	.0 12	13.	0 0	0	0	2	2	4.85	0 1	R	Brazelton,D
Creek,D L 2 1 6.27 29 0 0 6 0 37.1 39 27 26 8 3 21 1 37 2 De Los Santos R 0 3 11.57 3 3 0 0 0 0 14.0 24 19 18 5 3 4 0 7 0 Gardner,T R 5 9 5.46 37 7 0 0 16 1 85.2 101 54 52 14 9 27 3 60 2 James,D R 0 3 6.6 0 2 0 34.1 40 2 214 9 27 3 60 2 James,D R 0 5.05 5 0 0 0 4 0 62 29 4 4 2 0 1 1 7	2 20.1 15 3 3 2 0 5 1 14 0	.1 15	20.	7 2	0	0	0	8	1.33	2 0	R	Carter,L
Creek,D L 2 1 6.27 29 0 0 6 0 37.1 39 27 26 8 3 21 1 37 2 De Los Santos R 0 3 11.57 3 3 0 0 0 0 14.0 24 19 18 5 3 4 0 7 0 Gardner,T R 5 9 5.46 37 7 0 0 16 1 85.2 101 54 52 14 9 27 3 60 2 James,D R 0 3 6.6 0 2 0 34.1 40 2 214 9 27 3 60 2 James,D R 0 5.05 5 0 0 0 4 0 62 29 4 4 2 0 1 1 7	0 41.1 56 41 38 6 2 33 5 33 5	.1 56	41.	15 0	0	0	0	32	8.27	2 7	R	Colome
De Los Santos R 0 3 11.57 3 3 0 0 0 0 14.0 24 19 18 5 3 4 0 7 7 0 Gardner, R 1 1 4.05 12 0 0 0 3 0 13.1 12 11 6 3 3 8 0 8 0 8 0 Harper, T R 1 1 4.05 12 0 0 0 0 3 0 13.1 12 11 6 3 3 8 0 8 0 8 0 1 4 1 1 6 1 1 1 1 1 1 1 1 1 1 1 1 1 1 1	0 37.1 39 27 26 8 3 21 1 37 2	.1 39	37.		0	0	0		6.27	2 1	L	Creek.D
Harper T	0 14.0 24 19 18 5 3 4 0 7 0	.0 24	14.	0 0	0	0	3	3	11.57	0 3	R	
James D R 0 3 655 8 6 0 0 2 0 34.1 40 25 25 5 1 15 1 17 2 Jimenezy, J L 0 0 54.0 5 0 0 0 4 0 62 9 4 4 2 0 1 5 0 1 0 0 186.2 2 4 4 2 0 1 5 0 1 0 0 186.2 2 0 1 0 0 186.2 2 0 1 0 0 186.2 2 0 1 0 0 188.0 1 1 0 0 10 1 57.1 67 41 36 6 3 38 0 41 2 7 1 1 1 1 1 1 1 1 1 1 1	0 13.1 12 11 6 3 3 8 0 8 0	.1 12	13.	3 0	0	0	0	12	4.05	1 1	R	Gardner.T
James D R 0 3 655 8 6 0 0 2 0 34.1 40 25 25 5 1 15 1 17 2 Jimenezy, J L 0 0 54.0 5 0 0 0 4 0 62 9 4 4 2 0 1 5 0 1 0 0 186.2 2 4 4 2 0 1 5 0 1 0 0 186.2 2 0 1 0 0 186.2 2 0 1 0 0 186.2 2 0 1 0 0 188.0 1 1 0 0 10 1 57.1 67 41 36 6 3 38 0 41 2 7 1 1 1 1 1 1 1 1 1 1 1	1 85.2 101 54 52 14 9 27 3 60 2	.2 101	85.	16 1	0	0	7	37	5.46	5 9	R	Harner.T
Jimenez J L 0 0 54 0 6.2 9 4 4 2 0 1 0 5 0 0 4 0 6.2 9 4 4 2 0 1 0 5 0 0 4 0 6.2 29 4 4 2 0 1 0 0 1 0 0 10 1 0 0 1 0 0 1 0 0 1 0 0 1 0 0 1 0 0 1 0 0 1 0 0 1 0 0 1 0 0 1 0 0 1 0 0 0 0 0 1 2 0 0 0 1 2 0 0 0 1 0 0 0 0 0 0 0 0 0 0 0												
Kennedy,J L 8 11 453 30 30 5 1 0 0 1862 204 114 99 23 16 55 0 109 4 Kent,S L 0 2 5.65 34 0 0 0 10 1 57.1 67 41 39 6 6 3 38 0 41 2 Martin,T L 0 0 1620 2 0 0 0 0 2 0 1.2 5 3 3 0 0 1 1 0 1 0 1 0 1 Phelps,T R 1 2 4.78 26 0 0 0 9 9 37.2 30 20 20 7 5 27 0 36 6 R 19.65 1												
Kent, S L 0 2 5.65 34 0 0 0 1 57.1 67 41 36 6 3 38 0 41 2 Martin, T L 0 0 1620 2 0 0 2 0 12 5 3 3 0 0 1 0 1 0 1 0 1 0 1 0 1 0 1 0 1 0 1 0 0 0 0 1 2 0 0 0 1 2 0 0 0 37.2 30 20 2 7 5 27 0 36 6 8 8 63 61 16 2 0	0 1962 204 114 99 23 16 55 0 109 4											
Martin,T L 0 0 1620 2 0 0 2 0 1.2 5 3 3 0 0 1 0 1 0 1 0 1 0 1 0 1 0 1 0 1 0 1 0 1 0 1 0 0 1 2 0 0 0 37.2 30 20 20 7 5 27 0 36 6 Sosa,J R 2 7 5 33 31 14 0 0 10 0 90.0 83 60 56 11 10 25 0 7 6 8 8 4 0 4 0 0 0 30 7 3 3 1 0 0 0 0 30 7 3 3 1 0 0 0 0 224.0 271											ī	
Phelps,T R 1 2 4.78 26 0 0 9 0 37.2 30 20 20 7 5 27 0 36 6 Rupe,R R 5 10 560 15 15 2 0 0 90.1 88 63 61 11 10 25 0 67 6 7 5 27 0 36 6 68 61 11 10 25 0 67 6 7 5 27 0 36 6 68 61 11 10 25 0 67 6 7 5 27 0 36 67 24 4 8 5 0 0 0 0 99.1 88 63 61 16 2 54 0 4 0 1 0 0 0 0 20 2.0 271 14 14											ĭ	
Rupé, R R 5 10 5.60 15 15 2 0 0 90.0 83 60 56 11 10 25 0 67 6 Sosa,J R 2 7 5.53 31 14 0 10 0 99.1 88 63 61 16 2 54 0 48 5 SturtzeT R 4 18 5.18 33 33 4 0 0 0 224.0 271 141 129 33 9 89 2 137 7 Wilson,P R 6 12 483 30 30 1 0 0 0 1932 219 113 140 29 13 67 2 111 4 Yan, E R 7 8 43.0 55 0 0 0 1932 219 113 14 4 9												
Sosal Jandridge, J R 0 0 9.00 1 0 0 0 0 0 0 0 0 0 0 0 0 0 0 0 0 0												
Standridge,J R 0 0 9.00 1 0 0 0 0 0 0 3.0 7 3 3 1 0 4 0 1 0 0 1 Sturtz, I R 4 18 5.18 33 33 4 0 0 0 0 224.0 271 141 129 33 9 89 2 137 7 1												
Sturtze,T R 4 18 518 33 33 44 0 0 0 2240 271 141 129 33 9 89 2 137 7 Wilson,P R 6 12 483 30 30 1 0 0 0 1932 219 113 104 29 13 67 2 1111 4 Yan,E R 7 8 4.30 55 0 0 0 0 47 19 69.0 70 35 33 10 3 29 1 53 5 Zambrano,V R 8 8 5.53 42 11 0 0 11 1 114.0 120 77 70 15 4 68 5 73 10												
Wilson,P R 6 12 4.83 30 30 1 0 0 0 1932 219 113 104 29 13 67 2 111 4 Yan,E R 7 8 4.30 55 0 0 0 47 19 69.0 70 35 33 10 3 29 1 53 5 Zambrano,V R 8 8 5.53 42 11 0 0 11 1 114.0 120 77 70 15 4 68 5 73 10												
Yan,E R 7 8 4.30 55 0 0 0 47 19 69.0 70 35 33 10 3 29 1 53 5 Zambrano,V R 8 8 5.53 42 11 0 0 11 1 114.0 120 77 70 15 4 68 5 73 10												
Zambrano,V R 8 8 5.53 42 11 0 0 11 1 114.0 120 77 70 15 4 68 5 73 10												
THEN BOY	1 114.0 120 // /0 15 4 68 5 73 10	.0 120	114.	11 1	U	U	11	42	5.53	8 8	К	∠ambrano,V
TAMPA BAY 55 106 5.29 161 161 12 3 149 25 1440.1 1567 918 846 215 94 620 24 925 62 OPPONENTS 106 55 3.83 161 161 7 14 154 55 1464.1 1418 673 623 133 58 456 29 1115 55	25 1440.1 1567 918 846 215 94 620 24 925 62 55 1464.1 1418 673 623 133 58 456 29 1115 55					12	161	161	5.29	55 106		TAMPA BAY



No	Date			/ Winning Opp	Losing Pitcher	Pitcher	Pos. Rec.	GA/GB	No.	Date			Winning Opp	Losing Pitcher	Pitcher	Pos. Rec.	GA/GE
	4-2	H H	W	9-5/DET	Zambrano		1-0	TI/I.0	82	7-4	R	L	8-11/TEX	Lewis	Harper	28-54	
2	4-3	Н	W			Farnswort		1/0.5	83	7-5	R	L		0)Shields	Yan	28-55	
3 4	4-4 4-5	H R	W	9-2/DET 0-4/NYY	Rupe Pettitte	Lima Kennedy	3-0 3-1	1/0.5 T1/.5	84 85	7-6 7-7	R R	L L	3-4/ANA 1-2/ANA (I	Schoenewe	is Colome Harper		5/25.0 5/26.0
5	4-6	R	Ĺ	0-3/NYY	Hernandez,C		3-1	T2/I.0	86	7-11	Ĥ	Ĺ	0-4/SEA	Pineiro	Kenned		
6	4-7	R	Ĺ	2-7/NYY	Clemens	Sturtze	3-3	3/2.0	87	7-12	Н	L	I-2/SEA	Moyer	Harper	28-59	5/27.0
7	4-10	R	W	3-2/BAL	Wilson	Johnson	4-3	3/2.0	88 89	7-13	Н	W	4-3/SEA (10		Halama	29-59	
8	4-11 4-12	R H	L	6-15/BAL 7-14/TOR	Lopez Miller	Colome Rupe	4-4 4-5	3/2.0 3/2.0	90	7-14 7-15	H	L	6-7/SEA 0-4/OAK	Watson Lilly	Phelps Rupe	29-60 29-61	5/27.0 5/27.0
Ó	4-13	н	Ĺ	4-5/TOR	Prokopec	Sturtze	4-6	4/2.5	91	7-16	H	Ē	I-2/OAK	Mulder	Sosa	29-62	5/28.0
1	4-14	Н	W	5-4/TOR (10)	Yan '	Coco	5-6	4/2.0	92	7-17	Н	L	I-6/BOS	Lowe	Wilson	29-63	5/29.0
2	4-16 4-17	R R	L	3-9/DET 6-7/DET	Lima Anderson	James Zambrai	5-7	4/3.0 4/4.0	93 94	7-18 7-19	H R	L	3-4/BOS 8-11/TOR	Wakefield Loaiza	Yan Creek	29-64 29-65	5/30.0 5/30.0
4	4-17	R	W	6-7/DET 6-4/DET	Rupe	Weaver	6-8	T3/3.5	95	7-19	R	i.	10-12/TOR	Parris	De Los Santo		
5	4-19	Ĥ	Ľ	5-6/BAL (14)	Julio	Colome	6-9	T3/4.5	96	7-21	R	w	7-5/TOR	Sosa	Walker	30-66	
6	4-20	Н	L	3-6/BAL	Johnson	Wilson	6-10	4/5.0	97	7-23	R	L	4-22/BOS G		Sturtze		5/31.5
7	4-21	Н	W	2-1/BAL	Creek	Ponson	7-10	T3/5.5	98 99	7-23 7-24	R R	W	5-4/BOS G2 9-5/BOS	Zambran Colome		31-67 32-67	5/30.5 5/30.5
9	4-23 4/24	H	W	6-4/MIN 9-1/MIN	Kennedy Rupe	Radke Milton	8-10 9-10	T3/4.5 3/3.5	100	7-24	R	L	0-6/BOS	Martinez	Castillo De Los Santo		
20	4/25	н	ï	2-6/MIN	Jackson	Yan	9-11	T-3/4.5	101	7-26	Ĥ	Ē	9-12/NYY	Mussina	Sosa	32-69	5/32.0
21	4/26	R	L	2-4/BOS	Burkett	Wilson	9-12	3/5.5	102	7-27	Н	W	7-4/NYY	Harper	Weaver	33-69	
22	4/27 4/29	R R	L	0-10/BOS 2-3/MIN	Lowe	James	9-13	4/6.5 4/6.5	103 104	7-28 7-29	H	L W	1-9/NYY 6-1/BAL	Pettitte Wilson	Sturtze Driskill	33-70 34-70	
23	4/30	R	Ĺ	3-6/MIN	Milton Lohse	Kennedy Rupe	9-14	4/6.5	104	7-27	H	W	10-3/BAL	Kennedy	Stephens		
25	5/1	R	Ĺ	3-5/MIN	Reed	Sturtze	9-16	4/8.5	106	7-31	H	Ĺ	2-12/BAL	Lopez	De Los Santo		5/32.0
26	5/2	R	L			Kent	9-17	4/9.0	107	8-I	Н	Ļ	3-4/BAL	Ponson	Sosa	35-72	5/32.0
27 28	5/3 5/4	H	L	2-3/BOS 5-7/BOS	Fossum Kim	Colome Zambran	9-18	4/10.0	108	8-2 8-3	H	L W	5-8/CWS (1: 6-2/CWS	2) Wunsch Wilson	Colome Ritchie	35-/3 36-73	5/33.0 5/32.0
29	5/5	Н	Ĺ	0-2/BOS	Castillo	Rupe		T-4/11.0	110	8-4	H	W	10-3/CWS	Kennedy	Buerhle	37-73	
30	5/6	H	Ē	3-5/BOS	Oliver	Sturtze	9-21	5/13.0	Ш	8-5	Н	L	3-4/CWS	Foulke	Yan	37-74	5/32.5
31	5/7	Н	L	2-5/NYY	Mussina	Wilson	9-22	5/14.0	112	8-6	R	Ļ	2-4/CLE	Nagy	Sosa	37-75	
32 33	5/8 5/9	H	L	2-7/NYY I-3/NYY	Clemens	James Kennedy	9-23	5/15.0 5/16.0	113	8-7 8-8	R R	L W	2-6/CLE 4-2/CLE	Sabathia Wilson	Sturtze Baez	37-76 38-76	5/33.5 5/33.5
34 34	5/10	Н	Ĺ	5-6/BAL	Lopez	Rupe	9-25	5/16.0	115	8-9	R	Ľ	4-5/KC (12)		Phelps	38-77	5/33.5
35	5/11	Н	W	6-4/BAL	Yan	Julio	10-25	5/15.0	116	8-10	R	W	13-6/KC	Zambran	•Sedlacek	39-77	5/32.5
36	5/12	Н	W	6-3/BAL	Wilson	Ponson	11-25		117	8-11	R	Ļ	0-10/KC	Hernandez		39-78	5/33.5
37 38	5/14 5/15	R R	L W	3-10/NYY 10-7/NYY	Clemens Kennedy	Harper Hernandez			118	8-13 8-14	H	L	5-9/CLE 4-6/CLE	Sabathia Baez	Sturtze Wilson	39-79 39-80	5/34.5 5/35.5
9	5/16	R	Ľ	0-13/NYY	Wells	Rupe	12-27	5/16.0	120	8-15	H	w	4-3/CLE	Harper	Wohlers	40-80	
10	5/17	R	Ĺ	3-5/BAL	Roberts	Zambran		5/16.0	121	8-16	Н	L	5-6/KC	Bukvich	Yan	40-81	5/36.5
11	5/18	R	W	5-4/BAL	Creek	Bauer	13-28		122	8-17	Н	L	3-7-KC (12)		Colome		
12 13	5/19 5/21	R R	W	4-0/BAL I-0/SEA	Harper Kennedy	Erickson Mover	14-28 15-28		123 124	8-18 8-19	H R	W	8-6/KC 7-3/BAL	Sturtze Wilson	Suppan Driskill	41-82 42-82	
13 14	5/22	R	w	3-2/SEA	Rupe	Pineiro	16-28		125	8-20	R	Ľ	4-7/BAL	GrooM	Gardne		
15	5/23	R	L	3-7/SEA	Baldwin	Sturtze	16-29	5/15.5	126	8-21	R	L	I-2/BAL	Lopez	Zambran	o 42-84	5/37.0
16	5/24	R	L	8-9/OAK	Mecir	Zambran			127	8-22	R	L	2-3/BAL (11		Harper		
17 18	5/25 5/26	R R	L	0-6/OAK 0-7/OAK	Harrang Zito	Harper Kennedy			128 129	8-23 8-24	R R	W	8-2/CWS 2-5/CWS	Sturtze Wright	Garland Wilson	43-85 43-86	
19	5/28	Ĥ	w	5-1/SEA	Rupe	Pineiro	17-32	T4/17.0	130	8-25	R	Ĺ	3-8/CWS	Glover	Kenned		5/38.0
0	5/29	Н	L	2-5/SEA	Garcia	Sturtze		T4/18.0	131	8-27	R	L	3-7/ANA	Lackey	Zambrar		5/39.5
1	5/30	Н	W	4-3/OAK (13)			18-33		132	8-28	R R	W	8-5/ANA (I		Levine	44-88 44-89	5/39.5
3	5/31 6-1	H	L	9-13/OAK 3-8/OAK	Venafro Zito	Yan Kennedy	18-34		133 134	8-29 8-30	R	L W	1-6/ANA 9-7/TEX	Appier Phelps	Sturtze Van Poppe		5/39.5 5/39.5
54	6-2	H	Ĺ	2-4/OAK	Mulder	Rupe	18-36	5/19.5	135	8-31	R	w	7-5/TEX	Gardner	Kolb	46-89	
55	6-3	R	L	I-6/TOR	Walker	Sturtze	18-37		136	9-1	R	W	8-2/TEX	Zambran		47-89	
6 7	6-4 6-5	R R	L W	I-3/TOR 8-6/TOR	Miller Alvarez	Wilson Loaiza	18-38 19-38		137 138	9-3 9-4	H	L L	2-10/ANA 2-4/ANA	Washburn Appier	Sosa Sturtze	47-90 47-91	5/38.0 5/39.0
8	6-5 6-6	R	L	4-5/TOR	Escobar	Harper	19-38		139	9-5	H	Ĺ	1-10/ANA	Ortiz	Kenned		
9	6-7	Ĥ	Ē	4-8/SD	Lawrence	Rupe	19-40	5/21.5	140	9-6	Н	Ĺ	3-9-TEX	Reyes	Harper	47-93	5/41.0
60	6-8	Н	W	3-2/SD (10)	Zambran	E mbree	20-40		141	9-7	Н	L	2-11/TEX	Park	Zambrar		
51	6-9	Н	Ļ	6-9/SD	Jones		20-41	5/20.5	142 143	9-8 9-9	H	W	6-3/TEX 3-6/BOS	Sosa	Benoit Sturtze	48-94 48-95	5/41.0 5/41.5
52 53	6-10 6-11	H	L W	5-10/LA 11-2/LA	Nomo Kennedy	Alvaiez Daal	20-42 21-42		144	9-10	Н	Ĺ	1-12/BOS	Lowe Burkett	Kenned		
54	6-12	Н	L	2-4/LA	Ashby	Rupe	21-43	5/21.5	145	9-11	Н	L	3-6/BOS	Martinez	Wilson	48-97	5/44.0
55	6-14	R	W	4-3/FLA (14)	Yan '	Mairena	22-43		146	9-12	Н	Ļ	3-6/BOS	Wakefield	Yan	48-98	5/45.0
66 57	6-15 6-16	R R	L W	0-3/FLA 4-1/FLA	Burnett Zambrane		22-44 23-44		147 148	9-13 9-14	R R	L	2-5/TOR 4-8/TOR	Halladay Hendrickso	Brazelto	148-99 40.100	5/45.0 5/45.0
68	6-16	R R	W	4-1/FLA 8-3/SF	Kennedy	Mernanza Hernandez			148	9-14	R	W	7-4/TOR	Kennedy	Loaiza	49-100	
9	6-19	R	Ľ	0-8/SF	Schmidt		24-45		150	9-17	Ĥ	w	9-7/NYY	Carter	Mendoza		5/44.0
70	6-20	R	Ļ	2-10/SF	Ortiz	Sturtze	24-46		151	9-18	Н	L	I-7/NYY	Weaver	Zambran		
7	6-21	R	L	7-8/COL (10)	Speier	Yan	24-47		152 153	9-19 9-20	H	W	3-2/NYY (II	0) Yan Sturtze	Hitchcock Loaiza	51-101 52-101	
72 73	6-22 6-23	R R	L	5-6/COL (10) 5-6/COL) J. Jimenez White	Kent Kennedy	24-48 24-49	5/21.5 5/22.0	154	9-20 9-21	Н	W	4-3/TOR	Carter	Walker	53-101	
74	6-25	Ĥ	L	11-20/TOR	Walker		24-50	5/22.0	155	9-22	Н	L	6-12/TOR	Miller	Wilson	53-102	2 5/45.0
75	6-26	Н	W	4-2/TOR	Sturtze	Parris	25-50	5/21.5	156	9-23	R	W	3-2/NYY		o Hernandez		
76 77	6-27 6-28	H	W	6-4/TOR 4-0/FLA	Harper	Politte	26-50		157 158	9-24 9-25	R R	L	0-6/NYY 3-4/NYY	Mussina Weaver	Harper Sturtze		
78	6-28	Н	L	4-0/FLA 2-3/FLA	Alvarez Tavarez	Dempster Kennedy		5/21.0	158	9-25 9-27	R	Ĺ	1-6/BOS	vveaver Burkett	Wilson		
79	6-30	H	w	6-5/FLA (12)	Yan	Nunez	28-51		160	9-28	R	w	9-6/BOS	Zambran		55-105	
30	7-2	R	Ļ	I-3/TEX	Rogers	Sturtze			161	9-29	R	L	8-11/BOS	Castillo	Alvaiez	55-106	5/48.0
31	7-3	R	Ĺ	5-6/TEX	Rocker	Colome											

• The Rays became the first AL team to lose 100 games since the 1996 Detroit Tigers, but went 24-23 starting August 10. During that stretch, the Rays most often used starting lineup had an average age of 25 years: Steve Cox (1B), Brent Abernathy (2B), Chris Gomez (SS), Jared Sandberg (3B), Jason Tyner (LF), Randy Winn (CF), Ben Grieve (RF) and Toby Hall (C). And the starting rotation was Joe Kennedy (22), Nick Bierbrodt (23), Tanyon Sturtze (30), Ryan Rupe (26) and Paul Wilson (28).

200 I A	L Ea	st S	tand	ings
	W	L	Pct.	GB
New York	95	65	.594	
Boston	82	79	.509	13.5
Toronto	80	82	.494	16.0
Baltimore	63	98	.391	32.5
Tampa Bay	62	100	.383	34.0

- The Rays became just the 2nd major league team to throw just one complete game in a season, joining the 1995 Colorado Rockies.
- With the trades of Fred McGriff, Mike DiFelice and Albie Lopez, the Rays became the youngest team in the majors in late July. The Rays played a club record 16 rookies.
- The Rays handed 20-game winner Roger Clemens two of his three losses and were within one out of handing a third defeat. The last time an AL team lost 100 games and defeated a 20-game winner was the 1991 Cleveland Indians who beat Detroit's Bill Gullickson (20-9) twice.
- The Rays went 27-61 during the first half and 35-39 during the 2nd half.

AVG	G	AB	R	Н	ТВ	2B	3B I	HR		SH	SF	HP	ВВ	IBB			CS) E	SLG		ВР
.270	79 24	304	43 7	82	116	17	1	5	33	3	1	0	27	1	35	8	3	3	7	.382		28 47
																						23
.208	48	149		31	44		1		9				-8	0	39	ī	1		6			59
.238	78	248	20	59	90	17	1	4	29	5	1	1	10	Ĭ.	33	1	0	9	7	.363		69
.302	58	189	31	57	97	16	0	8	36	4	3	2	8	0	24	3	0	4	7	.513	.3	32
.264	154	542	72	143	210	30	2	11	72	0	2	8	87			7	1	13	4	.387		72
																						17
																						21
																						50
																						00
																						94
																1	1					87
.000	25	2	0	0	0	0	0	0	0	Õ	0	0	0	0	1	0	Ö	0	2			00
.262	81	237	33	62	81	11	1	2	12	2	Ō	Ō	10	Ō	47	12	4	5	6	.342		91
.333	28	3	1	1	2	1	0	0	0	0	0	0	0	0	1	0	0	0	2	.667	.3	33
.206	39	136	13	28	38	7	0	1	15	2	0	1	10	0	45	1	0	2	6	.279		65
																						51
																						27
																						25
																						111
																						33
																						39
			_			_						_		_	_			_				20
.273	162	5544	887	1513	2504	312			854	36	64	75	569				44	115	92	.452		45
		ERA	G	GS	CG				IP			R	ER									
																						.285
																						.167
																						.208
																						.308
																						.455
	0 1			0	0	1	0	0				11		4	1			2	2		0	.333
R	1 0	4.05	8	2	Ö	2	Ö	Ö				14	9	2	i			0	11	0	Ö	.250
ï	7 8	4.44	20	20	Ö	ō	ŏ	Ö				63	58	16	3			Ŏ	78	5	1	.269
R	5 12	5.34	20	20	1	0	1	0				87	74	16	4			1	67	1	1	.302
R	1 3	5.60	24	0	0	5	0	0				24	22	3	2			0	13	2	0	.277
R	2 2	3.48	49	0	0	15	0					30	24	6				1	54	2	1	.226
																						.375
																						.294
R	0 2 5 12	8.85	7	3	0	2	0	0	20.1		31	20	20 105	20	0	1.	2	0 1	11	7	0	.356 .283
D		6.59	28	26 0	0	4	0	0	143.1 13.0	16	51 13	111 11	105 9	30	11 1		8 5	0 1	123 12	7 1	1	.283
R		6 22	10						19.1		13 19	10	10	5					14			.200
L	1 1	6.23	12			6	()									1.	4	1	a			260
L R	1 1 0 0	4.66	9	Ĩ.	Ō	6	0	0							0		4 9	1	9	Ó	Ō	.260
L	1 1 0 0 11 12	4.66 4.42	39	1 27	0	6	0	1	195.1	20	00	98	96	23	9	7	9	0 .	110	0	0	.271
L R R L	1 1 0 0	4.66 4.42 3.40	9 39 29	1 27 1	0 0	6	0	1	195.1 50.1	20	00 43	98 26	96 19	23 4	9	7	9 7		110 38	0 11 3	Ō	.271 .232
L R R	1 1 0 0 11 12 0 3	4.66 4.42	39	1 27	0	6	0	1	195.1	20	00 43 30	98	96	23	9	7	9 7 5	0 0	110	0	0 0 1	.271
L R R L R	1 1 0 0 11 12 0 3 1 0	4.66 4.42 3.40 8.66	9 39 29 13	1 27 1 0	0 0 0	6 9 3	0	1 0 0 0 22	195.1 50.1 17.2	20 4 16	00 43 30	98 26 17	96 19 17	23 4 3	9 1 0	3	9 7 5 2	0 0	110 38 12	0 11 3 1	0 0 1 1	.271 .232 .375
L R R L R	1 1 0 0 11 12 0 3 1 0 8 9	4.66 4.42 3.40 8.66 4.88	9 39 29 13 37	1 27 1 0 24	0 0 0 0	6 9 3 6	0 0 0	1 0 0 0	195.1 50.1 17.2 151.1	20 4 3 16	00 43 30 35	98 26 17 94	96 19 17 82	23 4 3 21	9 1 0 13	7: 3: 5:	9 7 5 2 1	0 0	110 38 12 119	0 11 3 1 7	0 0 1 1	.271 .232 .375 .278
	270 215 257 208 238 302 264 250 000 247 250 000 262 238 298 294 250 000 262 233 206 1.105 1.125 280 233 273 273 273 274 275 277 278 278 278 278 278 278 278 278 278	270 79 215 24 257 108 208 48 238 78 302 58 264 154 274 41 298 49 250 3 248 111 294 85 250 20 000 20 247 77 000 25 250 30 318 97 000 25 213 128 226 105 233 136 227 128 258 162 273 128 258 162 273 128 258 162 273 128 258 162 273 128 258 162 273 128 258 162 273 128 258 162 273 128 258 162 273 128 258 162 273 128 258 162 273 128 258 162 273 128 258 162 273 128 258 162 273 128 258 162 273 128 258 162 273 128	270 79 304 215 24 93 257 108 342 208 48 149 238 78 248 302 58 189 264 154 542 274 41 135 298 49 188 250 3 4 41 000 20 5 2477 777 21 333 28 3 206 39 136 318 97 343 000 25 262 262 81 237 333 28 3 206 39 136 215 39 62 258 162 5544 273 162 544 273 162 5544 273 162 5544 273 162 5544 273 162 5544 273 162 544 273 162 5544 273 162 5544 273 162 5544 273 162 5544 273 162 544 273 162 5544 273 162 5544 273 162 5544 273 162 5544 273 162 544 273 162 5544 273 162 5544 273 162 5544 273 162 5544 273 162 544 273 162 5544 273 162 5544 273 162 5544 273 162 5544 273 162 544	270 79 304 43 215 24 93 7 208 48 149 13 238 78 248 20 302 58 189 31 264 154 542 72 274 41 135 14 298 49 188 28 250 3 4 1 200 20 5 0 247 77 21 24 318 97 343 40 000 25 2 0 247 77 21 24 318 97 343 40 000 25 2 0 247 77 22 2 250 20 48 32 250 20 48 32 250 30 4 1 200 25 5 0 247 77 20 44 318 97 343 40 000 25 2 0 247 318 97 343 40 000 25 2 0 247 77 22 2 250 20 48 32 268 162 5524 872 273 162 5544 887 273 162 5544 887 273 162 5544 87 R/LW L ERA G L 3 4 4.55 11 R 0 0 7 20 2 R 1 3 4.55 11 R 0 0 7 20 2 R 1 3 4.55 11 R 0 0 7 540 67 R/LW L ERA G L 3 4 4.55 11 R 0 0 7 20 2 R 1 3 5.60 24 R 2 2 3 3.33 30 L 2 5 543 66 R 0 0 5 40 3 R 0 0 2 7.71 2 R 0 1 12.75 5 R 1 0 4.05 8 L 7 8 4.44 20 R 5 1 2 534 20 R 1 3 5.60 24 R 2 2 3 348 49 R 0 0 0 2.45 3	270 79 304 43 82 215 24 93 7 20 257 108 342 37 82 288 208 48 149 13 31 238 78 248 20 59 302 58 189 31 57 264 154 542 72 143 274 41 135 14 2 102 284 85 248 32 73 289 49 188 28 56 250 3 4 1 11 000 20 5 0 0 247 77 219 24 54 110 200 25 2 0 0 247 77 219 24 54 318 97 343 40 109 000 25 2 0 0 247 77 219 24 54 318 97 343 40 109 000 25 2 0 0 247 77 218 24 54 250 20 4 1 1 000 50 5 1 0 0 247 77 218 24 54 250 20 4 1 1 255 20 0 1 262 81 32 33 1 1 280 39 136 13 28 318 97 343 40 109 000 55 2 0 0 247 77 218 24 54 250 20 4 1 17 255 162 5544 887 1513 266 19 1 2 273 162 5544 887 1513 273 162 5544 887 1513 287 LW L ERA G GS L 3 4 4 455 11 11 R 0 0 7 20 2 0 R 2 3 333 30 0 L 2 5 431 66 0 R 0 2 7.711 2 2 R 0 1 1227 5 0 R 1 0 405 88 2 L 7 8 444 20 20 R 1 3 560 24 0 R 5 12 534 20 20 R 1 3 560 24 0 R 2 2 3.48 49 0	270 79 304 43 82 116 215 24 93 7 20 32 257 108 342 37 88 146 208 48 149 13 31 44 238 78 248 20 59 90 302 58 189 31 57 97 264 154 542 72 143 210 274 41 135 14 37 51 298 49 188 28 56 84 250 3 4 1 1 1 1 1 248 111 411 42 102 153 294 85 248 32 73 108 250 20 4 1 1 1 1 000 20 5 0 0 0 2477 77 219 24 54 72 318 97 343 40 109 184 000 25 2 0 0 0 0 2477 77 219 24 54 72 318 97 343 40 109 184 000 25 2 0 0 0 0 247 77 22 2 0 0 0 247 77 22 3 36 28 31 333 28 3 1 1 2 206 39 136 13 28 38 1.96 49 153 10 30 41 1.05 6 19 1 2 2 1.25 39 8 0 1 1 2.20 33 36 81 31 32 2 2.20 3 36 3 3 1 2 2 2.20 3 36 3 3 3 3 30 0 2.20 73 162 5544 887 1513 2504 R/LW L ERA G GS CG L 3 4 4.55 11 11 0 R 0 0 7.72 0 2 0 0 R 2 3 3.33 30 0 0 C 2 7.72 2 2 0 0 R 0 1 5 544 887 1513 2504 R/LW L ERA G GS CG L 3 4 4.55 11 11 0 R 0 0 7.72 0 2 0 0 R 2 3 3.33 30 0 0 C 2 7.72 1 2 2 0 C 8 0 1 12 2 2 C 8 0 1 2 2 2 2 C 8 0 1 2 2 2 2 C 8 0 1 2 2 2 2 C 8 0 1 2 2 2 2 C 8 0 1 2 2 2 2 C 8 0 1 2 2 2 2 C 8 0 1 2 2 2 2 C 8 0 1 2 2 2 2 C 9 0 0 C 9 2 2 2 2 2 C 9 0 0 C 9 2 2 2 2 2 C 9 0 0 C 9 2 2 2 2 2 C 9 0 0 C 9 2 2 2 2 2 C 9 0 0 C 9 2 2 2 2 2 C 9 0 0 C 9 2 2 2 2 2 C 9 0 0 C 9 2 2 2 2 2 C 9 0 0 C 9 2 2 2 2 2 C 9 0 0 C 9 2 2 2 2 2 C 9 0 0 C 9 2 2 2 2 2 C 9 0 0 C 9 2 2 2 2 C 9 0 0 C 9 2 2 2 2 C 9 0 0 C 9 2 2 2 2 2 C 9 0 0 C 9 2 2 2 2 2 C 9 0 0 C 9 2 2 2 2 2 C 9 0 0 C 9 2 2 2 2 2 C 9 0 0 C 9 2 2 2 2 2 C 9 0 0 C 9 2 2 2 2 2 C 9 0 0 C 9 2 2 2 2 2 C 9 0 0 C 9 2 2 2 2 2 C 9 0 0 C 9 2 2 2 2 2 C 9 0 0 C 9 2 2 2 2 2 C 9 0 0 C 9 2 2 2 2 2 C 9 0 0 C 9 2 2 2 2 2 C 9 0 0 C 9 2 2 2 2 2 C 9 0 0 C 9 2 2 2 2 2 C 9 0 0 C 9 2 2 2 2 2 C 9 0 0 C 9 2 2 2 2 2 C 9 0 0 0 C 9 2 2 2 2 2 C 9 0 0 0 C 9 2 2 2 2 2 C 9 0 0 0 C 9 2 2 2 2 2 C 9 0 0 0 C 9 2 2 2 2 2 C 9 0 0 0 C 9 2 2 2 2 2 C 9 0 0 0 C 9 2 2 2 2 2 C 9 2 2 2 2 2 C 9 2 2 2 2 2 C 9 2 2 2 2 2 C 9 2 2 2 2 2 2 C 9 2 2 2 2 2 2 C 9 2 2 2 2 2 2 C 9 2 2 2 2 2 2 C 9 2 2 2 2 2 2 C 9 2 2 2 2 2 2 2 C 9 2 2 2 2 2 2 2 C 9 2 2 2 2 2 2 2 2 C 9 2 2 2 2 2 2 2 2 C 9 2 2 2 2 2 2 2 2 2 C 9 2 2 2 2 2 2 2 2 2 C 9 2 2 2 2 2 2 2 2 2 C 9 2 2 2 2 2 2 2 2 2 C 9 2 2 2 2 2 2 2 2 2 2	270	270 79 304 43 82 116 17 1 215 24 93 7 20 32 6 0 257 108 342 37 88 1446 22 0 208 48 149 13 31 44 5 1 238 78 248 20 59 90 17 1 302 58 189 31 57 97 16 0 264 154 542 72 143 210 30 2 274 41 135 14 37 51 5 0 298 49 188 28 56 84 16 0 250 3 4 1 1 1 0 0 248 111 411 42 102 153 5 1 294 85 248 32 73 108 19 2 250 20 4 1 1 1 1 0 0 000 20 5 0 0 0 0 0 0 0 000 20 5 0 0 0 0 0 0 0 000 20 5 0 0 0 0 0 0 0 247 77 219 24 54 72 13 18 19 2 250 20 4 1 1 1 0 0 000 25 2 0 0 0 0 0 0 0 247 77 219 24 54 72 13 18 10 333 28 3 1 1 2 1 0 000 25 2 0 0 0 1 0 0 0 262 81 237 33 62 81 11 1 333 28 3 1 1 2 1 0 000 25 2 0 0 0 0 0 0 0 262 81 237 33 62 81 11 1 333 28 3 1 1 2 1 0 000 56 39 136 13 28 38 7 0 105 6 19 1 2 2 0 0 105 6 19 1 2 2 0 0 105 6 19 1 2 2 0 0 125 39 8 0 1 1 0 0 125 39 8 0 1 1 0 0 277 17 279 28 54 87 142 212 22 0 276 62 232 30 48 77 17 0 273 128 429 54 117 172 25 6 8 162 5544 887 1513 2504 312 29 2 8	270	270	270	270	270 79 304 43 82 116 17 1 5 33 3 1 0	270	270	270 79 304 43 82 116 17 1 5 33 3 1 0 27 1 35 215 24 93 7 20 32 6 0 2 9 0 0 1 1 3 0 22 1 3 35 257 108 342 37 88 146 22 0 12 51 0 2 10 24 0 75 208 48 149 13 31 44 5 1 2 9 2 2 2 3 8 0 39 238 78 248 20 59 90 17 1 4 29 5 1 1 1 10 1 3 3 22 8 28 1 14 1 35 14 37 51 5 0 3 11 0 1 3 3 2 2 8 0 24 264 154 542 72 143 210 30 2 11 72 0 2 8 87 2 159 274 41 135 14 37 51 5 0 3 11 0 1 3 6 2 26 28 49 188 28 56 84 16 0 4 30 0 1 1 3 4 0 16 2 26 28 49 114 11 42 102 153 25 1 8 45 0 0 0 2 3 2 72 294 85 248 32 73 108 19 2 4 33 4 1 1 1 34 0 57 2 25 0 2 4 1 1 1 1 1 1 1 1 1 1 1 1 1 1 1 1 1 1	270	270	270 79 304 43 82 116 17 1 5 33 3 1 0 27 1 35 8 3 3 3 215 215 24 93 7 20 32 6 0 2 9 0 0 1 3 0 22 0 0 3 3 257 108 342 37 88 146 22 0 12 51 0 2 10 24 0 75 2 2 11 208 48 149 13 31 44 5 1 2 9 2 2 2 3 8 0 39 1 1 3 3 238 78 248 20 59 90 17 1 4 29 5 1 1 1 10 1 1 33 1 0 2 2 0 0 2 3 2 6 0 0 2 9 0 0 0 1 3 0 2 10 24 0 75 2 2 11 208 48 149 13 31 44 5 1 2 9 2 2 2 3 8 0 39 1 1 3 3 238 78 248 20 59 90 17 1 4 29 5 1 1 1 10 1 1 33 1 0 9 9 1 1 3 30 22 8 1 1 1 1 1 1 1 1 1 1 1 1 1 1 1 1 1	270 79 304 43 82 116 17 1 5 33 3 1 0 27 1 35 8 3 3 7 7 20 32 6 0 2 9 0 0 1 3 0 22 0 0 3 5 5 257 108 342 37 88 146 22 0 12 51 0 2 10 24 0 75 2 2 11 1 208 48 149 13 31 44 5 1 2 9 2 2 2 3 8 0 39 1 1 3 6 238 78 248 20 59 90 17 1 4 29 5 1 1 1 10 1 33 1 0 9 2 11 1 3 6 238 78 248 20 59 90 17 1 4 29 5 1 1 1 10 1 1 33 1 0 9 1 1 3 6 238 78 248 20 59 90 17 1 4 29 5 1 1 1 10 1 1 33 1 0 9 7 1 1 3 6 2 328 78 248 20 59 90 17 1 4 29 5 1 1 1 10 1 1 33 1 0 9 7 1 1 3 6 2 3 2 8 1 2 1 1 1 1 1 1 1 1 1 1 1 1 1 1 1 1	270 79 304 43 82 116 17 1 5 33 3 1 1 0 27 1 35 8 3 3 7 382 215 24 93 7 20 32 6 0 2 9 0 0 1 1 3 0 22 0 0 3 5 344 257 108 342 37 88 146 22 0 12 51 0 2 10 24 0 75 2 2 0 3 5 344 257 108 48 149 13 31 44 5 1 2 9 2 2 2 3 8 0 39 1 1 3 6 225 238 78 248 20 59 90 17 1 4 29 5 1 1 1 10 1 33 1 0 9 7 7 153 264 154 542 72 143 210 30 2 11 72 0 2 8 87 2 159 7 1 13 4 387 274 41 135 14 37 51 5 0 3 11 0 1 3 6 2 26 2 3 2 3 378 288 49 188 28 56 84 16 0 4 30 0 1 3 4 0 16 2 2 5 5 5 447 250 3 4 1 1 1 0 1 0 0 0 0 0 0 0 0 0 0 0 0 0 0	270 79 304 43 82 116 17 1 5 33 3 1 1 0 27 1 35 8 3 3 7 382 3 215 24 93 7 20 32 6 0 2 9 0 0 1 1 3 0 22 0 0 3 5 344 42 22 25 10 24 91 1 1 427 3 208 48 149 13 31 44 5 1 2 9 2 2 2 3 8 8 0 39 1 1 3 6 295 2 2 2 38 78 248 20 59 90 17 1 4 29 5 1 1 1 10 1 33 1 0 9 7 363 2 2 2 38 78 248 20 59 90 17 1 4 29 5 1 1 1 10 1 33 1 0 9 7 363 2 2 2 3 3 2 6 4 154 542 72 143 210 30 2 11 72 0 2 8 87 2 159 7 1 1 13 4 387 31 264 154 542 72 143 210 30 2 11 72 0 2 8 87 2 159 7 1 1 13 4 387 3 2 2 3 378 3 2 2 3 378 3 2 2 3 378 3 2 2 3 378 3 2 2 3 378 3 2 2 3 378 3 2 2 3 378 3 2 2 3 378 3 2 2 3 378 3 2 2 3 378 3 2 2 3 378 3 2 2 3 378 3 2 2 3 378 3 3 2 3 3 3 3 3 3 3 3 3 3 3 3 3 3 3 3

											_						
No.	Date			Winning Opp	Losing Pitcher	Pitcher	Pos. Rec.	GA/GB	Nα	Date			Winning Opp	Losing Pitcher	Pitcher	Pos. Rec.	GA/GB
1	4-3	Н	W	8-I/TOR	Lopez	Parris	1-0	TI/	82	7-2	R	L	I-7/NYY	Mussina	Lopez	24-58	5/24.5
2	4-4 4-5	H	L	8-11/TOR 0-11/TOR	Quantrill Carpenter	Hill Rekar	I-I I-2	T3/1.0 T4/2.0	83 84	7-3 7-4	Н	W	7-2/TOR 1-8/TOR	Kennedy Parris	Michalak Rekar	25-58 25-59	5/24.5 5/25.0
4	4-6	R	ī	4-11/BOS	Wakefield	Rupe	1-3	5/2.5	85	7-5	H	ī	4-7/TOR	Hamilton	Rupe	25-60	5/26.0
5	4-7	R	L	2-6/BOS	Crawford	Harper	1-4	5/3.5	86	7-6	Н	W	5-4/FLA (11)	Zambrano		26-60	5/26.0
6	4-8	R	Ļ	0-3/BOS	Martinez	Lopez	1-5	5/3.5	87	7-7	Н	W	4-3/FLA	Lopez	Penny	27-60	5/25.0
7 8	4-9 4-10	R R	L	1-8/TOR 2-3/TOR(10)	Hamilton Ouantrill	Wilson	I-6 I-7	5/4.5 5/5.5	88 89	7-8 7-12	H R	L W	1-6/FLA 10-0/MON	Dempster Sturtze	Kennedy Mattes	27-61 28-61	5/26.0 5/25.0
9	4-11	R	w	4-3/TOR	Yan	Koch	2-7	5/4.5	90	7-13	R	Ľ	2-6/MON	Vazquez	Kennedy	28-62	5/25.0
10	4-13	R	W	2-0/BAL	Lopez	Hentgen	3-7	5/4.5	91	7-14	R	L	2-10/MON	Armas	Rekar	28-63	5/26.0
11	4-14	R R	L W	5-6/BAL 7-4/BAI	Bale	Meacham	1 3-8 4-8	5/5.5 5/4.5	92 93	7-15 7-16	R R	W	9-1/ATL 6-5/ATL	Lopez Zambrano	Perez	29-63 30-63	5/25.0 5/25.0
12	4-15 4-16	R	L	7-4/BAL 2-6/BAL	Creek Johnson	Ponson Rupe	4-8 4-9	5/4.5 5/5.0	94	7-16	R	L	0-4/ATL	Maddux	Karsay Sturtze	30-64	5/26.0
14	4-17	Ĥ	Ĺ	0-10/BOS	Ohka	Harper	4-10	5/6.0	95	7-18	Ĥ	Ē	I-2/ANA	Valdes	Kennedy	30-65	5/26.5
15	4-18	Н	L	I-9-BOS	Arrojo	Sturtze	4-11	5/7.0	96	7-19	Н	L	I-2/ANA	Washburn	Wallace	30-66	5/26.5
16 17	4-19 4-20	H	L	3-8/BOS 3-6/BAL	Martinez Roberts	Wilson Rekar	4-12 4-13	5/8.0 5/8.0	97 98	7-20 7-21	H	L	1-4/TEX 2-1/TEX	Davis Zambrano	Lopez Oliver	30-67 31-67	5/26.5 5/25.5
18	4-21	Н	W	6-5/BAL	Rupe	lohnson	5-13	5/8.0	99	7-21	Н	W	7-4/TEX	Sturtze	Moreno	32-67	5/25.5
19	4-22	H	L	8-10/BAL(11)	Paronto	Yan	5-14	5/8.0	100	7-24	R	Ľ	6-9-ANA	Washburn	Kennedy	32-68	5/27.0
20	4-24	Н	W	4-2/KC	Lopez	Meadows	6-14	5/8.0	101	7-25	R	W	3-I/ANA	Wilson	Wise	33-68	5/27.0
21 22	4-25 4-26	H	W	5-3/KC 0-6/KC	Wilson	Suppan Rekar	7-14 7-15	5/7.0 5/8.0	102	7-26 7-27	R R	L	3-5/ANA 7-13/TEX	Ortiz Bell	Rupe Sturtze	33-69 33-70	5/28.0 5/29.0
23	4-26	R	Ĺ	2-4/DET	Suzuki Mlidki	Rupe	7-15	5/9.0	103	7-28	R	w	7-13/TEX (10)	Yan	Foster	34-70	5/29.0
24	4-28	R	w	7-3/DET	Judd	Perisho	8-16	5/8.0	105	7-29	R	L	0-2/TEX	Helling	Kennedy		5/30.0
25	4-29	R	L	I-6/DET	Weaver	Lopez	8-17	5/8.5	106	7-31	R	W	5-4/BAL	Wilson	Towers	35-71	5/29.0
26 27	4-30 5-1	R R	L	3-5/BAL 1-3/BAL	Roberts Johnson	Wilson Rekar	8-18 8-19	5/8.5 5/9.5	107	8-1 8-2	R R	L	5-6/BAL 3-2/BAI	Mills Sturtze	Yan Maduro	35-72 36-72	5/30.0 5/29.0
28	5-2	R	W	7-1/BAL	Rupe	Mercedes	9-19	5/8.5	109	8-3	R	Ľ	0-4/CWS	Buehrle	Bierbiod	JU / L	5/30.0
29	5-4	Н	L	6-8/CLE	Colon	Lopez	9-20	5/9.0	110	8-4	R	L	6-8/CWS	Biddle	Kennedy		5/31.0
30	5-5	Н	Ļ	4-9-CLE	Speier	Wilson	9-21	5/9.0	III	8-5 8-6	R R	W	6-4/CWS 2-5/CWS	Zambrano	Howry Wallace	37-74 37-75	5/30.0 5/30.0
31 32	5-6 5-8	H	L W	3-10/CLE 4-3/BAL	Finley Meacham	Creek	9-22 10-22	5/10.0 5/10.0	112	8-6 8-7	H	L W	2-5/CVVS 3-2/NYY	Wright Sturtze	Mussina	37-75 38-75	5/29.0
33	5-9	H	ï	6-8/BAL	Towers	Rupe	10-22	5/10.0	114	8-8	H	ï	I-I6/NYY	Pettitte	Bierbiod		5/30.0
34	5-10	Н	L	5-9-BAL	Ryan	Meachan		5/10.0	115	8-9	Н	L	2-3/NYY	Mendoza	Yan	38-77	5/31.0
35	5-11	R	Ļ	6-10/CLE	Rodriguez	Rekar	10-25	5/10.5	116	8-10	Н	W	4-2/MIN	Wilson	Mays	39-77	5/30.0
36 37	5-12 5-13	R R	L W	0-8/CLE 7-0/CLF	Finley Sturtze	Rose Burba	10-26	5/11.5 5/11.0	118	8-11 8-12	Н	W	4-3/MIN 4-3/MIN (12)	Rupe Zambrano	Thomas Hawkins	40-77 41-77	5/29.0 5/28.0
38	5-15	R	ï	2-6/KC	Santiago	Wilson	11-27	5/12.0	119	8-13	Н	W	5-1/MIN	Bierbiodt	Lohse	42-77	5/27.5
39	5-16	R	L	5-9-KC	Hernandez	Yan	11-28	5/12.0	120	8-14	R	L	3-5/NYY	Pettitte	Kennedy	42-78	5/28.5
40 41	5-17 5-18	R H	L	2-4/KC 2-18/DFT	Durbin	Rose	11-29	5/12.0 5/13.0	121	8-15 8-16	R R	L	3-10/NYY 5-12/NYY	Clemens Hitchcock	Wilson Rupe	42-79 42-80	5/29.5 5/30.5
42	5-18 5-19	Н	Ĺ	2-18/DET 5-10/DET	Santos Holt	Lopez	11-30	5/13.0	123	8-17	R	W	9-4/MIN	Sturtze	Reed	43-80	5/30.5
43	5-20	H	w	10-2/DET	Wilson	Mlicki	12-31	5/13.0	124	8-18	R	Ľ	4-6/MIN	Lohse	Bierbiod	43-81	5/30.5
44	5-22	Н	L	2-5/TEX	Rogers	Rekar	12-32	5/13.5	125	8-19	R	W	5-1/MIN	Kennedy	Milton	44-81	5/29.5
45 46	5-23 5-24	H	W	10-6/TEX 3-9-TEX	Wheeler	Crabtree Sturtze	13-32 13-33	5/12.5 5/13.0	126 127	8-21 8-22	Н	W	8-4/BAL 11-10/BAL	Phelps Yan	Mercedes Roberts	45-81 46-81	5/29.0 5/28.0
47	5-2 4 5-25	Н	Ĺ	4-6/ANA	Helling Weber	Lopez	13-33	5/13.0	128	8-23	Н	Ľ	4-7/BAL	lulio	Zam.	46-82	5/29.0
48	5-26	Н	Ĺ	4-10/ANA	Washburn	Wilson	13-35	5/14.0	129	8-24	Н	L	4-5/CWS	Buehrle	Sturtze	46-83	5/29.0
49	5-27	Н	W	4-3/ANA (10)	Yan	Levine	14-35	5/14.0	130	8-25	Н	W	8-4/CWS	Kennedy	Wright	47-83	5/29.0
50 51	5-28 5-29	H R	L W	I-3/ANA 5-I/OAK	Schoeneweis Sturtze	Meacham Lidle	15-36	5/15.0 5/14.5	131	8-26 8-28	Н	L	2-3/CWS 6-0/SEA	Garland Wilson	Seay Pineiro	47-84 48-84	5/29.0 5/29.0
52	5-30	R	Ľ	2-15/OAK	Mulder	Lopez	15-37	5/14.5	133	8-29	H	Ľ	2-5/SEA	Moyer	Sturtze	48-85	5/29.0
53	5-31	R	Ĺ	I-I0/OAK	Hudson	Wilson	15-38	5/15.0	134	8-30	Н	L	0-4/SEA	Garcia	Rupe	48-86	5/30.0
54	6-1	R	Ļ	4-8/SEA	Moyer	Rekar	15-39	5/16.0	135	8-31	Н	L	5-9-OAK	Lidle	Rekar	48-87	5/31.0
55 56	6-2 6-3	R R	L	4-7/SEA 4-8/SEA	Abbott Garcia	Rupe Sturtze	15-40 15-41	5/17.0 5/18.0	136 137	9-1 9-2	Н	W	8-6/OAK 1-3/OAK	Seay Mulder	Tam Creek	49-87 49-88	5/31.0 5/32.0
57	6-5	R	Ĺ	I-I3/TOR	Loaiza	Lopez	15-42	5/18.5	138	9-3	R	Ē	2-3/SEA (11)	Charlton	Yan	49-89	5/33.0
58	6-6	R	W	6-2/TOR	Kennedy	Michalak	16-42	5/17.5	139	9-4	R	W	8-3/SEA (10)	Zambrano		50-89	5/32.0
59	6-7	R	L W	7-8/TOR	Borbon	Phelps	16-43	5/18.5	140 141	9-5 9-7	R R	L	6-12/SEA 3-9-OAK	Halama Hilius	Phelps Rekar	50-90 50-91	5/33.0 5/34.0
60 61	6-8 6-9	H	W	7-5/NYM 5-2/NYM	Rupe Sturtze	Trachsel Leiter	17-43 18-43	5/18.5 5/17.5	142	9-7 9-8	R	Ĺ	3-9-OAK 4-10/OAK	Mulder	Rekar Bierbiodi		5/35.0
62	6-10	H	ï	0-10/NYM	Appier	Lopez	18-44	5/18.5	143	9-9	R	ī	3-4/OAK (13)	Vizcaino	Colome	50-93	5/36.0
63	6-12	Н	W	9-5/PHI	Kennedy	Telemaco	19-44	5/18.5	144	9-18	R	L	2-7/BOS	Nomo	Sturtze	50-94	5/37.0
64	6-13	Н	W	5-3/PHI	Rekar		20-44	5/17.5	145	9-19 9-20	R	W	12-2/BOS	Wilson	Cone	51-94 51-95	5/37.0
65 66	6-14 6-15	H R	W	6-3/PHI 4-7/FI A	Rupe Burnett	Wolf Sturtze	21-44	5/17.5 5/18.5	146 147	9-20 9-21	R R	W	1-2/BOS 7-4/TOR	Arrojo Rekar	Creek Lyon	52-95	5/37.0 5/36.0
67	6-16	R	Ĺ	0-11/FLA	Penny	Lopez	21-46	5/18.5	148	9-22	R	Ľ	7-8/TOR	Coco	Colome	52-96	5/36.0
68	6-17	R	L	4-6/FLA	Dempster	Kennedy	21-47	5/19.5	149	9-23	R	W	I-0/TOR	Kennedy	Escobar	53-96	5/36.0
69 70	6-19 6-20	H	L	4-5/BOS 2-8/BOS	Wakefield	Rekar	21-48 21-49	5/20.5 5/21.5	150 151	9-25 9-26	R R	W	4-0/NYY I-5/NYY	Sturtze Lilly	Clemens	54-96 54-97	5/35.0 5/36.0
70 71	6-20 6-21	Н	Ĺ	2-8/BOS 4-7/BOS	Garces Beck	Rupe Yan	21-50	5/21.5	152	9-27	H	W	5-1/TOR	Colome	Eyre	55-97	5/35.5
72	6-22	Н	Ĺ	3-6/NYY	Mussina	Lopez	21-51	5/22.5	153	9-28	Н	W	6-I/TOR	Rekar	Éscobar	56-97	5/35.5
73	6-23	Н	L	I-2/NYY	Clemens		21-52	5/22.5	154	9-29	Н	W	5-2/TOR	Bierbiodt	Halladay	57-97	5/34.5
74 75	6-24 6-25	H R	W	5-4/NYY 8-12/BOS	Phelps Cone	Stanton Rupe	22-52 22-53	5/21.5 5/22.5	155 156	9-30 10-1	Н	L	5-6/TOR (12) 10-3/BOS	Quantrill Sturtze	Creek Cone	57-98 58-98	5/35.0 5/35.0
75 76	6-25	R	Ĺ	6-7/BOS	Cone Beck	Kupe Zam.	22-54	5/22.5	157	10-1	Н	W	10-3/BOS	Wilson	Fossum	59-98	5/35.0
77	6-27	R	W	9-7/BOS	Creek		23-54	5/22.5	158	10-3	Н	L	3-10/BOS	Lowe	Rupe	59-99	5/36.0
78	6-28	R	W	4-3/BOS	Colome	Lowe	24-54	5/21.5	159	10-4	Н	W	4-I/NYY	Bierbiodt	A Hern.	60-99	5/35.0
79 80	6-29 6-30	R R	L	5-7/NYY 4-5/NYY	Clemens Stanton	Rekar Creek	24-55 24-56	5/21.5 5/22.5	160 161	10-5 10-6	H	W	8-4/NYY 5-2/NYY	Kennedy Sturtze	Clemens Mendoza	61-99 62-99	5/34.0 5/33.0
81	7-I	R	Ĺ	1-6/NYY	Pettitte		24-57	5/23.5	162	10-6	Н	Ľ	0-I/NYY	OHernandez			
			-									•					

Due to injuries, the Rays had employed 38 players by May 28...Thru the team's first 79 games, the Rays had lost Jose Canseco (heel), Vinny Castilla (rib, back), Greg Vaughn (hamstring) and Gerald Williams (hip) for a combined total of 84 days due to injury... Castilla, Vaughn and Canseco were all on the DL at the same time June 18 thru July 3. The Rays had Jose Canseco-Fred

2000A	L Ea	st S	tanc	lings
	W	L	Pct.	GB
New York	87	74	.540	
Boston	85	77	.525	2.5
Toronto	83	79	.512	4.5
Baltimore	74	88	.457	13.5
Tampa Bay	69	92	.429	18.0

McGriff-Greg Vaughn-Vinny Castilla in the lineup together for only 38 of 109 games before Canseco was claimed by the Yankees on August 7.

- The Rays had 47 games decided in the last inning (they were 23-24) most in the majors...Kansas City was 2nd with 45 (23-22).
- The Rays had 20 games decided in walk-off fashion, tied with Kansas City and Milwaukee for 2nd
 most in the majors behind Los Angeles (21). The Rays were tied for 3rd in the majors and 2nd
 in the AL in walk-off wins with 11.

AVG G AB R H TB 2B 3B HR RBI SH SF HP BB IBBSO SB CS DP E SLG OBP

Cairo,M	.261	119	375	49	98	123	18	2 1	34	6	5 2	29	0	34	28	7	7	9	.328	.314	
Canseco,	.257	61	218	31	56	98	15	0 9	30	0	1 4	41	- 1	65	2	0	5	0	.450	.383	
Castilla.V	.221	85	331	22	73	102	9	1 6	42	Ō	6 3		3	41	ī	2	9	8	.308	.254	
Cox.S	.283	116	318	44	90	144	19	iıĭ	35	ŏ	1 4	46	2	47	i	2	ģ	8	.453	.379	
	.240	60	204	23	49	82	13	1 6	19	5	2 0		0	40	0	0	8	8	.402	.280	
Difelice,M																					
Flaherty,J	.261	109	394	36	103	148	15	0 10	39	2	2 0		2	57	0	0	П	5	.376	.296	
Graffanino,T	.300	13	20	8	6	7	- 1	0 0	ı	0	0 I	- 1	0	2	0	0	- 1	0	.350	.364	
Guillen,J	.253	105	316	40	80	136	16	5 10	41	2	0 13	18	- 1	65	3	1	6	4	.430	.320	
Guillen.O	.243	63	107	22	26	36	4	0 2	12	- 1	0 0	6	0	7	- 1	0	- 1	5	.336	.283	
Huff,A	.287	39	122	12	35	54	7	0 4	14	0	1 1	5	- 1	18	0	0	6	5	.443	.318	
Johnson,R	.254	74	185	28	47	61	8	0 2	17	3	i i	25	Ó	30	4	Ĭ	4	5	.330	.344	
Martinez,D	.260	29	104	12	27	38	4	2 1	12	Ĭ	2 0	10	ĭ	17	- i	4	- i	0	.365	.319	
Martinez,E	.214	106	299	42	64	89	ΙĪ	4 2	17	12	2 8		Ó	68	9	3	4	14	.298	.305	
McCracken,Q		15	31	5	. 4	4	0	0 0	2	0	0 0		0	4	0	Ì	3	0	.129	.270	
McGriff,F	.277	158	566	82	157	256	18	0 27	106	0	7 0			120	2	0		10	.452	.373	
Perry,H	.214	7	28	2	6	7	- 1	0 0	ı	0	0 0		0	7	0	0	0	- 1	.250	.267	
Smith,B	.234	49	175	21	41	67	8	0 6	26	0	1 1	14		59	2	2	6	8	.383	.293	
Stocker,K	.263	40	114	20	30	45	7	1 2	8	2	0 2	. 19	0	27	- 1	2	3	П	.395	.378	
Timmons,O	.341	12	41	9	14	29	3	0 4	13	0	0 0	- 1	0	7	0	0	2	0	.707	.357	
Trammell,B	.275	66	189	19	52	88	ΙĬ	2 7	33	Ō	1 2	21	Ō	30	3	0	5	0	.466	.352	
Tyner,	.241	37	83	6	20	22	2	0 0	8	5	i î	4	Õ	12	6	ĭ	Ĭ	0	.265	.2810	
Vaughn,G	.254	127	461	83	117	230	27	i 28	74	Õ	2 2			128	8	i	10	ĭ	.499	.365	
Williams.G	.274	146	632	87	173	270	30	2 21	89	9	4 3			103	12	12	6	6	.427	.312	
	.252	51	159	28	40	48	5	0 1	16	2	1 2		0	25	6	7	2	0	.302	.362	
Winn,R							-						-		-			1			_
TAMPA BAY	.257	161	5505			2197		22 162			40 50		25 I		90		126 I		.399	.329	
OPP	.278	161	5595	842	1553	2526	307	36 198	804	42	45 66	533	33	955 I	114	46	136 I	104	.451	.345	
PITCHER	R/I	w ı	FRΔ	G	GS	CG	GF S	HO S	/ IP	н	R	FR	HR	HR	RI	R IR	R SO	0	WPR	K AVG	
PITCHER	R/L		ERA		GS			HO SY		H		ER		НВ			BB SC			K AVG	
Creek,D	L	1 3	4.60	45	0	0	8	0 I	60.2	49	33	31	10	2	39) ;	3 7.	3	3 (.224	
Creek,D Eiland,D	L R	I 3 2 3	4.60 7.24	45 17	0	0	8 I	0 I 0 0	60.2 54.2	2 49 2 77	33 46	31 44	10	2	39	3 (3 7: 0 1:	3 7	3 () .224) .326	
Creek,D Eiland,D Enders,T	L R L	1 3 2 3 0 1	4.60 7.24 10.61	45 17 9	0 10 0	0 0 0	8 	0 I 0 0 0 0	60.2 54.2 9.1	2 49 2 77 14	33 46 13	31 44 11	10 8 2	2 4 0	39 18	3 (3 7: 0 1:	3 7 5	3 (1 (0 () .224) .326) .359	
Creek,D Eiland,D Enders,T Fiore,T	L R L R	1 3 2 3 0 1 1 1	4.60 7.24 10.61 8.40	45 17 9 11	0 10 0	0 0 0	8 1 4 3	0 I 0 0 0 0 0 0	60.2 54.2 9.1 15.0	2 49 2 77 14) 21	33 46 13 16	31 44 11 14	10 8 2 3	2 4 0 2	39 18 5) [3 7: 0 1: 0 :	3 7 5 8	3 (1 (0 (1 () .224) .326) .359) .333	
Creek,D Eiland,D Enders,T	L R L R	1 3 2 3 0 1	4.60 7.24 10.61 8.40 6.63	45 17 9 11 8	0 10 0 0 8	0 0 0 0	8 1 4 3 0	0 I 0 0 0 0 0 0 0 0	60.2 54.2 9.1 15.0 36.2	2 49 2 77 14 0 21 2 47	33 46 13 16 32	31 44 11	10 8 2 3 14	2 4 0 2 3	39 18 5 9	3 (3 7: 0 1: 0 : 2 : 0 2:	3 7 5 8 3	3 (1 (0 (1 (2 () .224) .326) .359) .333) .315	
Creek,D Eiland,D Enders,T Fiore,T	L R L R	1 3 2 3 0 1 1 1	4.60 7.24 10.61 8.40	45 17 9 11	0 10 0	0 0 0	8 1 4 3	0 I 0 0 0 0 0 0	60.2 54.2 9.1 15.0	2 49 2 77 14 0 21 2 47	33 46 13 16 32	31 44 11 14	10 8 2 3	2 4 0 2	39 18 5	3 (3 7: 0 1: 0 :	3 7 5 8 3	3 (1 (0 (1 () .224) .326) .359) .333) .315	
Creek,D Eiland,D Enders,T Fiore,T #Gooden,D	L R L R	1 3 2 3 0 1 1 1	4.60 7.24 10.61 8.40 6.63	45 17 9 11 8	0 10 0 0 8	0 0 0 0	8 1 4 3 0	0 I 0 0 0 0 0 0 0 0	60.2 54.2 9.1 15.0 36.2	2 49 2 77 14 0 21 2 47 0 33	33 46 13 16 32 18	31 44 11 14 27	10 8 2 3 14	2 4 0 2 3	39 18 5 9) (i	3 7: 0 1: 0 : 2 : 0 2:	3 7 5 8 3 6	3 (1 (0 (1 (2 (.224 .326 .359 .333 .315 .262	
Creek,D Eiland,D Enders,T Fiore,T #Gooden,D Guthrie,M	L R L R L R	1 3 2 3 0 1 1 1 2 3 1 1	4.60 7.24 10.61 8.40 6.63 4.50	45 17 9 11 8 34	0 10 0 0 8 0	0 0 0 0 0	8 1 4 3 0 7	0 I 0 0 0 0 0 0 0 0	60.2 54.2 9.1 15.0 36.2 32.0 32.0	2 49 2 77 14 0 21 2 47 0 33 0 30	33 46 13 16 32 18	31 44 11 14 27 16	10 8 2 3 14 4	2 4 0 2 3 0	39 18 5 9 20) : : : : : : : : : : : : : : : : : : :	3 7: 0 1: 0 : 2 8: 0 2: 5 2:	3 7 5 8 3 6 4	3 (1 (0 (1 (2 (7 () .224) .326) .359) .333) .315) .262) .244	
Creek,D Eiland,D Enders,T Fiore,T #Gooden,D Guthrie,M Harper,T Hernandez,R	L R R R L R	1 3 2 3 0 1 1 1 2 3 1 1 1 2 4 7	4.60 7.24 10.61 8.40 6.63 4.50 4.78 3.19	45 17 9 11 8 34 6	0 10 0 0 8 0 5	0 0 0 0 0	8 1 4 3 0 7 0 58	0 I 0 0 0 0 0 0 0 0 0 0 1 0 0 32	60.2 54.2 9.1 15.0 36.2 32.0 73.1	2 49 2 77 14 0 21 2 47 0 33 0 30 76	33 46 13 16 32 18 17 33	31 44 11 14 27 16 17 26	10 8 2 3 14 4 5 9	2 4 0 2 3 0 1 3	39 18 5 9 20 18 15 23) (1	3 7: 0 1: 0 ! 2 & 0 2: 5 2: 0 1: 1 6	3 7 5 8 3 6 4	3 (0 0 (0 1 (0 2 (0 7 (0 1 (0 2) .224) .326) .359) .333) .315) .262) .244 .272	
Creek,D Eiland,D Enders,T Fiore,T #Gooden,D Guthrie,M Harper,T Hernandez,R Lidle,C	L R L R L R R	1 3 2 3 0 1 1 1 2 3 1 1 1 2 4 7 4 6	4.60 7.24 10.61 8.40 6.63 4.50 4.78 3.19 5.03	45 17 9 11 8 34 6 68 31	0 10 0 0 8 0 5 0	0 0 0 0 0 0	8 1 4 3 0 7 0 58 5	0 I 0 0 0 0 0 0 0 0 0 0 1 0 0 32 0 0	60.2 54.2 9.1 15.0 36.2 32.0 73.1 96.2	2 49 2 77 14 0 21 2 47 0 33 0 30 76	33 46 13 16 32 18 17 33 61	31 44 11 14 27 16 17 26 54	10 8 2 3 14 4 5 9	2 4 0 2 3 0 1 3 3	39 18 5 9 20 18 15 23	3 (6 (7)	3 73 0 13 0 12 2 8 0 22 5 26 0 14 1 6 3 63	3 7 5 8 3 6 4 1	3 (0 (1 (2 (7 (1 (2 (2 () .224) .326) .359) .333) .315) .262) .244] .272) .294	
Creek,D Eiland,D Enders,T Fiore,T #Gooden,D Guthrie,M Harper,T Hernandez,R Lidle,C Lopez,A	L R L R R L R R	I 3 2 3 0 I I I 2 3 I I I 2 4 7 4 6 I I3	4.60 7.24 10.61 8.40 6.63 4.50 4.78 3.19 5.03 4.13	45 17 9 11 8 34 6 68 31 45	0 10 0 0 8 0 5 0 11 24	0 0 0 0 0 0 1 0 4	8 1 4 3 0 7 0 58 5	0 I 0 0 0 0 0 0 0 0 0 0 0 0 1 0 0 32 0 0 1 2	60.2 54.2 9.1 15.0 36.2 32.0 73.1 96.2 185.1	2 49 2 77 14 0 21 2 47 0 33 0 30 76 2 114 199	33 46 13 16 32 18 17 33 61 95	31 44 11 14 27 16 17 26 54 85	10 8 2 3 14 4 5 9 13 24	2 4 0 2 3 0 1 3 3	39 18 5 9 20 18 15 23 29 70	3 (6) (7) (8) (8) (8) (8) (8) (8) (8) (8) (8) (8	3 73 0 13 0 12 2 8 0 23 5 26 0 14 1 6 3 63 3 96	7 5 8 3 6 4 1 2	3 (0 0 0 1 0 2 0 1 0 0 1 0 0 0 1 0 0 0 0 0) .224) .326) .359) .333) .315) .262) .244 1 .272) .294 1 .277	
Creek,D Eiland,D Enders,T Fiore,T #Gooden,D Guthrie,M Harper,T Hernandez,R Lidle,C Lopez,A Mecir,J	L R L R R R R R R	I 3 2 3 0 I I I 2 3 I I I 2 4 7 4 6 I I3 7 2	4.60 7.24 10.61 8.40 6.63 4.50 4.78 3.19 5.03 4.13 3.08	45 17 9 11 8 34 6 68 31 45 38	0 10 0 0 8 0 5 0 11 24 0	0 0 0 0 0 0 1 0 4	8 1 4 3 0 7 0 58 5 10	0 I 0 0 0 0 0 0 0 0 0 0 1 0 0 32 0 0 1 2	60.2 54.2 9.1 15.0 36.2 32.0 73.1 96.2 185.1 49.2	2 49 2 77 14 0 21 2 47 0 33 0 30 76 2 114 199 2 35	33 46 13 16 32 18 17 33 61 95	31 44 11 14 27 16 17 26 54 85	10 8 2 3 14 4 5 9 13 24 2	2 4 0 2 3 0 1 3 3 1	39 18 5 9 20 18 15 23 29 70 22	3 (6 (7)	3 73 0 13 0 15 2 8 0 22 5 26 0 14 1 6 3 62 3 96 0 33	3 7 5 8 3 6 4 1 2 6 3	3 (0 0 (0 1 (0 2 (0 7 (0 1 (0 2 (0 4 (0 0 (0	224 326 359 333 315 262 244 272 294 327 327	
Creek,D Eiland,D Enders,T Fiore,T #Gooden,D Guthrie,M Harper,T Hernandez,R Lidle,C Lopez,A Mecir,J Morris Jr,J	L R R R R R R R R R	1 3 2 3 0 1 1 1 2 3 1 1 1 2 4 7 4 6 1 13 7 2 0 0	4.60 7.24 10.61 8.40 6.63 4.50 4.78 3.19 5.03 4.13 3.08 4.35	45 17 9 11 8 34 6 68 31 45 38 16	0 10 0 0 8 0 5 0 11 24 0	0 0 0 0 0 0 1 0 4 0	8 1 4 3 0 7 0 58 5 10 10 3	0 I 0 0 0 0 0 0 0 0 0 0 0 0 0 32 0 0 1 2 0 1 0 0	60.2 54.2 9.1 15.0 36.2 32.0 73.1 96.2 185.1 49.2	2 49 2 77 14 0 21 2 47 0 33 0 30 76 2 114 199 2 35	33 46 13 16 32 18 17 33 61 95	31 44 11 14 27 16 17 26 54 85 17	10 8 2 3 14 4 5 9 13 24 2	2 4 0 2 3 0 1 3 3 1	39 18 5 9 20 18 15 23 29 70 22		3 73 0 13 0 22 8 0 23 55 26 0 14 1 6 33 96 0 33 1 10	3 7 5 8 3 6 4 1 2 6 3 0	3 (0 0 0 1 0 0 1 0 0 0 1 0 0 0 0 1 0 0 0 0) .224) .326) .359) .333) .315) .262) .244 .272) .294 .277) .201) .250	
Creek,D Eiland,D Enders,T Fiore,T #Gooden,D Guthrie,M Harper,T Hernandez,R Lidle,C Lopez,A Mecir,J Morris Jr,J Rekar,B	L R L R R R R R R R R R	I 3 2 3 0 I I I 2 3 I I I 2 4 7 4 6 I I3 7 2 0 0 7 10	4.60 7.24 10.61 8.40 6.63 4.50 4.78 3.19 5.03 4.13 3.08 4.35 4.41	45 17 9 11 8 34 6 68 31 45 38 16 30	0 10 0 0 8 0 5 0 11 24 0 0 27	0 0 0 0 0 0 0 1 0 0 4 0 0	8 1 4 3 0 7 0 58 5 10 10 3 2	0 I 0 0 0 0 0 0 0 0 0 0 0 0 0 0 32 0 0 1 0 0 0 0 0 0	60.2 54.2 9.1 15.0 36.2 32.0 73.1 96.2 185.1 49.2 10.1	2 499 2 777 140 21 2 477 0 33 0 30 76 2 114 199 2 35 10	33 46 13 16 32 18 17 33 61 95 17 9	31 44 11 14 27 16 17 26 54 85 17 5	10 8 2 3 14 4 5 9 13 24 2 1 22	2 4 0 2 3 0 1 3 3 1 1 0 4	39 18 5 9 20 18 15 23 29 70 22 7		3 7: 0 1: 0 : 2	3 7 5 8 3 6 4 1 2 6 3 0 5	3 (0 0 0 1 0 0 1 0 0 0 1 0 0 0 1 0 0 0 1 0 0 0 0 1 0) .224) .326) .359) .333) .315) .262) .244 .272) .294 .277) .201) .250) .250	
Creek,D Eiland,D Enders,T Fiore,T #Gooden,D Guthrie,M Harper,T Lidle,C Lopez,A Mecir,J Morris Jr,J Rekar,B Rupe,R	L R L R R R R R R R R R R R R R R	1 3 2 3 0 1 1 1 2 3 1 1 1 2 4 7 4 6 1 13 7 2 0 0 7 10 5 6	4.60 7.24 10.61 8.40 6.63 4.50 4.78 3.19 5.03 4.13 3.08 4.35 4.41 6.92	45 17 9 11 8 34 6 68 31 45 38 16 30 18	0 10 0 0 8 0 5 0 11 24 0 0 27 18	0 0 0 0 0 0 0 1 0 0 4 0 0 2	8 1 4 3 0 7 0 58 5 10 10 3 2 0	0 I 0 0 0 0 0 0 0 0 0 0 0 0 0 0 32 0 0 1 0 0 0 0 0 0 0 0 0	60.2 54.2 9.1 15.0 36.2 32.0 73.1 96.2 185.1 49.2 10.1 173.1 91.0	2 499 2 777 140 21 2 477 0 33 0 30 76 2 114 199 2 35 10 200 0 121	33 46 13 16 32 18 17 33 61 95 17 9	31 44 11 14 27 16 17 26 54 85 17 5 85 70	10 8 2 3 14 4 5 9 13 24 2 1 22 19	2 4 0 2 3 0 1 3 3 1 1 0 4 9	39 18 59 20 18 15 23 29 70 22 7	3 (6 (7 (7 (7 (7 (7 (7 (7 (7 (7 (7 (7 (7 (7	3 73 0 17 0 19 22 8 20 22 55 26 0 14 1 6 3 62 3 96 0 33 1 10 0 99 3 6	3 7 5 8 3 6 4 1 2 6 3 0 5 1	3 (0 (0 (1 (1 (1 (1 (1 (1 (1 (1 (1 (1 (1 (1 (1) .224) .326) .359) .333) .315) .262) .244 .272) .294 .277) .201) .201) .201) .202) .203	
Creek,D Eiland,D Enders,T Fiore,T #Gooden,D Guthrie,M Harper,T Hernandez,R Lidle,C Lopez,A Mecir,J Morris Jr,J Rekar,B	L R L R R R R R R R R R R R R R R	1 3 2 3 0 1 1 1 2 3 1 1 1 2 4 7 4 6 1 13 7 2 0 0 7 10 5 6	4.60 7.24 10.61 8.40 6.63 4.50 4.78 3.19 5.03 4.13 3.08 4.35 4.41	45 17 9 11 8 34 6 68 31 45 38 16 30 18 15	0 10 0 0 8 0 5 0 11 24 0 0 27 18 0	0 0 0 0 0 0 0 1 0 0 4 0 0 2	8 1 4 3 0 7 0 58 5 10 10 3 2 0 4	0 I 0 0 0 0 0 0 0 0 0 0 0 0 0 0 0 0 0 0	60.2 54.2 9.1 15.0 36.2 32.0 32.0 73.1 96.2 185.1 49.2 10.1 173.1 91.0 20.1	2 499 2 777 140 211 2 4770 3 330 766 2 114 199 2 355 10 200 0 121 13	33 46 13 16 32 18 17 33 61 95 17 9 92 75 8	31 44 11 14 27 16 17 26 54 85 17 5 85 70 8	10 8 2 3 14 4 5 9 13 24 2 1 22 19 2	2 4 0 2 3 0 1 3 3 1 1 0 4	39 18 5 9 20 18 15 23 29 70 22 7	3 (6 (7 (7 (7 (7 (7 (7 (7 (7 (7 (7 (7 (7 (7	3 73 0 17 0 2 8 20 22 5 26 0 14 1 6 3 63 3 96 0 33 1 10 0 99 3 61	3 7 5 8 8 3 6 4 1 2 6 3 0 5 1 4	3 (0 0 0 1 0 0 0 0 0 0 0 0 0 0 0 0 0 0 0) .224) .326) .359) .333) .315) .262) .244 .277) .294 .277) .295) .250) .250) .292) .321) .186	
Creek,D Eiland,D Enders,T Fiore,T #Gooden,D Guthrie,M Harper,T Lidle,C Lopez,A Mecir,J Morris Jr,J Rekar,B Rupe,R	L R L R R R R R R R R R R R R R R	1 3 2 3 0 1 1 1 2 3 1 1 1 2 4 7 4 6 1 13 7 2 0 0 7 10 5 6	4.60 7.24 10.61 8.40 6.63 4.50 4.78 3.19 5.03 4.13 3.08 4.35 4.41 6.92	45 17 9 11 8 34 6 68 31 45 38 16 30 18	0 10 0 0 8 0 5 0 11 24 0 0 27 18	0 0 0 0 0 0 0 1 0 0 4 0 0 2	8 1 4 3 0 7 0 58 5 10 10 3 2 0	0 I 0 0 0 0 0 0 0 0 0 0 0 0 0 0 32 0 0 1 0 0 0 0 0 0 0 0 0	60.2 54.2 9.1 15.0 36.2 32.0 73.1 96.2 185.1 49.2 10.1 173.1 91.0	2 499 2 777 140 211 2 4770 3 330 766 2 114 199 2 355 10 200 0 121 13	33 46 13 16 32 18 17 33 61 95 17 9 92 75 8	31 44 11 14 27 16 17 26 54 85 17 5 85 70	10 8 2 3 14 4 5 9 13 24 2 1 22 19 2	2 4 0 2 3 0 1 3 3 1 1 0 4 9	399 188 599 200 188 155 233 299 700 222 739 311 188 144		3 73 0 17 0 19 22 8 20 22 55 26 0 14 1 6 3 62 3 96 0 33 1 10 0 99 3 6	3 7 5 8 8 3 6 4 1 2 6 3 0 5 1 4	3 (0 (0 (1 (1 (1 (1 (1 (1 (1 (1 (1 (1 (1 (1 (1) .224) .326) .359) .333) .315) .262) .244 .277) .294 .277) .295) .250) .250) .292) .321) .186	
Creek,D Eiland,D Enders,T Fiore,T #Gooden,D Guthrie,M Harper,T Hernandez,R Lidle,C Lopez,A Mecir,J Morris Jr,J Rekar,B Rupe,R Sparks,J	L R L R R R R R R R R R R R R R R R R R	1 3 2 3 0 1 1 1 2 3 1 1 1 2 4 7 4 6 1 13 7 2 0 0 7 10 5 6	4.60 7.24 10.61 8.40 6.63 4.50 4.78 3.19 5.03 4.13 3.08 4.35 4.41 6.92 3.54	45 17 9 11 8 34 6 68 31 45 38 16 30 18 15	0 10 0 0 8 0 5 0 11 24 0 0 27 18 0	0 0 0 0 0 0 0 1 0 0 4 0 0 2	8 1 4 3 0 7 0 58 5 10 10 3 2 0 4	0 I 0 0 0 0 0 0 0 0 0 0 0 0 0 0 0 0 0 0	60.2 54.2 9.1 15.0 36.2 32.0 32.0 73.1 96.2 185.1 49.2 10.1 173.1 91.0 20.1	2 49 2 77 14 0 21 2 47 0 33 0 30 76 2 114 199 2 35 10 200 0 121 13	33 46 13 16 32 18 17 33 61 95 17 9 92 75 8	31 44 11 14 27 16 17 26 54 85 17 5 85 70 8	10 8 2 3 14 4 5 9 13 24 2 1 22 19 2	2 4 0 2 3 0 1 3 3 1 1 0 4 9 2	399 188 59 200 188 155 233 299 700 222 7339 311		3 73 0 17 0 2 8 20 22 5 26 0 14 1 6 3 63 3 96 0 33 1 10 0 99 3 61	3 7 5 8 3 6 4 1 2 6 3 3 0 5 1 4 8	3 (0 (0 (1 (1 (1 (1 (1 (1 (1 (1 (1 (1 (1 (1 (1) .224) .326) .359) .333) .315) .262) .244 .277) .291) .250) .250) .250) .321) .321) .321	
Creek,D Eiland,D Enders,T Fiore,T #Gooden,D Guthrie,M Harper,T Hernandez,R Lidle,C Lopez,A Mecir,J Morris Jr,J Rekar,B Rupe,R Sparks,J Sturtze,T Taylor,B	L R L R R R R R R R R R R R R R R	1 3 2 3 0 1 1 1 2 3 1 1 1 2 4 7 4 6 1 13 7 2 0 0 7 10 5 6 0 1 4 0 1 3	4.60 7.24 10.61 8.40 6.63 4.50 4.78 3.19 5.03 4.13 3.08 4.35 4.41 6.92 3.54 2.56 8.56	45 17 9 11 8 34 6 68 31 45 38 16 30 18 15 19	0 10 0 8 0 5 0 11 24 0 0 27 18 0 5	0 0 0 0 0 0 0 1 0 0 4 0 0 2 0 0 0	8 1 4 3 0 7 0 0 58 5 10 110 3 2 0 4 7 7	0 I 0 0 0 0 0 0 0 0 0 0 0 0 0 0 0 0 0 0	60.2 54.2 9.1 15.0 36.2 32.0 73.1 96.2 185.1 49.2 10.1 173.1 91.0 20.1 52.2	2 49 2 77 14 0 21 2 47 0 33 0 30 76 2 114 199 2 35 10 200 0 121 13 2 47 2 13	33 46 13 16 32 18 17 33 61 95 17 9 92 75 8 16	31 44 11 14 27 16 17 26 54 85 17 5 85 70 8 15 13	10 8 2 3 14 4 5 9 13 24 2 1 22 19 2	2 4 0 2 3 0 1 3 3 1 1 0 4 9 2 1 2	39 18 5 9 20 18 15 23 29 70 22 7 39 31 18 14	33 (1) (1) (1) (1) (1) (1) (1) (1) (1) (1)	33 7.7. 7.7	3 7 5 8 3 6 4 1 2 6 3 0 5 1 4 8 3	3 (0 (0 (0 (0 (0 (0 (0 (0 (0 (0 (0 (0 (0) .224) .326) .359) .333) .315) .262) .244 .277) .291) .250) .250) .321) .186) .236	
Creek,D Eiland,D Einders,T Fiore,T #Gooden,D Guthrie,M Harper,T Hernandez,R Lidle,C Lopez,A Mecir,J Morris Jr,J Rekar,B Rupe,R Sparks,J Sturtze,T Taylor,B TBR	L R L R R R R R R R R R R R R R R R R R	1 3 2 3 0 1 1 1 2 3 1 1 1 2 4 7 4 6 1 13 7 2 0 0 7 10 5 6 0 1 4 0	4.60 7.24 10.61 8.40 6.63 4.50 4.78 3.19 5.03 4.13 3.08 4.35 4.41 6.92 3.54 2.56 8.56 4.58	45 17 9 11 8 34 6 68 31 45 38 16 30 18 15 19 17 23	0 10 0 0 8 0 5 0 11 24 0 0 27 18 0 5 0	0 0 0 0 0 0 0 0 0 0 0 0 0 0 0 0 0 0 0	8 1 4 3 0 7 0 0 558 5 10 110 3 2 0 4 7 7	0 I 0 0 0 0 0 0 0 0 0 0 0 0 1 0 32 0 1 0	60.2 54.2 9.1 15.0 36.2 32.0 73.1 96.2 185.1 49.2 10.1 173.1 91.0 20.1 52.2 137.2	2 49 2 77 14 1 2 17 2 33 3 30 7 6 2 114 1 199 2 35 1 10 2 200 0 121 1 13 2 47 2 160	33 46 13 16 32 18 17 33 61 95 17 9 92 75 8 16 13	31 44 11 14 27 16 17 26 54 85 17 5 85 70 8 15 13	10 8 2 3 14 4 5 9 13 24 2 1 22 19 2 4 2 16	2 4 0 2 3 0 1 3 3 1 1 0 4 9 2 1 2 6	39 18 5 9 20 18 15 23 29 70 22 27 73 39 31 18 14 9		3 73 75 75 75 75 75 75 75 75 75 75 75 75 75	3 7 5 8 3 6 4 1 2 6 6 3 0 5 1 4 8 3 8 3 8 3 8 8 3 8 8 8 8 8 8 8 8 8 8	3 (0 (0 (1 (1 (1 (1 (1 (1 (1 (1 (1 (1 (1 (1 (1) .224) .326) .359) .333) .365) .262) .244 .272) .294 .277 .201 .201 .201 .202 .321 .186 .255 .294	
Creek,D Eiland,D Eiland,D Enders,T Fiore,T #Gooden,D Guthrie,M Harper,T Hernandez,R Lidle,C Lopez,A Mecir,J Morris Jr,J Rekar,B Rupe,R Sparks,J Sturtze,T Taylor,B TBR Wheeler,D	LRLRRLRRRRRRRRRRRRRRRRRRRRRRRRRRRRRRRR	1 3 3 2 3 3 0 1 1 1 1 2 2 3 1 1 1 2 2 4 4 7 7 4 4 6 6 1 1 1 3 3 6 1 0 1 1 1 1 1 1 1 1 1 1 1 1 1 1 1 1 1	4.60 7.24 10.61 8.40 6.63 4.50 4.78 3.19 5.03 4.13 3.08 4.35 4.41 6.92 3.54 2.56 8.56 4.58 5.48	45 17 9 11 8 34 6 68 31 45 38 16 30 18 15 19 17 23 11	0 10 0 0 8 0 5 0 0 11 24 0 0 27 18 0 5 0 23 23 23 23 23 24	0 0 0 0 0 0 0 0 0 0 0 0 0 0 0 0 0 0 0	8 1 4 3 0 7 0 558 5 10 10 3 2 0 4 7 7 0 6	0 I 0 0 0 0 0 0 0 0 0 0 0 0 0 0 0 0 0 0	60.2 54.2 9.1 15.0 36.2 32.0 73.1 96.2 10.1 173.1 91.0 20.1 52.2 137.2 23.0	2 49 2 777 1 14 0 21 2 47 0 33 0 30 0 76 2 114 199 2 35 10 200 0 121 1 47 2 13 2 160 0 29	33 46 13 16 32 18 17 33 61 17 95 92 75 8 16	31 44 11 14 27 16 17 26 54 85 17 5 85 70 8 15 13 70 14	10 8 2 3 14 4 5 9 13 24 2 1 22 19 2 4 2 16 2	2 4 0 2 3 0 1 3 3 1 1 0 4 9 2 1 2 6 6 2	39 18 5 9 20 18 15 23 29 70 22 7 39 31 18 14 9		3 73 73 75 75 75 75 75 75 75 75 75 75 75 75 75	3 7 5 8 3 6 4 1 2 6 6 3 0 5 1 4 8 8 7 8 7 8 7 8 7 8 7 8 7 8 7 8 7 8 7	3 (0 0 0 1 0 0 1 0 1 0 1 0 1 0 1 0 1 0 1) .224) .326) .359) .333) .262) .264 .272) .294 .277) .291) .250) .250) .252) .252) .321) .186) .236) .236) .236) .236) .236	
Creek,D Eiland,D Einders,T Fiore,T Fiore,T #Gooden,D Guthrie,M Harper,T Hernandez,R Lidle,C Lopez,A Mecir,J Morris Jr,J Rekar,B Rupe,R Sparks,J Sturtze,T Taylor,B TBR Wheeler,D White,R	LRLRRLRRRRRRRRRRRRRRRRRRRRRRRRRRRRRRRR	1 3 2 3 3 0 0 1 1 1 1 2 2 3 3 1 1 1 1 2 2 4 4 7 7 4 4 6 6 6 1 1 1 3 7 2 2 0 0 0 7 1 1 0 6 1 0 1 1 3 3 6 6 1 1 1 3 3 6	4.60 7.24 10.61 8.40 6.63 4.50 4.78 3.19 5.03 4.13 3.08 4.35 4.41 6.92 3.54 2.56 8.56 4.58 5.48 3.41	45 17 9 11 8 34 6 68 31 45 38 16 30 18 15 19 17 23 11 44	0 10 0 0 8 0 5 0 0 11 24 0 0 27 18 0 5 0 0 22 0 18 0 0 0 0 0 0 0 0 0 0 0 0 0 0 0 0 0	0 0 0 0 0 0 0 0 0 0 0 0 0 0 0 0 0 0 0	8 1 4 3 0 7 0 558 5 10 10 3 2 0 4 7 7 0 6 8 8 8 9	0	60.2 54.2 9.1 15.0 36.2 32.0 73.1 96.2 185.1 49.2 10.1 173.1 91.0 20.1 52.2 137.2 23.0 71.1	2 49 144 144 121 133 130 130 130 146 199 100 100 100 100 100 100 100	33 46 13 16 32 18 17 33 61 17 95 92 75 8 16 13 76 14	31 44 11 14 27 16 17 26 54 85 17 5 85 70 85 15 13 70 14 27	10 8 2 3 14 4 5 9 13 24 2 1 22 19 2 4 2 16 2 7	2 4 0 2 3 0 1 3 3 1 1 0 4 9 2 1 2 6 6 2 5 5 5	399 188 55 99 200 188 155 233 229 70 222 73 39 31 188 144 99 49 111 26		3 73 3 73 3 73 3 73 3 73 4 73 5 73 6 73 7 7 7 7 7 7 7 7 7 7 7 7 7 7 7 7	3 7 5 8 3 6 4 1 2 6 3 3 0 5 1 4 8 8 7 7 7	3 () () () () () () () () () (0 .224 0 .326 0 .359 0 .362 0 .262 0 .244 1 .277 0 .201 0 .250 0 .250 0 .392 0 .392 0 .392 0 .250 0 .250 0 .250 0 .392 0 .393 0 .393 0 .250 0 .394 0 .250 0 .394 0 .250 0 .395 0 .395 0 .395 0 .395 0 .250 0 .395 0 .395 0 .395 0 .395 0 .395 0 .395 0 .250 0 .395 0 .395	
Creek,D Eiland,D Eiland,D Einders,T Fiore,T #Gooden,D Guthrie,M Harper,T Hernandez,R Lidle,C Lopez,A Mecir,J Morris Jr,J Rekar,B Rupe,R Sparks,J Sturtze,T Taylor,B TBR Wheeler,D Wheeler,D Wilson,P	LR LR R LR R R R R R R R R R R R R R R	1 3 2 3 3 0 0 1 1 1 1 2 2 3 3 1 1 1 1 2 2 4 4 7 7 4 4 6 6 6 1 1 1 3 7 2 2 0 0 0 7 1 1 0 6 1 0 1 1 1 3 3 6 6 1 0 1 1 1 3 3 6 6 1 0 1 1 1 3 3 6 6 1 0 1 1 1 1 3 3 6 6 1 0 1 1 1 1 3 3 6 6 1 0 1 1 1 1 3 3 6 6 1 0 1 1 1 1 3 3 6 6 1 0 1 1 1 1 3 3 6 6 1 0 1 1 1 1 3 3 6 6 1 0 1 1 1 1 1 3 3 6 6 1 0 1 1 1 1 1 3 3 6 6 1 0 1 1 1 1 1 1 1 1 1 1 1 1 1 1 1 1	4.60 7.24 10.61 8.40 6.63 4.78 3.19 5.03 4.13 3.08 4.35 4.41 6.92 3.54 2.56 8.56 4.58 5.48 3.41 3.35	45 17 9 11 8 34 6 68 31 45 38 16 30 18 15 19 17 23 11 44 11	0 10 0 0 8 0 5 0 11 24 0 0 27 18 0 5 0 23 2	0 0 0 0 0 0 0 0 0 1 0 0 0 4 0 0 0 0 0 0	8 1 4 3 0 7 7 0 0 558 5 10 10 3 2 0 4 7 7 0 6 8 8 0 0 6 8 0 0 6 0 6 0 0 6 0 0 6 0 0 0 0	0	60.2 54.2 9.1 15.0 36.2 32.0 73.1 96.2 185.1 49.2 10.1 173.1 91.0 20.1 52.2 13.2 23.0 71.1 51.0	2 49 2 77 144 2 21 2 47 3 33 3 30 7 64 1 99 2 35 10 200 200 201 1 13 1 2 47 2 14 2 15 2 16 2 16 2 16 2 17 3 3 3 3 1 1 1 1 1 1 1 1 1 1 1 1 1 1 1 1	33 46 13 16 32 18 17 33 61 95 17 9 9 9 9 9 9 16 13 75 8 16 13 16 17 9 17 9 17 9 18 18 18 18 18 18 18 18 18 18 18 18 18	31 44 11 14 27 16 17 26 54 85 17 5 85 70 8 8 15 13 70 14 27 19	10 8 2 3 14 4 5 9 13 24 2 1 22 19 2 4 2 16 2 7 1	2 4 0 2 3 0 1 3 3 1 1 0 4 9 2 1 2 6 2 6 2 6 4 7 8 7 8 7 8 7 8 7 8 7 8 7 8 7 8 7 8 7	39 18 55 99 200 18 15 23 29 70 22 7 39 31 18 14 9 49 11 26 16		3 73 3 73 3 73 3 73 3 73 4 73 5 73 6 73 7	3 7 5 8 3 6 4 1 1 2 6 3 3 0 5 1 4 8 8 7 7 7 7 7 7 7	3 () () () () () () () () () (0 .224 0 .359 0 .359 0 .315 0 .262 0 .244 1 .277 0 .294 1 .277 0 .290 0 .255 0 .255 0 .294 0 .255 0 .294	
Creek,D Eiland,D Einders,T Fiore,T Fiore,T Fiore,T Fiore,T Fiore,T Fiore,T Fiore,T Harper,T Hernandez,R Lidle,C Lopez,A Mecir,J Morris Jr,J Rekar,B Rupe,R Sparks,J Sturtze,T Taylor,B TBR Wheeler,D White,R Wilson,P Yan,E	L R L R R R R R R R R R R R R R R R R R	1 3 2 3 3 0 1 1 1 2 2 3 1 1 1 2 2 4 4 7 4 4 7 7 8 1 1 1 1 2 1 1 1 1 2 1 1 1 1 1 1 1 1 1	4.60 7.24 10.61 8.40 6.63 4.50 4.78 3.19 5.03 4.13 3.08 4.35 4.41 2.56 8.56 4.58 5.48 3.41 3.35 6.21	45 17 9 11 8 34 6 68 31 45 38 16 30 18 15 19 17 23 11 44 11 43	0 10 0 0 8 0 5 0 11 24 0 0 27 18 0 0 23 2 0 7 20	0 0 0 0 0 0 0 0 1 0 0 4 0 0 0 0 0 0 0 0	8 1 4 3 0 7 0 58 5 10 10 3 2 0 4 7 7 0 6 8 8 0 8 0 8 0 8 0 8 0 8 0 8 0 8 0 8	0 I 0 0 0 0 0 0 0 0 0 0 0 0 0 0 0 0 0 0	60.2 54.2 9.1 15.0 36.2 32.0 32.0 32.0 173.1 173.1 191.0 173.1 137.2 23.0 137.2 137.	2 49 2 777 144 3 21 2 47 3 33 3 30 3 30 7 164 2 114 199 2 35 10 200 200 201 21 13 21 13 21 13 21 160 22 29 3 57 3 16 2 17 3 18 4 18 5 18 5 18 5 18 5 18 5 18 5 18 5 18 5	33 46 13 16 16 322 18 17 33 36 1 17 9 9 92 75 8 8 16 13 76 14 30 20 98	31 44 11 14 27 16 17 26 54 85 70 8 8 15 13 70 14 27 19 95	10 8 2 3 14 4 5 9 13 24 2 1 1 22 16 2 7 1 1 26	2 4 0 2 3 0 1 3 3 1 1 0 4 9 2 1 2 6 6 2 5 4 1 1 1 2 6 6 1 1 1 2 6 6 1 1 1 1 1 1 1 1	399 188 55 99 200 188 155 233 299 700 222 73 39 311 188 144 99 49 111 266 42		3 77 3 77 3 77 3 77 4 7 5 20 6 7 6 7 7 7 8 7 8 7 8 7 8 7 8 7 8 7 8	3 7 5 8 3 6 4 1 2 6 3 0 5 1 4 8 3 8 7 7 0 0 1	3 () () () () () () () () () (0 .224 0 .359 0 .359 0 .315 0 .262 0 .294 1 .277 0 .201 0 .250 0 .250 0 .250 0 .255 0 .254 0 .255 0 .255 0 .209 0 .201 0 .255 0 .202 0 .255 0 .203 0 .255 0 .204 0 .255 0 .255 0 .209 0 .208 0 .255 0 .209 0 .255 0 .209 0 .255 0 .209 0 .208 0 .255 0 .209 0 .255 0 .209 0 .255 0 .209 0 .209 0 .255 0 .209 0 .255 0 .209 0 .200 0 .255 0 .200 0 .200 0 .255 0 .200 0 .255 0 .200 0 .200 0 .255 0 .200 0 .200 0 .255 0 .200 0 .255 0 .200 0 .200 0 .255 0 .200 0 .200 0 .200 0 .200 0 .255 0 .200 0 .200 0 .200 0 .255 0 .200 0 .200 0 .200 0 .200 0 .200 0 .200 0 .255 0 .200 0 .200	
Creek,D Eiland,D Enders,T Fiore,T #Gooden,D Guthrie,M Harper,T Hernandez,R Lidle,C Lopez,A Mecir,J Morris Jr,J Rekar,B Rupe,R Sparks,J Sturtze,T Taylor,B TBR Wheeler,D White,R Wilson,P Yan,E	L R L R R R R R R R R R R R R R R R R R	1 3 2 3 3 0 0 1 1 1 1 2 2 3 1 1 1 1 2 2 4 4 7 6 4 1 1 1 3 3 7 7 2 7 1 0 0 0 1 1 1 1 1 1 1 1 1 1 1 1 1 1 1	4.60 7.24 10.61 8.40 6.63 3.19 5.03 4.13 5.441 6.92 3.54 4.58 8.56 4.58 8.56 4.58 3.41 4.50 4.58 4.58 4.58 4.58 4.58 4.58 4.58 4.58	45 17 9 11 8 34 6 68 31 45 38 16 16 17 23 11 44 11 43	0 10 0 0 8 0 5 0 11 24 0 0 27 18 0 5 0 27 23 2 2 0 7 20 1	0 0 0 0 0 0 0 0 1 0 0 0 0 0 0 0 0 0 0 0	8 1 4 3 0 7 0 558 5 10 10 3 2 0 4 7 7 0 6 8 8 0 0 8 0 0 0 0 0 0 0 0 0 0 0 0 0	0 I I 0 0 0 0 0 0 0 0 0 0 0 0 0 0 0 0 0	60.2.54.2.2.3.2.0.36.2.2.3.2.0.32.0.32.0.32.0.3	2 49 2 77 144 2 12 2 47 3 30 3 30 3 66 2 114 199 2 35 1 10 2 10 2 10 2 10 2 10 2 10 2 10 2 10	333 466 13 322 188 177 333 661 1955 177 9 92 92 755 8 166 13 320 98 842 842 842	31 444 11 14 27 16 17 26 54 85 17 5 85 70 8 8 15 13 70 14 27 19 95	10 8 2 3 14 4 5 9 13 24 2 1 22 19 2 2 4 2 16 2 7 1 1 26 1 1 1 1 1 1 1 1 1 1 1 1 1 1 1 1	2 4 0 2 3 0 1 3 3 1 1 0 4 9 2 1 2 6 2 5 4 1 1 1 1 1 1 1 1 1 1 1 1 1 1 1 1 1 1	399 188 59 200 188 155 233 299 700 222 77 399 311 188 144 99 111 266 42 42 533) (((((((((((((((((((3 77 7 1 1 1 1 1 1 1 1 1 1 1 1 1 1 1 1 1	3 7 5 8 3 6 4 1 2 6 3 0 5 1 4 8 3 8 7 7 0 0 1 1 1 1 1 1 1 1 1 1 1 1 1 1 1 1	3 () () () () () () () () () (0 .224 0 .326 0 .333 0 .315 0 .262 0 .294 1 .277 0 .294 1 .277 0 .294 1 .277 0 .294 1 .273 1 .270 1 .250 1 .260 1 .250 1 .262 1 .270 2 .250 1 .262 1 .270 2 .250 1 .262 1 .270 2 .250 1 .262 2 .270 2 .250 1 .262 2 .270 2 .250 2 .250	
Creek,D Eiland,D Einders,T Fiore,T #Gooden,D Guthrie,M Harper,T Hernandez,R Lidle,C Lopez,A Mecir,J Morris Jr,J Rekar,B Rupe,R Sparks,J Sturtze,T Taylor,B TBR Wheeler,D White,R Wilson,P Yan,E	L R L R R R R R R R R R R R R R R R R R	1 3 2 3 3 0 1 1 1 2 2 3 1 1 1 2 2 4 4 7 4 4 7 7 8 1 1 1 1 2 1 1 1 1 2 1 1 1 1 1 1 1 1 1	4.60 7.24 10.61 8.40 6.63 4.50 4.78 3.19 5.03 4.13 3.08 4.35 4.41 2.56 8.56 4.58 5.48 3.41 3.35 6.21	45 17 9 11 8 34 6 68 31 45 38 16 16 17 23 11 44 11 43	0 10 0 0 8 0 5 0 11 24 0 0 27 18 0 5 0 27 23 2 2 0 7 20 1	0 0 0 0 0 0 0 0 1 0 0 0 0 0 0 0 0 0 0 0	8 1 4 3 0 7 0 58 5 10 10 3 2 0 4 7 7 0 6 8 8 0 8 0 8 0 8 0 8 0 8 0 8 0 8 0 8	0 I 0 0 0 0 0 0 0 0 0 0 0 0 0 0 0 0 0 0	60.2.54.2.2.3.2.0.36.2.2.3.2.0.32.0.32.0.32.0.3	2 49 2 77 144 2 12 2 47 3 30 3 30 3 66 2 114 199 2 35 1 10 2 10 2 10 2 10 2 10 2 10 2 10 2 10	333 466 133 166 177 177 178 178 178 179 179 179 179 179 179 179 179 179 179	31 44 11 14 27 16 17 26 54 85 70 8 8 15 13 70 14 27 19 95	10 8 2 3 14 4 5 9 13 24 2 1 1 22 16 2 7 1 1 26	2 4 0 2 3 0 1 3 3 1 1 0 4 9 2 1 2 6 6 2 5 4 1 1 1 2 6 6 1 1 1 2 6 6 1 1 1 1 1 1 1 1	399 188 55 99 200 188 155 233 299 700 222 73 39 311 188 144 99 49 111 266 42) (((((((((((((((((((3 77 3 77 3 77 3 77 4 7 5 20 6 7 6 7 7 7 8 7 8 7 8 7 8 7 8 7 8 7 8	3 7 5 8 3 6 4 1 2 6 3 0 5 1 4 8 3 8 7 7 0 0 1 1 1 1 1 1 1 1 1 1 1 1 1 1 1 1	3 () () () () () () () () () (0 .224 0 .326 0 .333 0 .315 0 .262 0 .294 1 .277 0 .294 1 .277 0 .294 1 .277 1 .270 1 .250 1 .250 1 .262 1 .250 1 .250	

No.	Date	H /l	RW/I	Score/ L Opp	Winning Pitcher	Losing Pitcher	Rec	Pos. GA/GB	No.	Date	H/F	RW/L	Score/ Opp	Winning Pitcher	Losing Pitcher	Rec	Pos. GA/GE
I	4-3	R	W	7-0/MIN	Trachsel	Radke	1-0	TI/—	82	7-5	Н	W	4-I/DET	Rekar	Weaver	33-49	
2	4-4	R	Ļ	5-6/MIN	Carrasco	Hernandez		4/1.0	83 84	7-7 7-8	R R	W	8-3/FLA 5-6/FLA	Lopez	Dempster White	34-49 34-50	
3 4	4-5 4-6	R R	L W	7-10/MIN 7-6/MIN	Guardado Mecir	White Carrasco	1-2 2-2	5/1.0 T3/0.5	85	7-0 7-9	R	L	9-10/FLA	Looper Sanchez	Creek	34-51	
5	4-7	Ĥ	Ľ	5-14/CLE	Wright	Guzman	2-3	T3/1.5	86	7-13	H	w	6-4/MTL	Mecir	Lira	35-51	
6	4-8	Н	Ĺ	4-6/CLE	Burba	Trachsel	2-4	4/2.5	87	7-14	Н	W	8-5/MTL	Lopez	Armas	36-51	5/11.0
7	4-9	Н	L	4-17/CLE	Colon	Rupe	2-5	5/3.5	88	7-15	Н	L	I-4/MTL	Hermanson	Trachsel	36-52	
8	4-11	Н	Ļ	6-13/CWS	Parque	Yan	2-6	5/4.0	89 90	7-16	Н	L W	4-6/ATL	Kamienicki	Mecir	36-53	
9 0	4-12 4-13	Н	L W	1-7/CWS 6-5/CWS(12)	Baldwin Mecir	Wheeler Sturtze	2-7 3-7	5/3.5 5/3.0	90	7-17 7-18	H	L	8-6/ATL 2-8/ATL	Rupe Maddux	Mulholland Rekar	37-53 37-54	
ĭ	4-14	R	Ľ	5-10/DET	Nitkowski	Rupe	3-8	5/4.0	92	7-19	R	Ĺ	2-5/TOR	Escobar	Lopez	37-55	
2	4-15	R	W	7-0/DET	Gooden	Weaver	4-8	5/4.0	93	7-20	R	L	5-6/TOR	Quantrill	White	37-56	5/13.5
3	4-16	R	W	7-6/DET	Hernandez	Jones	5-8	4/4.0	94	7-21	R	L	I-II/NYY	Gooden	Yan	37-57	
4	4-19	R	Ļ	2-3/BAL	Trombley	Mecir	5-9	5/6.0	95 96	7-22 7-23	R R	W	12-4/NYY	Rupe	Cone Rekar	38-57 38-58	
5 6	4-20 4-21	R H	L	4-8/BAL 6-9-ANA	Rapp Petkovsek	Rupe Hernandez	5-10	5/6.5 5/6.5	97	7-23	R	W	I-5/NYY 4-2/DET	Neagle Lopez	Nomo	39-58	
7	4-22	н	w	11-9-ANA(10)		Mercker	6-11	5/5.5	98	7-25	R	Ĺ	4-6/DET	Blair	Trachsel	39-59	
8	4-23	H	W	I-0/ANA	Eiland	Dickson	7-11	5/5.5	99	7-26	R	W	6-2/DET	Yan	Weaver	40-59	
9	4-25	R	L	6-7/KC	Reichert	Lopez	7-12	5/5.0	100	7-27	R	W	8-5/KC	Rupe	Durbin	41-59	
0	4-26	R	L	6-7/KC	Bottalico	Lopez	7-13	5/6.0	101	7-28	R	W	10-3/KC	Rekar	Stein	42-59	
2	4-27 4-28	R R	W	7-3/ANA 11-2/ANA	Gooden Yan	Ortiz	8-13 9-13	5/5.5	102	7-29 7-30	R R	W	2-I/KC 7-6/KC (10)	Lopez Sturtze	Suzuki Spradlin	43-59 44-59	
3	4-29	R	L	6-7/ANA(13)	Levine	Dickson Sparks	9-14	5/5.5 5/5.5	103	8-I	Ĥ	W	6-5/CLE	Creek	Wickman	45-59	
4	4-30	R	ī	2-5/ANA	Bottenfield	Trachsel	9-15	5/6.5	105	8-2	Н	L	3-5/CLE	Karsay	Creek	45-60	
5	5-2	Н	L	I-8/TEX	Helling	Rupe	9-16	5/8.0	106	8-3	Н	L	I-5/CLE	Bere '	Lopez	45-61	
6	5-3	Н	L	I-5/TEX	Clark	Gooden	9-17	5/9.0	107	8-4	Н	L	9-10/BAL(15)	Johnson	Yan	45-62	
7	5-4	H	W	8-7/TEX(11)	Lopez	Zimmerman		5/8.5	108	8-5 8-6	Н	W	5-4/BAL(10)	Hernandez	Trombley	46-62	
8 9	5-5 5-6	R R	L W	3-5/BOS I-0/BOS	R. Martinez Trachsel	Eiland P. Martinez	10-18 11-18	5/9.5 5/9.5	110	8-7	H	L	7-4/BAL 2-4/MIN	Rupe Redman	Mussina Rekar	47-62 47-63	
ó	5-7	R	Ľ	7-9-BOS	Fassero		11-19	5/9.5	111	8-8	Н	w	5-0/MIN	Lopez	Radke	48-63	
i	5-8	R	Ĺ	3-6/NYY	Pettitte		11-20	5/10.5	112	8-9	Н	W	5-4/MIN(10)	Taylor	Hawkins		5/13.0
2	5-9	R	L	3-4/NYY(10)	Nelson	White	11-21	5/11.5	113	8-10	Н	W	10-4/MIN	Sturtze	Mays		T4/13.5
3	5-11	R	W	I-0/NYY	Trachsel		12-21	5/10.5	114	8-11	Н	Ļ	5-6/CWS	Buerhle	Wilson		T4/13.5
4 5	5-12 5-13	Н	W	4-3/TOR 4-8/TOR	White Escobar	Carpenter Lidle	13-21 13.22	5/9.5 5/9.5	115	8-12 8-13	H	L W	4-5/CWS (10) 5-3/CWS	Buerhle Lopez	Hernandez Howry	50-65 51-65	
5 6	5-13	Н	È	2-3/TOR	Wells	Lopez	13-23	5/10.0	117	8-14	R	Ľ	3-7/BOS	Lowe	Taylor	51-66	
7	5-15	R	Ĺ	5-6/TEX	Oliver	White	13-24	5/11.0	118	8-15	R	w	3-1/BOS	Sturtze	Fassero		T4/14.5
8	5-16	R	L	7-9-TEX	Zimmerman	Lopez	13-25	5/11.0	119	8-16	R	L	3-4/BOS	Arrojo	Wilson		T4/14.5
9	5-17	R	L	6-11/TEX	Crabtree	Rekar	13-26	5/12.5	120	8-18	R	L	2-5/CWS	Garland	Rekar		5/15.0
10	5-19	R	L	6-7/SEA	Mesa	Taylor	13-27	5/13.0	121	8-19	R R	L W	0-7/CWS	Sirotka	Lopez	52-69	
H 2	5-20 5-21	R R	W L	4-3/SEA 4-8/SEA	Yan Sele	Ramsey Trachsel	14-27 14-28	5/12.0 5/12.0	122 123	8-20 8-21	R	W	12-11/CWS 11-4/CWS	Yan Sturtze	Foulke Parque		5/15.0
	5-23	H	w	6-4/OAK	Rekar	Olivares	15-28	5/11.0	124	8-22	R	w	3-2/MIN	Rupe	Romero		T4/14.0
4	5-24	Н	Ĺ	2-9-OAK	Appier	Gooden	15-29	5/12.0	125	8-23	R	L	2-8/MIN	Redman	Rekar		T4/15.0
5	5-25	Н	L	3-6/OAK	Heredia	Yan	15-30	5/12.0	126	8-25	R	L	3-4/BAL	Ryan	Taylor	55-71	
6	5-26	Н	L	4-11/SEA	Sele	Trachsel	15-31	5/13.0		8-26 (I)		W	4-I/BAL	Eiland	Ponson	56-71	
7 8	5-27 5-28	Н	L W	3-6/SEA 14-4/SEA	Tomko Mecir	Rekar Mesa	15-32 16-32	5/13.0 5/13.0	128	8-26 (2) 8-27	R R	L	0-2/BAL 2-3/BAL	Groom Spurgeon	Lidle Rupe	56-72 56-73	
9	5-29	Н	L	1-5/BAL	Rapp	Trachsel	16-32	5/13.5	130	8-28	Ĥ	w	5-2/BOS	Rekar	Pichardo	57-73	
ó	5-30	н	ī	7-8/BAL	Ponson	Yan	16-34	5/14.5	131	8-29	Н	L	0-8/BOS	Martinez	Eiland	57-74	
1	5-31	Н	W	4-3/BAL	Mecir	Groom	17-34	5/13.5	132	8-30	Н	W	3-1/BOS	Lopez	Fassero	58-74	
2	6-1	Н	W	2-1/BAL	Rekar	Erickson	18-34	5/12.5	133	8-31	Н	W	2-1/KC	Fiore	Suppan	59-74	
3	6-2	R	Ļ	3-5/NYM	Rusch	White	18-35	5/12.5	134	9-1 9-2	H	L	5-9-KC 5-7/KC	Meadows	Rupe	59-75 59-76	
4 5	6-3 6-4	R R	L W	0-1/NYM 15-5/NYM	Leiter Yan	Trachsel B.lones	18-36 19-36	5/12.5 5/12.5	136	9-3	Н	Ĺ	2-8/KC	Santiago Stein	Henandez Eiland	59-77	
6	6-5	R	w	5-3/PHI (12)	Guthrie		20-36	5/11.5	137	9-4	R	Ĺ	I-5/CLE	Burba	Lopez	59-78	
7	6-6	R	W	5-3/PHI (10)	Hernandez		21-36	5/11.5	138	9-5	R	L	4-7/CLE	Bere	Fiore	59-79	
В	6-7	R	L	4-5/PHI	Brock		21-37	5/12.5	139	9-6	R	L	2-6/CLE	Finley	Harper	59-80	
9	6-9	Н	W	6-4/FLA	Trachsel		22-37	5/11.5	140 141	9-7 9-8	R R	W	4-3/CLE 4-0/OAK	Rekar Lidle	Karsay	60-80 61-80	
0 I	6-10 6-11	Н	L W	1-5/FLA 7-6/FLA	Cornelius Mecir		22-38 23-38	5/12.5 5/12.0	142	7-0 9-9	R	Ľ	0-10/OAK	Hudson	Heredia Lopez	61-81	5/21.5
2	6-13	Н	Ľ	3-5/ANA	Etherton		23-36	5/12.0	143	9-10	R	Ĺ	0-11/OAK	Zito	Wilson	61-82	
3	6-14	Н	w	3-2/ANA	Lopez		24-39	5/12.0	144	9-11	R	L	I-5/OAK	Appier	Creek	61-83	
4	6-15	Н	W	2-I/ANA	Trachsel		25-39	5/11.0	145	9-12	R	L	2-5/ANA	Belcher	Rekar	61-84	
5	6-16	Н	W	9-2/TEX	Yan		26-39	5/10.5	146	9-13	R	L	4-8/ANA	Ortiz	Lidle	61-85	
6 7	6-17 6-18	Н	L W	0-5/TEX	Perisho White		26-40 27-40	5/10.5 5/9.5	147 148	9-15 9-16	H	L	3-17/OAK 2-5/OAK	Zito Hudson	Lopez Wilson	61-86 61-87	
	6-19	R	W	6-1/TEX 10-3/SEA	Lopez		28-40	5/9.0	149	9-18	Н	Ĺ	3-4/SEA	Paniagua	Hernande		
		R	ï	3-4/SEA	Abbott			5/10.0		9-19		Ĺ	2-5/SEA	Halama	Harper		5/24.5
0	6-21	R	L	5-8/SEA	Sele	Yan	28-42	5/10.0	151	9-20	Н	L	4-5/SEA	Sele	Lopez	61-90	5/24.
		R	W	7-4/TEX	Lidle			5/9.5		9-22		W	3-2/TOR	Lidle	Frascatore		5/23.0
		R		9-7/TEX	White	Crabtree		T4/9.5		9-23 9-24		L W	6-7/TOR	Koch	Enders Tracked		5/24.
	6-25 6-27	R H	L W	5-9-TEX II-I/TOR	Rogers Trachsel			T4/10.5 T4/9.5		9-2 4 9-25		W	6-0/TOR 5-1/TOR	Harper Wilson	Trachsel Loaiza		5/24. 5/23.
		Н	L	2-5/TOR	Wells			5/10.5		9-26		W	2-1/NYY	Hernandez			5/22
		н	Ĺ	3-12/TOR	Castillo			5/11.5		9-27		w	II-I/NYY	Lidle	Neagle		5/21.0
		Н	w	6-4/NYY	Mecir			5/10.5	158	9-28	Н	W	II-3/NYY	Rekar	Clemens	67-91	5/20.0
7		Н	L	I-6/NYY	Hernandez			5/10.5	159			W	8-6/BOS	Yan	Carrasco		5/19.0
8	7-I																
8	7-2	H	L	2-5/NYY 4-5/DET (10)	Clemens	Trachsel Hernandez			160	9-30 10-1		L W	2-4/BOS 3-2 /BOS (10)	Cormier	Hernande		

 The Devil Rays suffered the most injuries in the major leagues in 1999. The Rays put 18 different players on the disabled list (22 total moves to the DL) after Opening Day. That number doesn't include INF Aaron Ledesma who dislocated his left thumb in the final spring training game and was out until May 12, or Randy Winn who was out from Sept 5 to Oct 2 with a sprained right ankle.

•	All told, the 22 in-season moves accounted
	for 863 days on the DL. Fifteen of the Rays'

1999A	L Ea	stS	tanc	ling
	W	L	Pct.	GB
New York	198	64	.605	
Boston	94	68	.580	4.0
Toronto	84	78	.519	14.0
Baltimore	78	84	.481	20.0
Tampa Bay	69	93	.426	29.0

25-man Opening Day roster spent time on the disabled list including 8 of the 11 pitchers and four of the five pitchers in the club's season-opening rotation. Of the 13 pitchers who started a game for the Rays in 1999, eight spent time on the DL.

 On May 22, the Rays were 22-20, 2nd best record ever by a 2nd year expansion team, but an injury ridden, 16-day span, May 12-28, left the Rays reeling.

PLAYER	AVG	G	AB	R	Н	ТВ	2B	3B	HR	RBI	SH	SF	HP	BB	IBE	SC	SB	CS	DF	, E
Boggs,W	.301	90	292	40	88	110	14		2	29	0	4	0	38	2	23	1	0	14	
Butler,R	.150	7	20	2	3	4	- ï	Ó	0	0	Ö	Ó	Ö	2	0	4	Ó	Ö	0	
Cairo,M	.130	120	465	61	137	171	15	5	3	36	7	5	7	24	0	46	22	7	13	9
Canseco,	279	113	430	75	120	242	18	١	34	95	ó	7	7	58	3	135	3	ó	14	ó
	.198	28	81	8	16	29	4	0	3	5	0	0	′	7	0	21	0	0	5	0
Clyburn,D Cox.S	.176	20 6	19	0	4	5	7	0	0	0	0	0	0	0	0	21	0	0	2	0
Difelice,M	.307	51	179	21	55	84	- ii	0		27	0	Ī	3	8	0	23	0	0	I	5
						185	11	0	6	71	•		•				0			
Flaherty,J	.278	117	446	53	124			-	14		ļ	10	6	19	0	64		2	14	6
Graffanino,T	.315	39	130	20	41	64	9	4	2	19	2	0	1	9	0	22	3	2	ĺ	5
Guillen,J	.244	47	168	24	41	57	10	0	2	13	0	I	7	10	ı	36	0	0	9	3
Lamb,D	.226	55	124	18	28	38	.5	ļ	I	13	0	0	0	10	0	18	0	!	.4	9
Ledesma,A	.265	93	294	32	78	93	15	0	0	30	ı	0	3	14	- 1	35	1	1	14	10
Lowery,T	.259	66	185	25	48	71	15	I	2	17	0	I	- [19	0	53	0	2	- 1	3
Martinez,D	.284	143	514	79	146	199	25	5	6	66	10	5	5	60	3	76	13	6	6	4
McCracken,Q	.250	40	148	20	37	48	6	ļ.	- 1	18	- !	Ţ	- 1	14	0	23	6	5	7	
McGriff,F	.310	144	529	75	164	292	30	ı	32	104	0	4	- 1	86	11	107	- 1	0	12	13
Perry,H	.254	66	209	29	53	83	10	ı	6	32	0	4	10	16	I	42	0	0	13	5
Smith,B	.181	68	199	18	36	51	4	- 1	3	19	2	-	- 1	16	0	64	4	4	8	- 11
Sorrento,P	.235	99	294	40	69	118	14	- 1	Ш	42	0	-	4	49	- 1	101	- 1	- 1	4	5
Stocker,K	.299	79	254	39	76	94	- 11	2	- 1	27	4	0	4	24	0	41	9	7	4	16
Trammell,B	.290	82	283	49	82	143	19	0	14	39	0	- 1	- 1	43	- 1	37	0	2	7	- 1
Winn,R	.267	79	303	44	81	111	16	4	2	24	- 1	2	- 1	17	0	63	9	9	3	- 1
TAMPA BAY	.274	162	5586	772	1531	2296	272	29	145	728	30	48	64	544	24	1042	73	49	157	135
OPPONENTS			5610		1606	2508	324		172	860	42	53	79	695	25	1055		69	166	
PITCHER	R/L	w	L	ERA	G	GS	CG	GF S	но	sv	IP	н	l	R	ER	HR	НВ	ВВ	IBB S	SO WP
Aldred,S	L	3	2	5.18	37	0	0	9	0	0	24.1	26	5	15	14	Т	2	14	0	22 I
Aldred,S Alvarez,VV	L	3	2	5.18 4.22	37 28	0 28	0	9	0	0	24.1 160.0	159	5	15 92	14 75	1 22	2	14 79	0	22 I 28 3
Aldred,S Alvarez,W Arrojo,R	L L R	3	2 9 12	5.18 4.22 5.18	37 28 24	0 28 24	0 1 2	9 0 0	0 0 0	0 0	24.1 160.0 140.2	159 162	5) (15 92 84	14 75 81	1 22 23	2 6 14	14 79 60	0 1 1 2 1	22 I 28 3 07 2
Aldred,S Alvarez,W Arrojo,R Callaway,M	L L R	3 9 7 1	2 9 12 2	5.18 4.22 5.18 7.45	37 28 24 5	0 28 24 4	0 1 2 0	9 0 0	0 0 0	0 0 0 0	24.1 160.0 140.2 19.1	159 162 30	2	15 92 84 20	14 75 81 16	1 22 23 2	2	14 79 60 14	0 2	22 I 28 3 07 2 II I
Aldred,S Alvarez,W Arrojo,R Callaway,M Charlton,N	L R R	3 9 7 1 2	2 9 12 2 3	5.18 4.22 5.18 7.45 4.44	37 28 24 5 42	0 28 24 4 0	0 1 2 0 0	9 0 0 0 9	0 0 0 0	0 0 0 0	24.1 160.0 140.2 19.1 50.2	26 159 162 30 49	<u>)</u>	15 92 84 20 29	14 75 81 16 25	1 22 23 2 4	2 6 14 0	14 79 60 14 36	0 2	22 1 28 3 07 2 11 1 45 4
Aldred,S Alvarez,W Arrojo,R Callaway,M Charlton,N Duvall,M	L R R L	3 9 7 1 2	2 9 12 2 3 1	5.18 4.22 5.18 7.45 4.44 4.05	37 28 24 5 42 40	0 28 24 4 0 0	0 1 2 0 0	9 0 0 0 9 7	0 0 0 0 0	0 0 0 0 0	24.1 160.0 140.2 19.1 50.2 40.0	26 159 162 30 49	5 2 1 3 3 5	15 92 84 20 29	14 75 81 16 25 18	1 22 23 2 4 5	2 6 14 0 1	14 79 60 14 36 27	0 1 1 2 1 1 0	22 28 3 07 2 11 45 4 18 4
Aldred,S Alvarez,W Arrojo,R Callaway,M Charlton,N Duvall,M Eiland,D	L R R L L	3 9 7 1 2	2 9 12 2 3 1 8	5.18 4.22 5.18 7.45 4.44 4.05 5.60	37 28 24 5 42 40 21	0 28 24 4 0 0 15	0 1 2 0 0 0	9 0 0 0 9 7	0 0 0 0 0	0 0 0 0 0	24.1 160.0 140.2 19.1 50.2 40.0 80.1	26 159 162 30 49 46	5 9 10 10 10 10 10 10 10 10 10 10 10 10 10	15 92 84 20 29 21	14 75 81 16 25 18	1 22 23 2 4 5	2 6 14 0	14 79 60 14 36 27 27	0 1 1 2 1 1 0 1	22 1 28 3 07 2 11 1 45 4 18 4 53 2
Aldred,S Alvarez,W Arrojo,R Callaway,M Charlton,N Duvall,M Eiland,D Gaillard,E	L R R L L R	3 9 7 1 2 1 4	2 9 12 2 3 1 8	5.18 4.22 5.18 7.45 4.44 4.05 5.60 2.08	37 28 24 5 42 40 21 8	0 28 24 4 0 0 15	0 1 2 0 0 0 0	9 0 0 0 9 7 0 1	0 0 0 0 0 0	0 0 0 0 0 0	24.1 160.0 140.2 19.1 50.2 40.0 80.1 8.2	26 159 162 30 49 49	5	15 92 84 20 29 21 59	14 75 81 16 25 18 50 2	1 22 23 2 4 5 8 1	2 6 14 0 1	14 79 60 14 36 27 27 4	0 1 1 2 1 0 1 0	22 1 28 3 07 2 11 1 45 4 18 4 53 2 7 0
Aldred,S Alvarez,W Arrojo,R Callaway,M Chartton,N Duvall,M Eiland,D Gaillard,E Hernandez,R	L R R L L R R	3 9 7 1 2	2 9 12 2 3 1 8 0 3	5.18 4.22 5.18 7.45 4.44 4.05 5.60 2.08 3.07	37 28 24 5 42 40 21 8 72	0 28 24 4 0 0 15	0 1 2 0 0 0 0 0	9 0 0 0 9 7 0 1	0 0 0 0 0 0 0	0 0 0 0 0 0 0 0 0 43	24.1 160.0 140.2 19.1 50.2 40.0 80.1 8.2 73.1	26 159 162 30 49 46 98	5 2 1 3 1 3	15 92 84 20 29 21 59 9	14 75 81 16 25 18 50 2	1 22 23 2 4 5 8 1	2 6 14 0 1 2 3 1	14 79 60 14 36 27 27 4 33	0 1 1 2 1 0 1 0 1	22 1 28 3 07 2 11 1 45 4 18 4 53 2 7 0 69 3
Aldred,S Alvarez,W Arrojo,R Callaway,M Charlton,N Duvall,M Eiland,D Gaillard,E Hernandez,R Lidle,C	L R R L L R R R R	3 9 7 1 2 1 4 1 2	2 9 12 2 3 1 8 0 3	5.18 4.22 5.18 7.45 4.44 4.05 5.60 2.08 3.07 7.20	37 28 24 5 42 40 21 8 72 5	0 28 24 4 0 0 15 0	0 1 2 0 0 0 0 0 0	9 0 0 0 9 7 0 1 66	0 0 0 0 0 0 0	0 0 0 0 0 0 0 0 0 43	24.1 160.0 140.2 19.1 50.2 40.0 80.1 8.2 73.1 5.0	26 159 162 30 49 46 98 12 68	3	15 92 84 20 29 21 59 9	14 75 81 16 25 18 50 2 25 4	1 22 23 2 4 5 8 1 1	2 6 14 0 1	14 79 60 14 36 27 27 4 33 2	0 1 1 2 1 0 1 0 1	22 1 28 3 07 2 11 1 45 4 18 4 53 2 7 0 69 3 4 0
Aldred,S Alvarez,W Arrojo,R Callaway,M Charlton,N Duvall,M Eiland,D Gaillard,E Hemandez,R Lidle,C Lopez,A	L R R L L R R R R R R	3 9 7 1 2 1 4 1 2	2 9 12 2 3 1 8 0 3 0 2	5.18 4.22 5.18 7.45 4.44 4.05 5.60 2.08 3.07 7.20 4.64	37 28 24 5 42 40 21 8 72 5	0 28 24 4 0 0 15 0 0	0 1 2 0 0 0 0 0 0 0	9 0 0 0 9 7 0 1 66 1	0 0 0 0 0 0 0 0	0 0 0 0 0 0 0 0 0 43 0	24.1 160.0 140.2 19.1 50.2 40.0 80.1 8.2 73.1 5.0 64.0	26 159 162 30 49 46 98 12 68		15 92 84 20 29 21 59 9 27 4	14 75 81 16 25 18 50 2 25 4 33	1 22 23 2 4 5 8 1 1 0 8	2 6 14 0 1 2 3 1	14 79 60 14 36 27 27 4 33 2 24	0 1 2 1 0 1 0 1 0 1 0 2	22
Aldred,S Alvarez,W Arrojo,R Callaway,M Charlton,N Duvall,M Eiland,D Gaillard,E Hernandez,R Lidle,C Lopez,A Mecir,J	L R R L L R R R R	3 9 7 1 2 1 4 1 2 1 3 0	2 9 12 2 3 1 8 0 3 0 2	5.18 4.22 5.18 7.45 4.44 4.05 5.60 2.08 3.07 7.20 4.64 2.61	37 28 24 5 42 40 21 8 72 5 51	0 28 24 4 0 0 0 15 0 0	0 1 2 0 0 0 0 0 0 0	9 0 0 0 9 7 0 1 66 1 14 3	0 0 0 0 0 0 0 0 0	0 0 0 0 0 0 0 0 0 43 0	24.1 160.0 140.2 19.1 50.2 40.0 80.1 8.2 73.1 5.0 64.0 20.2	26 152 162 30 49 46 98 12 68 8		15 92 84 20 29 21 59 9 27 4 40 7	14 75 81 16 25 18 50 2 25 4 33 6	1 22 23 2 4 5 8 1 1 0 8	2 6 14 0 1 2 3 1	14 79 60 14 36 27 27 4 33 2 24 14	0 1 1 2 1 1 0 1 0 1 0 1	22
Aldred.S Alvarez,W Arrojo.R Callaway,M Charlton,N Duvall,M Eiland,D Gaillard,E Hernandez,R Lidle,C Lopez,A Medir,J Medir,J	L L R R R R R R R L	3 9 7 1 2 1 4 1 2 1 3 0	2 9 12 2 3 1 8 0 3 0 2 1	5.18 4.22 5.18 7.45 4.44 4.05 5.60 2.08 3.07 7.20 4.64 2.61 5.79	37 28 24 5 42 40 21 8 72 5 51 17	0 28 24 4 0 0 15 0 0 1 0	0 1 2 0 0 0 0 0 0 0 0	9 0 0 0 9 7 0 1 66 1 14 3 3	0 0 0 0 0 0 0 0 0	0 0 0 0 0 0 0 0 0 43 0 1	24.1 160.0 140.2 19.1 50.2 40.0 80.1 8.2 73.1 5.0 64.0 20.2 4.2	26 153 162 30 49 44 98 12 68 15		15 92 84 20 29 21 59 9 27 4 40 7	14 75 81 16 25 18 50 2 25 4 33 6 3	1 22 23 2 4 5 8 1 1 0 8 0	2 6 14 0 1 2 3 1	14 79 60 14 36 27 27 4 33 2 24 14 2	0 1 1 2 1 1 0 1 0 1 0 1 0 2	22
Aldred,S Akarez,W Arrojo,R Callaway,M Charlton,N DurallIM Eiland,D Gaillard,E Hermandez,R Lidle,C Lopez,A Mecirj Norris Jr.J Newman,A	L L R R L L R R R R R L L	3 9 7 1 2 1 4 1 2 1 3 0 0 2	2 9 12 2 3 1 8 0 3 0 2 1 0 2	5.18 4.22 5.18 7.45 4.44 4.05 5.60 2.08 3.07 7.20 4.64 2.61 5.79 6.89	37 28 24 5 42 40 21 8 72 5 51 17 5	0 28 24 4 0 0 15 0 0 1 0 0	0 1 2 0 0 0 0 0 0 0 0 0	9 0 0 0 9 7 0 1 66 1 14 3 3 5	0 0 0 0 0 0 0 0 0 0	0 0 0 0 0 0 0 0 0 43 0 1	24.1 160.0 140.2 19.1 50.2 40.0 80.1 8.2 73.1 5.0 64.0 20.2 4.2 15.2	26 155 162 30 45 46 98 12 66 15		15 92 84 20 29 21 59 9 27 4 40 7 3	14 75 81 16 25 18 50 2 25 4 33 6 3 12	1 22 23 2 4 5 8 1 1 0 8 0 1 2	2 6 14 0 1 2 3 1 4 0 1	14 79 60 14 36 27 27 4 33 2 24 14 2 9	0 1 1 2 1 1 0 1 1 0 1 0 2 0 0 0	22
Aldred.S Alvarez,W Arrojo,R Callaway,M Charlton,N Duvall,M Eiland,D Gaillard,E Hernandez,R Lidle,C Lopez,A Mecir,J Morris Jr,J Newman,A Relar,B	L L R R L L R R R R R L L R	3 9 7 1 2 1 4 1 2 1 3 0 0 2 6	2 9 12 2 3 1 8 0 3 0 2 1 0 2 6	5.18 4.22 5.18 7.45 4.44 4.05 5.60 2.08 3.07 7.20 4.64 2.61 5.79 6.89 5.80	37 28 24 5 42 40 21 8 72 5 51 17 5 18 27	0 28 24 4 0 0 15 0 0 1 0 0	0 1 2 0 0 0 0 0 0 0 0 0 0	9 0 0 0 9 7 0 1 66 1 14 3 3 5 2	0 0 0 0 0 0 0 0 0 0 0 0	0 0 0 0 0 0 0 0 0 0 43 0 1 0 0	24.1 160.0 140.2 19.1 50.2 40.0 80.1 8.2 73.1 5.0 64.0 20.2 4.2 15.2 94.2	26 155 162 30 49 46 98 12 68 15 15 12		15 92 84 20 29 21 59 9 27 4 40 7 3 12	14 75 81 16 25 18 50 2 25 4 33 6 3 12 61	1 22 23 2 4 5 8 1 1 0 8 0 1 2	2 6 14 0 1 2 3 1 4 0 1	14 79 60 14 36 27 27 4 33 2 2 24 14 2 9 41	0 1 1 2 1 1 0 1 1 0 1 0 2 0 0 0 0	22 I 28 3 07 2 11 1 45 4 18 4 53 7 0 69 3 4 0 37 3 15 0 3 0 20 2 55 4
Aldred,S Alvarez,W Amojo,R Calavvay,M Charlton,N Duvall,M Elland,D Gaillard,E Heidle,C Lopez,A Mecirj Morris Jr,J Newman,A Rekar,B Rupe,R	L L R R L L R R R R L L R R	3 9 7 1 2 1 4 1 2 1 3 0 0 2	2 9 12 2 3 1 8 0 3 0 2 1 0 2 6 9	5.18 4.22 5.18 7.45 4.44 4.05 5.60 2.08 3.07 7.20 4.64 2.61 5.79 6.89 5.80 4.55	37 28 24 5 42 40 21 8 72 5 51 17 5 18 27 24	0 28 24 4 0 0 15 0 0 1 0 0 0	0 1 2 0 0 0 0 0 0 0 0 0 0 0	9 0 0 0 9 7 0 1 66 1 14 3 3 5 2 0	0 0 0 0 0 0 0 0 0 0 0 0 0 0 0 0 0 0 0	0 0 0 0 0 0 0 0 0 0 0 0 0 0 0 0 0 0 0	24.1 160.0 140.2 19.1 50.2 40.0 80.1 8.2 73.1 5.0 64.0 20.2 4.2 15.2 94.2 142.1	26 159 162 30 49 46 98 12 68 15 5 22 121 136	33 33 33 33 33 33 33 33 33 33 33 33 33	15 92 84 20 29 21 59 9 27 4 40 7 3 12 68 81	14 75 81 16 25 18 50 2 25 4 33 6 3 12 61 72	1 22 23 2 4 5 8 1 1 0 8 0 1 2 14 17	2 6 14 0 1 2 3 1 4 0 1 1 1 1 1 1 1 1 1 1 1 1 1 1 1 1 1	14 79 60 14 36 27 27 4 33 2 24 14 2 9 41 57	0	22 I 28 3 07 2 11 I 45 4 18 4 53 7 0 69 3 4 0 37 3 15 0 3 0 20 2 555 4 97 4
Aldred,S Aharez,W Arrojo,R Callaway,M Charlton,N DuvalliM Eiland,D Gaillard,E Hermandez,R Lidle,C Lopez,A Mecirj Newman,A Rekar,B Reyer, Santana,J	L L R R L L R R R R R L L R R R	3 9 7 1 2 1 4 1 2 1 3 0 0 2 6 8 1	2 9 12 2 3 1 8 0 3 0 2 1 0 2 6 9 4	5.18 4.22 5.18 7.45 4.44 4.05 5.60 2.08 3.07 7.20 4.64 2.61 5.79 6.89 5.80 4.55 7.32	37 28 24 5 42 40 21 8 72 5 51 17 5 18 27 24 22	0 28 24 4 0 0 0 15 0 0 0 0 0 0 12 24 5	0 1 2 0 0 0 0 0 0 0 0 0 0 0 0 0 0 0	9 0 0 0 9 7 0 1 66 1 14 3 3 5 2 0 7	0 0 0 0 0 0 0 0 0 0 0 0 0 0 0 0 0 0 0	0 0 0 0 0 0 0 0 0 0 0 0 0 0 0 0 0 0 0	24.1 160.0 140.2 19.1 50.2 40.0 80.1 8.2 73.1 5.0 64.0 20.2 4.2 15.2 94.2 142.1 55.1	26 155 162 30 45 46 98 12 68 8 8 15 12 12 13 66	33	15 992 84 20 29 21 59 9 27 4 440 7 3 3 12 68 88 81	14 75 81 16 25 18 50 2 25 4 33 6 3 12 61 72 45	1 22 23 2 4 5 8 1 0 8 0 1 2 14 17	2 6 14 0 1 2 3 1 4 0 1 1 1 1 1 5 1 1 7	14 79 60 14 36 27 27 4 33 2 24 14 2 9 41 57 32	0	22 I 28 3 07 2 11 I 45 4 18 4 53 2 7 0 69 3 4 0 37 3 15 0 3 0 20 2 55 4 97 4 34 0
Aldred,S Alvarez,W Arrojo,R Callavay,M Charlton,N Duvall,M Eland,D Galllard,E Hernandez,R Lidle,C Lopez,A Mecirj Morris, Jr,J Newman,A Relar,B Rupe,R Saunders, T	L L R R L L R R R R R L L R R R L	3 9 7 1 2 1 4 1 2 1 3 0 0 2 6 8 1 3	2 9 12 2 3 1 8 0 3 0 2 1 0 2 6 9 4 3	5.18 4.22 5.18 7.45 4.44 4.05 5.60 2.08 3.07 7.20 4.64 2.61 5.79 6.89 5.80 4.55 7.32 6.43	37 28 24 5 42 40 21 8 72 5 5 117 5 18 27 24 22 9	0 28 24 4 0 0 0 15 0 0 0 0 0 0 12 24 5 9	0 1 2 0 0 0 0 0 0 0 0 0 0 0 0 0 0 0 0	9 0 0 0 9 7 0 1 66 1 14 3 3 5 2 0 7	0 0 0 0 0 0 0 0 0 0 0 0 0 0 0 0 0 0 0	0 0 0 0 0 0 0 0 0 0 0 0 0 0 0 0 0 0 0	24.1 160.0 140.2 19.1 50.2 40.0 80.1 8.2 73.1 5.0 64.0 20.2 4.2 15.2 94.2 142.1 55.1 42.0	266 159 167 30 49 44 46 98 12 68 8 8 66 19 12 12 12 13 66 55	33	155 922 155 9 9 9 9 227 4 4 40 7 7 3 3 112 668 8 B 1 449 9 339	14 75 81 16 25 18 50 2 25 4 33 6 3 12 61 72 45 30	1 22 23 2 4 5 8 1 0 8 0 1 2 14 17 10 6	2 6 14 0 1 2 3 1 4 0 1 1 1 1 1 1 1 1 1 1 1 1 1 1 1 1 1	14 79 60 14 36 27 27 4 33 2 24 14 2 9 41 57 32 29	0	22 I 228 3 207 2 11 1 45 4 18 4 53 2 7 0 69 3 4 0 37 3 115 0 20 2 55 4 97 4 34 0 30 3 30 3
Aldred,S Alvarez,W Amojo,R Callaway,M Charton,N Duvall,M Eliand,D Gaillard,E Hemandez,R Lidle,C Lopez,A Mecirj, Mecirj, Newman,A Rekar,B Rupe,R Santana,J Santana,J Sparke,J	L L R R L L R R R R R R L L R R R L R	3 9 7 1 2 1 4 4 1 2 1 3 0 0 2 6 8 8 1 3 0	2 9 12 2 3 1 8 0 3 0 2 1 0 2 6 9 9 4 3 0 0 0 0 0 0 0 0 0 0 0 0 0 0 0 0 0 0	5.18 4.22 5.18 7.45 4.44 4.05 5.60 2.08 3.07 7.20 4.64 2.61 5.79 6.89 5.80 4.55 7.32 6.43 5.40	37 28 24 5 42 40 21 8 72 5 51 17 5 18 27 24 22 9 8	0 28 24 4 0 0 15 0 0 1 0 0 0 1 2 24 5 9	0 1 2 0 0 0 0 0 0 0 0 0 0 0 0 0 0 0 0	9 0 0 0 9 7 0 1 66 1 14 3 3 5 2 0 7	0 0 0 0 0 0 0 0 0 0 0 0 0 0 0 0 0 0 0	0 0 0 0 0 0 0 0 0 0 0 0 0 0 0 0 0 0 0	24.1 160.0 140.2 19.1 50.2 40.0 80.1 8.2 73.1 5.0 64.0 20.2 4.2 152.9 142.1 55.1 42.0 10.0	269 1599 167 303 499 123 668 8 8 669 191 121 121 121 121 121 121 121 121 12	33	155 922 155 9 9 9 9 121 55 9 9 9 127 4 4 0 7 7 3 3 12 668 12 668 12 668 149 9 6 6	14 75 81 16 22 50 2 25 4 33 6 3 12 61 72 45 30 6	1 22 23 2 4 5 8 1 1 0 8 0 1 2 14 17 10 6 1	2 6 14 0 1 2 3 1 4 0 1 1 1 1 5 1 1 2 7 4 1	14 79 60 14 36 27 27 4 33 2 24 14 2 9 41 57 32 29 12	0 1 1 2 1 0 0 1 1 0 0 0 0 0 0 0 2 2 0 0 0 1	22 I 28 3 07 2 11 I 45 4 18 4 53 2 7 0 69 3 31 5 0 20 20 2 25 4 97 4 33 0 30 3 31 7 31 7 31 7 31 7 31 7 31 7 32 7 33 7 44 7 45 7 46 7 47 7 47 7 48 7 4
Aldred,S Aharez,W Arrojo,R Callaway,M Charlton,N DurallIM Eiland,D Gaillard,E Hernandez,R Lidle,C Lopez,A Meoirj Newman,A Rekar,B Reyer,S Santana,J Saunders,T Sparks,J Wheeler,D	L L R R L L R R R R R L L R R R L R R	3 9 7 1 2 1 4 1 2 1 3 0 0 2 6 8 8 1 3 0 0	2 9 12 2 3 1 8 0 3 0 2 1 0 2 6 9 9 4 3 0 4 3 0 4 4 3 0 4 4 3 0 4 4 3 0 4 4 4 3 0 4 4 4 3 0 4 4 4 3 0 4 4 4 3 0 4 4 4 4	5.18 4.22 5.18 7.45 4.44 4.05 5.60 2.08 3.07 7.20 4.64 2.61 5.79 6.89 5.80 4.55 7.32 6.43 5.40 5.87	37 28 24 5 42 40 21 8 72 5 17 5 18 27 24 22 9 8 6	0 28 24 4 0 0 15 0 0 0 15 0 0 0 12 24 5 9	0 1 2 0 0 0 0 0 0 0 0 0 0 0 0 0 0 0 0 0	9 0 0 0 0 9 7 7 0 1 66 6 1 14 3 3 5 2 0 0 7 0 0 0 0 0 0 0 0 0 0 0 0 0 0 0 0	0 0 0 0 0 0 0 0 0 0 0 0 0 0 0 0 0 0 0	0 0 0 0 0 0 0 0 0 0 0 0 0 0 0 0 0 0 0	24.1 160.0 140.2 19.1 50.2 40.0 80.1 8.2 73.1 5.0 64.0 20.2 4.2 15.2 94.2 15.1 142.1 10.0 30.2	26 159 162 30 49 44 46 98 122 122 121 136 66 53	33	152 153 154 155 155 155 155 155 155 155 155 155	14 75 81 16 22 50 2 25 4 33 6 3 12 61 72 45 30 6 20	1 22 23 2 4 5 8 1 1 0 8 0 1 2 14 17 10 6 1 7	2 6 14 0 1 2 3 1 4 0 1 1 1 1 1 5 1 1 7	14 79 60 14 36 27 27 4 33 2 24 14 2 9 41 57 32 29 12	0 1 1 2 1 0 1 0 1 0 1 0 2 0 0 0 0 0 2 2 0 0 0 1 1	22
Aldred,S Alvarez,W Arrojo,R Callavay,M Charlton,N Duvall,M Bland,D Galllard,E Hernandez,R Lidle,C Lopez,A Mecirj Morris Jr,J Newman,A Rekar,B Santana,J Saunders,T Sparks, Wheeler,D White,R	L L R R L L R R R R R L L R R R L R R R	3 9 7 1 2 1 4 1 2 1 3 0 0 0 2 6 8 8 1 3 0 0 0 5	2 9 12 2 3 1 8 0 3 0 2 1 0 2 6 6 9 4 4 3 0 0 4 3	5.18 4.22 5.18 7.45 4.44 4.05 5.60 2.08 3.07 7.20 4.64 2.61 5.79 6.89 5.80 4.55 7.32 6.43 5.40 5.87 4.08	37 28 24 5 42 40 21 8 72 5 5 117 5 18 27 24 22 9 8 6 6 6 3	0 28 24 4 0 0 0 15 0 0 0 0 12 24 5 9 0 0 6 1	0 1 2 0 0 0 0 0 0 0 0 0 0 0 0 0 0 0 0 0	9 0 0 0 0 9 7 7 0 1 66 6 1 14 3 3 5 2 0 0 7 0 0 0 1 1 1 1 1 1 1 1 1 1 1 1 1 1	0 0 0 0 0 0 0 0 0 0 0 0 0 0 0 0 0 0 0	0 0 0 0 0 0 0 0 0 0 0 0 0 0 0 0 0 0 0	24.1 160.0 140.2 19.1 50.2 40.0 80.1 8.2 73.1 5.00 42.2 15.2 94.2 142.1 55.1 42.0 30.2 108.0	26 159 162 30 49 44 46 68 8 66 11 12 12 12 12 13 66 55 65 63 13 13 13	33 33 33 33 33 33 33 33 33 33 33 33 33	159 159 159 159 159 159 159 159	75 81 16 25 18 50 2 25 4 33 6 3 12 61 77 45 30 6 20 49	1 22 23 2 4 5 8 1 1 0 8 0 1 1 1 1 1 1 1 1 1 1 1 1 1 1	2 6 14 0 1 2 3 1 4 0 0 1 1 5 1 5 1 2 7 7 4 1 0 1 0 1 1 1 1 1 1 1 1 1 1 1 1 1 1 1	14 79 60 14 36 27 27 4 33 2 24 14 2 9 41 57 32 29 12 13 38	0 1 1 2 1 0 1 0 1 0 1 0 2 0 0 0 0 0 2 2 0 0 1 1 5	22
Aldred,S Alvarez,W Amojo,R Callaway,M Charton,N Duvall,M Eliand,D Gaillard,E Hemandez,R Lidle,C Lopez,A Mecir,J Newman,A Rekar,B Rupe,R Santana,J Santana,J Syarke,J White,R Witt,B	L L R R L L R R R R R L L R R R L R R R R	3 9 7 1 2 1 4 1 2 1 3 0 0 0 2 6 8 8 1 3 0 0 0 5 7	2 9 12 2 3 1 8 0 3 0 2 1 0 2 6 6 9 4 4 3 0 4 3 15	5.18 4.22 5.18 7.45 4.44 4.05 5.60 2.08 3.07 7.20 4.64 2.61 5.79 6.89 5.80 4.55 7.32 4.43 5.40 5.87 4.08 5.84	37 28 24 5 42 40 21 8 72 5 5 117 5 18 27 24 22 9 8 6 63 32	0 28 24 4 0 0 15 0 0 1 0 0 0 1 2 24 5 9 9 0 6 1 1 2 1 2 1 2 1 1 2 1 2 1 2 1 2 1 2 1	0 1 2 0 0 0 0 0 0 0 0 0 0 0 0 0 0 0 0 0	9 0 0 0 9 7 0 1 66 1 14 3 3 5 2 0 0 1 0 0 1 0 1 0 1 0 1 0 1 0 1 0 1 0	0 0 0 0 0 0 0 0 0 0 0 0 0 0 0 0 0 0 0	0 0 0 0 0 0 0 0 0 0 0 0 0 0 0 0 0 0 0	24.1 160.0 140.2 19.1 50.2 40.0 80.1 5.0 64.0 20.2 4.2 15.2 94.2 142.1 10.0 10.0 10.0 10.0 10.0 10.0 10.0 1	266 159 162 33 349 466 8 8 666 19 13 13 665 53 33 13 22 21	33 12 13 13 13 13 13 13 13 13 13 13 13 13 13	15 92 84 20 229 9 9 27 4 40 7 3 3 12 68 88 89 9 66 68 80 80 80 80 80 80 80 80 80 8	14 75 81 16 25 18 50 2 25 4 33 6 3 12 6 17 24 45 30 49 117	1 22 23 2 4 5 8 1 1 0 8 0 1 2 14 17 10 6 6 1 7 8 8 2 3	2 6 14 0 1 2 3 3 1 4 0 1 1 1 5 1 1 1 1 1 1 1 1 1 1 1 1 1 1 1	14 79 60 14 36 27 27 4 33 2 24 14 2 9 41 57 32 29 12 13 38 96	0 1 1 2 1 1 0 1 1 0 0 1 0 2 0 0 0 0 2 2 2 0 0 1 1 1 5 1 1 1 1 5	22
Aldred,S Alvarez,W Amojo,R Callavay,M Charlton,N Duvall,M Eland,D Galllard,E Hernandez,R Lidle,C Lopez,A Mecirj Morris Jr,J Newman,A RelanB Rupe,R Santana,J Saunders,T Sparks, Wheeler,D White,R	L L R R L L R R R R R L L R R R L R R R	3 9 7 1 2 1 4 1 2 1 3 0 0 0 2 6 8 8 1 3 0 0 0 5	2 9 12 2 3 1 8 0 3 0 2 1 0 2 6 6 9 4 4 3 0 0 4 3	5.18 4.22 5.18 7.45 4.44 4.05 5.60 2.08 3.07 7.20 4.64 2.61 5.79 6.89 5.80 4.55 7.32 6.43 5.40 5.87 4.08	37 28 24 5 42 40 21 8 72 5 5 117 5 18 27 24 22 9 8 6 6 6 3	0 28 24 4 0 0 0 15 0 0 0 0 12 24 5 9 0 0 6 1	0 1 2 0 0 0 0 0 0 0 0 0 0 0 0 0 0 0 0 0	9 0 0 0 0 9 7 7 0 1 66 6 1 14 3 3 5 2 0 0 7 0 0 0 1 1 1 1 1 1 1 1 1 1 1 1 1 1	0 0 0 0 0 0 0 0 0 0 0 0 0 0 0 0 0 0 0	0 0 0 0 0 0 0 0 0 0 0 0 0 0 0 0 0 0 0	24.1 160.0 140.2 19.1 50.2 40.0 80.1 8.2 73.1 5.00 42.2 15.2 94.2 142.1 55.1 42.0 30.2 108.0	26 159 162 30 49 44 46 68 8 66 11 12 12 12 12 13 66 55 65 63 13 13 13	33 12 13 13 13 13 13 13 13 13 13 13 13 13 13	159 159 159 159 159 159 159 159	75 81 16 25 18 50 2 25 4 33 6 3 12 61 77 45 30 6 20 49	1 22 23 2 4 5 8 1 1 0 8 0 1 1 1 1 1 1 1 1 1 1 1 1 1 1	2 6 14 0 1 2 3 1 4 0 0 1 1 5 1 5 1 2 7 7 4 1 0 1 0 1 1 1 1 1 1 1 1 1 1 1 1 1 1 1	14 79 60 14 36 27 27 4 33 2 24 14 2 9 41 57 32 29 12 13 38	0 1 1 2 1 1 0 1 1 0 0 1 0 2 0 0 0 0 2 2 2 0 0 1 1 1 5 1 1 1 1 5	22
Aldred,S Aharez,W Amojo,R Callaway,M Charkton,N Duvall,M Eliand,D Gaillard,E Hemandez,R Lidle,C Lopez,A Mecirj Newman,A Relar,B Rupe,R Santana,J Santana,S Syrkeler,D White,R Witt,B	L L R R L L R R R R R L L R R R L R R R R	3 9 7 1 2 1 4 1 2 1 3 0 0 0 2 6 8 1 3 0 0 0 5 7 3 69	2 9 12 2 3 1 8 0 3 0 0 2 1 0 2 6 9 4 3 15 4 993	5.18 4.22 5.18 7.45 4.44 4.05 5.60 2.08 3.07 7.20 4.64 2.61 5.79 6.89 5.80 4.55 7.32 4.43 5.40 5.87 4.08 5.84	37 28 24 5 42 40 21 8 72 5 5 117 5 18 27 24 22 9 8 6 63 32	0 28 24 4 0 0 15 0 0 1 0 0 0 1 2 24 5 9 9 0 6 1 1 2 1 2 1 2 1 1 2 1 2 1 2 1 2 1 2 1	0 1 2 0 0 0 0 0 0 0 0 0 0 0 0 0 0 0 0 0	9 0 0 0 9 7 0 1 66 1 14 3 3 5 2 0 0 1 0 0 1 0 1 0 1 0 1 0 1 0 1 0 1 0	0 0 0 0 0 0 0 0 0 0 0 0 0 0 0 0 0 0 0	0 0 0 0 0 0 0 0 0 0 0 0 0 0 0 0 0 0 0	24.1 160.0 140.2 19.1 50.2 40.0 80.1 5.0 64.0 20.2 4.2 15.2 94.2 142.1 10.0 10.0 10.0 10.0 10.0 10.0 10.0 1	266 159 162 33 349 466 8 8 666 19 13 13 665 53 33 13 22 21	56 57 57 57 57 57 57 57 57 57 57	IS 922 984 220 229 221 255 9 9 9 120 7 7 3 3 112 440 7 7 3 3 112 8 8 8 8 112 8 1 8 1	14 75 81 16 25 18 50 2 25 4 33 6 6 72 45 30 6 6 72 49 117 40	1 22 23 2 4 5 8 1 1 0 8 0 1 2 14 17 10 6 6 1 7 8 8 2 3	2 6 14 0 1 2 3 1 4 0 0 1 1 1 1 1 1 1 1 1 1 1 1 1 1 1 1	14 79 60 14 36 27 27 4 33 2 24 14 2 9 41 57 32 29 12 13 38 96	0 1 1 2 1 1 0 1 1 0 0 1 0 2 0 0 0 0 2 2 2 0 0 1 1 1 5 1 1 1 1 5	22 I 28 3 3 6 6 6 6 6 6 6 6

							_		_		_						
Nα	Date	H/I	₹W/L	Score/ Opp	Winning Pitcher	Losing Pitcher	Rec	Pos. GA/GB	Nα	Date	Η/	RW/I	Score/ L Opp	Winning Pitcher	Losing Pitcher	Rec	Pos. GA/GB
- [4-5	R	L	7-10/BAL	Mussina	Alvarez	0-1	5/1.0	82	7-5	Н	L	2-4/BOS	Portugal	Rekar	35-47	4/15.0
2	4-7	R	W	8-5/BAL	Saunders	Guzman	1-1	T3/1.0	83 84	7-6 7-7	H	W	6-4/BOS 3-2/BOS	Lopez Eiland	Wasdin Martinez	36-47 37-47	4/15.0 4/14.0
3 4	4-8 4-9	R H	W L	6-3/BAL 1-4/BOS	Witt Portugal	Erickson Arrojo	1-2 2-2	T2/1.0 T3/2.0	85	7-8	Н	W	3-2/BOS	Witt	Rose	38-47	4/14.0
5	4-10	н	Ĺ	3-5/BOS	Martinez	Santana	2-3	T3/3.0	86	7-9	R	Ľ	4-11/FLA	Hernandez	Rupe	38-48	4/14.0
6	4-11	Н	W	5-4/BOS	Aldred	Lowe	3-3	T3/2.0	87	7-10	R	W	9-8/FLA	Rekar	Springer	39-48	4/13.0
7	4-12	R	L	I-7/TOR	Wells	Saunders	3-4	4/2.5	88	7-11	R	L	2-3/FLA	Fernandez	Alvarez	39-49	4/14.0
8	4-13 4-14	R R	W	8-5/TOR	White	Hamilton	4-4 4-5	T3/2. 4/3.5	89 90	7-15 7-16	H	L	7-8/NYN (10) 7-9/NYN	Benitez Reed	Charlton Eiland	39-50 39-51	4/14.0 4/14.0
10	4-15	R	L	6-7/TOR(11) 1-11/TOR	Lloyd Carpenter	Lopez Santana	4-6	4/3.5	91	7-17	н	w	3-2/NYN	Alvarez	Hershiser	40-51	4/14.0
II	4-16	R	W	6-2/BOS	Rekar	Wakefield	5-6	4/2.5	92	7-18	Н	L	2-3/PHI	Schilling	Lopez	40-52	4/15.0
12	4-17	R	L	5-8/BOS	Portugal	Saunders	5-7	4/3.0	93	7-19	Н	L	3-16/PHI	Ogea	Rekar	40-53	4/15.0
13	4-18	R	W	5-1/BOS	Witt	Rapp	6-7	4/3.0	94 95	7-20 7-21	H R	W	5-4/PHI (13) 3-4/NYY	Charlton Hernandez	Schrenk Witt	41-53 41-54	4/15.0 5/16.0
14 15	4-19 4-20	R H	W	4-1/BOS 5-3/BAL	Arrojo Santana	Saberhagen Erickson	7-7 8-7	4/2.5 4/2.5	96	7-21	R	L	4-5/NYY	Pettitte	Rekar	41-55	5/17.0
16	4-21	н	w	14-8/BAL	Rekar	Mussina	9-7	T3/2.	97	7-23	Н	Ĺ	8-11/TEX	Kolb	Rupe	41-56	5/18.0
17	4-22	Н	W	I-0/BAL	Saunders	Ponson	10-7	3/2.5	98	7-24	Н	L	3-5/TEX	Loaiza	Newman	41-57	5/19.0
18	4-23	Н	W	5-4/SEA	White	Halama	11-7	3/1.5	99	7-25	Н	L	3-4/TEX	Helling	Arrojo	41-58	5/20.0
19 20	4-24 4-25	H	L	4-9-SEA 4-6/SEA	Henry	Arrojo	11-8 11-9	3/1.5 T3/2.	100 101	7-26 7-27	H	W L	7-0/ANA 5-10/ANA	Witt Magnante	Olivares Callaway	42-58 42-59	5/19.5 5/20.5
21	4-23	R	Ĺ	7-10/CHI	Paniagua Parque	Hernandez Rekar	11-10	13/2.	102	7-28	н	w	4-I/ANA	Rupe	McDowell	43-59	5/19.5
22	4-28	R	Ĺ	1-9/CHI	Snyder	Saunders	11-11	4/3.0	103	7-30	R	L	I-4/OAK	Oquist	Eiland	43-60	5/20.0
23	4-29	R	W	4-I/CHI	Alvarez	Sirotka	12-11	T3/3.5	104	7-31	R	L	I-5/OAK	Olivares	Arrojo	43-61	5/20.0
24	4-30	Н	L	5-7/DET	Weaver	Arrojo	12-12	T3/3.5	105	8-1	R	L	6-10/OAK	Heredia	Witt	43-62	5/20.0
25 26	5-1 5-2	H	W L	4-3/DET 2-8/DET	Witt Thompson	Moehler Santana	13-12 13-13	T3/3.5 T3/4.5	106 107	8-2 8-3	R R	L	0-4/SEA 2-5/SEA	Garcia Halama	Callaway Rupe	43-63 43-64	5/21.0 5/21.0
27	5-3	Н	W	14-6/DET	Yan	Blair	14-13	3/3.5	108	8-4	R	w	7-1/SEA	Eiland	Meche	44-64	5/21.0
28	5-4	Н	L	3-5/KC	Mathews	Hernandez	14-14	3/3.5	109	8-6	Н	W	4-2/CLE	Yan	Burba	45-64	5/21.5
29	5-5	Н	W	10-7/KC	White	Witasick	15-14	T2/3.	110	8-7	Н	L	10-15/CLE	Nagy	Witt	45-65	5/22.5
30	5-6	H R	W	5-4/KC 11-20/CLE	Aldred	Morman	16-14	2/3.5	111	8-8 8-9	H	W	5-3/CLE 10-9/BAL	Alvarez	Wright	46-65 47-65	5/22.5 5/22.5
31 32	5-7 5-8	R	L W	7-6/CLE	Wagner Rekar	Mecir Nagy	16-15 17-15	T2/4.5 2/3.5	113	8-10	Н	L	1-17/BAL	Rupe Ponson	Johnson Eilan	47-65	5/22.5
33	5-9	R	ï	4-5/CLE	Wright	Alvarez	17-16	3/4.5	114	8-11	H	Ē	2-4/BAL	Mussina	Arrojo	47-67	5/23.5
34	5-11	Н	L	I-2/MIN	Radke	Rupe	17-17	T3/4.5	115	8-12	R	W	7-6/KC	Witt	Reichert	48-67	5/23.0
35	5-12	Н	Ļ	4-9/MIN	Milton	Arrojo	17-18	T3/4.5	116	8-13	R	L	I-2/KC	Service	Yan	48-68	5/24.0
36 37	5-14 5-15	R R	L W	3-8/ANA 3-1/ANA	Belcher Saunders	Witt Hill	17-19 18-19	4/4.0 3/3.0	117 118	8-14 8-15	R R	W	11-4/KC 5-3/KC	Rupe Eiland	Suppan Suzuki	49-68 50-68	5/23.0 5/22.0
38	5-16	R	W	7-4/ANA	Alvarez	Sparks	19-19	3/3.0	119	8-16	R	w	9-1/DET	Arrojo	Weaver	51-68	5/22.0
39	5-17	R	W	13-3/TEX	Rupe	Burkett	20-19	3/2.5	120	8-17	R	L	I-3/DET	Mlicki	Witt	51-69	5/22.0
40	5-18	R	W	5-4/TEX	Arrojo	Morgan	21-19	3/2.0	121	8-18	R	W	4-0/DET	Alvarez	Borkowski	52-69	5/22.0
41 42	5-19 5-21	R H	L W	6-7/TEX 10-9/ANA	Zimmerman White	Aldred	21-20 22-20	3/3.0 3/2.5	122	8-20 8-21	H	W	5-4/KC 8-2/KC	Hernandez Eiland	Service Witasick	53-69 54-69	5/21.5 5/20.5
43	5-22	Н	Ľ	6-8/ANA	Petkovsek	Magnante Newman	22-20	3/3.5	124	8-22	н	w	2-I/KC	Arrojo	Rosado	55-69	5/20.5
44	5-23	Н	Ĺ	0-4/ANA(10)	Finley	Hernandez	22-22	3/4.5	125	8-23	Н	L	2-10/CHI	Baldwin	Witt	55-70	5/21.5
45	5-24	Н	L	3-12/TEX	Clark	Arrojo	22-23	3/5.0	126	8-24	Н	W	6-5/CHI	Alvarez	Parque	56-70	5/21.5
46	5-25	Н	L	2-7/TEX	Venafro	Witt	22-24	T3/6.0	127	8-25 8-26	H	L W	1-6/CHI 9-7/CHI	Foulke White	Rupe	56-71 57-71	5/21.5 5/21.0
47 48	5-26 5-28	H R	L	6-8/TEX I-6/SEA	Helling Garcia	Santana Alvarez	22-25 22-26	4/6.0 4/6.5	120	8-27	R	L	1-2/CLE	Burba	Snyder Arrojo	57-72	5/22.0
49	5-29	R	Ĺ	5-11/SEA	Fassero	Rupe	22-27	4/7.5	130	8-28	R	Ĺ	0-3/CLE	Nagy	Witt	57-73	5/23.0
50	5-30	R	W	15-7/SEA	Rekar	Cloude	23-27	T3/7.5	131	8-29	R	W	6-4/CLE	Alvarez	Haney	58-73	5/23.5
51	5-31	R	L	7-10/OAK	Groom	Yan	23-28	4/8.5	132 133	8-31 9-1	R R	W L	3-0/BAL 1-3/BAL	Rupe	Ponson Wheeler	59-73 59-74	4/22.5 5/23.5
52 53	6-1 6-2	R R	L W	2-5/OAK 7-6/OAK	Rogers Yan	Eiland Mathews	23-29 24-29	4/9.5 4/8.5	134	9-2	R	Ĺ	6-11/BAL	Johns Erickson	Arrojo	59-75	5/23.5
54	6-4	Н	Ľ	0-10/FLA	Springer	Rupe	24-30	4/9.5	135	9-3	Ĥ	w	4-2/MIN	Charlton	Guardado	60-75	5/22.5
55	6-5	Н	L	7-9/FLA	Meadows	Duvall	24-31	4/9.5	136	9-4	Н	W	II-3/MIN	Lopez	Miller	61-75	5/22.5
56	6-6	Н	L	6-11/FLA	Alfonseca	Yan	24-32	4/9.5	137	9-5	Н	L	I-4/MIN	Radke	Rupe	61-76	5/23.5
57 58	6-7 6-8	R R	L	5-9/ATL 2-11/ATL	Smoltz Perez	Eiland Alvarez	24-33 24-34	4/9.5 4/9.5	138 139	9-6 9-8	H	L	7-13/MIN 1-5/DET	Carrasco Mlicki I	White Witt	61 <i>-</i> 77 61 <i>-</i> 78	5/23.5 5/24.0
59	6-9	R	Ĺ	3-4/ATL (12)	McGlinchy	White	24-35	4/9.5	140	9-9	н	w	5-3/DET	Arrojo	Nitkowski	62-78	5/23.5
60	6-11	R	L	4-5/MTL	Batista	Witt	24-36	4/11.0	141	9-10	Н	L	2-7/OAK	Hudson	Alvarez	62-79	5/23.5
61	6-12	R	W	5-3/MTL	Callaway	Hermanson		4/11.0	142	9-11	Н	L	4-5/OAK	Olivares	Rupe	62-80	5/23.5
62	6-13	R	L	0-4/MTL	Pavano	Rekar		T4/11.0	143 144	9-12 9-13	H	L	3-4/OAK	Heredia Appior	Wheeler	62-81 62-82	5/23.5 5/23.5
63 64	6-14 6-15	R R	L W	7-9/CHI 3-2/CHI	Snyder Rupe	Alvarez Baldwin	25-38 26-38	5/12.0 5/12.0	145	9-14	Н	Ĺ	3-8/OAK 1-5/SEA	Appier Moyer	Witt Arrojo	62-83	5/24.5
65	6-16	R	ï	2-3/CHI (11)	Lowe	Charlton	26-39	5/12.0	146	9-15	н	w	8-4/SEA	Lopez	Rodriguez	63-83	5/24.5
66	6-18	R	Ĺ	5-8/MIN	Wells	Aldred	26-40	5/12.5	147	9-16	Н	L	3-5/SEA	Garcia	Yan	63-84	5/25.5
67	6-19	R	W	4-3/MIN	Rekar	Radke	27-40	5/12.5	148	9-17	R	W	7-5/TEX	Newman	Helling	64-84	5/25.5
68	6-20	R	W	6-5/MIN (11)	Newman	Trombley	28-40	5/11.5	149 150	9-18 9-19	R R	W	1-6/TEX 15-2/TEX	Sele Arrojo	Witt Burkett	64-85 65-85	5/25.5 5/25.5
69 70	6-21 6-22	R H	W L	3-2/MIN 0-7/NYY	Rupe Hernandez	Radlosky Witt	29-40 29-41		151	9-20	R	Ľ	5-10/ANA	Finley	Alvarez	65-86	5/26.0
71	6-23	Н	Ĺ	4-12/NYY	Clemens	Eiland	29-42		152	9-21	R	Ĺ	5-7/ANA	Ortiz	Eiland	65-87	5/27.0
72	6-24	Н	L	3-7/NYY	Pettitte	Rekar	29-43	5/14.0	153	9-22	R	L	5-8/ANA	Washburn	Wheeler	65-88	5/27.5
73	6-25	Н	W	11-4/TOR	Alvarez	Wells	30-43		154	9-24	R	L	3-4/NYY (11)	Stanton	Charlton	65-89	5/29.0
74	6-26	Н	W	5-2/TOR	Rupe \A/i++	Hamilton	31-43		155 156	9-25 9-26	R R	W	2-1/NYY 6-5/NYY	Arrojo Lidle	Cone Mendoza	66-89 67-89	5/28.0 5/27.0
75 76	6-27 6-28	H	L	8-0/TOR 2-3/TOR	Witt Eiland	Escobar Carpemter	32-43 32-44	5/14.0 5/14.0	157	9-27	R	W	10-6/NYY	Duvall	Irabu	68-89	
77	6-30	R	W	11-10/BOS (10)		Wasdin	33-44	4/14.0	158	9-28	Н	L	2-8/TOR	Wells	Wheeler	68-90	
78	7-1	R	W	12-3/BOS	Alvarez	Cho	34-44	4/14.0	159	9-29	Н	L	2-6/TOR	Escobar	Witt	68-91	5/27.5
79	7-2	R	W	8-7/TOR	Aldred	Escobar	35-44	4/14.0	160	10-1	Н	Ļ	7-11/NYY	Mendoza	Arrojo	68-92	
80 81	7-3 7-4	R R	L	0-5/TOR 3-6/TOR	Carpenter	Witt White			161 162	10-2 10-3	H	L W	2-3/NYY 6-2/NYY	Cone Gaillard	Alvarez Juden	68-93 69-93	5/30.0 5/29.0
01	/-4	Λ.	_	3-0/ IUR	Hentgen	AAIIIG	JJ-40	4/15.0	1 102	10-3	п	* *	3-201111	Jamai U	judeil	07-73	JI 47.U

- The Rays finished in the top five in the American League in fielding pct. (2nd) and ERA (4th)...Only one other expansion team has ever finished in the top five in its league in either pitching OR fielding. Arizona finished 3rd in the NL in fielding this season.
- The Rays were the first expansion team ever to go four games over .500 at any point in the season when they were 10-6 on April 19...Among the four major sports (MLB, NFL, NHL, NBA) only two expansion teams

1998AL	East Standings
--------	-----------------------

	W	L	Pct.	GB
New York	114	48	.704	
Boston	92	70	.568	22.0
Toronto	88	74	.543	26.0
Baltimore	79	83	.488	35.0
Tampa Bay	63	99	.389	51.0

- reached four games over .500 at any point in their season, both NHL teams in 1967: Philadelphia Flyers (15-9-5) and the Los Angeles Kings (10-6-3).
- The Rays spent a total of 22 days above .500. Only one expansion team had more: 1969 KC Royals with 28.
- The Rays' 12 wins in April were the most ever by a first-year expansion team.
- The Rays won nine straight games against defending AL Division Champs (5-Bal., 2-Cle. and 2-Sea.)

The ray	3 4401	1 11111	ic su	aigii	د هما	ics a	Sams	it de	iciic	g/	\L L	7141	3101	Citati	iba (<u> </u>	Jai., 1	2-0	ic. ai	IG Z	-oca.
PLAYER	AVG	G	AE	B R	Н	TB	2B	3B	HR	RBI	SH	SF	HP	BB	IBE	3 5	SO	SB	CS	DP	Е
Boggs,W	.280	123	435	5 51	122	174	23	4	7	52	0	2	0	46-6	54	3	3 - 2	13	5	.400	.348
Butler, R	.226	72	2 217	25	49	79	3	3	7	20	0	3	2	15-0	37	4	1-2	4	0	.364	.278
Cairo, M	.268	150	515	49	138	189	26	5	5	46	П	2	6	24-0	44	19	8-6	9	16	.367	.307
Difelice, M	.230	84	1 248	3 17	57	84	12	3	3	23	3	2	- 1	15-0	56	0	0-0	12	4	.339	.274
Flaherty, J	.207	91	304	1 21	63	83	- 11	0	3	24	4	3	- 1	22-0	46	0) - 5	9	4	.273	.261
Kelly, M	.240	106	279	39	67	112	. 11	2	10	33	- 1	- 1	0	22 - I	80	13	3 - 6	8	0	.401	.295
Laker,T	.200	3	3 5	5 1	- 1	- 1	0	0	0	0	0	0	0	1-0	- 1	0) - I	0	0	.200	.333
Ledesma,A	.324	95	299	30	97	119	16	3	0	29	4	2	- 1	9-1	51	9	7 - 7	8	12	.398	.344
Martinez, D	.256	90	309	31	79	99	- 11	0	3	20	0	- 1	2	35 - 4	52	8	3 - 7	5	- 1	.320	.334
McClain, S	.100	9	20) 2	2	2	0	0	0	0	0	0	- 1	2-0	6	0	0-0	0	- 1	.100	.217
McCracken, Q	.292	155	614	76	179	252	. 38	7	7	59	9	8	3	41 - 1	107	19	9 - 10	12	3	.410	.335
McGriff, F	.284	151	564	73	160	250	33	0	19	81	0	4	2	79 - 9	118	7	7 - 2	14	6	.443	.371
Robinson, K	.000	2	2 3	3 0	0	0	0	0	0	0	0	0	0	0-0	- 1	0	0-0	0	0	.000	.000
Silvestri, D	.071	8	3 14	1 0	- 1	- 1	0	0	0	0	0	0	0	0-0	2	0	0-0	- 1	- 1	.071	.071
Smith, B	.276	117	370) 44	102	156	15	3	П	55	2	4	6	34-0	110	5	5 - 3	9	13	.422	.343
Sorrento, P	.225	137	435	40	98	176	27	0	17	57	0	3	3	54 - I	133	2	2 - 3	8	0	.405	.313
Stocker, K	.208	112	336	37	70	105	- 11	3	6	25	8	2	8	27 - I	80	5	5 - 3	7	11	.313	.282
Trammell, B	.286	59	199	28	57	113	18	- 1	12	35	0	- 1	0	16-0	45	0) - 2	4	0	.568	.338
Walton, J	.324	12	2 34	1 4	- 11	14	3	0	0	3	0	0	0	2-0	6	0	0-0	- 1	0	.412	.361
Winn, D	.278	109	338	3 51	94	124	9	9	- 1	17	П	0	- 1	29-0	69	26	ó - I2	2	4	.367	.337
ТВ	.261	162	2 555!	5 620	1450	2136	267	43	Ш	579	53	38	37	473-24	1107	120	0-73	127	94	.385	.321
OPP	.261	162	2 5460	5 751	1425	2252	260	27	171	716	34	45	81	643-27	1008	97	7-61	147	110	.412	.345
																				(OPP
PITCHER	R/L	W	L I	ERA	G	GS	CG G	F SH	O S	/	ΙP	Н		R ER	HR I	ŀВ	BB-I	IBB	SO	WP	avg
Aldred, S	L	0	0	3.73	48	0	0	8	0 0) :	31.1	3:	3	3 13	- 1	2	12 -	- 3	21	2	.280
Alvarez,W	L	6	14	4.73	25	25	0	0	0 0) [4	42.2	130	0 7	78 75	18	9	68 -	- 0	107	4	.239
Arrojo, L	R	14	12	3.56	32	32	2	0 :	2 () 20	02.0	19	5 8	34 80	21	19	65 -	- 2	152	3	.256
Duvall, M	L	0	0	6.75	3	0	0	0	0 0)	4.0		4	3 3	0	0	2 -	- 0	- 1	0	.267
Gaillard, E	R	0	0	5.87	6	0	0	1	0 0)	7.2		4	5 5	3	0	3 -	- 0	5	0	.148
Gorecki, R	R	1	2	4.86	3	3	0	0	0 0)	16.2	13	5	9 9	1	0	10 -	- 0	7	- 1	.259
Hernandez, R	R	2	6	4.04	67	0	0 5	8	0 26	,	71.1	5.	5 3	33 32	5	5	41 -	- 4	55	- 1	.212
Johnson, J	R	2	5	5.70	13	13	0	0	0 0) (60.0	7-	4 3	38	9	3	27 -	- 0	36	2	.306
Lopez,A	R	7	4	2.60	54	0	0 1	2	0 1		79.2	7.	3	31 23	7	3	32 -	- 4	62	3	.249
Mecir, I	R	7	2	3.11	68	0	0 2	13	0 0) {	34.0	6	8 3	30 29	6	3	33 -	- 5	77	2	.225
_ : '-		_	_							. :						•	2.1	•		-	200

Rekar B R 4.98 21 - 0 -1 Ruebel, M L 6.23 8.2 Ш 4-0 .314 Santana R 4.23 140.1 58 - 2 .270 Saunders T ı 111 - 1 Springer, D 5.45 115.2 60 - I .271 Tatis, R 13.89 11.2 16 - 1 .418 Wade,T ı 5.06 2 - 0 White, R R 3.80 68.2 23 - 2.253 Yan, E 3.86 88.2 П 41 - 2 4.35 162 7 155 TB 28 1443.0 1425 751 698 171 81 643 - 27 1008 43 .261 OPP 3.36 162 17 41 1460.2 1450 620 545 111 37 473-24 1107 52 .261

							-										
Nα	Date	H/R	lW/L	Score/ Opp	Winning Pitcher	Losing Pitcher	Rec	Pos. GA/GB	No.	Date	H /	RW/I	Score/ L Opp	Winning Pitcher	Losing Pitcher	Rec	Pos. GA/GB
I	3-31	Н	L	6-11 DET	Thompson	Alvarez	0-1	2/0.5	82	7-I	Н	Ļ	5-6 ATL	R.Springer	Hemandez	34-48	5/25.5
2	4-1 4-2	H	W	11-8 DET 7-1 DET	Arrojo Yan	Moehler Worrell	1-1 2-1	4/0.5 3/0.5	83 84	7-2 7-3	H A	L	0-6 ATL 2-3 TOR(10)	Maddux Myers	Arrojo Yan	34-49 34-50	5/26.5 5/27.5
4	4-3	Н	Ľ	4-10 CWS	Baldwin	Gorecki	2-1	3/1.0	85	7-4	A	Ĺ	0-8 TOR	Carpenter	Springer	34-51	5/28.5
5	4-4	Н	W	8-2 CWS	Springer	Eyre	3-2	3/1.0	86	7-5	Α	L	I-2TOR	Quantrill	White	34-52	5/29.5
6	4-5	H	W	5-0 CWS	Alvarez	Bere	4-2	2/1.0	87 88	7-9 7-10	H	L	0-2 NYY 48 NYY	Pettitte Irabu	Rekar Alvarez	34-53 34-54	5/30.5 5/31.5
7 8	4-7 4-10	A	L	I-3 DET 0-3 CWS	Florie Sirotka	Arrojo Saunders	4-3 4-4	2/2.5 2/2.5	89	7-10 7-11	Н	Ĺ	0-2 NYY	Cone	Arrojo	34-55	5/32.5
9	411	Α	W	5-I CWS	Gorecki	Bere	5-4	2/2.5	90	7-12	Н	L	2-9 NYY	Stanton	Hernandez	34-56	5/33.5
10	4-12	Α	W	4-1 CWS	Alvarez	Navarro	6-4	2/2.5	91 92	7-13 7-14	H	L W	0-2 BOS 5-4 BOS	Avery	Santana	34-57 35-57	5/33.5 5/33.5
11 12	4-13 4-14	H	W	13-12 MIN(14) 2-8 MIN	Yan Radke	Trombley Springer	7-4 7-5	2/2.0 3/3	93	7-14	A	Ľ	24 ANA	Lopez Hasegawa	Mahay Alvarez	35-58	5/34.5
13	4-16	Α	w	6-5 ANA	Saunders	Holtz	8-5	3/1.5	94	7-16	Α	W	8-I ANA	Arrojo	Sparks	36-58	5/33.5
14	4-17	A	L	0-5ANA	Finley	Gorecki	8-6	4/1.5	95 96	7-17 7-18	A	L	4-7TEX	Oliver	Mecir	36-59	5/33.5
15 16	4-18 4-19	A A	W	8-1 ANA 6-0 ANA	Alvarez Arrojo	Dickson Watson	9-6 10-6	4/1.5 3/1	97	7-10	A	L	8-9TEX(10) 4-7TEX	Crabtree Burkett	Yan Rekar	36-60 36-61	5/33.5 5/34.5
17	4-21	A	Ĺ	0-4TEX	Sele	Springer	10-7	4/2	98	7-21	Н	L	3-8 SEA	Moyer	Alvarez	36-62	5/35.5
18	4-22	A	L	2-7TEX	Helling	Saunders	10-8	4/3	99 100	7-22 7-24	H	W	7-5 SEA	Lopez	Johnson	37-62	5/35.5
19 20	4-23 4-24	A H	W	12-5TEX 3-10 ANA	Johnson Watson	Oliver Alvarez	11-8 11-9	4/2.5 4/3.5	101	7-24	Н	W	6-0 OAK 7-5 OAK	Saunders Hemandez	Oquist Rogers	38-62 39-62	5/35.5 5/34.5
21	4-25	Н	Ĺ	I-7ANA	Hill	Arrojo	11-10	4/4.5	102	7-26	Н	W	3-I OAK	Alvarez	Candiotti	40-62	5/34.5
22	4-26	Н	L	I-2ANA	Olivares	Springer	11-11	4/5.0	103	7-27	H	W	II-5 OAK	Rekar	Stein	41-62	5/34.5
23 24	4-27 4-28	H	L	6-7 OAK 3-4 OAK	Mathews Small	Hemandez Johnson	11-12	4/6.0 4/6.0	104	7-28 7-29	A	L W	1-4 CWS 7-2 CWS	Baldwin Saunders	Arrojo Parque	41-63 42-63	5/34.5 5/34.5
25	4-29	Ä	Ĺ	0-2 MIN	Tewksbury	Alvarez	11-13	4/7.0	106	7-31	Ĥ	w	5-I DET	Santana	Greisinger	43-63	5/34.5
26	4-30	Α	W	2-0 MIN	Arrojo	Hawkins	12-14	4/6.5	107	8-1	Н	L	0-8 DET	Moehler	Alvarez	43-64	5/35.5
27 28	5-1 5-2	A A	L	5-7 CLE I-5 CLE	Colon	Springer Saunders	12-15 12-16	4/7.5 4/8.5	108	8-2 8-3	H	L	2-3 DET 1-6 CWS	Powell Baldwin	Rekar Arrojo	43-65 43-66	5/35.5 5/36.5
29	5-3	A	Ĺ	8-10 CLE	Ogea Mesa	Hemandez	12-16	4/9.5	110	8-4	Н	Ĺ	68 CWS	Castillo	Saunders	43-67	5/38.0
30	5-5	Α	L	2-4 KC	Pichardo	Alvarez	12-18	4/10.5	111	8-5	Н	W	7-3 CWS	Hernandez	Howry	44-67	5/37.0
31	5-6 5-8	A H	W	5-0 KC	Arrojo	Rusch	13-18	5/10.5	112	8-7 8-8	H	L	1-5 CLE 2-6 CLE	Gooden Nagy	Alvarez Rekar	44-68 44-69	5/38.5 5/39.5
32 33	5-8 5-9	Н	L	2-8 BAL 0-7 BAL	Rhodes Mussina	Lopez Springer	13-19 13-20	5/11.5 5/11.5	114	8-9	H	w	2-1 CLE	Mecir	Assenmache		5/39.5
34	5-10	Н	W	4-3 BAL	Yan	Mills	14-20	5/11.5	115	8-10	Н	L	I-2 BAL	Guzman	Saunders	45-70	5/40.5
35	5-11	Н	W	42 CLE	Arrojo	Burba	15-20	5/11.0	116	8-11 8-12	H	W	2-1 BAL 0-7 BAL	Mecir Erickson	Benitez Alvarez	46-70 46-71	5/40.5 5/41.5
36 37	5-12 5-13	H	W	6-5 CLE (14) 0-4 KC	Santana Rapp	Jackson Saunders	16-20 16-21	5/11.0 5/12.0	118	8-13	A	Ĺ	46 KC(10)	Montgomery	Hemandez	46-72	5/42.5
38	5-14	Н	L	2-10KC	Belcher	Springer	16-22	5/12.0	119	8-14	Α	L	9-11 KČ (Haney	Arrojo	46-73	5/43.5
39	5-15	A	W	4-I BAL	Alvarez	Key	17-22	5/11.0	120 121	8-15 8-16	A	W	8-6 KC(11) 8-3 KC	Mecir Santana	Bones Belcher	47-73 48-73	5/42.5 5/42.5
40 41	5-16 5-17	A A	W	5-2 BAL 7-3 BAL	Arrojo Mecir	Erickson Mills	18-22 19-22	5/11.0 4/11.0	122	8-17	Â	Ľ	34 CLE	Colon	Alvarez	48-74	5/43.5
42	5-18	A	w	6-3 BAL	Lopez	Drabek	20-22	3/10.5	123	8-18	Α	Ĺ	24 CLE	Gooden	Rekar	48-75	5/44.5
43	5-19	A	Ļ	I-3TOR	Williams	Springer	20-23	4/11.5	124	8-19 8-20	A	L W	46 BAL	Mussina	Arrojo	48-76 49-76	5/44.5 5/43.5
44 45	5-20 5-21	A A	L	I-9TOR I-6TOR	Hentgen Guzman	Alvarez Arrojo	20-24 20-25	4/12.5 4/13.5	125 126	8-21	Ĥ	L	4-2 BAL 5-6 KC(11)	Saunders Whisenant	Rhodes Yan	49-77	5/ 43 .5
46	5-22	A	w	5-2 SEA	Johnson	Moyer	21-25	4/12.5	127	8-22	Н	L	2-3 KC	Rosado	Alvarez	49-78	5/45.5
47	5-23	A	W	6-3 SEA	Yan	Ayala	22-25	4/12.5	128	8-23 8-25	Н	L	5-11 KC	Rapp	Rekar	49-79	5/45.
48 49	5-24 5-25	A A	L	1-3 SEA 2-8 OAK	Johnson Oquist	Springer Ruebel	22-26 22-27	4/13.5 4/14.5	129	8-26	H	Ĺ	1-4 MIN 3-7 MIN	Rodriguez Tewksbury	Arrojo Saunders	49-80 49-81	5/45.0 5/45.5
50	5-26	A	w	7-2 OAK	Arrojo	Candiotti	23-27	4/14.0	131	8-27	Н	W	10-3 MIN	Santana	Milton	50-81	5/45.5
51	5-28	Н	L	2-5 SEA	Moyer	Johnson	23-28	5/15.0	132	8-28	A	W	4-3 DET	Mecir	Moehler	51-81	5/45.5
52 53	5-29 5-30	H	L W	2-6 SEA 5-2 SEA	Johnson Springer	Saunders Cloude	23-29 24-29	5/16.0 5/15.0	133 134	8-29G1 8-29G2	A	L	10-6 DET 2-8 DET	Springer Greisinger	Thompson Rekar	52-81 52-82	5/45.5 5/46.0
54	5-31	Н	ï	6-11 SEA	Swift	White	24-30	5/15.0	135	8-30	Α	W	10-5 DET	Arrojo	Powell	53-82	5/45.0
55	6-1	Н	W	4-ITEX	Arrojo	Burkett	25-30	5/15.0	136 137	8-31 9-1	A	L	I-2 MINN	Tewksbury	Saunders Hemandez	53-83	5/45.5 5/46.5
56 57	6-2 6-3	H	L	3-7TEX I-7 NYY	Witt Hernandez	Johnson Saunders	25-31 25-32	5/16.0 5/17.0	138	9-2	Ä	w	5-6 MINN 4-1 MINN	Serafini Yan	Hawkins	53-84 54-84	5/45.5
58	6-4	Α	Ĺ	I-6 NYY	Irabu	Springer	25-33	5/18.0	139	9-3	Α	L	4-5 MIN(12)	White	Guardado	54-85	5/46.0
59	6-5	Н	Ļ	2-5 MTL	Hermanson	White	25-34	5/19.0	140 141	9-4 9-5	A	W L	5-2 OAK 0-3 OAK	Arrojo	Haynes	55-85 55-86	5/46.0 5/46.0
60 61	6-6 6-7	H	L W	5-7 MTL 4-3 MTL(10)	Telford Lopez	Ruebel Kline	25-35 26-35	5/20.0 5/20.0	142	9-6	Ä	Ĺ	2-9 OAK	Rogers Candiotti	Saunders Santana	55-87	5/46.0
62	6-8	Α	L	0-3/NYM	Reed	Springer	26-36	5/20.5	143	9-8	Α	W	10-0SEA	Alvarez	Suzuki	56-87	5/45.5
63	6-9	Α	W	5-4 /NYM(II)	Mecir	Hudek	27-36	5/20.5	144	9-9 9-11	A H	L	2-5 SEA	Abbott	Arrojo	56-88	5/47.0 5/46.0
64 65	6-10 6-12	A A	L	2-3/NYM I-5 BOS	Leiter Wakefield	White Arrojo	27-37 27-38	5/20.5 5/21.5	146	9-11	Н	W	3-2TEX 2-8TEX	Saunders Helling	Stottlemyre Santana	57-88 57-89	5/46.0 5/46.0
66	6-14	A	Ĺ	2-3 BOS(10)	Gordon	Lopez	27-39	5/22.5	147	9-13	Н	W	I0-5TEX	White	Loaiza	58-89	5/45.0
67	6-15	Н	W	8-7TOR	White	Quantrill	28-39	5/21.5	148	9-14	Н	L	2-4 ANA	Hasegawa	Lopez	58-90	5/46.0
68 69	6-16 6-17	H	W	4-3TOR 2-1TOR	Medir Arrojo	Myers Guzman	29-39 30-39	5/20.5 5/20.5	149 150	9-15 9-16	H	W	8-1 ANA 7-0 NYY	Arrojo Saunders	Juden Pettitte	59-90 60-90	5/45.0 5/44.0
70	6-18	Н	Ľ	5-7 BOS 10)	Wasdin	Yan	30-40	5/21.5	151	9-17	Н	Ľ	04 NYY	Irabu	Santana	60-91	5/45.0
71	6-19	Н	L	I-4 BOS	Avery	Saunders	30-41	5/21.5	152	9-18	Н	W	6-I TOR	Rekar	Escobar	61-91	5/45.0
72 73	6-20 6-21	H	W L	8-5 BOS I-3 BOS	Santana Martinez	Saberhagen Johnson	31-41 31-42	5/21.5 5/21.5	153 154	9-19 9-20	H	W L	7-5 TOR 5-7 TOR(12)	Lopez Lopez	Van Ryn Risley	62-91 62-92	5/44.0 5/45.0
73 74	6-22	Н	Ĺ	2-3 FLA(12)	Alfonseca	jonnson Mecir	31-42 31-43	5/22.5	155	9-21G	Α	Ĺ	3-4 BOS (Saberhagen	Saunders	62-93	5/45.0
75	6-23	Н	W	6-4 FLA	Lopez	Dempster	32-43	5/21.5	156	9-21G2	2 Α	W	84 BOS	Wade	Reyes	63-93	5/44.5
76 77	6-24 6-25	A A	L	48 FLA	Meadows	Saunders	32-44 32-45	5/22.5 5/23.5	157 158	9-22 9-23	A	L	2-11 BOS 4-5 BOS	Schourek Avery	Santana Rekar	63-94 63-95	
78	6-25	A	Ĺ	1-5 FLA 0-7 PHI	Hernandez Green	Santana Johnson	32-45 32-46	5/24.5	159	9-24	Â	Ĺ	2-5 NYY	Buddie	Alvarez	63-96	5/48.0
79	6-27	Α	W	5-I PHI	Arrojo	Schilling	33-46	5/24.5	160	9-25	A	L	I-6 NYY	Hernandez	Eiland	63-97	5/49.0
80 81	6-28 6-30	A	W L	5-4 PHI 2.7 ΔΤΙ	Lopez	Gomes	34-46 34-47		161 162	9-26 9-27	A	L	1-3 NYY 3-8 NYY	Cone Bruske	Wade White		5/50.0 5/51.0
01	0-30	п	_	2-7 ATL	Neagle	Saunders	JT-4/	5/24.5	1 102	PLI	/1	-	301111	Di GUNC	/ TING	03-77	

BALTIMOREORIOLES

ALL-TIMERESULTS

1998	H/A	W-L	SCORE	WINNER	LOSER	ATTENDANCE	200
4/17	Α	L	0 - 5	Finley	Gorecki	31,516	4/1
5/8	Н	L	2 - 8	Rhodes	Lopez	35,355	4/1
5/9	Н	L.	0 - 7	Mussina	Springer	42,486	4/1
5/10	H	W	4 - 3	Yan	Mills	34,123	4/2
5/15	Ā	W	4 - I	Alvarez	Key Erickson	47,421	4/2
5/16	A	W	5 - 2	Arrojo	Erickson	47,538	5/1
5/17 5/18	A	W	7 - 3 6 - 3	Mecir	Mills Drabek	47,628 45,033	5/I 5/I
8/10	Ĥ		I - 2	Lopez Guzman	Saunders		5/1
8/11	H	L W	2 - 1	Mecir	Benitez	26,472	5/1
8/12	H	ï	0-7	Erickson	Alvarez	29,211	5/1
8/19	Ä	Ē	4-6	Mussina	Arrojo	44,530	7/2
8/20	Α	W	4 - 2	Saunders	Rhodes	44,566	7/3
1999	H/A	W-L		WINNER	LOSER	ATTENDANCE	7/3
4/5	A	L	7 - 10	Mussina	Alvarez	46,671	8/I 8/I
4/7	A	w	8 - 5	Saunders	Guzman	42,301	8/2
4/8	A	W	6-3	Witt	Erickson	39,896	8/2
4/20	Н	W	5 - 3	Santana	Erickson	15,510	8/2
4/21	Н	W	14 - 8	Rekar	Mussina	17,178	_
4/22	Н	W	I - 0 I0 - 9	Saunders	Ponson	15,036	200
8/9	Н	W	10 - 9	Rupe	Johnson	17,796	4/8
8/10	Н	L	1 - 17	Ponson	Eiland	17,848	4/9
8/11	H	L	2 - 4	Mussina	Arrojo	17,824 36,223	4/1
8/3 I	A	W	3 - 0	Rupe	Ponson		4/1
9/1	Ā	Ļ	1 - 3	Johns	Wheeler		4/1
9/2	Α	L	6-11	Erickson	Arrojo	39,172	4/2 4/2
2000		W-L	SCORE	WINNER	LOSER	ATTENDANCE	4/2
4/19	A	Ļ	2 - 3	Trombley	Mecir	40,077	4/2
4/20	A	L	4-8	Rapp	Rupe	34,536 24,209	4/2
5/29 5/30	Н	Ĺ	1 - 5 7 - 8	Rapp Ponson	Trachsel Yan	13,113	5/1
5/31	H	w	4-3	Mecir	Groom	13,870	5/1
6/1	H	ŵ	2 - 1	Rekar	Erickson	14,108	5/I 8/I
8/4	H	Ë) Johnson	Yan	15,590	8/1
8/5	H	W	5 - 4(10)	Hernandez	Trombley	18,471	8/1
8/6	Н	W	7 - 4` ′	Hernandez Rupe	Mussina '	18,864	8/1
8/25	Α	L	3 - 4	Ryan	Taylor	34,503	8/2
8/26	Α	W	4 - I	Eiland	Ponson	40,441	8/2
8/26	A	Ļ	0 - 2	Groom	Lidle	38,783	200
8/27	Α	L	2 - 3	Spurgeon	Rupe	36,073	4/9
200 I	H/A	W-L		WINNER	LOSER	ATTENDANCE	4/9
	Α	W	2 - 0	Lopez	Hentgen	34,656	
4/14	A	Ĺ		Bale	Meachan	43,621	4/1
4/14 4/15	A A A	L	5 - 6 7 - 4	Bale Creek	Meachan Ponson	1 43,621 30,441	
4/14 4/15 4/16	A A A	L	5 - 6 7 - 4 2 - 6	Bale Creek Johnson	Meacham Ponson Rupe	1 43,621 30,441 24,558	4/I 4/2
4/14 4/15 4/16 4/20	A A A H	W L L	5 - 6 7 - 4 2 - 6 3 - 6	Bale Creek Johnson Roberts	Meacham Ponson Rupe Rekar	1 43,621 30,441 24,558 11,417	4/1 4/2 4/2 4/2 6/4
4/14 4/15 4/16 4/20 4/21	A A A H H	L W L L W	5 - 6 7 - 4 2 - 6 3 - 6	Bale Creek Johnson Roberts	Meacham Ponson Rupe Rekar Johnson	1 43,621 30,441 24,558 11,417 12,307	4/1 4/2 4/2 4/2 6/4 6/6
4/14 4/15 4/16 4/20 4/21 4/22	A A A H H H	W L W L	5 - 6 7 - 4 2 - 6 3 - 6 6 - 5 8 - 10(11	Bale Creek Johnson Roberts Rupe)Paronto	Meachan Ponson Rupe Rekar Johnson Yan	1 43,621 30,441 24,558 11,417 12,307 17,198	4/1 4/2 4/2 4/2 6/4 6/6 7/5
4/14 4/15 4/16 4/20 4/21 4/22 4/30	A		5 - 6 7 - 4 2 - 6 3 - 6 6 - 5 8 - 10(11 3 - 5	Bale Creek Johnson Roberts Rupe)Paronto Roberts	Meachan Ponson Rupe Rekar Johnson Yan Wilson	43,621 30,441 24,558 11,417 12,307 17,198 28,510	4/1 4/2 4/2 4/2 6/4 6/6 7/5 7/5
4/14 4/15 4/16 4/20 4/21 4/22 4/30 5/1	A A A A H H H A A A		5 - 6 7 - 4 2 - 6 3 - 6 6 - 5 8 - 10(11 3 - 5	Bale Creek Johnson Roberts Rupe)Paronto Roberts Johnson	Meachan Ponson Rupe Rekar Johnson Yan	43,621 30,441 24,558 11,417 12,307 17,198 28,510 27,208	4/1 4/2 4/2 4/2 6/4 6/6 7/5 7/5
4/14 4/15 4/16 4/20 4/21 4/22 4/30 5/1 5/2 5/8	A A A A H H H A A A H		5 - 6 7 - 4 2 - 6 3 - 6 6 - 5 8 - 10(11 3 - 5 1 - 3 7 - 3 4 - 3	Bale Creek Johnson Roberts Rupe)Paronto Roberts	Meacham Ponson Rupe Rekar Johnson Yan Wilson Rekar	43,621 30,441 24,558 11,417 12,307 17,198 28,510 27,208 26,615 5 9,010	4/1 4/2 4/2 4/2 6/4 6/6 7/5 7/5 7/6 7/7
4/14 4/15 4/16 4/20 4/21 4/22 4/30 5/1 5/2 5/8 5/9	A A A A H H H A A A H H		5 - 6 7 - 4 2 - 6 3 - 6 6 - 5 8 - 10(11 3 - 5 1 - 3 7 - 3 4 - 3 6 - 8	Bale Creek Johnson Roberts Rupe)Paronto Roberts Johnson Rupe Meacham Towers	Meacham Ponson Rupe Rekar Johnson Yan Wilson Rekar Mercede Mercede Rupe	1 43,621 30,441 24,558 11,417 12,307 17,198 28,510 27,208 s 26,615 s 9,010 8,945	4/I 4/2 4/2 4/2 6/4 6/6 7/5 7/5 7/6 7/7
4/14 4/15 4/16 4/20 4/21 4/22 4/30 5/1 5/2 5/8 5/9 5/10	A A A A H H H A A A H H H		5 - 6 7 - 4 2 - 6 3 - 6 6 - 5 8 - 10(11 3 - 5 1 - 3 7 - 3 4 - 3 6 - 8 5 - 9	Bale Creek Johnson Roberts Rupe Paronto Roberts Johnson Rupe Meacham Towers Ryan	Meacham Ponson Rupe Rekar Johnson Yan Wilson Rekar Mercede Mercede Rupe Meacham	1 43,621 30,441 24,558 11,417 12,307 17,198 28,510 28,510 9,010 8,945 8,945 8,915	4/1 4/2 4/2 4/2 6/4 6/6 7/5 7/5 7/6 7/7 7/1
4/14 4/15 4/16 4/20 4/21 4/22 4/30 5/1 5/2 5/8 5/9 5/10 7/31	AAAHHHAAAHHHA		5 - 6 7 - 4 2 - 6 3 - 6 6 - 5 8 - 10(11 3 - 5 1 - 3 7 - 3 4 - 8 6 - 9 5 - 4	Bale Creek Johnson Roberts Rupe Paronto Roberts Johnson Rupe Meacham Towers Ryan Wilson	Meacham Ponson Rupe Rekar Johnson Yan Wilson Rekar Mercede Mercede Rupe Meacham Towers	1 43,621 30,441 24,558 11,417 12,307 17,198 28,510 27,208 26,615 5 9,010 8,945 8,915 41,711	4/1 4/2 4/2 6/4 6/6 7/5 7/6 7/7 7/1 7/1
4/14 4/15 4/16 4/20 4/21 4/22 4/30 5/1 5/2 5/8 5/9 5/10 7/31 8/1	AAAAHHAAAHHHAA		5 - 6 7 - 4 2 - 6 3 - 6 6 - 5 8 - 10(11 3 - 5 1 - 3 7 - 3 4 - 8 6 - 9 5 - 4	Bale Creek Johnson Roberts Rupe)Paronto Roberts Johnson Rupe Meacham Towers Ryan Wilson Mills	Meacham Ponson Rupe Rekar Johnson Yan Wilson Rekar Mercede Mercede Rupe Meacham Towers Yan	1 43,621 30,441 24,558 11,417 12,307 17,198 28,510 27,208 5 26,615 9,010 8,945 1 8,915 41,711 33,618	4/1 4/2 4/2 6/4 6/6 7/5 7/5 7/1 7/1 7/1
4/14 4/15 4/16 4/20 4/21 4/22 4/30 5/1 5/2 5/8 5/9 5/10 7/31 8/1	AAAAHHAAAHHHAAA	181181118811818	5-6 7-4 2-6 3-6 6-5 8-10(11 1-3 7-3 4-3 6-8 5-9 5-4 5-6 3-2	Bale Creek Johnson Roberts Rupe Paronto Roberts Johnson Rupe Meacham Towers Ryan Wilson Mills Sturtze	Meacham Ponson Rupe Rekar Johnson Yan Wilson Rekar Mercede Mercede Rupe Meacham Towers Yan Maduro	1 43,621 30,441 24,558 11,417 12,307 17,198 28,510 27,208 26,615 5 9,010 8,945 1 8,945 1 8,915 41,711 33,618 40,139	4/I 4/2 4/2 6/4 6/6 7/5 7/5 7/6 7/7 7/I 7/I 7/I 8/3
4/13 4/14 4/15 4/16 4/20 4/21 4/22 4/30 5/1 5/2 5/8 5/9 5/10 7/31 8/2 8/21 8/22	AAAAHHAAAHHHAA		5 - 6 7 - 4 2 - 6 3 - 6 6 - 5 8 - 10(11 3 - 5 1 - 3 7 - 3 4 - 8 6 - 9 5 - 4	Bale Creek Johnson Roberts Rupe)Paronto Roberts Johnson Rupe Meacham Towers Ryan Wilson Mills	Meacham Ponson Rupe Rekar Johnson Yan Wilson Rekar Mercede Mercede Rupe Meacham Towers Yan	1 43,621 30,441 24,558 11,417 12,307 17,198 28,510 27,208 26,615 5 9,010 8,945 1 8,945 1 8,915 41,711 33,618 40,139	4/1 4/2 4/2 6/4 6/6 7/5 7/5 7/1 7/1 7/1

2002	H/AW-L	SCORE	WINNER	LOSER A	TTENDANCE
4/10	A W	3 - 2	Wilson	Johnson	22,781
4/11	A L	6 - 15	Lopez	Colome	24,179
4/19	H F	5 - 6 (14)		Colome	11,124
4/20	H L	3 - 6 2 - I	Johnson	Wilson	11,402
4/21 5/10	H L	5-6	Creek	Ponson	13,091 10,635
5/10	HW	6-4	Lopez Yan	Rupe Julio	10,633
5/12	H W	6 - 3	Wilson	Ponson	10,264
5/17		3 - 5	Roberts	Zambrano	36,914
5/18	A W	5 - 4	Creek	Bauer	35.093
5/19	A W	4-0	Harper	Erickson	37,590
//29	H W	6 - 1	Wilson	Driskill	10,340
7/30	H W	10 - 3	Kennedy	Stephens	10,566
7/31	H	2 - 12	Lopez	De Los Sai	
8/1	H L	3-4	Ponson	Sosa	10,377
8/19	A W	7 - 3 4 - 7	Wilson	Driskill	24,578 24,647
8/20 8/21	AL	1-2	Groom	Gardner Zambrano	27,591
8/22	AL	2 - 3(11)	Lopez	Harper	21,447
2003	H/AW-L		2.111	<u> </u>	TTENDANCE
4/8	H W	8 - 7(10)		lulio	9,723
4/9	нw	10 - 7	Levine	Roberts	9,656
4/10	ΗÜ	3 - 4	Ponson	Colome	9.403
4/18	ÄĪ	7-9	Johnson	Zambrano	19,535
4/19	A W	8 - 7	Sosa	Lopez	33,870
4/20	A L	1 - 4	Daal	Bierbrodt	25,787
4/21	A L	0 - 4	Helling	Parris	18,017
4/25	H W	2 - 1	McClung	Daal	9,044
4/26	H W	10 - 7	Zambrano	Helling	13,408
4/27	H L	4 - 7	Ponson	Kennedy	11,894
5/16 5/17	A W A L	5 - I 0 - 2	McClung	Johnson	25,445
5/17	A L	9-8	Hentgen Carter	Gonzalez Iulio	22,653 34,739
8/11	ĤŴ	4-3	Harper	Carrasco	8.208
8/12	нw	4-2	Bell	Lopez	9,123
8/13	ΗŴ	6 - 5	Carter	Ryan	9,022
8/19	A W	9 - 2	Gonzalez	Dubose	23.861
8/20	A L	5 - 9	Moss	Zambrano	27,921
8/21	A L	4 - 5(10)	Ryan	Colome	24,919
2004	H/AW-L	SCORE	WINNER	LOSER A	TTENDANCE
4/9	H W	4 - 3(10)	Baez	Parrish	12,123
4/10	H L	3-11	Bauer	J. Gonzalez	14,093
4/11	H W	10 - 1	Zambrano	Dubose	10,269
4/20	A L	1-9	Ponson	Hendricks	
4/21	A W	7 - 3	Abbott	Riley	20,781
4/22 6/4	A L A W	6 - 7	Parrish	Gaudin Delean	19,250 32,139
6/6	ÄĽ	8 - 7(11) 4 - 5	Lopez	Bell	46,044
7/5	ĀĹ	2 - 4	Ryan	Brazelton	31,438
7/5	ΑĪ	2 - 8	Borkowski	J. Gonzalez	26,727
7/6	A W	3 - Ĭ	Hendrickson		22,192
7/7	A W	13 - 3	Bell	Parrish	28,081
7/15	H L H W	4 - 5	Cabrera	Harper	16,185
7/16	H W	2 - 0	Halama	Bedard	20,960
7/17	H L H W	2 - 3	R. Lopez	Brazelton	18,571
7/18		7 - 2	Hendrickson		
8/31	H L H L	6 - 10(12)Groom	Carter	8,620
9/I 9/2	H L H L	0 - 8 2 - 13	Cabrera Bedard	Hendrickson Brazelton	on 8,988 9,019

WIN STREAK	6, 4/7/99-8/9/99
LOSS STREAK	6, 9/1/99-5/30/00
MOST RUNS GAME	14, 4/21/99 at TB
MOST RUNS ALLOWED, GAME	17, 8/10/99 at TB
MOST HITS,GAME	20, 8/22/01 at TB
MOST HITSALLOWED, GAME	20, 8/10/99 at TB
MOST RUNS, INNING7, 3 times,	latest 7/7/04 at Balt, 9th inn
MOST RUNS ALLOWED INNING	12 4/11/02 at Balt 6th inn

Year	Overall W-L	Home W-L	Road W-L
1998	7-5	2-4	5-I
1999	7-5	4-2	3-3
2000	5-8	4-3	1-5
2001	9-10	4-5	5-5
2002	9-10	5-5	4-5
2003	11-8	7-2	4-6
2004	8-11	4-6	4-5
Total	56-57	30-27	26-30



BOSTON RED SOX

ALL-TIMERESULTS

1998	H/A	W-L	SCORE	WINNER	LOSER	ATTENDANCE	2002	H/A	W-L	SCORE	WINNER	LOSER AT	TENDANCE
6/12	Α	L	1 - 5	Wakefield	Arrojo	31,994	4/26	Α	L	2 - 4	Burkett	Wilson	32,292
6/14	Α	Ĺ	2 - 3(10)	Gordon	Lopez	27,768	4/27	Α	Ē	0 - 10	Lowe	lames	32,837
6/18	H	Ē	5 - 7(10)		Yan	30,177	5/3	H	L	2 - 3	Fossum	Colome	12,583
6/19	Н	L	1-4	Avery	Saunders		5/4	H	L	5 - 7	Kim	Zambrano	17,972
6/20	H	W	8 - 5	Santana	Saberhag		5/5	H	_L /	0-2	Castillo	Rupe	15,920
6/21	H	Ĺ	Ī - 3	Martinez	Johnson	40,348	5/6	H	L	3 - 5	Oliver	Sturtze	11,564
7/13	H	Ē	0 - 2	Avery	Santana	29,186	7/17	H	L	1-6	Lowe	Wilson	15,672
7/14	Н	W	5 - 4	Lopez	Mahay	27,310	7/18	Н	L	3 - 4	Wakefield	Yan	22.012
9/21 (GIA	L	3 - 4	Saberhagen			7/23(0		L	4 - 22 5 - 4	Wakefield	Sturtze	33,190
9/21 (G2A	W	8 - 4	Wade	Reyes	23,379	7/23(0		W		Zambrano	Urbina	32,729
9/22	Α	L	2 - 11	Schourek	Santana	20,399	7/24	A	W	9-5	Colome	Castillo	32,969
9/23	Α	L	4 - 5	Avery	Rekar	23,240	7/25 9/9	H	Ŀ	3 - 6	Martinez Lowe	DeLosSanto Sturtze	s 33,439 10.557
1999	H/A	W-L	SCORE	WINNER	LOCED	ATTENDANCE	9/10	H	\t/	1 - 12	Burkett	Kennedy	10,337
				_			9/11	H	77	3-6	Martinez	Wilson	12,415
4/9	Н	Ļ	1-4	Portugal	Arrojo	35,709	9/12	T/H	Ž.	3-6	Wakefield	Yan	10,149
4/10	Н	L	3 - 5	Martinez	Santana	26,324	9/27	A	ΛĪ	Ĭ - 6	Burkett	Wilson	32,423
4/11	H	W	5 - 4	Aldred	Lowe	19092	9/28	A	w	9-6	Zambrano	Howry	32,623
4/16	A	W	6-2	Rekar	Wakefiel		9/29	Α	L	8-11	Castillo	Alvarez	32,194
4/17	Α	L	5 - 8	Portugal	Saunders		2003		W-L	SCORE			TENDANCE
4/18	A	W	5 - 1	Witt	Rapp	27,589			/-				
4/19	A	W	4 - 1	Arrojo	Saberhag		3/31	H	W	6-4	McClung	Fox	34,391
6/30	A)Hernandez	Wasdin	27,961	4/I 4/2	H	Ļ	8 - 9(16)		Sosa	11,524
7/I 7/5	H		12 - 3	Alvarez	Cho	29,270	4/2	H	L	5 - 7 5 - 14	Lowe Fossum	Parque Piorprode	10,058 12,110
7/5 7/6	H	L W	6-4	Portugal	Rekar Wasdin	21,967	4/15	Ä	Ĺ	5-6	Timlin	Bierbrodt Levine	29,617
7/6	Н	W	3 - 2	Lopez		17,309 20,959	4/16	Ä	Ĺ	4-6	Fox	Carter	26,688
7/7	H	W	3 - 2	Eiland Witt	Martinez Rose	21,160	4/17	Â	ī	0-6	Martinez	Kennedy	30,909
-							7/1	Ĥ	w	4 - 3(11)		Lyon	12,122
2000	H/A	W-L	SCORE	WINNER	LOSER	ATTENDANCE	7/2	H	L	4-5	Martinez	Ćolome	14,345
5/5	Α	L	3 - 5	R. Martinez	Eiland	32,479	7/3	Н	W	6 - 5(10)	Harper	Timlin	12,838
5/6	Α	W	1-0	Trachsel	P. Martin	ez 32,497	7/23	Α	L	4 - 10	Wakefield	Harper	33,446
5/7	Α	L	7-9	Fassero	Rekar	32,336	7/24	Α		15 - 9	Zambrano	Mendoza	33,521
8/14	Α	L	3 - 7	Lowe	Taylor	32,174	9/15	A	Ļ	2 - 8	Lowe	Sosa	33,389
8/15	Α	W	3 - I	Sturtze	Fassero	33,015	9/16	A	L	2 - 3	Martinez	Harper	33,618
8/16	Α	L	3 - 4	Arrojo	Wilson	31,467	9/17	Ą	W	7 - 0	Zambrano	Suppan	33,806
8/28	Н	W	5 - 2	Rekar	Pichardo	17,721	9/18	Α	Ļ	3 - 4	Wakefield	Bell	34,042
8/29	Н	L	0 - 8	Martinez	Eiland	17,450	9/26 9/27	H	L W	2 - 7 5 - 4	Burkett	Gonzalez	21,240
8/30	Н	W	3 - I	Lopez	Fassero	15,043	9/27	H	W	3 - 1 3 - I	Gaudin Zambrano	Suppan Lyon	25,635 24,138
9/29	Н	W	8 - 6	Yan	Carrasco		-					,	
9/30	Н	L	2 - 4	Cormier	Hernand		2004	H/A	W-L	SCORE	WINNER	LOSER AT	TENDANCE
10/1	Н	W	3 - 2(10)	Wheeler	Crousho	re 28,043	4/28	Α	L	0 - 6	Schilling	Abbott	35,120
2001	H/A	W-L	SCORE	WINNER	LOSER	ATTENDANCE	4/29	A	L	0 - 4	Kim	Zambrano	35,614
4/6	Α	L	4 - 11	Wakefield	Rupe	33.525	4/29	A	L	3 - 7	Lowe	Moss	35,441
4/7	Â	Ĺ	2-6	Crawford	Harper	31,660	5/18	Н	Ļ	3 - 7	Wakefield	Hendrickson	
4/8	Â	Ē	0 - 3	Martinez	Lopez	31,383	5/19	H	L W	I -4 9 -6	Schilling	Bell	13,960
4/17	H	Ē	0 - 10	Ohka	Harper	17.416	5/20	Н	L	9-6 3-6	Sosa	Lowe	12,401
4/18	Н	L	1-9	Arrojo	Sturtze	14,954	8/2 8/3	H	Ŀ	2-5	Wakefield Schilling	Hendrickson Bell	20,882
4/19	Н	L	3 - 8	Martinez	Wilson	20,289	8/4	H	W	5 - 4	Harper	Arroyo	18.133
6/19	Н	L	4 - 5	Wakefield	Rekar	12,950	8/9	Ä	w	8-3	Halama	Schilling	35,172
6/20	Н	Ļ	2 - 8	Garces	Rupe	12,520	8/10	A	ï	4 - 8	Arroyo	Sosa	35,171
6/21	H	L	4 - 7	Beck	Yan	15,603	8/11	Ä	Ē	4 - 14	Lowe	Brazelton	35,091
6/25	A	Ļ	8 - 12	Cone	Rupe	32,854	8/12	A	Ē	0 - 6	Martinez	Hendrickson	
6/26	A	L	6 - 7	Beck	Zambrar		9/14	Α	W	5 - 2	Kazmir	Martinez	35,118
6/27	A	W	9-7	Creek	Schourel		9/15	Α	L	6 - 8	Myers	Nunez	35,105
6/28 9/18	A	W	4 - 3 2 - 7	Colome	Lowe	33,433 30,909	9/16	Α	L	4 - 11	Schilling	Hendrickson	
9/18	A		12 - 2	Nomo Wilson	Sturtze Cone	30,909 29,627	9/27	Н	L	3 - 7	Arroyo	Sosa	17,602
9/20	Â	L	12-2	Arrojo	Creek	29,527	9/28	Н	L	8 - 10(10) Mendoza	Baez	20,116
10/1	Ĥ		10-3	Sturtze	Cone	10.775	9/29	Н	W	9 - 4	Waechter	Martinez	21,274
10/2	H		10 - 3	Wilson	Fossum	11,266							
10/3	H	Ĺ	3 - 10	Lowe	Rupe	10,985							

WIN STREAK	4, 4/18/99-7/1/99
LOSS STREAK	11,4/6/01-6/26/01
MOST RUNS GAME	15, 7/24/03 at Bos
MOST RUNS ALLOWED, GAME	22, 7/23/02 G1 at Bos
MOST HITS,GAME	21, 7/24/03 at Bos
MOST HITSALLOWED, GAME	19, 7/23/02 G1 at Bos
MOST RUNS, INNING	8, 9/19/01, at Bos, 6th inn
MOST RUNS ALLOWED, INNING	10 7/23/02 GL at Bos 3rd inn

Year	Overall W-L	Home W-L	Road W-L
1998	3-9	2-4	1-5
1999	9-4	4-3	5-I
2000	6-6	4-2	2-4
2001	5-14	2-7	3-7
2002	3-16	0-10	3-6
2003	7-12	5-5	2-7
2004	5-14	3-6	2-8
Total	38-75	20-37	18-38

CHICAGO WHITESOX

ALL-TIMERESULTS

1998	LI/A	W-L	CCODE	WINNER	LOSER	ATTENDANCE
						7
4/3	Н	L	4 - 10	Baldwin	Gorecki	31,816
4/4	Н	W	8 - 2	Springer	Eyre	36,599
4/5	H	W	5 - 0	Alvarez	Bere	33,733
4/10	Α	L	0 - 3	Sirotka	Saunders	13,563
4/11	Α	W	5 - I	Gorecki	Bere	17,332
4/12	Α	W	4 - I	Alvarez	Navarro	14,004
7/28	Α	L	I - 4	Baldwin	Arrojo	18,402
7/29	Α	W	7 - 2	Saunders	Parque	17,387
8/3	Н	L	I - 6	Baldwin	Arrojo	24,698
8/4	Н	L	6 - 8	Castillo	Saunders	24,866
8/5	Н	W	7 - 3	Hernandez	Howry	24,814
1999	H/A	W-L	SCORE	WINNER	LOSER	ATTENDANCE
4/28	Α	L	7 - 10	Parque	Rekar	
4/28	Α	L	1-9	Snyder	Saunders	10,300
4/29	Α	W	4 - I	Alvarez	Sirotka	10,022
6/14	Α	L	7 - 9	Snyder	Alvarez	15,457
6/15	Α	W	3 - 2	Rupe	Baldwin	11,347
6/16	Α	L	2 - 3(11)	Lowe	Charlton	10,903
8/23	Н	L	2 - 10	Baldwin	Witt	15,386
8/24	Н	W	6 - 5	Alvarez	Parque	15,425
8/25	Н	L	1-6	Foulke	Rupe	15,468
8/26	Н	W	9 - 7	White	Snyder	16,475
2000	H/A	W-L	SCORE	WINNER	LOSER	ATTENDANCE
4/11	Н	L	6 - 13	Parque	Yan	13,639
4/12	H	Ĺ	1 - 7	Baldwin	Wheeler	14.034
		_		Baldwin Mecir	Wheeler Sturtze	14,034 15.464
4/13	Н	L	6 - 5(12)	Mecir	Wheeler Sturtze Wilson	15,464
4/13 8/11	Н	Ĺ	6 - 5(12) 5 - 6	Mecir Buerhle	Sturtze	15,464 18,370
4/13 8/11 8/12	H	L W L	6 - 5(12) 5 - 6	Mecir Buerhle Buerhle	Sturtze Wilson Hernande	15,464 18,370 ez 27,538
4/13 8/11 8/12 8/13	HHHH	W L L	6 - 5(12) 5 - 6 4 - 5(10)	Mecir Buerhle	Sturtze Wilson	15,464 18,370
4/13 8/11 8/12 8/13 8/18	HHHHH	W L L	6 - 5(12) 5 - 6 4 - 5(10) 5 - 3	Mecir Buerhle Buerhle Lopez	Sturtze Wilson Hernande Howry	15,464 18,370 ez 27,538 19,685
4/12 4/13 8/11 8/12 8/13 8/18 8/19 8/20	HHHHA	L W L W L	6 - 5(12) 5 - 6 4 - 5(10) 5 - 3 2 - 5	Mecir Buerhle Buerhle Lopez Garland	Sturtze Wilson Hernande Howry Rekar	15,464 18,370 27,538 19,685 25,160 38,926
4/13 8/11 8/12 8/13 8/18 8/19 8/20	HHHHAA	L W L W L L	6-5(12) 5-6 4-5(10) 5-3 2-5 0-7	Mecir Buerhle Buerhle Lopez Garland Sirotka	Sturtze Wilson Hernande Howry Rekar Lopez	15,464 18,370 ez 27,538 19,685 25,160
4/13 8/11 8/12 8/13 8/18 8/19 8/20	H H H H A A A	L W L W L W	6-5(12) 5-6 4-5(10) 5-3 2-5 0-7 12-11	Mecir Buerhle Buerhle Lopez Garland Sirotka Yan	Sturtze Wilson Hernande Howry Rekar Lopez Foulke Parque	15,464 18,370 27,538 19,685 25,160 38,926 27,744
4/13 8/11 8/12 8/13 8/18 8/19 8/20 8/21	H H H A A A	W L W L L W W	6-5(12) 5-6 4-5(10) 5-3 2-5 0-7 12-11	Mecir Buerhle Buerhle Lopez Garland Sirotka Yan Sturtze	Sturtze Wilson Hernande Howry Rekar Lopez Foulke Parque	15,464 18,370 ez 27,538 19,685 25,160 38,926 27,744 31,744 ATTENDANCE
4/13 8/11 8/12 8/13 8/18 8/19 8/20 8/21 2001 8/3	H H H H A A A	W L L W W W W W W W W W W W W W W W W W	6 - 5(12) 5 - 6 4 - 5(10) 5 - 3 2 - 5 0 - 7 12 - 11 11 - 4 SCORE	Mecir Buerhle Buerhle Lopez Garland Sirotka Yan Sturtze WINNER	Sturtze Wilson Hernande Howry Rekar Lopez Foulke Parque LOSER Bierbrode	15,464 18,370 27,538 19,685 25,160 38,926 27,744 31,744 ATTENDANCE 19,330
4/13 8/11 8/12 8/13 8/18 8/19 8/20 8/21	H H H H A A A A	W L L W W W W	6-5(12) 5-6 4-5(10) 5-3 2-5 0-7 12-11 11-4 SCORE 0-4	Mecir Buerhle Buerhle Lopez Garland Sirotka Yan Sturtze WINNER Buehrle	Sturtze Wilson Hernande Howry Rekar Lopez Foulke Parque LOSER Bierbrodi Kennedy	15,464 18,370 ≥z 27,538 19,685 25,160 38,926 27,744 31,744 ATTENDANCE 1,9330 28,952
4/13 8/11 8/12 8/13 8/18 8/19 8/20 8/21 2001 8/3 8/4 8/5	H H H H A A A A A	W L L W W W L L W W W W W W W W W W W W	6 - 5(12) 5 - 6 4 - 5(10) 5 - 3 2 - 5 0 - 7 12 - 11 11 - 4 SCORE 0 - 4 6 - 8 6 - 4	Mecir Buerhle Buerhle Lopez Garland Sirotka Yan Sturtze WINNER Buehrle Biddle Zambrano	Sturtze Wilson Hernande Howry Rekar Lopez Foulke Parque LOSER Bierbrodt Kennedy Howry	15,464 18,370 19,685 25,160 38,926 27,744 31,744 ATTENDANCE 21,935 28,952 21,443
4/13 8/11 8/12 8/13 8/18 8/19 8/20 8/21 2001 8/3 8/4 8/5 8/6	H H H H A A A A A A A A A	W L L W W W L L L L L L L L L L L L L L	6-5(12) 5-6 4-5(10) 5-3 2-5 0-7 12-11 11-4 SCORE 0-4 6-8 6-4 2-5	Mecir Buerhle Buerhle Lopez Garland Sirotka Yan Sturtze WINNER Buehrle Biddle Zambrano Wright	Sturtze Wilson Hernande Howry Rekar Lopez Foulke Parque LOSER Bierbrode Kennedy Howry Wallace	15,464 18,370 2z 27,538 19,685 25,160 38,926 27,744 31,744 ATTENDANCE 19,330 28,952 21,443 26,944
4/13 8/11 8/12 8/13 8/18 8/19 8/20 8/21 2001 8/3 8/4	H H H H A A A A A A A A	WL L W W L L W L L W L	6 - 5(12) 5 - 6 4 - 5(10) 5 - 3 2 - 5 0 - 7 12 - 11 11 - 4 SCORE 0 - 4 6 - 8 6 - 4	Mecir Buerhle Buerhle Lopez Garland Sirotka Yan Sturtze WINNER Buehrle Biddle Zambrano	Sturtze Wilson Hernande Howry Rekar Lopez Foulke Parque LOSER Bierbrodt Kennedy Howry	15,464 18,370 19,685 25,160 38,926 27,744 31,744 ATTENDANCE 21,935 28,952 21,443

2002	H/A	W-L	SCORE	WINNER	LOSER	ATTENDANCE
8/2	Н	L	5 -8(12)	Wunsch	Colome	10,823
8/3	Н	W	6-2	Wilson	Ritchie	11,963
8/4	Н	W	10 - 3	Kennedy	Buerhle	11,809
8/5	Н	L	3 - 4	Foulke	Yan	10,769
8/23	Α	W	8 - 2	Sturtze	Garland	27,988
8/24	Α	L	2 - 5	Wright	Wilson	24,580
8/25	Α	L	3 - 8	Glover	Kennedy	20,340
2003	H/A	W-L	SCORE	WINNER	LOSER	ATTENDANCE
7/4	Н	W	4-3	Colome	Koch	9,493
7/5	H,	W	3 - 2	Sosa	Loaiza	13,365
7/6	H	L	3 - 11	Buehrle	Standridg	ge 11,683
7/25	A		2 - 7	Loaiza	Sosa	22,617
7/26	Α	W	10-6	Malaska	White	29,633
7/27	Α	L	1-9	Colon	Kennedy	28,027
2004	H/A	W-L	SCORE	WINNER	LOSER	ATTENDANCE
4/16	Н	W	3 - 0	Abbott	Wright	12,108
4/17	H/	_L	⊺I/⊦4	Schoeneweis	s Zambran	io 14,302
4/18	Н	L	0 - 5	Loaiza	Gonzalez	12,072
4/23	Α	L	2 - 3(10)	Koch	Baez	12,049
4/23			4 1 1	VA7	14/ 11/	170/2
4/24	Α	W	4 - I	Waechter	Wright Miller	17,062

Year	Overall W-L	Home W-L	Road W-L
1998	6-5	3-3	3-2
1999	4-6	2-2	2-4
2000	4-6	2-4	2-2
2001	2-5	1-2	1-3
2002	3-4	2-2	1-2
2003	3-3	2-1	1-2
2004	2-4	1-2	1-2
Total	24-33	13-16	11-17

WIN STREAK	2, 5 times, latest 7/4/03-7/5/03
LOSS STREAK	3, 2 times, latest 4/17-23/04
MOST RUNS GAME	12, 8/20/00 at Chicago
MOST RUNS ALLOWED, GAME	13, 4/11/00 at Tampa Bay
MOST HITS,GAME	17, 8/4/02 at Tampa Bay
MOST HITSALLOWED, GAME	18, 4/11/00 at Tampa Bay
MOST RUNS, INNING	
MOST RUNS ALLOWED, INNING	

CLEVELANDINDIANS

ALL-TIMERESULTS

5/2 A L 1 - 5 Ogea Saunders 42,525 5/3 A L 8 - 10 Mesa Hernandez 42,597 5/11 H W 4 - 2 Arrojo Burba 30,194 5/12 H W 6 - 5(14) Santana Jackson 30,194 8/7 H L 1 - 5 Gooden Alvarez 32,254 8/8 H L 2 - 6 Nagy Rekar 37,108 8/9 H W 2 - 1 Mecir Assenmacher 36,641 8/17 A L 3 - 4 Colon Alvarez 43,139 8/18 A L 2 - 4 Gooden Rekar 42,967 1999 H/AW-L SCORE WINNER LOSER ATTENDACE 5/7 A L 1 - 2 Wagner Mecir 40,601 5/8 A W 7 - 6 Rekar Nagy	1998	H/A	W-L	SCORE	WINNER	LOSER AT	TENDANCE
5/3 A L 8 - 10 Mesa Hernandez 42,597 5/11 H W 4 - 2 Arrojo Burba 30,194 5/11 H W 4 - 2 Arrojo Burba 30,194 8/7 H L 1 - 5 Gooden Alvarez 32,254 8/8 H L 2 - 6 Nagy Rekar 37,108 8/8 H W 2 - 1 Mecir Assenmacher 36,641 8/17 A L 3 - 4 Colon Alvarez 43,139 8/18 A L 2 - 4 Gooden Rekar 42,967 1999 H/AWL SCORE WINNER LOSER ATTENDANCE 5/8 A W 7 - 6 Rekar Nagy 40,590 5/9 A L 4 - 5 Wright Alvarez 42,835 8/6 H W 4 - 2 Yan Burba 34,623 8/7 H L 10 - 15 Nagy Witt 39,512 8/8 H W 5 - 3 Alvarez Wright 33,052 8/27 A L 1 - 2 Burba Arrojo 43,303 8/28 A L 0 - 3 Nagy Witt 43,190 8/29 A W 6 - 4 Alvarez Haney 43,151 2000 H/AWL SCORE WINNER LOSER ATTENDANCE 4/7 H L 5 - 14 Wright Guzman 40,329 4/7 H L 5 - 14 Wright Guzman 40,329 4/8 H L 4 - 6 Burba Arrojo 43,303 8/29 A W 6 - 4 Alvarez Haney 43,151 2000 H/AWL SCORE WINNER LOSER ATTENDANCE 4/7 H L 5 - 14 Wright Guzman 40,329 4/8 H L 4 - 6 Burba Guzman 40,329 4/8 H L 4 - 6 Burba Guzman 40,329 8/1 H L 5 - 14 Wright Guzman 40,329 8/2 H L 3 - 5 Karsay Creek Wickman 24,481 8/2 H L 3 - 5 Karsay Creek Lopez 21,703 8/3 H L 1 - 5 Bere Lopez 21,703 8/4 A L 1 - 5 Bere Lopez 42,628 8/5 H L 3 - 5 Karsay Creek Karsay 42,709 2001 H/AWL SCORE WINNER LOSER ATTENDANCE 5/5 H L 4 - 9 Speier Wilson 14,484 5/6 H L 3 - 6 Finley Harper 42,742 5/6 H L 4 - 9 Speier Wilson 14,487 5/6 H L 5 - 10 Rodriguez Rekar 42,009 5/11 A L 6 - 10 Rodriguez Rekar 42,009	5/1		L	5 - 7	Colon	Springer	42,712
S/II	5/2				Ogea	Saunders	42,525
Solid	5/3				Mesa	Hernandez	42,597
8/7 H L 1 - 5 Gooden Alvarez 32,254 8/8 H L 2 - 6 Nagy Rekar 37,108 8/9 H W 2 - 1 Mecir Assenmacher 36,641 8/17 A L 3 - 4 Colon Alvarez 43,139 8/18 A L 2 - 4 Gooden Rekar 42,967 1999 H/AWL SCORE WINNER LOSER ATTENDANCE 5/7 A L 11 - 20 Wagner Mecir 40,601 5/8 A W 7 - 6 Rekar Nagy 40,590 5/9 A L 4 - 5 Wright Alvarez 42,835 8/6 H W 4 - 2 Yan Burba 34,623 8/7 H L 10 - 1 Nagy Witt 33,052 8/17 H L 10 - 3 Nagy Witt 43,190 </td <td>5/11</td> <td>Н</td> <td></td> <td>4 - 2</td> <td>Arrojo</td> <td>Burba</td> <td>30,194</td>	5/11	Н		4 - 2	Arrojo	Burba	30,194
8/8 H L 2 - 6 Nagy Rekar 37,108 8/9 H W 2 - 1 Mecir Assenmacher 36,641 8/17 A L 3 - 4 Colon Alvarez 43,139 8/18 A L 2 - 4 Gooden Rekar 42,967 1999 H/AWL SCORE WINNER LOSER ATTENDANCE 5/7 A L 11 - 20 Wagner Mecir 40,601 5/8 A W 7 - 6 Rekar Nagy 40,590 5/9 A L 4 - 5 Wright Alvarez 42,835 8/6 H W 4 - 2 Yan Burba 34,623 8/7 H 1 0 - 1 Nagy Witt 39,512 8/8 H W 5 3 Alvarez Wright 33,032 8/27 A L 1 - 2 Burba Arrojo 43,193	5/12		W	6 - 5(14)	Santana	Jackson	30,194
8/9	8/7		L	1 - 5	Gooden	Alvarez	32,254
8/17	8/8				Nagy	Rekar	37,108
No. No.	8/9						
	8/17		L				
5/7	8/18			2 - 4		Rekar	42,967
Nagy 1,590	1999	H/A	W-L	SCORE	WINNER	LOSER AT	TENDANCE
5/9 A L 4 - 5 Wright Alvarez 42,835 8/6 H W 4 - 2 Yan Burba 34,623 8/7 H L 1 - 1 - 1 Nagy Witt 39,512 8/8 H W 5 - 3 Alvarez Wright 33,052 8/27 A L 1 - 2 Burba Arrojo 43,303 8/28 A L 0 - 3 Nagy Witt 43,193 8/29 A W 6 - 4 Alvarez Haney 43,151 2000 H/AWL SCORE WINNER LOSER ATTENDANCE 4/7 H L 5 - 14 Wright Guzman 40,329 4/8 H L 4 - 6 Burba Trachsel 30,177 4/9 H L 4 - 17 Colon Rupe 21,357 8/1 H L 5 - 5 Karsay Creek Kicman	5/7			11 - 20	Wagner		
8/6 H W 4 - 2 Yan Burba 34,623 8/7 H L 10 - 15 Nagy Witt 39,512 8/8 H W 5 - 3 Alvarez Wright 33,052 8/27 A L I - 2 Burba Arrojo 43,303 8/28 A L 0 - 3 Nagy Witt 43,190 8/29 A W 6 - 4 Alvarez Haney 43,151 2000 H/AW-L SCORE WINNER LOSER ATTENDANCE 4/7 H L 5 - 14 Wright Guzman 40,329 4/8 H L 4 - 6 Burba Trachsel 30,177 4/9 H L 4 - 6 Burba Trachsel 30,177 4/9 H L 4 - 1 5 Bree Lopez 2,481 8/1 H L 5 - 5 Creek Wickman	5/8				Rekar		
8/7 H L 10 - 15 Nagy Witt 39,512 8/8 H W 5 - 3 Alvarez Wright 33,052 8/27 A I - 2 Burba Arrojo 43,303 8/28 A L 0 - 3 Nagy Witt 43,190 8/29 A W 6 - 4 Alvarez Haney 43,151 2000 H/AW-L SCORE WINNER LOSER ATTENDANCE 4/7 H L 5 - 14 Wright Guzman 40,329 4/8 H L 4 - 6 Burba Trachsel 30,177 4/9 H L 4 - 17 Colon Rupe 21,357 8/1 H W 6 - 5 Creek Wickman 24,481 8/2 H L 3 - 5 Karsay Creek L,902 21,703 9/4 A L 1 - 5 Bere Lopez 24,	5/9				Wright	Alvarez	
8/8 H W 5 - 3 Alvarez Wright 33,052 8/27 A L 1 - 2 Burba Arrojo 43,303 8/28 A L 0 - 3 Nagy Witt 43,190 8/29 A W 6 - 4 Alvarez Haney 43,151 2000 H/AW-L SCORE WINNER LOSER ATTENDANCE 4/7 H L 5 - 14 Wright Guzman 40,329 4/8 H L 5 - 14 Wright Guzman 40,329 4/9 H L 4 - 6 Burba Trachsel 30,177 4/9 H L 4 - 7 Colon Rupe 21,357 8/1 H L 3 - 5 Karsay Creek H6,909 8/2 H L 3 - 5 Karsay Creek 16,909 9/4 A L 1 - 5 Bere Lopez 42,628	8/6						
8/27 A L 1 - 2 Burba Arrojo 43,303 8/28 A L 0 - 3 Nagy Witt 43,190 8/29 A W 6 - 4 Alvarez Haney 43,151 2000 H/AWL SCORE WINNER LOSER ATTENDANCE 4/7 H L 5 - 14 Wright Guzman 40,329 4/8 H L 4 - 6 Burba Trachsel 30,177 4/9 H L 4 - 17 Colon Rupe 21,357 8/1 H W 6 - 5 Creek Wickman 24,818 8/2 H L 3 - 5 Karsay Creek 16,909 8/3 H L 1 - 5 Burba Lopez 21,703 9/5 A L 4 - 7 Bere Fiore 42,628 9/6 A L 2 - 6 Finley Harper 42,742 <td></td> <td></td> <td></td> <td></td> <td></td> <td></td> <td></td>							
8/28 A L 0 - 3 Nagy Witt 43,190 8/29 A W 6 - 4 Alvarez Haney 43,151 2000 H/AWL SCORE WINNER LOSER ATTENDANCE 4/7 H L 5 - 14 Wright Guzman 40,329 4/8 H L 4 - 6 Burba Trachsel 30,177 4/9 H L 4 - 17 Colon Rupe 21,357 8/1 H W 6 - 5 Creek Wickman 24,481 8/2 H L 3 - 5 Karsay Creek 16,909 8/3 H L 1 - 5 Burba Lopez 21,703 9/4 A L 1 - 5 Bere Lopez 42,628 9/5 A L 4 - 3 Bere Fiore 42,628 9/7 A W 4 - 3 Rekar Karsay 42,709	8/8						
8/29 A W 6-4 Alvarez Haney 43,151 2000 H/AW-L SCORE WINNER LOSER ATTENDANCE 4/7 H L 5-14 Wright Guzman 40,329 4/8 H L 4-6 Burba Trachsel 30,177 4/9 H L 4-7 Colon Rupe 21,357 8/1 H L 5-5 Creek Wickman 24,481 8/2 H L 3-5 Karsay Creek 16,909 8/3 H L 1-5 Bere Lopez 21,703 9/4 A L 1-5 Burba Fiore 42,662 9/5 A L 4-7 Bere Fiore 42,742 9/7 A W 4-3 Rekar Karsay 42,709 2001 H/AW-L SCORE WINNER LOSER ATTENDANCE <							
2000 H/AW-L SCORE WINNER LOSER ATTENDANCE 4/7 H L 5 - 14 Wright Guzman 40,329 4/8 H L 4 - 6 Burba Trachsel 30,177 4/9 H L 4 - 17 Colon Rupe 21,357 8/1 H W 6 - 5 Creek Wickman 24,481 8/2 H L 3 - 5 Karsay Creek 16,909 8/3 H L 1 - 5 Bere Lopez 21,703 9/4 A L 1 - 5 Burba Lopez 21,703 9/5 A L 4 - 7 Bere Fiore 42,660 9/6 A L 2 - 6 Finley Harper 42,742 9/7 A W 4 - 3 Rekar Karsay 42,709 2001 H/AWL SCORE WINNER LOSER ATTENDANCE							
4/7 H L 5 - 14 Wright Guzman 40,329 4/8 H L 4 - 6 Burba Trachsel 30,177 4/9 H L 4 - 6 Burba Trachsel 30,177 4/9 H L 4 - 17 Colon Rupe 21,358 8/1 H W 6 - 5 Creek Wickman 24,818 8/2 H L 3 - 5 Karsay Creek 16,909 8/3 H L 1 - 5 Bere Lopez 21,703 9/4 A L 1 - 5 Burba Lopez 21,703 9/5 A L 4 - 7 Bere Fiore 42,628 9/5 A L 4 - 7 Bere Fiore 42,660 9/7 A W 4 - 3 Rekar Karsay 42,709 2001 H/AWL SCORE WINNER LOSER ATTENDANCE	8/29	Α	W	6 - 4	Alvarez	Haney	43,151
4/8 H L 4 - 6 Burba Trachsel 30,177 4/9 H L 4 - 17 Colon Rupe 21,357 8/1 H W 6 - 5 Creek Wickman 24,481 8/2 H L 3 - 5 Karsay Creek 16,909 8/3 H L 1 - 5 Bere Lopez 21,703 9/4 A L 1 - 5 Burba Lopez 42,628 9/5 A L 4 - 7 Bere Fiore 42,626 9/6 A L 2 - 6 Finley Harper 42,742 9/7 A W 4 - 3 Rekar Karsay 42,702 2001 H/AWL SCORE WINNER LOSER ATTENDANCE 5/4 H L 6 - 8 Colon Lopez 14,287 5/5 H L 4 - 9 Speier Wilson 14,444	2000	H/A	W-L	SCORE	WINNER	LOSER AT	TENDANCE
4/9 H L 4-I7 Colon Rupe 21,357 8/I H W 6-5 Creek Wickman 24,481 8/2 H L 3-5 Karsay Creek L6,909 8/3 H L 1-5 Bere Lopez 21,703 9/4 A L 1-5 Burba Lopez 42,628 9/5 A L 2-6 Finley Harper 42,640 9/6 A L 2-6 Finley Harper 42,742 9/7 A W 4-3 Rekar Karsay 42,709 2001 H/AWL SCORE WINNER LOSER ATTENDANCE 5/4 H L 6-8 Colon Lopez 14,287 5/5 H L 4-9 Speier Wilson 14,444 5/6 H L 3-10 Finley Creek 17,759	2000	11/7			147 1 1 .		
8/1 H W 6-5 Creek Wickman 24,481 8/2 H L 3-5 Karsay Creek 16,909 8/3 H L 1-5 Bere Lopez 21,703 9/4 A L 1-5 Burba Lopez 42,628 9/5 A L 4-7 Bere Fiore 42,660 9/6 A L 2-6 Finley Harper 42,742 9/7 A W 4-3 Rekar Karsay 42,709 2001 H/AW-L SCORE WINNER LOSER ATTENDANCE 5/4 H L 6-8 Colon Lopez 14,287 5/5 H L 4-9 Speier Wilson 14,444 5/6 H L 3-10 Finley Creek 17,759 5/11 A L 6-10 Rodriguez Rekar 42,009	4/7		L	5 - 14	VVright	Guzman	40,329
8/2 H L 3 - 5 Karsay Creek 16,909 8/3 H L 1 - 5 Bere Lopez 21,703 9/4 A L 1 - 5 Burba Lopez 42,628 9/5 A L 4 - 7 Bere Fiore 42,660 9/6 A L 2 - 6 Finley Harper 42,742 9/7 A W 4 - 3 Rekar Karsay 42,702 9/7 A W 4 - 3 Rekar Karsay 42,702 9/7 A W 4 - 3 Rekar Karsay 42,702 9/7 A W 4 - 3 Rekar Karsay 42,702 9/7 A W 4 - 3 Rekar Millon 42,702 9/7 A W 4 - 3 Rekar Colon Lopez 5/4 H L 6 - 9 Speier Wilson 14,444<	4/7 4/8	H	L	4 - 6	Burba		30,177
8/3 H L 1 - 5 Bere Lopez 21,703 9/4 A L 1 - 5 Burba Lopez 42,628 9/5 A L 2 - 6 Finley Harper 42,628 9/6 A L 2 - 6 Finley Harper 42,742 9/7 A W 4 - 3 Rekar Karsay 42,709 2001 H/AWL SCORE WINNER LOSER ATTENDANCE 5/4 H L 6 - 8 Colon Lopez 14,287 5/5 H L 4 - 9 Speier Wilson 14,444 5/6 H L 3 - 10 Finley Creek 17,759 5/11 A L 6 - 10 Rodriguez Rekar 42,009 5/12 A L 0 - 8 Finley Rose 40,399	4/7 4/8 4/9	H H H	L L	4 - 6 4 - 17	Burba	Trachsel Rupe	30,177
9/4 A L 1 - 5 Burba Lopez 42,628 9/5 A L 4 - 7 Bere Fiore 42,660 9/6 A L 2 - 6 Finley Harper 42,742 9/7 A W 4 - 3 Rekar Karsay 42,709 2001 H/AW-L SCORE WINNER LOSER ATTENDANCE 5/4 H L 6 - 8 Colon Lopez 14,287 5/5 H L 4 - 9 Speier Wilson 14,444 5/6 H L 3 - 10 Finley Creek 17,759 5/11 A L 6 - 10 Rodriguez Rekar 42,009 5/12 A L 0 - 8 Finley Rose 40,399	4/7 4/8 4/9 8/1	H H H	L L W	4 - 6 4 - 17 6 - 5	Burba Colon Creek	Trachsel Rupe Wickman	30,177 21,357 24,481
9/5 A L 4-7 Bere Fiore 42,660 9/6 A L 2-6 Finley Harper 42,742 9/7 A W 4-3 Rekar Karsay 42,709 2001 H/AWL SCORE WINNER LOSER ATTENDANCE 5/4 H L 6-8 Colon Lopez 14,287 5/5 H L 4-9 Speier Wilson 14,444 5/6 H L 3-10 Finley Creek 17,759 5/11 A L 6-10 Rodriguez Rekar 42,009 5/12 A L 0-8 Finley Rose 40,399	4/7 4/8 4/9 8/1 8/2	H H H	L W L	4 - 6 4 - 17 6 - 5 3 - 5	Burba Colon Creek	Trachsel Rupe Wickman	30,177 21,357 24,481 16,909
9/6 A L 2 - 6 Relar Finley Relar Harper Karsay 42,742 42,709 2001 H/AW-L SCORE WINNER LOSER ATTENDANCE 5/4 H L 6 - 8 Colon Lopez 14,287 5/5 H L 4 - 9 Speier Wilson 14,444 5/6 H L 3 - 10 Finley Creek 17,759 5/11 A L 6 - 10 Rodriguez Rekar 42,009 5/12 A L 0 - 8 Finley Rose 40,399	4/7 4/8 4/9 8/1 8/2 8/3	HHHHH	L W L L	4-6 4-17 6-5 3-5 1-5	Burba Colon Creek Karsay	Trachsel Rupe Wickman Creek	30,177 21,357 24,481 16,909
9/7 A W 4 - 3 Rekar Karsay 42,709 2001 H/AW-L SCORE WINNER LOSER ATTENDANCE 5/4 H L 6 - 8 Colon Lopez 14,287 5/5 H L 4 - 9 Speier Wilson 14,444 5/6 H L 3 - 10 Finley Creek 17,759 5/11 A L 6 - 10 Rodriguez Rekar 42,009 5/12 A L 0 - 8 Finley Rose 40,399	4/7 4/8 4/9 8/1 8/2 8/3 9/4	HHHHHA	L W L L	4-6 4-17 6-5 3-5 1-5	Burba Colon Creek Karsay Bere Burba	Trachsel Rupe Wickman Creek Lopez Lopez	30,177 21,357 24,481 16,909 21,703 42,628
2001 H/AW-L SCORE WINNER LOSER ATTENDANCE 5/4 H L 6-8 Colon Lopez 14,287 5/5 H L 4-9 Speier Wilson 14,444 5/6 H L 3-10 Finley Creek 17,759 5/11 A L 6-10 Rodriguez Rekar 42,009 5/12 A L 0-8 Finley Rose 40,399	4/7 4/8 4/9 8/1 8/2 8/3 9/4 9/5	H H H H A A	L W L L L	4-6 4-17 6-5 3-5 1-5 1-5	Burba Colon Creek Karsay Bere Burba Bere	Trachsel Rupe Wickman Creek Lopez Lopez	30,177 21,357 24,481 16,909 21,703 42,628 42,660
5/4 H L 6-8 Colon Lopez 14,287 5/5 H L 4-9 Speier Wilson 14,444 5/6 H L 3-10 Finley Creek 17,759 5/11 A L 6-10 Rodriguez Rekar 42,009 5/12 A L 0-8 Finley Rose 40,399	4/7 4/8 4/9 8/1 8/2 8/3 9/4 9/5 9/6	H H H H A A A	L	4-6 4-17 6-5 3-5 1-5 1-5 4-7 2-6	Burba Colon Creek Karsay Bere Burba Bere Finley	Trachsel Rupe Wickman Creek Lopez Lopez Fiore Harper	30,177 21,357 24,481 16,909 21,703 42,628 42,660 42,742
5/5 H L 4 - 9 Speier Wilson 14,444 5/6 H L 3 - 10 Finley Creek 17,759 5/11 A L 6 - 10 Rodriguez Rekar 42,009 5/12 A L 0 - 8 Finley Rose 40,399	4/7 4/8 4/9 8/1 8/2 8/3 9/4	H H H H A A A	L	4-6 4-17 6-5 3-5 1-5 1-5 4-7 2-6	Burba Colon Creek Karsay Bere Burba Bere Finley	Trachsel Rupe Wickman Creek Lopez Lopez Fiore Harper	30,177 21,357 24,481 16,909 21,703 42,628 42,660 42,742
5/6 H L 3 - 10 Finley Creek 17,759 5/11 A L 6 - 10 Rodriguez Rekar 42,009 5/12 A L 0 - 8 Finley Rose 40,399	4/7 4/8 4/9 8/1 8/2 8/3 9/4 9/5 9/6 9/7	H H H H A A A A	L W L L L L	4-6 4-17 6-5 3-5 1-5 1-5 4-7 2-6 4-3	Burba Colon Creek Karsay Bere Burba Bere Finley Rekar	Trachsel Rupe Wickman Creek Lopez Lopez Fiore Harper Karsay	30,177 21,357 24,481 16,909 21,703 42,628 42,660 42,742 42,709
5/11 A L 6-10 Rodriguez Rekar 42,009 5/12 A L 0-8 Finley Rose 40,399	4/7 4/8 4/9 8/1 8/2 8/3 9/4 9/5 9/6	H H H H A A A	W L L L W	4-6 4-17 6-5 3-5 1-5 1-5 4-7 2-6 4-3 SCORE	Burba Colon Creek Karsay Bere Burba Bere Finley Rekar	Trachsel Rupe Wickman Creek Lopez Lopez Fiore Harper Karsay	30,177 21,357 24,481 16,909 21,703 42,628 42,660 42,742 42,709 TENDANCE
5/12 A L 0 - 8 Finley Rose 40,399	4/7 4/8 4/9 8/1 8/2 8/3 9/4 9/5 9/6 9/7	H H H H A A A H/A	W L L L W	4-6 4-17 6-5 3-5 1-5 1-5 4-7 2-6 4-3 SCORE	Burba Colon Creek Karsay Bere Burba Bere Finley Rekar WINNER	Trachsel Rupe Wickman Creek Lopez Lopez Fiore Harper Karsay LOSER AT	30,177 21,357 24,481 16,909 21,703 42,628 42,660 42,742 42,709 TENDANCE
	4/7 4/8 4/9 8/1 8/2 8/3 9/4 9/5 9/6 9/7 2001 5/4	H H H H A A A H/A	WL L L L	4-6 4-17 6-5 3-5 1-5 1-5 4-7 2-6 4-3 SCORE 6-8 4-9	Burba Colon Creek Karsay Bere Burba Bere Finley Rekar WINNER Colon Speier	Trachsel Rupe Wickman Creek Lopez Lopez Fiore Harper Karsay LOSER AT Lopez Wilson	30,177 21,357 24,481 16,909 21,703 42,628 42,660 42,742 42,709 TENDANCE 14,287 14,444 17,759
5/13 A W 7-0 Sturtze Burba 41,399	4/7 4/8 4/9 8/1 8/2 8/3 9/4 9/5 9/6 9/7 2001 5/4 5/5	H H H H A A A A H/A	WL L L L L L L L	4-6 4-17 6-5 3-5 1-5 1-5 4-7 2-6 4-3 SCORE 6-8 4-9 3-10	Burba Colon Creek Karsay Bere Burba Bere Finley Rekar WINNER Colon Speier Finley	Trachsel Rupe Wickman Creek Lopez Lopez Fiore Harper Karsay LOSER AT Lopez Wilson Creek	30,177 21,357 24,481 16,909 21,703 42,628 42,660 42,742 42,709 TENDANCE 14,287 14,444 17,759
	4/7 4/8 4/9 8/1 8/2 8/3 9/4 9/5 9/6 9/7 2001 5/4 5/5 5/6	H H H H A A A A H H H H H A A A A	L	4-6 4-17 6-5 3-5 1-5 4-7 2-6 4-3 SCORE 6-8 4-9 3-10 6-10	Burba Colon Creek Karsay Bere Burba Bere Finley Rekar WINNER Colon Speier Finley Rodriguez	Trachsel Rupe Wickman Creek Lopez Lopez Fiore Harper Karsay LOSER AT Lopez Wilson Creek Rekar	30,177 21,357 24,481 16,909 21,703 42,628 42,660 42,742 42,709 TENDANCE 14,287 14,444 17,759 42,009

		_//	١,,				
	2002	H/A	W-L	SCORE	WINNER	LOSER	ATTENDANCE
	8/6	A	/L /	2-4	Nagy	Sosa	30,302
	8/7	Α	/ Ľ 🌣	2-6	Sabathia	Sturtze	37,888
	8/8	A	W	4 - 2	Wilson	Baez	29,973
	8/13	H	1	5 - 9	Sabathia	Sturtze	11,779
Ŋ,	8/14	H	L	4 - 6	Baez	Wilson	10,455
	8/15	Н	W	4 - 3	Harper	Wohlers	10,778
	2003	H/A	W-L	SCORE	WINNER	LOSER	ATTENDANCE
	8/15	Α	h	0 - I	Sabathia	Harper	19,679
	8/16	Α	W	5 - 3	Malaska	Lee	23,397
4	8/17	Α	L	4 - 5(12)	Mulholland	Colome	21,097
	8/18	Α	W	7 - 4(13)	Carter	Mulhollai	nd 18,685
	8/22	Н	L	3 - 8	Lee	Kennedy	11,979
	8/23	Н	L	5 - 7	Sabathia	Backe	18,805
	8/24	H	\perp	5 - 7	Westbårook	Gonzalez	14,507
	2004	H/A	W-L	SCORE	WINNER	LOSER	ATTENDANCE
	5/14	Α	Ľ	7 - 8(10)	White	Carter	19,796
	5/15	Α	L	7-9`	Westbrook	Zambran	o 18,040
	5/16	Α	L	0 - 10	Sabathia	Waechte	r 19,499
	5/21	Н	W	5 - 3	Miller	Sabathia	10,213
	5/22	Н	W	6 - 3	Waechter	Westbro	ok 12,008
	5/23	Н	W	5 - 4(10)	Harper	Riske	10,555

Year	Overall W-L	Home W-L	Road W-L
1998	3-7	3-2	0-5
1999	4-5	2-1	2-4
2000	2-8	1-5	1-3
2001	1-5	0-3	1-2
2002	2-4	1-2	1-2
2003	2-5	0-3	2-2
2004	3-3	3-0	0-3
Total	17-37	10-16	7-21

WINSTREAK	3, 5/21/04 - current
LOSS STREAK	6, 8/22/03-5/16/04
MOST RUNS GAME	II, 5/7/99 at Cleveland
MOST RUNS ALLOWED, GAME	21, 5/7/99 at Cleveland
MOST HITS,GAME	15, 9/7/00 at Cleveland
MOST HITSALLOWED, GAME	21, 5/7/99 at Cleveland
MOST RUNS, INNING	
MOST PLINS ALLOWED INNING	9 4/7/00 at Tampa Bay 2nd inning

DETROITTIGERS

ALL-TIMERESULTS

					ΔZ	- 10
1998	H/A	W-L	SCORE	WINNER	LOSER	ATTENDANCE
3/31	Н	L	6-11	Thompson	Alvarez	45,369
4/ I	Н	W	11 - 8	Arrojo	Moehler	30,109
4/2	Н	W	7 - I	Yan	Worrell	28,261
4/7	Α	L	I - 3	Florie	Arrojo	45,768
7/31	Н	W	5 - I	Santana	Greising	
8/ I	Н	L	0 - 8	Moehler	Alvarez	28,130
8/2	Н	L	2 - 3	Powell	Rekar	26,120
8/28	Α	W	4 - 3	Mecir	Moehler	
8/29	Α	W	10 - 6	Springer	Thomps	
8/29	Α	L	2 - 8	Greisinger	Rekar	16,406
8/30	Α	W	10 - 5	Arrojo	Powell	14,765
1999	H/A	W-L	SCORE	WINNER	LOSER	ATTENDANCE
4/30	Н	L	5 - 7	Weaver	Arrojo	17,781
5/1	Н	W	4 - 3	Witt	Moehler	
5/2	Н	L	2 - 8	Thompson	Santana	18,996
5/3	H	W	14-6	Yan	Blair	13,157
8/16	Α	W	9 - 1	Arrojo	Weaver	21,102
8/17	Α	L	1 - 3	Mlicki	Witt	19,418
8/18	Α	W	4 - 0	Alvarez	Borkows	
9/8	Н	L	1 - 5	Mlicki	Witt	14,887
9/9	Н	W	5 - 3	Arrojo	Nitkows	-,
2000	H/A\			WINNER	LOSER	ATTENDANCE
4/14	Α	L	5 - 10	Nitkowski	Rupe	25,043
4/15	Α	W	7 - 0	Gooden	Weaver	25,969
4/16	Α	W	7-6	Hernandez	Jones	24,686
7/3	Н	L		Patterson	Hernand	
7/4	Н	L	0-11	Mlicki	Lidle	18,011
7/5	H	W	4 - I	Rekar	Weaver	14,934
7/24	A	W	4 - 2	Lopez	Nomo	28,102
7/25	A	L	4-6	Blair	Trachsel	26,271
7/26	Α	W	6-2	Yan	Weaver	32,884
200 I	H/A\	W-L	SCORE	WINNER	LOSER	ATTENDANCE
4/27	Α	L	2 - 4	Mlicki	Rupe	16,458
4/28	Α	W	7 - 3	Judd	Perisho	18,666
4/29	Α	L	I - 6	Weaver	Lopez	16,769
5/18	Н	L	2 - 18	Santos	Sturtze	10,443
5/19	Н	L	5 - 10	Holt	Lopez	11,256
5/20	Н	W	10 - 2	Wilson	Mlicki	11,759

	2002	H/A	W-L	SCORE	WINNER	LOSER A	TTENDANCE
	4/2	Н	W	9-5	Zambrano	Acevedo	38,142
	4/3	Н	W	2 - 1(12)	Colome	Farnswort	h 15,186
	4/4	Н	W	9-2	Rupe	Lima	14,204
à	4/16	Α	L	3 - 9	Lima	James	13,256
	4/17	Α	L	6 - 7	Anderson	Zambrano	10,736
	4/18	Α	W	6 - 4	Rupe	Weaver	21,971
	2003	H/A	W-L	SCORE	WINNER	LOSER A	TTENDANCE
3	5/2	Α	€W	2-0	Kennedy	Knotts	14,571
	5/3	Α	W		Levine	Ledezma	13,371
7	5/4	A	L	3 - 7	Bonderman	Sosa	12,956
3	5/9	SH	W	2 - 0	Parque	Bernero	8,894
Λ	5/10	Ή,	W	3 - I	McClung	Bonderma	
Ĭ,	5/11	H	L	2 - 9	Cornejo	Sosa	9,259
	2004	H/A	W-L	SCORE	WINNER	LOSER A	TTENDANCE
ì	9/3	Н	L	2-4	Bonderman	Kazmir	11,631
₹	9/30	H	V.	0-8	Bonderman	Brazelton	
	9/30	(H.	W	6-4	Harper	Dingman	10,309
	10/1	Α	W	4 - I	Bell	Maroth	20,612
	10/2	Α	L	1 - 5	Knotts	Kazmir	20,029
	10/3	Α	W	7 - 4	Halama	Robertson	22,471

Year	Overall W-L	Home W-L	Road W-L
1998	6-5	3-3	3-2
1999	5- 4	3-3	2-1
2000	5-4	1-2	4-2
2001	2-4	1-2	1-2
2002	4-2	3-0	1-2
2003	4-2	2-1	2-1
2004	3-3	1-2	2-1
Total	29-24	14-13	15-11

WIN STREAK	4, 5/20/01 - 4/4/02
LOSS STREAK	3, 2 times, latest 5/11/03 - 9/30/04 (G1)
MOST RUNS GAME	14, 5/3/99 at Tampa Bay
MOST RUNS ALLOWED, GAME	18, 5/18/01 at Tampa Bay
MOST HITS,GAME	18, 4/1/98 at Tampa Bay
MOST HITSALLOWED, GAME	19, 5/18/01 at Tampa Bay
MOST RUNS, INNING	
MOST RUNS ALLOWED INNING	9 5/18/01 at Tampa Ray 5th Inning

KANSASCITY ROYALS

ALL-TIMERESULTS

1998	H/A	W-L	SCORE	WINNER	LOSER	ATTENDANCE
5/5	Α	L	2 - 4	Pichardo	Alvarez	12,096
5/6	Α	W	5 - 0	Arrojo	Rusch	11,401
5/13	Н	L	0 - 4	Rapp	Saunders	25,224
5/14	Н	L	2 - 10	Belcher	Springer	24,296
8/13	Α	L		Montgomer		
8/14	Α	L	9 - 11	Haney	Arrojo	28,133
8/15	Α	W	8 - 6(11)	Mecir	Bones	18,706
8/16	Α	W	8 - 3	Santana	Belcher	16,762
8/21	Н	L		Whisenant	Yan	25,368
8/22	Н	L	2 - 3	Rosado	Alvarez	27,346
8/23	Н	L	5 - 11	Rapp	Rekar	33,123
1999	H/A	W-L	SCORE	WINNER	LOSER	ATTENDANCE
5/4	Н	L	3 - 5	Mathews	Hernande	
5/5	Н	W	10 - 7	White	Witasick	14,545
5/6	Н	W	5 - 4	Aldred	Morman	13,732
8/12	Α	W	7 - 6	Witt	Reichert	16,201
8/13	Α	L	I - 2	Service	Yan	23,835
8/14	Α	W	11 - 4	Rupe	Suppan	20,684
8/15	Α	W	5 - 3	Eiland	Suzuki	19,162
8/20	Н	W	5 - 4	Hernandez	Service	18,396
8/21	Н	W	8 - 2	Eiland	Witasick	35,769
8/22	Н	W	2 - I	Arrojo	Rosado	27,864
2000	H/A	W-L		WINNER	LOSER	ATTENDANCE
4/25	Α	L	6 - 7	Reichert	Lopez	14,667
4/26	Α	L	6 - 7	Bottalico	Lopez	14,209
7/27	Α	W	8 - 5	Rupe	Durbin	20,898
7/28	Α		10 - 3	Rekar	Stein	17,511
7/29	Α	W	2 - I	Lopez	Suzuki	29,162
7/30	Α	W	7 - 6(10)		Spradlin	16,612
8/31	Н	W	2 - I	Fiore	Suppan	13,608
9/1	Н	L	5 - 9	Meadows	Rupe	18,460
9/2	Н	L	5 - 7	Santiago	Hernande	
9/3	Н	L	2 - 8	Stein	Eiland	16,998
2001	H/A	W-L	SCORE	WINNER	LOSER	ATTENDANCE
4/24	Н	W	4 - 2	Lopez	Meadows	
4/25	Н	W	5 - 3	Wilson	Suppan	8,752
4/26	Н	L	0 - 6	Suzuki	Rekar	9,247
5/15	Α	L	2 - 6	Santiago	Wilson	12,858
5/16	Α	L	5 - 9	Hernandez	Yan	12,378
5/17	Α	L	2 - 4	Durbin	Rose	14,272

		_					
	2002	H/A	W-L	SCORE	WINNER	LOSER	ATTENDANCE
	8/9	Α	L	4 - 5(12)	May	Phelps	23,003
	8/10	Α	W	13 - 6	Zambrano	Sedlacek	18,213
	8/11	Α	L	0 - 10	Hernandez	Sosa	15,527
	8/16	Н	L	5 - 6	Bukvich	Yan	10,311
	8/17	Н	L	3 - 7	Mullen	Colome	10,892
	8/18	Н	W	8 - 6	Sturtze	Suppan	10,607
	2003	H/A	W-L	SCORE	WINNER	LOSER	ATTENDANCE
	8/1	Α	W	9-6	Backe	Lloyd	33,379
	8/2	Α	L	8 - 10	Leskanic	Malaska	38,709
	8/3	Α	L	0 - 2	Gobble	Gonzale	
	8/7	Н	W	3 - 2	Gaudin	MacDou	gal 8,834
	8/8	Н	W	4-0	Gonzalez	Appier	9,381
ĺ	8/9	Н	L	2-6	Gobble	Zambrar	no 15,957
	8/10	Н	L	3-7	Hernandez	Sosa	11,327
	2004	H/A	W-L	SCORE	WINNER	LOSER	ATTENDANCE
	7/27	Н	W	6-2	Brazelton	May	10,854
	7/28	Н	W	10 - 1	Hendrickson	Gobble	10,555
	7/29	Н	W	2 - 0	Bell	Wood	10,084
	9/10	Α	L	5 - 8	Reyes	Nunez	17,746
	9/11	Α	W	8 - 6	Bell	Serrano	17,496
	9/12	Α	W	7 - 2	Sosa	Bautista	14,015
	9/20	Н	L	3 - 6	Anderson	Sosa	8,315
	9/21	Н	W	7 - 4	Hendrickson	Camp	8,588
	9/22	Н	L	6 - 7(10)	MacDougal	Sosa	8,392

Year	Overall W-L	Home W-L	Road W-L
1998	3-8	0-5	3-3
1999	8-2	5-I	3-I
2000	5-5	1-3	4-2
2001	2-4	2-1	0-3
2002	2-4	1-2	1-2
2003	3- 4	2-2	1-2
2004	6-3	4-2	2-1
Total	29-30	15-16	14-14

WIN STREAK	5, 2 times, latest 7/27/00-8/31/00
LOSS STREAK	5, 5/15/01-8/9/02
MOST RUNS GAME	13, 8/10/02 at Kansas City
MOST RUNS ALLOWED, GAME	II, 2 times, latest 8/23/98 at Tampa Bay
MOST HITS,GAME	17, 2 times, latest 8/1/03 at Kansas City
MOST HITSALLOWED, GAME	15, 2 times, latest 8/9/02 at Kansas City
MOST RUNS, INNING	6, 8/2/03 at Kansas City, 7th inning
MOCT PUNICAL LOWER INDINA	6 Deiman latant 0/10/04 at Manage City 7th inning

LOS ANGELES ANGELS OF ANAHEIM

ALL-TIMERESULTS

200 I	H/A	W-L	SCORE	WINNER	LOSER	ATTENDANCE
4/16	Α	W	6 - 5	Saunders	Holtz	22,906
4/17	Α	L	0 - 5	Finley	Gorecki	31,516
4/18	Α	W	8 - I	Alvarez	Dickson	37,878
4/19	Α	W	6 - 0	Arrojo	Watson	34,580
4/24	Н	L	3 - 10	Watson	Alvarez	27,767
4/25	Н	L	I - 7	Hill	Arrojo	33,395
4/26	Н	L	1 - 2	Olivares	Springer	26,882
7/15	Α	L	2 - 4	Hasegawa	Alvarez	19,681
7/16	Α	W	8 - I	Arrojo	Sparks	24,015
9/14	Н	L	2 - 4	Hasegawa	Lopez	24,279
9/15	Н	W	8 - I	Arrojo	Juden	24,347
1999	H/A	W-L	SCORE	WINNER	LOSER	ATTENDANCE
5/14	Α	L	3 - 8	Belcher	Witt	35,515
5/15	Α	W	3 - I	Saunders	Hill	36,939
5/16	Α	W	7 - 4	Alvarez	Sparks	35,064
5/21	Н	W	10 - 9	White	Magnanto	e 18,613
5/22	Н	L	6-8	Petkovsek	Newmar	21,543
5/23	Н	L	0 - 4(10)	Finley	Hernand	lez 20,847
7/26	Н	W	7 - 0	Witt	Olivares	
7/27	Н	L	5 - 10	Magnante	Callaway	
7/28	Н	W	4 - I	Rupe	McDowe	
9/20	Α	L	5 - 10	Finley	Alvarez	16,165
9/21	Α	L	5 - 7	Ortiz	Eiland	16,486
9/22	Α	L	5 - 8	Washburn	Wheeler	. 17.001
-						-,
2000	H/A	W-L	SCORE	WINNER	LOSER	ATTENDANCE
2000 4/21	H/A	W-L	SCORE 6-9	WINNER Petkovsek	LOSER Hernand	ATTENDANCE lez 22,221
2000 4/21 4/22	H/A H H	W-L L W	6 - 9 11 - 9(10)	WINNER Petkovsek Lopez	LOSER Hernand Mercker	ATTENDANCE lez 22,221 22,042
4/21 4/22 4/23	H/A H H H	W-L W W	6 - 9 11 - 9(10) 1 - 0	WINNER Petkovsek Lopez Eiland	Hernand Mercker Dickson	ez 22,221 22,042 15,061
2000 4/21 4/22 4/23 4/27	H/A H H H A	W-L W W W	6 - 9 11 - 9(10) 1 - 0 7 - 3	WINNER Petkovsek Lopez Eiland Gooden	Hernand Mercker Dickson Ortiz	ATTENDANCE lez 22,221 22,042 15,061 16,144
4/21 4/22 4/23 4/27 4/28	H/A H H A A	WL L W W W	6 - 9 11 - 9(10) 1 - 0 7 - 3 11 - 2	WINNER Petkovsek Lopez Eiland Gooden Yan	Hernand Mercker Dickson Ortiz Dickson	Ez 22,221 22,042 15,061 16,144 31,888
4/21 4/22 4/23 4/27 4/28 4/29	H/A H H A A A	WL W W W W L	6-9 11-9(10) 1-0 7-3 11-2 6-7(13)	WINNER Petkovsek Lopez Eiland Gooden Yan Levine	Hernand Mercker Dickson Ortiz Dickson Sparks	ez 22,221 22,042 15,061 16,144 31,888 26,827
4/21 4/22 4/23 4/27 4/28 4/29 4/30	H/A H H A A A	WL W W W W L L	6 - 9 11 - 9(10) 1 - 0 7 - 3 11 - 2 6 - 7(13) 2 - 5	WINNER Petkovsek Lopez Eiland Gooden Yan Levine Bottenfield	Hernand Mercker Dickson Ortiz Dickson Sparks Trachsel	ez 22,221 22,042 15,061 16,144 31,888 26,827 25,613
2000 4/21 4/22 4/23 4/27 4/28 4/29 4/30 6/13	H/A H H A A A H H	WL W W W W L L	6-9 11-9(10) 1-0 7-3 11-2 6-7(13) 2-5 3-5	Petkovsek Lopez Eiland Gooden Yan Levine Bottenfield Etherton	Hernand Mercker Dickson Ortiz Dickson Sparks Trachsel Rekar	ATTENDANCE lez 22,221 22,042 15,061 16,144 31,888 26,827 25,613 13,483
4/21 4/22 4/23 4/27 4/28 4/29 4/30 6/13 6/14	H/A H H A A A H H	WL	6-9 11-9(10) 1-0 7-3 11-2 6-7(13) 2-5 3-5 3-2	WINNER Petkovsek Lopez Eiland Gooden Yan Levine Bottenfield Etherton Lopez	Hernand Mercker Dickson Ortiz Dickson Sparks Trachsel Rekar Percival	ATTENDANCE lez 22,221 22,042 15,061 16,144 31,888 26,827 25,613 13,483 13,362
2000 4/21 4/22 4/23 4/27 4/28 4/29 4/30 6/13 6/14 6/15	H/A H H A A A H H	WL	6-9 11-9(10) 1-0 7-3 11-2 6-7(13) 2-5 3-5 3-2 2-1	WINNER Petkovsek Lopez Eiland Gooden Yan Levine Bottenfield Etherton Lopez Trachsel	Hernand Mercker Dickson Ortiz Dickson Sparks Trachsel Rekar Percival Hasegaw	EZ 22,221 22,042 15,061 16,144 31,888 26,827 25,613 13,483 13,362 a 13,210
2000 4/21 4/22 4/23 4/27 4/28 4/29 4/30 6/13 6/14 6/15 9/12	H/A H H A A A H H H A	WL	6-9 11-9(10) 1-0 7-3 11-2 6-7(13) 2-5 3-5 3-2 2-1 2-5	WINNER Petkovsek Lopez Eiland Gooden Yan Levine Bottenfield Etherton Lopez Trachsel Belcher	Hernand Mercker Dickson Ortiz Dickson Sparks Trachsel Rekar Percival Hasegaw Rekar	ez 22,221 22,042 15,061 16,144 31,888 26,827 25,613 13,483 13,362 13,3210 15,689
2000 4/21 4/22 4/23 4/27 4/28 4/29 4/30 6/13 6/14 6/15 9/12 9/13	H/A H H A A A H H H A A	WL	6-9 11-9(10) 1-0 7-3 11-2 6-7(13) 2-5 3-5 3-2 2-1 2-5 4-8	WINNER Petkovsek Lopez Eiland Gooden Yan Levine Bottenfield Etherton Lopez Trachsel Belcher Ortiz	Hernand Mercker Dickson Ortiz Dickson Sparks Trachsel Rekar Percival Hasegaw Rekar Lidle	ATTENDANCE ez 22,221 22,042 15,061 16,144 31,888 26,827 25,613 13,483 13,362 13,362 13,362 15,689 16,686
2000 4/21 4/22 4/23 4/27 4/28 4/29 4/30 6/13 6/14 6/15 9/12 9/13 2001	H/A H H A A A H H H A A	WL W W W L L W W L	6-9 11-9(10) 1-0 7-3 11-2 6-7(13) 2-5 3-5 3-2 2-1 2-5 4-8	WINNER Petkovsek Lopez Eiland Gooden Yan Levine Bottenfield Etherton Lopez Trachsel Belcher Ortiz WINNER	Hernand Mercker Dickson Ortiz Dickson Sparks Trachsel Rekar Percival Hasegaw Rekar Lidle	EZ 22,221 22,042 15,061 16,144 31,888 26,827 25,613 13,463 13,362 15,569 16,686 ATTENDANCE
2000 4/21 4/22 4/23 4/27 4/28 4/29 4/30 6/13 6/14 6/15 9/12 9/13 2001 5/25	H/A H H A A A H H H A A H	WL	6 - 9 11 - 9(10) 7 - 3 11 - 2 6 - 7(13) 2 - 5 3 - 5 3 - 2 2 - 1 2 - 5 4 - 8 SCORE	WINNER Petkovsek Lopez Eiland Gooden Yan Levine Bottenfield Etherton Lopez Trachsel Belcher Ortiz WINNER Weber	Hernand Mercker Dickson Ortiz Dickson Sparks Trachsel Rekar Percival Hasegaw Rekar Lidle LOSER	ATTENDANCE ez 22,221 22,042 15,061 16,144 31,888 26,827 25,613 13,483 13,483 13,362 a 13,210 15,689 16,686 ATTENDANCE 8,346
2000 4/21 4/22 4/23 4/27 4/28 4/29 4/30 6/13 6/14 6/15 9/12 9/13 2001 5/25 5/26	H/A H H A A A H H H A A H	WL	6-9 11-9(10) 1-0 7-3 11-2 6-7(13) 2-5 3-5 3-2 2-1 2-5 4-8 SCORE 4-6 4-10	WINNER Petkovsek Lopez Eiland Gooden Yan Levine Bottenfield Etherton Lopez Trachsel Belcher Ortiz WINNER Weber Washburn	Hernand Mercker Dickson Ortiz Dickson Sparks Trachsel Rekar Percival Hasegaw Rekar Lidle LOSER Lopez Wilson	ATTENDANCE ez 22,221 22,042 15,061 16,144 31,888 26,827 25,613 13,483 13,362 a 13,210 15,689 16,686 ATTENDANCE 8,3464 11,854
2000 4/21 4/22 4/23 4/27 4/28 4/29 4/30 6/13 6/14 6/15 9/12 9/13 2001 5/25 5/26 5/27	H/A H H H A A A A H H H H H H H H	WL	6-9 11-9(10) 1-0 7-3 11-2 6-7(13) 2-5 3-5 3-2 2-1 2-5 4-8 SCORE 4-6 4-10 4-3(10)	WINNER Petkovsek Lopez Eiland Gooden Yan Levine Bottenfield Etherton Lopez Trachsel Belcher Ortiz WINNER Weber Washburn Yan	Hernand Mercker Dickson Ortiz Dickson Sparks Trachsel Rekar Percival Hasegaw Rekar Lidle LOSER Lopez Wilson Levine	ATTENDANCE ez 22,221 22,042 15,061 16,144 31,888 26,827 25,613 13,483 13,362 a 13,362 a 15,689 16,686 ATTENDANCE 8,346 11,854 9,882
2000 4/21 4/22 4/23 4/27 4/28 4/30 6/13 6/14 6/15 9/12 9/13 2001 5/25 5/26 5/27 5/28	H/A H H A A A H H H H H H H H H H H H H	WL	6-9 11-9(10) 1-0 7-3 11-2 6-7(13) 2-5 3-5 3-2 2-1 2-5 4-8 SCORE 4-6 4-10 4-3(10) 1-3	Petkovsek Lopez Eiland Gooden Yan Levine Bottenfield Etherton Lopez Trachsel Belcher Ortiz WINNER Weber Washburn Yan Schoeneweis	Hernand Mercker Dickson Ortiz Dickson Sparks Trachsel Rekar Percival Hasegaw Rekar Lidle LOSER Lopez Wilson Meachan	ATTENDANCE ez 22,221 22,042 15,061 16,144 31,888 26,827 25,613 13,483 13,362 a 13,210 15,689 16,686 ATTENDANCE 8,346 11,854 9,882 n 9,469
2000 4/21 4/23 4/27 4/28 4/29 4/30 6/13 6/14 6/15 9/12 9/13 2001 5/25 5/26 5/27 5/28 7/18	H/A H H A A A H H H H H H H H H H H H H	WL	6-9 11-9(10) 1-0 7-3 11-2 6-7(13) 2-5 3-5 3-5 4-8 SCORE 4-6 4-10 4-3(10) 1-3 1-2	Petkovsek Lopez Eiland Gooden Yan Levine Bottenfield Etherton Lopez Trachsel Belcher Ortiz WINNER Weber Washburn Yan Schoeneweis Valdes	Hernand Mercker Dickson Ortiz Dickson Sparks Trachsel Rekar Percival Hasegaw Rekar Lidle LOSER Lopez Wilson Levine Meachan Kennedy	ATTENDANCE ez 22,221 22,042 15,061 16,144 31,888 26,827 25,613 13,483 13,362 a 13,210 15,689 16,686 ATTENDANCE 8,3464 9,882 11,854 9,882 11,234
2000 4/21 4/22 4/23 4/27 4/28 4/29 4/30 6/13 6/14 6/15 5/25 5/26 5/27 5/28 7/18 7/19	H/A H H A A A A H H H H H H H H H H H H	WL	6-9 11-9(10) 1-0 7-3 11-2 6-7(13) 2-5 3-5 3-2 2-1 2-5 4-8 SCORE 4-6 4-10 4-3(10) 1-3 1-2	Petkovsek Lopez Eiland Gooden Yan Levine Bottenfield Etherton Lopez WiNNER Weber Washburn Schoeneweis Washburn	Hernand Mercker Dickson Ortiz Dickson Sparks Trachsel Rekar Percival Hasegaw Rekar Lidle LOSER Lopez Wilson Levine Meachan Kennedy Wallace	ATTENDANCE ez 22,221 22,042 15,061 16,144 31,888 26,827 25,613 13,483 13,362 a 13,362 a 13,362 a 15,689 16,686 ATTENDANCE 8,346 11,854 9,882 10,9469 12,234 19,960
2000 4/21 4/22 4/23 4/27 4/28 4/29 4/30 6/13 6/14 6/15 9/12 9/13 2001 5/25 5/26 5/27 5/28 7/19 7/24	H/A H H A A A A H H H H H H H H H H H H	WL	6 - 9 11 - 9(10) 1 - 0 7 - 3 11 - 2 6 - 7(13) 2 - 5 3 - 5 3 - 2 2 - 1 2 - 5 4 - 8 SCORE 4 - 10 1 - 3(10) 1 - 3 1 - 2 1 - 2 1 - 2 1 - 3 1 - 2 1 - 3 1 - 2 1 - 3 1 - 2 1 - 3 1	Petkovsek Lopez Eiland Gooden Yan Levine Bottenfield Etherton Lopez Trachsel Belcher Ortiz WINNER Weber Washburn Yan Schoeneweis Valdes Washburn Washburn Washburn	Hernand Mercker Dickson Ortiz Dickson Sparks Trachsel Rekar Percival Hasegaw Rekar Lidle LOPEZ Wilson Levine Meachan Kennedy Wallace Kennedy	ATTENDANCE ez 22,221 22,042 15,061 16,144 31,888 26,827 25,613 13,483 13,362 a 13,210 15,689 16,686 ATTENDANCE 8,346 11,854 9,882 n 9,469 12,234 19,960 16,131
2000 4/21 4/22 4/23 4/27 4/28 4/29 4/30 6/13 6/14 6/15 5/25 5/26 5/27 5/28 7/18 7/19	H/A H H A A A A H H H H H H H H H H H H	WL	6-9 11-9(10) 1-0 7-3 11-2 6-7(13) 2-5 3-5 3-2 2-1 2-5 4-8 SCORE 4-6 4-10 4-3(10) 1-3 1-2	Petkovsek Lopez Eiland Gooden Yan Levine Bottenfield Etherton Lopez WiNNER Weber Washburn Schoeneweis Washburn	Hernand Mercker Dickson Ortiz Dickson Sparks Trachsel Rekar Percival Hasegaw Rekar Lidle LOSER Lopez Wilson Levine Meachan Kennedy Wallace	ATTENDANCE ez 22,221 22,042 15,061 16,144 31,888 26,827 25,613 13,483 13,362 a 13,362 a 13,362 a 13,360 ATTENDANCE 8,346 11,884 9,882 n 9,469 12,234 19,960

2002	H/A	W-L	SCORE	WINNER	LOSER A	TTENDANCE
7/5	Α	L	5 - 6(10)	Shields	Yan	23,648
7/6	A	L	3 - 4	Schoenweis	Colome	29,513
7/7	A	L	1 - 2(10)	Percival	Harper	26,446
8/27	Α	L	3 - 7	Lackey	Zambrano	19,869
8/28	Α	W	8 - 5(10)	Yan	Levine	17,740
8/29	Α	L	I - 6	Appier	Sturtze	18,820
9/3	Н	L	2 - 10	Washburn	Sosa	10,146
9/4	H	L	2 - 4	Appier	Sturtze	10,161
9/5	Н	L	1 - 10	Ortiz	Kennedy	10,135
2003	H/A	W-L	SCORE	WINNER	LOSER A	TTENDANCE
5/23	Α	W	3 - I	Gonzalez	Washburn	37,902
5/24	Α	L	2 - 7	Lackey	Kennedy	41,414
5/25	Α	L	I - 6	Appier	Brazelton	34,777
5/29	H	L	1 - 2	Washburn	Zambrano	8,876
5/30	H	W	8 - 6	Brazelton	Lackey	9,574
5/31	Н	L	I - 6	Appier	Kennedy	14,546
6/1	Н	L	4 - 9	Sele	Reyes	15,313
7/21	Н	W	3 - 2	Bell	Sele	9,673
7/22	Н	L	1 - 3	Ortiz	Kennedy	21,241
2004	H/A	W-L	SCORE	WINNER	LOSER A	TTENDANCE
5/6	Α	L	3 - 7	Sele	Gonzalez	34,538
5/7	Α	L	0 - I	Lackey	Hendrickso	n 43,674
5/8	Α	L	2 - 7	Colon	Abbott	43,465
5/9	Α	L	4 - 8	Washburn	Zambrano	41,410
8/17	Н	W	8 - 3	Brazelton	Escobar	9,537
8/18	Н	L	4-6	Colon	Hendrickso	on 10,731
8/19	Н	L	7 - 10	Lackey	Bell	9,720

Year	Overall W-L	Home W-L	Road W-L
1998	5-6	1-4	4-2
1999	5-7	3-3	2-4
2000	6-6	4-2	2-4
2001	2-7	1-5	1-2
2002	1-8	0-3	1-5
2003	3-6	2-4	1-2
2004	1-6	1-3	0-4
Total	23-46	12-24	11-23

WINSTREAK	4, 4/22-4/28/00
LOSS STREAK	5, 2 times, latest 7/22/03-5/9/04
MOST RUNS GAME	
MOST RUNS ALLOWED, GAME	10, 7 times, latest 8/19/04 at Tampa Bay
MOST HITS,GAME	19, 4/28/00 at Anaheim
MOST HITSALLOWED, GAME	16, 2 times, latest 8/27/02 at Anaheim
MOST RUNS, INNING	
MOST RUNS ALLOWED, INNING	6. 5/21/99 at Tampa Bay, 2nd inning



MINNESOTA TWINS

ALL-TIMERESULTS

1998	H/A	W-L	SCORE	WINNER	LOSER	ATTENDANCE
4/13	Н	W	13 - 12(14) Yan	Trombley	31,969
4/14	Н	L	2-8	Radke	Springer	34,337
4/29	Α	L	0 - 2	Tewksbury	Alvarez	8,964
4/30	Α	W	2 - 0	Arrojo /	Hawkins	8,860
8/25	Н	L	1 - 4	Rodriguez	Arrojo	23,126
8/26	Н	L	3 - 7	Tewksbury	Saunders	23,059
8/27	Н	W	10 - 3	Santana	Milton	23,314
8/3 I	Α	L	1 - 2	Tewksbury	Saunders	7,888
9/1	Α	L	5 - 6	Serafini	Hernande	
9/2	Α	W	4 - I	Yan	Hawkins	7,165
9/3	Α	L	4 - 5(12)	White	Guardado	7,072
1999	H/A	W-L	SCORE	WINNER	LOSER	ATTENDANCE
5/11	Н	L	I - 2	Radke	Rupe	15,128
5/12	Н	L	4 - 9	Milton	Arrojo	16,266
6/18	Α	L	5 - 8	Wells	Aldred	24,157
6/19	Α	W	4 - 3	Rekar	Radke	16,823
6/20	Α	W	6 - 5(11)	Newman	Trombley	15,413
6/21	Α	W	3 - 2	Rupe	Radlosky	
9/3	Н	W	4 - 2	Charlton	Guardado	15,355
9/4	Н	W	11 - 3	Lopez	Miller	17,805
9/5	Н	L	1 - 4	Radke	Rupe	17,480
9/6	Н	L	7 - 13	Carrasco	White	16,929
2000	H/A	W-L	SCORE	WINNER	LOSER	ATTENDANCE
4/3	Α	W	7 - 0	Trachsel	Radke	43,830
4/4	Α	L	5 - 6	Carrasco	Hernande	ez 7,020
4/5	Α	L	7 - 10	Guardado	R.White	7,089
4/6	Α	W	7 - 6	Mecir	Carrasco	
8/7	Н	L	2 - 4	Redman	Rekar	14,122
8/8	Н	W	5 - 0	Lopez	Radke	13,155
8/9	Н	W	5 - 4(10)		Hawkins	13,916
8/10	H	W	10 - 4	Sturtze	Mays	14,935
8/22	Α	W	3 - 2	Rupe	Romero	7,793
8/23	Α	L	2-8	Redman	Rekar	7,278
2001	H/A	W-L	SCORE	WINNER	LOSER	ATTENDANCE
	Н	W	4 - 2	Wilson	Mays	20,112
8/11	H	W	4 - 3	Rupe	Thomas	17,576
8/11 8/12	H H H	W	4 - 3 4 - 3(12)	Rupe Zambrano	Thomas Hawkins	17,576 20,869
8/11 8/12 8/13	H H H	W W W	4 - 3 4 - 3(12) 5 - 1	Rupe Zambrano Bierbrodt	Thomas Hawkins Lohse	17,576 20,869 10,841
8/11 8/12 8/13 8/17	H H H A	W W W	4 - 3 4 - 3(12) 5 - 1 9 - 4	Rupe Zambrano Bierbrodt Sturtze	Thomas Hawkins Lohse Reed	17,576 20,869 10,841 18,079
8/10 8/11 8/12 8/13 8/17 8/18	H H H A	W W W L	4-3 4-3(12) 5-1 9-4 4-6	Rupe Zambrano Bierbrodt Sturtze Lohse	Thomas Hawkins Lohse Reed Bierbrod	17,576 20,869 10,841 18,079 30,018
8/11 8/12 8/13 8/17	H H H A	W W W	4 - 3 4 - 3(12) 5 - 1 9 - 4	Rupe Zambrano Bierbrodt Sturtze	Thomas Hawkins Lohse Reed	17,576 20,869 10,841 18,079

	-						
	2002	H/A	W-L	SCORE	WINNER	LOSER	ATTENDANCE
Š	4/23	Н	W	6-4	Kennedy	Radke	10,602
2	4/24	H	W	9 - I	Rupe	Milton	10,761
į	4/25	Н	L	2-6	Jackson	Yan	10,623
Ī	4/29	Α	L	2 - 3	Milton	Kennedy	/ 11,390
	4/30	/ A	L	3 - 6	Lohse	Rupe	10,205
4	5/1	Α	L	3 - 5	Reed	Sturtze	12,691
	5/2	Α	L	6 - 7(10)	Fiore	Kent	14,106
	2003	H/A	W-L	SCORE	WINNER	LOSER	ATTENDANCE
	4/29	Α	L	3 - 5	Rogers	Sosa	12,188
	4/30	Α	L	5 - 8	Radke	McClung	15,282
	5/1	Α	L	5 - 6(13)	Fiore	Harper	13,285
	5/6	Н	L	3 - 7	Radke	Parris	8,709
	5/7	Н	L	6-11	Rincon	Kennedy	8,654
	5/8	Н	L	0-5	Lohse	Brazelto	n 8,699
	2004	H/A	W-L	SCORE	WINNER	LOSER	ATTENDANCE
	5/25	H	W	6 - I	Zambrano	Lohse	8,571
	5/26	H	L	2 - 4	Greisinger	Bell	9,107
	5/27	Н	W	5 - 4	Halama	Silva	10,570
	5/31	Α	W	7 - 3	Bell	Greising	er 25,191
	6/1	Α	L	4 - 16	Silva	Abbott	13,928
	6/2	Α	W	4 - 2	Waechter	Radke	14,939
	6/3	Α	W	5 - 2	Hendrickson	Santana	16,706
	7/21	Α	L	2 - 12	Radke	Halama	21,095
	7/22	Α	L	5 - 7	Romero	Harper	26,454

Year	Overall W-L	Home W-L	Road W-L
1998	4-7	2-3	2-4
1999	5-5	2-4	3-I
2000	6-4	3-I	3-3
2001	6-I	4-0	2-1
2002	2-5	2-1	0-4
2003	0-6	0-3	0-3
2004	5-4	2-I	3-3
Total	28-32	15-13	13-19

WINSTREAK	5, 2 times, latest 8/10/01-8/17/01
LOSS STREAK	II, 4/25/02-current
MOST RUNS GAME	13, 4/13/98 at Tampa Bay
MOST RUNS ALLOWED, GAME	16, 6/1/04 at Minnesota
MOST HITS,GAME	19, 4/13/98 at Tampa Bay (14 innings), 18, 9/4/99 at Tampa Bay
MOST HITSALLOWED, GAME	22, 4/13/98 at Tampa Bay (14 innings), 17, 2 times, latest 7/21/04 at Minnesota
MOST RUNS, INNING	7, 4/24/02 at Tampa Bay, 7th inning
MOST DUNIS ALL OWED INDUNE	0.7/21/04 at Minnagata 4th inning

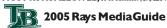
NEWYORKYANKEES

ALL-TIMERESULTS

	998	H/AW-	L	SCORE	WINNER	LOSER AT	TENDANCE	2002	H/A	W-L	SCORE	WINNER	LOSER AT	TENDANC
								4/5	Α	L	0-4	Pettitte	Kennedy	55,771
	/4	A L		I - 6	Irabu	Springer	22,759	4/6	Α	- 67	0-3	Hernandez.	Alvarez	39,093
	//9	H L			Pettitte	Rekar	38,386		Α		2-7			37,343
	/10	H L		4-8	Irabu	Alvarez	40,363							15,031
					Cone	Arrojo								15,263
					Stanton	Hernandez /								16.013
														29,503
														26.571
1972 A										60				32.695
														22,527
1979 HAW-L SCORE WINNER LOSER ATTENDANCE 7/28 H L 1-9 Pettitte All 1-10 Pettitte 1-9 Pettitte All 1-10 Pettitte 1-9 Pettitte 1-10 Pe														35,021
	/27	A L		3 - 8	Bruske	White	49,608							29.144
	999	H/AW-	ī.	SCORE	WINNER	LOSER AT	TENDANCE /							14,797
Hitchcock Seland 30,474 9/19 H W 3-2(10) Yan Hitchcock H L 3-7 Pettitte Rekar 30,479 9/13 A W 3-2 Zambrano Harper 1/712 A L 3-4 Hernandez 1/72 A L 3-5 Pettitte Rekar 40,557 9/24 A L 0-6 Mussina Harper 1/72 A W 10-6 Duvall Irabu 41,355 A W 2-1 Arrojo Cone 50,403 4/6 H L 2-12 Wells Parris 1/72 A W 10-6 Duvall Irabu 41,355 4/5 H W 6-5 Carter Osuna Zambrano 1/72 A W 10-6 Duvall Irabu 41,355 4/5 H W 6-5 Carter Osuna Zambrano 1/72 A W 10-6 Duvall Irabu 41,355 4/5 H W 6-5 Carter Osuna Zambrano Osuna Available Av					_									14,993
Partition Part														18,557
														31,937
9/25														32,492
														32, 4 92 30.004
														,
								2003	H/A	W-L	SCORE	WINNER	LOSER AT	TENDANC
								4/4	Н	L	2 - 12	Wells	Parris	15.169
1010														20.096
10/2														18,363
10/3														35,326
		H W	/	6-2	Gaillard	luden	31,292							39,725
Signature	000	LI / A M/	_	CCODE	WINNED	LOCED AT	FENIDANICE			w				14.077
Sign A L 3 - 6 Pettitte Gooden 25,361 Sign A L 3 - 4 (16) Nelson White 23,097			_											47.604
10 1 1 1 1 1 1 1 1 1														32,643
1971 A														14,759
New									Н	ï	9 - 10			16,300
1772														16,710
														17,132
											4-10			37,401
														40.887
														19,599
9/17														40,861
														21,453
2001 H/AW-L SCORE WINNER LOSER ATTENDANCE 6/22 H L 3-6 Mussina Lopez 24,718 6/23 H L 1-2 Clemens Wallace 27,816 6/24 H S-4 Pelps Stanton 27,999 6/29 A L 5-7 Clemens Rekar 38,416 6/30 A L 4-5 Stanton Creek 42,544 7/1 A L 1-7 Mussina Lopez 43,029 8/7 H W 3-2 Sturtze Mussina 22,429 8/8 H L 1-16 Pettitte Bierbrodt 18,830 8/9 H L 2-3 Mendoza Yan 21,223 8/14 A L 5-12 Hitchcock Rupe 43,600 9/25 A W 4-0 Sturtze Clemens 20,228														27,162
174 174														18,803
1						LOSER AT		-						
6/29 A L 5-7 Clemens Rekar 38,416 6/30 A L 4-5 Stanton Creek 42,544 7/1 A L 1-6 Pettitte Sturtze 41,983 8/7 H W 3-2 Sturtze Mussina 22,429 8/8 H L 1-16 Pettitte Bierbrodt 18,830 8/8 H L 1-16 Pettitte Sturtze 18,830 8/8 H L 1-16 Pettitte Sturtze 18,830 8/9 H L 2-3 Mendoza Yan 21,223 8/14 A L 3-5 Pettitte Kennedy 34,521 8/15 A L 3-10 Clemens Wilson 32,103 8/16 A L 5-12 Hitchcock Rupe 43,600 8/16 A L 5-12 Hitchcock Rupe 43,600 8/16 A L 1-5 Lilly Wilson 23,352 8/17 A L 3-10 Clemens Wilson 23,352 8/18 A L 1-7 Carter Sturtze Petritte Kennedy 18,164 8/16 A L 5-12 Hitchcock Rupe 43,600 8/17 A L 3-10 Clemens Wilson 23,352 8/18 A L 1-7 Carter Sturtze Petritte Kennedy 18,164 8/16 A L 5-12 Hitchcock Rupe 43,600 8/16 A L 5-12 Hitchcock Rupe 43,600 8/16 A L 5-12 Lilly Wilson 23,352 8/17 A L 3-10 Cemens Wilson 23,352 8/18 A L 1-7 Carter Sturtze Mendicus Wilson 23,352 8/19 A L 1-5 Lilly Wilson 23,352 8/10 A L 1-5 Lilly Wilson 23,352 8/10 A L 1-5 Lilly Wilson 23,352 8/10 A L 1-5 Lilly Wilson 23,352 8/17 A L 2-1 Lieber Sosa 8/18 A L 1-7 Hernandez Waechter Surtze Mendoza 25,511 8/17 A L 2-11 Lieber Sosa 8/18 A L 1-7 Hernandez Surtze Surt														TENDANC
6/39 A L 5-7 Clemens Rekar 38.416 6/30 A L 4-5 Stantoon Creek 42.544 7/1 A L 1-6 Pettitte Sturtze 41,983 7/2 A L 1-7 Mussina Lopez 43,029 8/8 H L 1-16 Pettitte Bierbrodt 18.830 8/14 A L 3-5 Brown Hendricks 8/15 A L 3-10 Clemens Wilson 32,103 8/15 A L 3-10 Clemens Wilson 32,103 8/16 A L 5-12 Hitchcock Rupe 43,600 8/16 A L 5-12 Lilly Wilson 23,355 8/17 H W 4-1 Bierbrodt A Hernandez 15,265 8/18 H W 4-0 Sturtze Mussina 22,208 8/19 H L 2-3 Brown Abbott 15-7 Vazquez Waechter Hendricks 8/10 H W 7-6 Zambrano 22,209 8/10 H W 7-6 Zambrano 22,209 8/11 A L 3-5 Brown Hendricks 8/12 H W 7-6 Zambrano 22,209 8/13 H W 7-6 Zambrano 23,355 7/19 A L 1-7 Contreras Zambrano 20,000 7/11 A L 3-5 Vazquez Vaechter 4-7 Hennandez Hendricks 8/15 A L 3-10 Clemens Wilson 32,103 7/10 A L 3-5 Vazquez Vaechter 4-7 Hennandez Hendricks 8/16 A L 5-12 Lilly Wilson 23,355 8/17 H W 4-1 Bierbrodt A Hernandez 15,265 8/18 H W 4-1 Bierbrodt A Hernandez 15,265 8/18 H L 1-7 Contreras Zambrano 7/11 A L 3-10 Hernandez Hendricks 8/18 H W 4-1 Bierbrodt A Hernandez 15,265 9/18 A L 1-7 Contreras Zambrano 7/11 A L 3-10 Hernandez Hendricks 8/18 H W 4-1 Bierbrodt A Hernandez 15,265 9/18 H W 4-1 Bierbrodt A Hernandez 15,265 9/18 H W 4-1 Bierbrodt A Hernandez 15,265 9/18 H W 4-1 L 2-1 Lieber Sosa 100/18 H W 5-2 Sutrtze Mendoza 25,511 9/7 A L 2-11 Lieber Sosa 100/18 H W 5-1 Dierbrodt Mussina 8 Brazelton 100/18 H W 5-1 Dierbrodt Mussina 8 Brazelton 100/18 H W 5-1 Dierbrodt Mussina 8 Brazelton 100/18 H W 5-2 Nature Mussina 8 Brazelton 100/18 H W 5-1 Dierbrodt Mussina 8 Brazelton 100/18 H W 5-2 Dierbrodt Mussina 8 Brazelton 100/18 H W 5-2 Dierbrod		H L					27,816							55,000*
6/30 A L 4-5 Stanton Creek 42,544 7/1 A L 1-6 Pettitte Sturtze 41,983 7/1 A L 1-7 Mussina Lopez 43,029 8/7 H W 3-2 Sturtze Mussina 22,429 8/8 H L 1-16 Pettitte Bierbrodt 18,830 8/9 H L 1-16 Pettitte Kennedy 34,521 8/14 A L 1-15 Brown Hendrickst 8/9 H L 2-3 Mendoza Yan 1,223 8/16 A L 3-5 Pettitte Kennedy 34,521 8/17 A L 3-5 Brown Hendrickst 1/2 Ambrano Lieber 1/2 A L 1-5 Lieber 1/2 Ambrano Li			•										Gonzalez	55,000*
A												Zambrano	Mussina	41,744
1-7 Mussina Lopez 43,029 5/28 H L 5-7 Vazquez Waechter Waechter S/88 H L 1-16 Petitite Bierbrodt Bla830 5/30 H W 7-6 Zambrano Lieber Lilly Lieber Lieber Lilly Lieber												Brown	Abbott	31,669
1										L		Brown	Hendricksor	37,914
1								5/28		L		Vazquez	Waechter	20,627
8/9												Brown	Hendricksor	
8/14								5/30	Н	W	7 - 6	Zambrano	Lieber	26,098
8/15										L		Contreras	Zambrano	40,378
10								7/9	Α	L	4 - 5	Vazquez	Colome	47,700
10								7/10	Α	L	3 - 6		Brazelton	54,680
7/25 A V 7-0 Stutre Clerineris 33,7/7 7/19 H W 9-7 Carter Sturtze 10/4 H W 4-1 Bierbrodt A. Hernandez 15,265 7/20 H L 2-4 Contreras Zambrano 10/5 H W 8-4 Kennedy Clemens 22,028 9/6 A L 4-7 Hernandez Wachter 10/6 H W 5-2 Sturtze Mendoza 25,511 9/7 A L 2-11 Lieber Sosa 10/7 H L 0-1 O. Hernandez Colome 24,075 9/9 A L 1-9 Mussina Brazelton									Α	L	3 - 10		Hendricksor	
10/4														41.755
10/5 W 8 - 4 Kennedy Clemens 22,028 9/6 A L 4 - 7 Hernandez Waechter 10/6 H W 5 - 2 Sturtze Mendoza 25,511 9/7 A L 2 - 11 Lieber Sosa 10/7 H L 0 - 1 O.Hernandez Colome 24,075 9/9 A L 1 - 9 Mussina Brazelton										Ĺ				27.613
10/6 H W 5-2 Sturtze Mendoza 25,511 9/7 A L 2-11 Lieber Sosa 10/7 H L 0-1 O.Hernandez Colome 24,075 9/9 A L 1-9 Mussina Brazelton														44,422
10/7 H L 0 - I O. Hernandez Colome 24,075 9/9 A L I - 9 Mussina Brazelton														33,518
	0//	п L		0 - 1	O. Herriandez	Colonie	47,U/3	9/9	Â	Ĺ	5 - 10	Sturtze	Bell	41.230
9/23 A L 3-7 Lieber Ritchie														29.501
7/23 A L 3-7 Lebel Mulle								1143	/٦	-	5 /	_10001	· vicenie	* Tokyo, Japa

DE VIE IVAIO DEI	"ILUINE GOIND"
WIN STREAK	3, 3 times, latest 10/4/01-10/6/01
LOSS STREAK	11, 9/17/98-9/24/99
MOST RUNS GAME	12, 7/22/00 at NY
MOST RUNS ALLOWED, GAME	16, 8/8/01 at TB
MOST HITS,GAME	18, 6/17/03 G1 at NYY
MOST HITSALLOWED, GAME	19, 6/23/99 at TB
MOST RUNS, INNING	7, 7/22/00 at NYY, 8th inn
MOST RUNS ALLOWED, INN	7, 3x, last 9/9/04 G2 at NYY, 2nd inn.

	O		D
Year	Overall W-L	Home W-L	Road W-L
1998	1-11	1-5	0-6
1999	4-8	1-5	3-3
2000	6-6	4-2	2-4
2001	6-13	5-5	1-8
2002	5-13	3-6	2-7
2003	5-14	2-8	3-6
2004	4-15	4-5	0-10
Total	31-80	20-36	11-44



OAKLANDATHLETICS

ALL-TIMERESULTS

1998	H/A	W-L	SCORE	WINNER	LOSER	ATTENDANCE
4/27	Н	L	6 - 7	Mathews	Hernand	ez 25,484
4/28	Н	L	3 - 4	Small	Johnson	25,138
5/25	Α	L	2 - 8	Oquist	Ruebel	13,199
5/26	Α	W	7 - 2	Arrojo	Candiott	
7/24	Н	W	6 - 0	Saunders	Oquist	25,476
7/25	Н	W	7 - 5	Hernandez	Rogers	30,179
7/26	Н	W	3 - I	Alvarez	Candiott	
7/27	H	W	11 - 5	Rekar	Stein	24,359
9/4	Α	W	5 - 2	Arrojo	Haynes	8,198
9/5	Α	L	0 - 3	Rogers	Saunders	
9/6	Α	L	2-9	Candiotti	Santana	35,162
1999		W-L		WINNER		ATTENDANCE
5/31	Α	L	7 - 10	Groom	Yan	10,444
6/1	A	L	2 - 5	Rogers	Eiland	7,170
6/2	A	W	7-6	Yan	Mathews	
7/30 7/31	A	L	I - 4 I - 5	Oquist	Eiland	9,269
7/31 8/1	A	L	1 - 5 6 - 10	Olivares	Arrojo Witt	20,081
9/10	Н	Ĺ	2 - 7	Heredia	Alvarez	24,951
9/10	Н	L	4-5	Hudson Olivares		16,182
9/12	Н	Ĺ	3-4	Heredia	Rupe Wheeler	25,362 25,147
9/13	Н	Ĺ	3-8		Witt	
				Appier		14,936
2000	H/A	W-L	SCORE	WINNER	LOSER	ATTENDANCE
2000 5/23	H/A	W-L	SCORE 6-4	WINNER Rekar	LOSER Olivares	ATTENDANCE 13,555
2000 5/23 5/24	H/A H	W-L W	SCORE 6 - 4 2 - 9	WINNER Rekar Appier	LOSER Olivares Gooden	13,555 13,039
5/23 5/24 5/25	H/A H H	W-L W L L	6-4 2-9 3-6	WINNER Rekar Appier Heredia	Olivares Gooden Yan	13,555 13,039 13,251
5/23 5/24 5/25 9/8	H/A H H H A	W-L L L	6-4 2-9 3-6 4-0	Rekar Appier Heredia Lidle	Olivares Gooden Yan Heredia	13,555 13,039 13,251 12,085
5/23 5/24 5/25 9/8 9/9	H/A H H A A	W-L L L W L	6-4 2-9 3-6 4-0 0-10	WINNER Rekar Appier Heredia Lidle Hudson	Olivares Gooden Yan Heredia Lopez	13,555 13,039 13,251 12,085 30,841
5/23 5/24 5/25 9/8 9/9 9/10	H/A H H A A	WL W L L W L	6-4 2-9 3-6 4-0 0-10 0-11	Rekar Appier Heredia Lidle Hudson Zito	Olivares Gooden Yan Heredia Lopez Wilson	13,555 13,039 13,251 12,085 30,841 20,957
5/23 5/24 5/25 9/8 9/9 9/10 9/11	H/A H H A A	W-L L L W L	6-4 2-9 3-6 4-0 0-10 0-11 1-5	Rekar Appier Heredia Lidle Hudson Zito Appier	Olivares Gooden Yan Heredia Lopez Wilson Creed	ATTENDANCE 13,555 13,039 13,251 12,085 30,841 20,957 9,109
5/23 5/24 5/25 9/8 9/9 9/10	H/A H H A A A	WL W L L W L L	6-4 2-9 3-6 4-0 0-10 0-11	Rekar Appier Heredia Lidle Hudson Zito	Olivares Gooden Yan Heredia Lopez Wilson	13,555 13,039 13,251 12,085 30,841 20,957
5/23 5/24 5/25 9/8 9/9 9/10 9/11 9/15	H/A H H A A A H H	WL U L W L L L	6-4 2-9 3-6 4-0 0-10 0-11 1-5 3-17	Rekar Appier Heredia Lidle Hudson Zito Appier Zito Hudson	Olivares Gooden Yan Heredia Lopez Wilson Creed Lopez	ATTENDANCE 13,555 13,039 13,251 12,085 30,841 20,957 9,109 14,087
5/23 5/24 5/25 9/8 9/9 9/10 9/11 9/15 9/16	H/A H H A A A H H	W-L U U U U U U	6-4 2-9 3-6 4-0 0-10 0-11 1-5 3-17 2-5	Rekar Appier Heredia Lidle Hudson Zito Appier Zito Hudson	Olivares Gooden Yan Heredia Lopez Wilson Creed Lopez Wilson	ATTENDANCE 13,555 13,039 13,251 12,085 30,841 20,957 9,109 14,087 17,154
5/23 5/24 5/25 9/8 9/9 9/10 9/11 9/15 9/16	H/A H H A A A H H	WL W L W L L L L L	6-4 2-9 3-6 4-0 0-10 0-11 1-5 3-17 2-5	Rekar Appier Heredia Lidle Hudson Zito Appier Zito Hudson	Olivares Gooden Yan Heredia Lopez Wilson Creed Lopez Wilson LOSER	13,555 13,039 13,251 12,085 30,841 20,957 9,109 14,087 17,154
2000 5/23 5/24 5/25 9/8 9/9 9/10 9/11 9/15 9/16 2001 5/29	H/A H H A A A H H H/A	WL	6-4 2-9 3-6 4-0 0-10 0-11 1-5 3-17 2-5 SCORE 5-1	Rekar Appier Heredia Lidle Hudson Zito Appier Zito Hudson WINNER Sturtze	LOSER Olivares Gooden Yan Heredia Lopez Wilson Creed Lopez Wilson LOSER Lidle	ATTENDANCE 13,555 13,039 13,251 12,085 30,841 20,957 9,109 14,087 17,154 ATTENDANCE 11,334
2000 5/23 5/24 5/25 9/8 9/9 9/10 9/11 9/15 9/16 2001 5/29 5/30	H/A H H H A A A H H H/A	WL	6-4 2-9 3-6 4-0 0-10 0-11 1-5 3-17 2-5 SCORE 5-1 2-15	Rekar Appier Heredia Lidle Hudson Zito Appier Zito Hudson WINNER Sturtze Mulder	Olivares Gooden Yan Heredia Lopez Wilson Creed Lopez Wilson LOSER Lidle Lopez	ATTENDANCE 13,555 13,039 13,251 12,085 30,841 20,957 9,109 14,087 17,154 ATTENDANCE 11,334 17,901
2000 5/23 5/24 5/25 9/8 9/9 9/10 9/11 9/15 9/16 2001 5/29 5/30 5/31	H/A H H H A A A H H H/A	WL	5CORE 6 - 4 2 - 9 3 - 6 4 - 0 0 - 10 0 - 11 1 - 5 3 - 17 2 - 5 5CORE 5 - 1 2 - 15 1 - 10	Rekar Appier Heredia Lidle Hudson Zito Appier Zito Hudson WINNER Sturtze Mulder Hudson	Olivares Gooden Yan Heredia Lopez Wilson Creed Lopez Wilson LOSER Lidle Lopez Wilson	ATTENDANCE 13,555 13,039 13,251 12,085 30,841 20,957 9,109 14,087 17,154 ATTENDANCE 11,334 17,901 16,308
2000 5/23 5/24 5/25 9/8 9/9 9/10 9/11 9/15 9/16 2001 5/29 5/30 5/31 8/31	H/A H H H A A A A H H A A A A H H	WL	6 - 4 2 - 9 3 - 6 4 - 0 0 - 10 0 - 11 1 - 5 3 - 17 2 - 5 SCORE 5 - 1 2 - 15 1 - 10 5 - 9	Rekar Appier Heredia Lidle Hudson Zito Appier Zito Hudson WINNER Sturtze Mulder Hudson Lidle	LOSER Olivares Gooden Yan Heredia Lopez Wilson Creed Lopez Wilson LOSER Lidle Lopez Wilson Rekar	ATTENDANCE 13,555 13,039 13,251 12,085 30,841 20,957 9,109 14,087 17,154 ATTENDANCE 11,334 17,901 16,308 11,230
2000 5/23 5/24 5/25 9/8 9/9 9/10 9/11 9/15 9/16 2001 5/29 5/30 5/31 8/31 9/1	H/A H H H A A A A H H H/A A A A H H H A	W	SCORE 6 - 4 2 - 9 3 - 6 4 - 0 0 - 10 0 - 11 1 - 5 3 - 17 2 - 5 SCORE 5 - 1 2 - 15 1 - 10 5 - 9 8 - 6	Rekar Appier Heredia Lidle Hudson Zito Appier Zito Hudson WINNER Sturtze Mulder Hudson Lidle Seay	LOSER Olivares Gooden Yan Heredia Lopez Wilson Creed Lopez Wilson LOSER Lidle Lopez Wilson Rekar Tam	ATTENDANCE 13,555 13,039 13,251 12,085 30,841 20,957 9,109 14,087 17,154 ATTENDANCE 11,334 17,901 16,308 11,220 15,944
2000 5/23 5/24 5/25 9/8 9/9 9/10 9/11 9/15 9/16 2001 5/29 5/30 5/31 8/31 9/1 9/2	H/A H H H A A A A H H H H H H H H H H H H	W	SCORE 6 - 4 2 - 9 3 - 6 4 - 0 0 - 10 1 - 5 3 - 17 2 - 5 SCORE 5 - 1 2 - 15 1 - 10 5 - 9 8 - 6 1 - 3	Rekar Appier Heredia Lidle Hudson Zito Appier Zito Hudson WINNER Sturtze Mulder Hudson Lidle Seay Mulder	Olivares Gooden Yan Heredia Lopez Wilson Creed Lopez Wilson LOSER Lidle Lopez Wilson Rekar Tam Creek	ATTENDANCE 13,555 13,039 13,251 12,085 30,841 20,957 9,109 14,087 17,154 ATTENDANCE 11,334 17,901 16,308 11,230 15,944 14,634 15,037

2002	H/A	W-L	SCORE	WINNER	LOSER AT	TENDANCE
5/24	Α	L	8-9	Mecir	Zambrano	25,458
5/25	Α	L	0-6	Harrang	Harper	31,697
5/26	Α	L	0-7	Zito	Kennedy	15,943
5/30	H	W	4-3(13)	Harper	Bradford	10,130
5/31	Н	L	9-13	Venafro	Yan	10,227
6/1	H	L	3 - 8	Zito	Kennedy	14,073
6/2	H	L	2 - 4	Mulder	Rupe	10,563
7/15	H) L	0 - 4	Lilly	Rupe	10,116
7/16	H	L	1-2	Mulder	Sosa	10,592
2003	H/A	W-L	SCORE	WINNER	LOSER AT	TENDANCE
7/8	A	W	9-3	Bell	Zito	13,162
7/9	Α	L	3 - 6	Rincon	Colome	21,036
7/10	Α	L	2-5	Mulder	Sosa	14,299
8/29	Α	L	2-5	Hudson	Kennedy	20,052
8/30	Α	L	2-4	Lilly	Bell	45,150
8/31	Α	L	3 - 4	Harden	Gonzalez	27,541
9/5	H	L	1 - 3	Lilly	Gonzalez	8,862
9/6	Н	W	7-4	Bell	Harden	10,738
9/7	Н	W	11 -2 IVI	Zambrano	Zito	14,596
2004	H/A	W-L	SCORE	WINNER	LOSER AT	TENDANCE
4/30	Н	L	2 - 4	Redman	Waechter	10,226
5/1	Н	L	5 - 6	Hammond	Carter	11,109
5/2	Н	W	8 - 2	Hendrickson	Hudson	10,177
8/20	Н	L	5 - 9	Harden	Sosa	10,643
8/21	Н	L	0 - 5	Zito	Halama	25,123
8/22	Н	W	2 - I	Brazelton	Redman	17,599
8/27	Α	L	7 - 8	Duchscherer		
8/28	Α	L	4 - 5	Hudson	Brazelton	48,099
8/29	Α	L	6 - 9	Dotel	Baez	30,538

Year	Overall W-L	Home W-L	Road W-L
1998	6-5	4-2	2-3
1999	1-9	0-4	1-5
2000	2-7	1-4	1-3
2001	2-7	1-2	1-5
2002	1-8	1-5	0-3
2003	3-6	2-1	1-5
2004	2-7	2-4	0-3
Total	17-49	11-22	6-27

WIN STREAK	6, 5/26/98-9/4/98
LOSS STREAK	7, 2 times, latest 9/2/01-5/26/02
MOST RUNS GAME	II, 2 times, latest 9/7/03 at Tampa Bay
MOST RUNS ALLOWED, GAME	17, 4/15/00 at Tampa Bay
MOST HITS,GAME	19, 7/8/03 at Oakland
MOST HITSALLOWED, GAME	20, 9/15/00 at Tampa Bay
MOST RUNS, INNING	8, 5/31/02 at Tampa Bay, 4th inning
MOST DUNCALLOWED INNING	4.2 times latest 9/10/00 at Caldand Eth inning

SEATTLE MARINERS

ALL-TIMERESULTS

1998	H/A\	W-L	SCORE	WINNER	LOSER	ATTENDANCE
5/22	Α	W	5 - 2	Johnson	Moyer	29,522
5/23	Α	W	6 - 3	Yan	Ayala	35,819
5/24	Α	L	I - 3	Johnson	Springer	46,867
5/28	Н	L	2 - 5	Moyer	Johnson	27,017
5/29	Н	L	2-6	Johnson	Saunders	32,142
5/30	Н	W	5 - 2	Springer	Cloude	40,212
5/31	Н	L	6-11	Swift	White	35,184
7/21	Н	L	3 - 8	Moyer	Alvarez	30,298
7/22	Н	W	7 - 5	Lopez	Johnson	31,558
9/8	Α	W	10 - 0	Alvarez	Suzuki	20,679
9/9	Α	L	2-5	Abbott	Arrojo	22,256
1999	H/A\	W-L	SCORE	WINNER	LOSER	ATTENDANCE
4/23	Н	W	5 - 4	White	Halama	18,750
4/24	Н	L	4 - 9	Henry	Arrojo	24,498
4/25	Н	L	4 - 6	Paniagua	Hernand	
5/28	Α	L	I - 6	Garcia	Alvarez	25,411
5/29	Α	L	5 - 11	Fassero	Rupe	38,093
5/30	Α	W	15 - 7	Rekar	Cloude	28,090
8/2	Α	L	0 - 4	Garcia	Callaway	45,118
8/3	Α	L	2 - 5	Halama	Rupe	37,180
8/4	Α	W	7 - I	Eiland	Meche	42,336
9/14	Н	L	I - 5	Moyer	Arrojo	15,154
9/15	Н	W	8 - 4	Lopez	Rodrigue	z 15,542
						2 13,312
9/16	Н	L	3 - 5	Garcia	Yan	15,817
9/16 2000		L	3 - 5 SCORE		Yan LOSER	15,817 ATTENDANCE
9/16 2000 5/19	H/A	<u></u> М- L	3 - 5 SCORE 6 - 7	WINNER Mesa	Yan LOSER Taylor	15,817 ATTENDANCE 34,067
9/16 2000 5/19 5/20	H/AV	W-L L W	3 - 5 SCORE 6 - 7 4 - 3	Garcia WINNER Mesa Yan	Yan LOSER Taylor Ramsey	15,817 ATTENDANCE 34,067 40,665
9/16 2000 5/19 5/20 5/21	H/AV A A A	W-L W L W L	3-5 SCORE 6-7 4-3 4-8	Garcia WINNER Mesa Yan Sele	Yan LOSER Taylor Ramsey Trachsel	15,817 ATTENDANCE 34,067 40,665 45,264
9/16 2000 5/19 5/20 5/21 5/26	H/AV A A A H	W-L W L L L	3 - 5 SCORE 6 - 7 4 - 3 4 - 8 4 - 11	Garcia WINNER Mesa Yan Sele Sele	Yan LOSER Taylor Ramsey Trachsel Trachsel	15,817 ATTENDANCE 34,067 40,665 45,264 14,267
9/16 2000 5/19 5/20 5/21 5/26 5/27	H/AV A A A H H	WL W L L L	3-5 SCORE 6-7 4-3 4-8 4-11 3-6	Minner Mesa Yan Sele Sele Tomko	Yan LOSER Taylor Ramsey Trachsel Trachsel Rekar	15,817 ATTENDANCE 34,067 40,665 45,264 14,267 24,373
9/16 2000 5/19 5/20 5/21 5/26 5/27 5/28	H/A\ A A H H H H	W-L L L L W	3-5 SCORE 6-7 4-3 4-8 4-11 3-6 14-4	Garcia WINNER Mesa Yan Sele Sele Tomko Mecir	Yan LOSER Taylor Ramsey Trachsel Trachsel Rekar Mesa	15,817 ATTENDANCE 34,065 40,665 45,264 14,267 24,373 16,194
9/16 2000 5/19 5/20 5/21 5/26 5/27 5/28 6/19	H/AV A A A H H H A	W-L L L L L W W	3-5 SCORE 6-7 4-3 4-8 4-11 3-6 14-4 10-3	Garcia WINNER Mesa Yan Sele Sele Tomko Mecir Lopez	Yan LOSER Taylor Ramsey Trachsel Trachsel Rekar Mesa Halama	15,817 ATTENDANCE 34,067 40,665 45,264 14,267 24,373 16,194 38,331
9/16 2000 5/19 5/20 5/21 5/26 5/27 5/28 6/19 6/20	H/A\(^A\) A A A H H H A A A	L W-L L W L L W L	3-5 SCORE 6-7 4-3 4-8 4-11 3-6 14-4 10-3 3-4	Garcia WINNER Mesa Yan Sele Sele Tomko Mecir Lopez Abbott	Yan LOSER Taylor Ramsey Trachsel Trachsel Rekar Mesa Halama Trachsel	15,817 ATTENDANCE 34,067 40,665 45,264 14,267 24,373 16,194 38,331 29,349
9/16 2000 5/19 5/20 5/21 5/26 5/27 5/28 6/19 6/20 6/21	H	L W-L L V L L L V L L L V L L L	3-5 SCORE 6-7 4-3 4-8 4-11 3-6 14-4 10-3 3-4 5-8	Garcia WINNER Mesa Yan Sele Sele Tomko Mecir Lopez Abbott Sele	Yan LOSER Taylor Ramsey Trachsel Trachsel Rekar Mesa Halama Trachsel Yan	15,817 ATTENDANCE 34,067 40,665 45,264 14,267 24,373 16,194 38,331 29,349 27,555
9/16 2000 5/19 5/20 5/21 5/26 5/27 5/28 6/19 6/20 6/21 9/18	H	L W-L L V L L L V L L L L L L L L L L L L L	3-5 SCORE 6-7 4-3 4-8 4-11 3-6 14-4 10-3 3-4 5-8 3-4	Garcia WINNER Mesa Yan Sele Sele Tomko Mecir Lopez Abbott Sele Paniagua	Yan LOSER Taylor Ramsey Trachsel Trachsel Rekar Mesa Halama Trachsel Yan Hernande	15,817 ATTENDANCE 34,067 40,665 45,264 14,267 24,373 16,194 38,331 29,349 27,555 22 13,129
9/16 2000 5/19 5/20 5/21 5/26 5/27 5/28 6/19 6/20 6/21 9/18 9/19	H/A\ A A A H H A A A H H H H H H H H H H H H	WL	3-5 SCORE 6-7 4-3 4-8 4-11 3-6 14-4 10-3 3-4 5-8 3-4 2-5	Garcia WINNER Mesa Yan Sele Sele Tomko Mecir Lopez Abbott Sele Paniagua Halama	Yan LOSER Taylor Ramsey Trachsel Trachsel Rekar Mesa Halama Trachsel Yan Hernand Harper	15,817 ATTENDANCE 34,067 40,665 45,264 14,267 24,373 16,194 38,331 29,349 27,555 gz 13,129 16,726
9/16 2000 5/19 5/20 5/21 5/26 5/27 5/28 6/19 6/20 6/21 9/18 9/19 9/20	H/A\(A \) A \(A \) H \(H \) H \(A \) A \(A \) H \(H \) H \(WL W L L W L L L L L L	3 - 5 SCORE 6 - 7 4 - 3 4 - 8 4 - 11 3 - 6 14 - 4 10 - 3 3 - 4 5 - 8 3 - 4 2 - 5 4 - 5	Garcia WINNER Mesa Yan Sele Sele Tomko Mecir Lopez Abbott Sele Paniagua Halama Sele	Yan LOSER Taylor Ramsey Trachsel Trachsel Rekar Mesa Halama Trachsel Yan Hernand Harper Lopez	15,817 ATTENDANCE 34,065 40,665 45,264 14,267 24,373 16,194 38,331 29,349 27,555 22 13,129 16,776 17,192
9/16 2000 5/19 5/20 5/21 5/26 5/27 5/28 6/19 6/20 6/21 9/18 9/19 9/20 2001	H/A\(^A\) A A A H H A A A H H H H H H H H H H H H	L WL L L W L L L L L L	3 - 5 SCORE 6 - 7 4 - 3 4 - 8 4 - 11 3 - 6 14 - 4 10 - 3 3 - 4 5 - 8 3 - 4 2 - 5 4 - 5 SCORE	Garcia WINNER Mesa Yan Sele Sele Tomko Mecir Lopez Abbott Sele Paniagua Halama Sele WINNER	Yan LOSER Taylor Ramsey Trachsel Trachsel Rekar Mesa Halama Trachsel Yan Hernand- Harper Lopez LOSER	15,817 ATTENDANCE 34,065 45,264 14,267 24,373 16,194 38,331 29,349 27,555 21 31,129 16,726 17,192 ATTENDANCE
9/16 2000 5/19 5/20 5/21 5/26 5/27 5/28 6/19 6/20 6/21 9/18 9/19 9/20 2001 6/1	H/A\(^A\) A A A H H A A A H H H A A A A A A A A	L W4L L W L L L W L L L L L L	3 - 5 SCORE 6 - 7 4 - 3 4 - 8 4 - 11 10 - 3 3 - 4 10 - 3 3 - 4 2 - 5 4 - 5 SCORE 4 - 8	Garcia WINNER Mesa Yan Sele Sele Sele Tomko Mecir Lopez Abbott Sele Paniagua Halama Sele WINNER Moyer	Yan LOSER Taylor Ramsey Trachsel Trachsel Rekar Mesa Halama Trachsel Yan Hernand Harper Lopez LOSER Rekar	15,817 ATTENDANCE 34,067 40,665 45,264 14,267 24,373 16,194 38,331 29,349 27,555 ez 13,129 16,726 17,192 ATTENDANCE 41,094
9/16 2000 5/19 5/20 5/21 5/26 5/27 5/28 6/19 6/20 6/21 9/18 9/19 9/20 2001 6/1 6/2	H/A\(^2\) A A A A H H A A A H H H H H H A A A A A	L W L L L L L L L L L L L L L L L L L L	3 - 5 SCORE 6 - 7 4 - 3 4 - 8 4 - 11 3 - 6 14 - 4 10 - 3 3 - 4 5 - 8 3 - 4 2 - 5 4 - 5 SCORE 4 - 8 4 - 7	Garcia WINNER Mesa Yan Sele Sele Tomko Mecir Lopez Abbott Sele Paniagua Halama Sele WINNER Moyer Abbott	Yan LOSER Taylor Ramsey Trachsel Trachsel Rekar Mesa Halama Trachsel Yan Hernand Harper Lopez LOSER Rekar Rupe	15,817 ATTENDANCE 34,065 40,665 45,264 14,267 24,373 16,194 38,331 29,349 27,555 gz 13,129 16,726 17,192 ATTENDANCE 41,094 45,473
9/16 2000 5/19 5/20 5/21 5/26 5/27 5/28 6/19 6/20 6/21 9/18 9/19 9/20 2001 6/1 6/2 6/3	H/A\(^2\) A A A A H H A A A H H H H H A A A A A A	W	3 - 5 SCORE 6 - 7 4 - 3 4 - 8 4 - 11 3 - 6 14 - 4 10 - 3 3 - 4 2 - 5 4 - 5 SCORE 4 - 8	Garcia WINNER Mesa Yan Sele Sele Tomko Mecir Lopez Abbott Sele Paniagua Halama Sele WINNER Moyer Abbott Garcia	Yan LOSER Taylor Ramsey Trachsel Trachsel Rekar Mesa Halama Trachsel Yan Hernandi Harper Lopez LOSER Rekar Rupe Sturtze	15,817 ATTENDANCE 34,065 45,264 14,267 24,373 16,194 38,331 29,349 27,555 21 31,129 16,726 17,192 ATTENDANCE 41,094 45,473 45,390
9/16 2000 5/19 5/20 5/21 5/26 5/27 5/28 6/19 6/20 6/21 9/18 9/19 9/20 2001 6/1 6/2 6/3 8/28	H H A A A A H H H H A A A A H H H H A A A A A H H H H H A A A A A H H H H H A A A A A A H H H H A A A A A A A A A A A A A A H H H H A	W	3 - 5 SCORE 6 - 7 4 - 3 4 - 8 4 - 11 3 - 6 14 - 4 10 - 3 3 - 4 2 - 5 4 - 5 SCORE 4 - 8 4 - 7 4 - 8 6 - 0	Garcia WINNER Mesa Yan Sele Sele Sele Lopez Abbott Sele Paniagua Halama Sele WINNER Moyer Abbott Garcia	Yan LOSER Taylor Ramsey Trachsel Trachsel Rekar Mesa Halama Trachsel Yan Hernand Harper Lopez LOSER Rekar Rupe Sturtze Pineiro	15,817 ATTENDANCE 34,067 40,665 45,264 14,267 24,373 16,194 38,331 29,349 27,555 ez 13,129 16,726 17,192 ATTENDANCE 41,094 45,473 45,390 11,687
9/16 2000 5/19 5/20 5/21 5/26 5/27 5/28 6/19 6/20 6/21 9/18 9/19 9/20 2001 6/2 6/3 8/28 8/29	H/A* A A A H H H H H H H H H H H H H H H H H	W	3 - 5 SCORE 6 - 7 4 - 3 4 - 8 4 - 11 3 - 6 14 - 4 10 - 3 3 - 4 5 - 8 3 - 4 2 - 5 SCORE 4 - 8 4 - 7 4 - 8 6 - 0 2 - 5	Garcia WINNER Mesa Yan Sele Sele Tomko Mecir Lopez Lopez Paniagua Halama Sele WINNER Moyer Abbott Garcia Wilson Moyer Moyer Moyer Moyer Moyer Moyer Moyer Moyer Moyer	Yan LOSER Taylor Ramsey Trachsel Trachsel Trachsel Rekar Mesa Halama Trachsel Yan Hernand Harper Lopez LOSER Rekar Rupe Sturtze Pineiro Sturtze	15,817 ATTENDANCE 34,065 40,665 45,264 14,267 24,373 16,194 38,331 29,349 27,555 ez 13,129 16,726 17,192 ATTENDANCE 41,094 45,473 45,390 11,687 12,792
9/16 2000 5/19 5/20 5/21 5/26 5/27 5/28 6/19 9/19 9/20 2001 6/1 6/2 6/3 8/28 8/29 8/30	H/A* A A A H H H H H H H H H H H H H H H H H	W	3 - 5 SCORE 6 - 7 4 - 8 4 - 11 3 - 6 14 - 4 10 - 3 3 - 4 5 - 8 4 - 5 SCORE 4 - 8 4 - 7 4 - 8 6 - 0 0 - 4	Garcia WINNER Mesa Yan Sele Sele Sele Tomko Mecir Lopez Abbott Sele Paniagua Halama Sele WINNER Moyer Abbott Garcia Wilson Moyer	Yan LOSER Taylor Ramsey Trachsel Trachsel Rekar Mesa Halama Trachsel Yan Hernand- Harper Lopez LOSER Rekar Rupe Sturtze Pineiro Sturtze Rupe	15,817 ATTENDANCE 34,067 40,665 45,264 14,267 24,373 16,194 38,331 29,349 27,555 ez 13,129 16,726 17,192 ATTENDANCE 41,094 45,473 45,390 11,687 12,792 12,260
9/16 2000 5/19 5/20 5/21 5/26 5/27 5/28 6/19 9/18 9/19 9/20 2001 6/1 6/2 6/2 6/3 8/3 8/39 9/3	H/A* A A A H H H H H H A A A A H H H H H A A A A H H H H H A A A A H H H H A A A A A H H H H A	W	3-5 SCORE 6-7 4-3 4-8 4-11 3-6 14-4 10-3 3-4 5-8 3-4 2-5 4-5 SCORE 4-8 4-7 4-8 6-0 2-5 0-4 2-3(11)	Garcia WINNER Mesa Yan Sele Sele Sele Tomko Mecir Lopez Abbott Sele Paniagua Halama Sele WINNER Moyer Abbott Garcia Wilson Moyer Garcia Chariton	Yan LOSER Taylor Taylor Ramsey Trachsel Trachsel Rekar Mesa Halama Trachsel Yan Hernand Harper Lopez LOSER Rekar Rupe Sturtze Pineiro Sturtze Rupe Yan	15,817 ATTENDANCE 34,066 40,665 45,264 14,267 24,373 16,194 38,331 29,349 27,555 ez 13,129 16,726 17,192 ATTENDANCE 41,094 45,473 45,390 11,687 12,792 12,260 45,728
9/16 2000 5/19 5/20 5/21 5/26 5/27 5/28 6/19 9/19 9/20 2001 6/1 6/2 6/3 8/28 8/29 8/30	H/A* A A A H H H H H H H H H H H H H H H H H	W	3-5 SCORE 6-7 4-3 4-8 4-11 3-6 14-4 10-3 3-4 5-8 3-4 2-5 4-5 SCORE 4-8 4-7 4-8 6-0 2-5 0-4 2-3(11)	Garcia WINNER Mesa Yan Sele Sele Sele Tomko Mecir Lopez Abbott Sele Paniagua Halama Sele WINNER Moyer Abbott Garcia Wilson Moyer	Yan LOSER Taylor Ramsey Trachsel Trachsel Rekar Mesa Halama Trachsel Yan Hernand- Harper Lopez LOSER Rekar Rupe Sturtze Pineiro Sturtze Rupe	15,817 ATTENDANCE 34,067 40,665 45,264 14,267 24,373 16,194 38,331 29,349 27,555 ez 13,129 16,776 17,192 ATTENDANCE 41,094 45,473 45,390 11,687 12,792 12,260

2002	H/A	W-L	SCORE	WINNER	LOSER	ATTENDANCE
5/21	Α	W	1-0	Kennedy	Moyer	41,845
5/22	Α	W	3 - 2	Rupe	Pineiro	39,734
5/23	Α	L	3 - 7	Baldwin	Sturtze	45,227
5/28	H	W	5 - 1	Rupe	Pineiro	10,810
5/29	Н	L	2 - 5	Garcia	Sturtze	10,586
7/11	/H	Ţ	0 - 4	Pineiro	Kennedy	
7/12	(H	L\	I - 2	Moyer	Harper	12,095
7/13	/H	W	4 - 3(10)		Halama	15,840
7/14	Н	L	6-7	Watson	Phelps	14,267
2003	H/A	W-L	SCORE	WINNER	LOSER	ATTENDANCE
7/11	Α	Ļ	3-4	Moyer	Harper	45,156
7/12	Α	W	6-5	Zambrano	Meche	45,655
7/13	A	L	2 - 13	Pineiro	Standridg	
8/26	A	L	3-9	Moyer	Zambrar	
8/27	Α	W	8-4	Waechter	Pineiro	42,442
8/28	A	W	3 - 2	Harper	Hasegaw	
9/2	H	L) Hasegawa	Carter	8,237
9/3	Н	W	7 - 0	Waechter	Garcia	8,696
9/4	Н	W	I -0 T	Sosa	Franklin	8,486
2004	H/A	W-L	SCORE	WINNER	LOSER	ATTENDANCE
8/5	Н	L	2 - 4(11)	Atchison	Baez	10,442
8/6	Н	W	2 - 1(10)	Harper	Nageotte	e 10,452
8/7	Н	L	2 - 5	Villone	Hendrick	cson 21,000
8/8	Н	W	5 - I	Bell	Moyer	13,780
8/23	Α	W	9 - 0	Kazmir	Madritsc	h 34,348
8/24	Α	W	6 - 5	Bell	Franklin	28,467
8/25	Α	W	6 - 5	Harper	Atchison	33,495

Year	Overall W-L	Home W-L	Road W-L
1998	5-6	2-4	3-2
1999	4-8	2-4	2-4
2000	3-9	1-5	2-4
2001	2-7	1-2	1-5
2002	4-5	2-4	2-1
2003	5-4	2-1	3-3
2004	5-2	2-2	3-0
Total	28-41	12-22	16-19

WINSTREAK	4, 8/8/04 - current
LOSS STREAK	8, 6/20/00-6/3/01
MOST RUNS GAME	
MOST RUNS ALLOWED, GAME	13, 7/13/03 at Seattle
MOST HITS,GAME	20, 5/28/00 at Tampa Bay
MOST HITSALLOWED, GAME	16, 3 times, latest 9/2/03 at Seattle (11 innings)
MOST RUNS, INNING	
MOST RUNS ALLOWED INNING	7 6/21/00 at Seattle 2nd inning



TEXAS RANGERS

ALL-TIMERESULTS

1998	H/A	W-L	SCORE	WINNER	LOSER	ATTENDANCE
4/21	Α	L	0 - 4	Sele	Springer	26,776
4/22	Α	L	2 - 7	Helling	Saunders	30,770
4/23	Α	W	12 - 5	Johnson	Oliver	33,319
6/ I	Н	W	4 - I	Arrojo	Burkett	24,388
6/2	Н	L	3 - 7	Witt	Johnson	24,477
7/17	Α	L	4 - 7	Oliver	Mecir	33,876
7/18	Α	L	8 - 9(10)	Crabtree	Yan	44,356
7/19	Α	L	4 - 7	Burkett	Rekar	34,700
9/11	Н	W	3 - 2	Saunders	Stottlemy	
9/12	Н	L	2-8	Helling	Santana	31,278
9/13	Н	W	10 - 5	White	Loaiza	34,007
1999	H/A	W-L	SCORE	WINNER	LOSER	ATTENDANCE
5/17	Α	W	13 - 3	Rupe	Burkett	29,946
5/18	Α	W	5 - 4	Arrojo	Morgan	29,706
5/19	Α	L	6 - 7	Zimmerman	Aldred	29,513
5/24	Н	L	3 - 12	Clark	Arrojo	14,290
5/25	Н	L	2 - 7	Venafro	Witt	14,516
5/26	Н	L	6 - 8	Helling	Santana	15,302
7/23	Н	L	11 - 18	Kolb	Rupe	18,960
7/24	Н	L	3 - 5	Loaiza	Newman	22,780
7/25	Н	L	3 - 4	Helling	Arrojo	21,202
9/17	Α	W	7 - 5	Newman	Helling	33,695
9/18	Α	L	1-6	Sele	Witt	36.820
9/19	Α	W	15 - 2	Arrojo	Burkett	24,930
2000	A H/A	W	15 - 2	WINNER		
2000 5/2	H/A	₩ -L	15 - 2 SCORE 1 - 8	WINNER Helling	LOSER Rupe	24,930 ATTENDANCE 15,067
2000 5/2 5/3	H/A H H	W-L L L	15 - 2 SCORE 1 - 8 1 - 5	WINNER Helling Clark	Rupe Gooden	24,930 ATTENDANCE 15,067 14,064
5/2 5/3 5/4	H/A H H	W-L L L W	I5-2 SCORE I-8 I-5 8-7(II)	WINNER Helling Clark Lopez	Rupe Gooden Zimmerm	24,930 ATTENDANCE 15,067 14,064 nan 14,107
5/2 5/3 5/4 5/15	H/A H H H A	W-L L L W L	I5 - 2 SCORE I - 8 I - 5 8 - 7(II) 5 - 6	WINNER Helling Clark Lopez Oliver	Rupe Gooden Zimmerm White	24,930 ATTENDANCE 15,067 14,064 man 14,107 26,683
5/2 5/3 5/4 5/15 5/16	H/A H H A A	W-L L W L L	I5 - 2 SCORE I - 8 I - 5 8 - 7(II) 5 - 6 7 - 9	WINNER Helling Clark Lopez Oliver Zimmerman	Rupe Gooden Zimmerm White Lopez	24,930 ATTENDANCE 15,067 14,064 nan 14,107 26,683 31,033
5/2 5/3 5/4 5/15 5/16 5/17	H/A H H A A A	WL L L W L L L	15 - 2 SCORE 1 - 8 1 - 5 8 - 7(11) 5 - 6 7 - 9 6 - 11	WINNER Helling Clark Lopez Oliver Zimmerman Crabtree	Rupe Gooden Zimmerm White Lopez Rekar	24,930 ATTENDANCE 15,067 14,064 nan 14,107 26,683 31,033 27,342
5/2 5/3 5/4 5/15 5/16 5/17 6/16	H/A H H A A A H	WL L L W L L L	I5-2 SCORE I-8 I-5 8-7(II) 5-6 7-9 6-II 9-2	WINNER Helling Clark Lopez Oliver Zimmerman Crabtree Yan	Rupe Gooden Zimmerm White Lopez Rekar Oliver	24,930 ATTENDANCE 15,067 14,064 han 14,107 26,683 31,033 27,342 16,834
5/2 5/3 5/4 5/15 5/16 5/17 6/16 6/17	H/A H H A A A H H	WL L W L L W L	I5-2 SCORE I-8 I-5 8-7(II) 5-6 7-9 6-II 9-2 0-5	WINNER Helling Clark Lopez Oliver Zimmerman Crabtree Yan Perisho	Rupe Gooden Zimmern White Lopez Rekar Oliver Lidle	24,930 ATTENDANCE 15,067 14,064 nan 14,107 26,683 31,033 27,342 16,834 22,813
5/2 5/3 5/4 5/15 5/16 5/17 6/16 6/17 6/18	H/A H H A A A H H	W L L W L W	I5-2 SCORE I-8 I-5 8-7(II) 5-6 7-9 6-II 9-2 0-5 6-I	WINNER Helling Clark Lopez Oliver Zimmerman Crabtree Yan Perisho White	Rupe Gooden Zimmerm White Lopez Rekar Oliver Lidle Helling	24,930 ATTENDANCE 15,067 14,064 nan 14,107 26,683 31,033 27,342 16,834 22,813 20,197
5/2 5/3 5/4 5/15 5/16 5/17 6/16 6/17 6/18 6/23	H/A H H A A A H H H A	WL L L V L L V V V	I5-2 SCORE I-8 I-5 8-7(II) 5-6 7-9 6-II 9-2 0-5 6-I 7-4	WINNER Helling Clark Lopez Oliver Zimmerman Crabtree Yan Perisho White Lidle	Rupe Gooden Zimmerm White Lopez Rekar Oliver Lidle Helling Helling	24,930 ATTENDANCE 15,067 14,064 14,107 26,683 31,033 27,342 16,834 22,813 20,197 42,336
5/2 5/3 5/4 5/15 5/16 5/17 6/16 6/17 6/18 6/23 6/24	H/A H H A A A H H H A A	W L L L W L W W W	SCORE 1 - 8 1 - 5 8 - 7(11) 5 - 6 7 - 9 6 - 11 9 - 2 0 - 5 6 - 1 7 - 4 9 - 7	WINNER Helling Clark Lopez Oliver Zimmerman Crabtree Yan Perisho White Lidle White	Rupe Gooden Zimmern White Lopez Rekar Oliver Lidle Helling Helling Crabtree	24,930 ATTENDANCE 15,067 14,064 an 14,107 26,683 31,033 27,342 16,834 22,813 20,197 42,336 48,256
5/2 5/3 5/4 5/15 5/16 5/17 6/16 6/17 6/18 6/23	H/A H H A A A H H H A A A A A	W-L L L L L V L V V V V V	15 - 2 SCORE 1 - 8 1 - 5 8 - 7(11) 5 - 6 7 - 9 6 - 11 9 - 2 0 - 5 6 - 1 7 - 4 9 - 7 5 - 9	WINNER Helling Clark Lopez Oliver Zimmerman Crabtree Yan Perisho White Lidle White Rogers	Rupe Gooden Zimmerm White Lopez Rekar Oliver Lidle Helling Helling	24,930 ATTENDANCE 15,067 14,064 14,107 26,683 31,033 27,342 16,834 22,813 20,197 42,336
2000 5/2 5/3 5/4 5/15 5/16 5/17 6/16 6/17 6/18 6/23 6/24	H/A H H A A A H H H A A	W-L L L L L V L V V V V V	SCORE -8	WINNER Helling Clark Lopez Oliver Zimmerman Crabtree Yan Perisho White Lidle White Rogers	Rupe Gooden Zimmerm White Lopez Rekar Oliver Lidle Helling Helling Crabtree Lopez	24,930 ATTENDANCE 15,067 14,064 an 14,107 26,683 31,033 27,342 16,834 22,813 20,197 42,336 48,256
2000 5/2 5/3 5/4 5/15 5/16 5/17 6/16 6/17 6/18 6/23 6/24 6/25 2001 5/22	H/A H H A A A H H A A A H	W	SCORE 1 - 8 1 - 5 8 - 7(11) 5 - 6 7 - 9 6 - 11 9 - 2 0 - 5 6 - 1 7 - 4 9 - 7 5 - 9 SCORE 2 - 5	WINNER Helling Clark Lopez Oliver Zimmerman Crabtree Yan Perisho White Lidle White Rogers WINNER Rogers	LOSER Rupe Gooden Zimmerm White Lopez Rekar Oliver Lidle Helling Helling Crabtree Lopez LOSER Rekar	24,930 ATTENDANCE 15,067 14,064 14,107 26,683 31,033 27,342 16,834 22,813 20,197 42,336 48,256 37,107 ATTENDANCE 9,576
2000 5/2 5/3 5/4 5/15 5/16 5/17 6/16 6/17 6/18 6/23 6/24 6/25 2001 5/22 5/23	H/A H H A A A H H H A A A H H H H H H H	W	I - 8 I - 8 I - 5 8 - 7(II) 5 - 6 7 - 9 6 - II 9 - 2 0 - 5 6 - I 7 - 4 9 - 7 5 - 9 SCORE 2 - 5 I 0 - 6	WINNER Helling Clark Lopez Oliver Zimmerman Crabtree Yan Perisho White Lidle White Rogers WINNER Rogers Wheeler	Rupe Gooden Zimmerm White Lopez Rekar Cliver Lidle Helling Helling Crabtree Lopez LOSER Rekar Crabtree	24,930 ATTENDANCE 15,067 14,064 14,107 26,683 31,033 27,342 16,834 22,813 20,197 42,336 48,256 37,107 ATTENDANCE 9,576 9,213
2000 5/2 5/3 5/4 5/15 5/16 5/17 6/16 6/17 6/18 6/23 6/24 6/25 2001 5/22 5/23 5/24	H/A H H H A A A A H H H A A A A H H H H H	W	SCORE 1 - 8 1 - 5 8 - 7(11) 5 - 6 6 - 11 9 - 2 0 - 5 6 - 1 7 - 4 9 - 7 5 - 9 SCORE 2 - 5 10 - 6 3 - 9	WINNER Helling Clark Lopez Oliver Zimmerman Crabtree Yan Perisho White Lidle White Rogers WINNER Rogers	LOSER Rupe Gooden Zimmerm White Lopez Rekar Oliver Lidle Helling Helling Crabtree Lopez LOSER Rekar	24,930 ATTENDANCE 15,067 14,064 14,107 26,683 31,033 27,342 16,834 22,813 20,197 42,336 48,256 37,107 ATTENDANCE 9,576
2000 5/2 5/3 5/4 5/15 5/16 6/17 6/18 6/23 6/24 6/25 2001 5/22 5/23 5/24 7/20	H/A H H H A A A A H H H H H H H H H H H	W	SCORE 1 - 8 1 - 5 8 - 7(11) 5 - 6 7 - 9 6 - 11 9 - 2 0 - 5 6 - 1 7 - 4 9 - 7 5 - 9 SCORE 2 - 5 10 - 6 3 - 9 1 - 4	WINNER Helling Clark Lopez Oliver Zimmerman Crabtree Yan Perisho White Lidle White Rogers WINNER Rogers Wheeler	Rupe Gooden Zimmerm White Lopez Rekar Oliver Lidle Helling Helling Crabtree Lopez LOSER Rekar Crabtree Sturtze Lopez Lopez	24,930 ATTENDANCE 15,067 14,064 14,107 26,683 31,033 27,342 16,834 22,813 20,197 42,336 48,256 37,107 ATTENDANCE 9,576 9,213
2000 5/2 5/3 5/4 5/15 5/16 5/17 6/16 6/17 6/18 6/23 6/24 6/25 2001 5/22 5/23 5/24 7/20 7/21	H/A H H H A A A A H H H H H H H H H H H H	W	15 - 2 SCORE 1 - 8 1 - 5 5 - 6 7 - 9 6 - 11 7 - 4 9 - 7 5 - 9 SCORE 2 - 5 10 - 6 3 - 9 1 - 4 2 - 1	WINNER Helling Clark Lopez Oliver Zimmerman Crabtree Yan Perisho White Lidle White Rogers WINNER Rogers Wheeler Helling Davis Zambrano	Rupe Gooden Zimmern White Lopez Rekar Oliver Lidle Helling Helling Crabtree Lopez LOSER Rekar Crabtree Sturtze Lopez Lopez Lopez	24,930 ATTENDANCE 15,067 14,107 26,683 31,033 27,342 16,834 22,813 20,197 42,336 48,256 37,007 ATTENDANCE 9,576 9,213 9,175 13,611 37,070
2000 5/2 5/3 5/3 5/4 5/15 5/16 6/16 6/17 6/16 6/24 6/25 2001 5/22 5/24 7/20 7/21 7/22	H/A H H H A A A A H H H H H H H H H H H	W	I5-2 SCORE I-8 I-5 8-7(II) 5-6 7-9 6-II 9-2 0-5 6-I 7-4 9-7 5-9 SCORE 2-5 I0-6 3-9 I-4 2-1 7-4	WINNER Helling Clark Lopez Oliver Zimmerman Crabtree Yan Perisho White Rogers WINNER Rogers Wheeler Helling Davis Zambrano Sturtze	Rupe Gooden Zimmern White Lopez Rekar Oliver Lidle Helling Crabtree Lopez LOSER Rekar Crabtree Sturtze Lopez Oliver Moreno	24,930 ATTENDANCE 15,067 14,064 Ian 14,107 26,683 31,033 27,342 16,834 22,813 20,197 42,336 48,256 37,107 ATTENDANCE 9,576 9,213 9,175 13,611 37,070 14,732
2000 5/3 5/4 5/15 5/16 5/17 6/16 6/17 6/18 6/23 6/24 6/25 2001 5/22 5/23 5/24 7/20 7/21 7/22 7/27	H/A H H H A A A A H H H H A A A A H H H H	W	I5-2 SCORE I-8 8-7(II) 5-6 7-9 6-II 9-2 0-5 6-I 7-4 9-7 5-9 SCORE 2-5 I0-6 2-5 I0-6 1-7 1-4 2-7 1-7 1-7 1-7 1-7 1-7 1-7 1-7 1	WINNER Helling Clark Lopez Oliver Zimmerman Crabtree Yan Perisho White Lidle White Rogers WINNER Rogers Wheeler Helling Davis Zambrano Sturtze Bell	Rupe Gooden Zimmern White Lopez Rekar Oliver Lidle Helling Helling Crabtree Lopez LOSER Rekar Crabtree Lopez	24,930 ATTENDANCE 15,067 14,064 14,107 26,683 31,033 27,342 16,834 22,813 20,197 42,336 48,256 37,107 ATTENDANCE 9,576 9,213 9,175 13,611 37,070 14,732 38,213
2000 5/2 5/3 5/3 5/4 5/15 5/16 6/16 6/17 6/16 6/24 6/25 2001 5/22 5/24 7/20 7/21 7/22	H/A H H H A A A A H H H H H H H H H H H	W	I5-2 SCORE I-8 I-5 8-7(II) 5-6 7-9 6-II 9-2 0-5 6-I 7-4 9-7 5-9 SCORE 2-5 I0-6 3-9 I-4 2-1 7-4	WINNER Helling Clark Lopez Oliver Zimmerman Crabtree Yan Perisho White Lidle White Rogers WINNER Rogers Wheeler Helling Davis Zambrano Sturtze Bell	Rupe Gooden Zimmern White Lopez Rekar Oliver Lidle Helling Crabtree Lopez LOSER Rekar Crabtree Sturtze Lopez Oliver Moreno	24,930 ATTENDANCE 15,067 14,064 Ian 14,107 26,683 31,033 27,342 16,834 22,813 20,197 42,336 48,256 37,107 ATTENDANCE 9,576 9,213 9,175 13,611 37,070 14,732

2002	H/A	W-L	SCORE	WINNER	LOSER	ATTENDANCE
7/2	· A	L	1 - 3	Rogers	Sturtze	20,295
7/3	Α	L	5 - 6	Rocker	Colome	30,762
7/4	Α	L	8-11	Lewis	Harper	48,719
8/30	Α	W	9 - 7	Phelps	VanPopp	
8/31	Α	W	7 - 5	Gardner	Kolb	30,757
9/1	Α	W	8 - 2	Zambrano	Reyes	28,158
9/6	Н	L	3-9	Reyes	Harper	10,298
9/7	Н	L	2-11	Park	Zambrar	
9/8	H	W	6-3	Sosa	Benoit	11,779
2003	H/A	W-L	SCORE	WINNER	LOSER	ATTENDANCE
5/20	Α	L	2 - 5	Benoit	Brazelto	n 18,510
5/21	Α	L	7 - 8	Cordero	Colome	18,160
5/22	Α	L	8 - 10	Van Poppel	Harper	20,353
5/27	Н	L	2-4	Lewis	Reyes	9,133
5/28	Н	W		Gonzalez	Benes	8,654
7/17	Н	L	6-12	Thomson	Kennedy	
7/18	Н	W	2-0	Gonzalez	Valdes	9,676
7/19	H	L	3 - 7	Benoit	Zambrar	
7/20	Н	W	15 - 4	Sosa	Mounce	13,730
2004	H/A	W-L	SCORE	WINNER	LOSER	ATTENDANCE
5/3	Α	L	0 - 9	Rogers	Abbott	18,116
5/4	Α	W	5 - 4	Carter	Nelson	20,228
5/5	Α	L	I - 6	Drese	Waechte	
5/11	Н	L	4 - 5	Ramirez	Waechte	,
5/12	Н	L	8 - 9	Park	Halama	10,202
5/13	Н	W	6 - 3	Hendrickso		10,234
8/13	Α	L	3 - 5	Rogers	Bell	30,266
8/14	Α	L	5 - 6	Brocail	Nunez	38,620
8/15	Α	L	2-6	Drese	Sosa	23,051

Year	Overall W-L	Home W-L	Road W-L
1998	4-7	3-2	1-5
1999	4-8	0-6	4-2
2000	5-7	3-3	2-4
2001	4-5	3-3	1-2
2002	4-5	1-2	3-3
2003	3-6	3-3	0-3
2004	2-7	1-2	1-5
Total	26-45	14-21	12-24

WIN STREAK	3, 3 times, latest 8/30/02-9/1/02
LOSS STREAK	7, 5/24/99-7/25/99
MOST RUNS GAME	15, 2 times, latest 7/20/03 at Tampa Bay
MOST RUNS ALLOWED, GAME	13, 7/27/01 at Texas
MOST HITS,GAME	18, 2 times, latest 7/20/03 at Tampa Bay
MOST HITSALLOWED, GAME	18, 7/18/98 at Texas (10 innings)
MOST RUNS, INNING	7, 7/20/03 at Tampa Bay, 4th inning
MOST RUNS ALLOWED INNING	8 5/3/04 at Texas 1st inning

TORONTO BLUE JAYS

ALL-TIMERESULTS

Al15	1998	H/AW-L	SCORE	WINNER	LOSER A	ATTENDANCE	2002	H/A	W-L
S721 A L 1-6 Guzman Arrojo 30,108 4/14 H W 6/15 H W 8-7 White Quantrill 24,122 6/3 A L 6/3 A L 6/16 H W 4-3 White Quantrill 24,122 6/3 A L 6/3 A L 6/17 A L 2-1 Arrojo Guzman 24,394 6/4 A L 6/5 A W 4-7 Arrojo Guzman 24,394 6/5 A W 4-7 A L 0-8 Carpenter Springer 29,198 6/25 H L 6/15 A W 6/15 A L 1-2 Quantrill White 31,240 6/26 H W 7/15 L L 2-7 L L 2-7 Van Ryn 35,689 7/19 A L 1-7 Wells Saunders 32,053 6/27 H W 1-1 Carpenter Springer 29,198 6/25 H L 2-8 Wells Saunders 37,160 9/13 A L 4/14 A L 6-7 (11) L L 2-7 2000 H/AWL SCORE WINNER LOSER ATTENDANCE Mile L 2-8 Wells Saunders 20,556 6/26 H W 5/12 Rupe Hamilton 22,062 9/22 H L 2-8 Wells Saunders 20,556 6/27 H W 4-3 White 24,639 4/24 H L 2-8 Wells Saunders 19,781 3/13 A W 8-1 L 2-8 Wells Saunders 19,781 3/13 A W 8-1 L 2-8 Wells Saunders 14,657 4/23 H W 4-3 White Scobar 15,788 Mile 20,054 4/23 H W 6/28 H L 2-3 Wells Saunders 24,437 9/22 A W 3-2 Lidle 20,054 4/23 H W 6/28 H L 2-3 Wells Lopez 15,788 Mile 15,78					Springer				
6/15 H W 8 - 7 White Quantrill 24,122 6/3 A L 6/16 H W 4 - 3 Mecir Myers 24,278 6/5 A W 7/3 A L 2-3(10) Myers Yan 25,625 6/6 A L 7/3 A L 1-2 Quantrill White 31,240 6/25 H L 1-2 Quantrill White 31,240 6/26 H W 7-5 Lopez Yan Ryn 35,689 7/19 A L 1-5 (Lopez WinNer LOSER ATTENDANCE 7/20 A L 7/20 A L 7/20 A L 1-7 Wells Saunders 37,160 7/21 A W 8-5 White Hamilton 23,710 9/14 A L 1-11 Carpenter Santana 23,765 9/20 H L 5-7(11) Loyed Wills 18,633 9/21 H W 6/25 H W 11-4 Alvarez Wells 18,633 9/21 H W 6/26 H W 5-2 Rupe Hamilton 22,062 9/22 H L 6/28 H L 2-3 Eliand Carpenter 17,777 7/20 A L 7/3 A L 0-5 Carpenter White 24,639 4/24 H L 2-8 Wells Wheeler 19,781 9/29 H L 2-6 Escobar Witt 22,180 5/14 A L 3-12 Castillo Lidle 20,054 6/28 H L 2-2 Secobar Witt 22,180 5/14 A L 1-17 Trachsel Escobar 14,657 8/4 H W 11-1 Trachsel Escobar 14,657									
6/16									
A									
7/3 A L 2-3(10) Myers									١٨/
7/4 A L 0-8 Carpenter Springer 29,198 7/5 A L 1-2 Quantrill 7/15 White 31,240 7/20 H L 5-7(12) Lopez 7/20 R L 1-2 7/20 H W 7-5 Lopez 7/20 Risley 32,183 7/20 A L 1-7 7/20 R L 1-7 7/20 R L 1-7 7/20 R L 1-1 7/20			2-3(10)	Myers		25,625			
			0-8	Carpenter					ı.
9/19									W
1999 H							6/27		
1999 H/AWL SCORE WINNER LOSER ATTENDANCE 17/20 A L 4/12 A L 1-7 Wells Saunders 37,160 9/13 A L 4/13 A W 8-5 White Hamilton 23,710 1/10 A L 4/13 A L 6-7(11) Lloyd Lopez 23,847 9/15 A W 4/15 A L 1-11 Carpenter Santana 23,765 9/20 H W 4/15 A W 4/15									
A	-								
A A									
A 1									
Al15									W
6/26		A L	I - I				9/20	Н	W
							9/21	Н	W
							9/22	Н	L
7/2							2003	H/A	W-L
7/3 A L 0 - 5 Carpenter Write 25,344							4/22	н	W
7/4									
9/28									
Solution									w
Trachsel	9/29	H L	2-6	Escobar	Witt	22,180	5/14	Α	L
17/30 A W N N N N N N N N N	2000	H/AW-L	SCORE	WINNER	LOSER A	ATTENDANCE			W
S/13			4 - 3	White	Carpenter	20,054			W
1					Lidle	20,054			۷۷
15,008						15,788			W
1									w
7/19							1 8/5	п	
7/20									L
9/22 A W 3-2 Lidle Frascatore 18,063 9/11 H L 9/23 A L 6-7 Koch Enders 24,437 9/22 A W 9/25 A W 5-1 Wilson Loaiza 20,715 9/26 A W 5-1 Wilson Loaiza 20,715 9/27 A W 6-0 Harper Trachsel 28,117 9/23 A L 9/28 A TTENDANCE 1001 H/AWL SCORE WINNER LOSER ATTENDANCE 1004 H/AWL SCORE WINNER LOSER ATTENDANCE 1005 A L 1006 A W 1-1 Carpenter Rekar 10,881 6/23 A L 107 A L 107 A L 107 A L 108 A W 1-1 Carpenter Rekar 10,881 108 A W 1-1 Carpenter Rekar 10,881 109 A W 1-3 Wilson Wilson Wilson 48,115 109 A W 1-3 Wilson Wilson 48,115 109 A W 1-3 Wilson Wilson Wilson 48,115 109 A W 1-1 Wilson Wilson 20,15 109 A W 1-1 Wilson 20,15 109 A Wilson 20,15 109 A W 1-1 Wilson 20,15 109 A Wilson 20,15 109 A W 1-1	6/29	H L	3 - 12	Castillo	Lidle	21,666	8/6	Н	L
9724 A W 6-0 Harper Trachsel 28,177 9723 A L 9725 A W 5-1 Wilson Loaiza 20,715 9724 A L 9726 A W 5-1 Wilson Loaiza 20,715 9724 A L 9726 A L 9727 A	6/29 7/19	H L A L	3 - 12 2 - 5	Castillo Escobar	Lidle Lopez	21,666 18,751	8/6 9/9 9/10	H H H	W L
9/25 A W 5-1 Wilson Loaiza 20,715 2001 H/AW4 SCORE WINNER LOSER ATTENDANCE 4/3 H W 8-1 Lopez Control Hill 10,566 4/5 H L 0-11 Carpenter Rekar 10,881 4/9 A L 1-8 Hamilton Wilson 48,115 4/10 A L 2-3(10) Quantrill Sturtze 18,071 4/11 A W 4-3 Yan Koch 24,017 4/11 A W 4-3 Yan Koch 24,017 4/11 A W 4-3 Yan Koch 24,017 4/14 H L 1-8 Loaiza Lopez 15,078 6/6 A W 6-2 Kennedy Michalak 16,298 6/7 A L 7-8 Borbon Phelps 26,835 7/3 H W 7-2 Kennedy Michalak 13,789 7/4 H L 1-8 Parris Rekar 13,119 7/24 A L 7/35 H L 4-7 Hamilton Rupe 10,706 7/37 H W 7-2 Kenker Lyon 25,344 7/30 H L 7/31 H W 7-4 Rekar Lyon 25,344 7/32 A L 7,730 H L 7/32 A L 7,730 H L 7/32 A L 7,730 H L 7/33 H W 7-4 Rekar 13,119 7/25 A L 7/30 H L 7/31 H W 7-1 Rekar Scoobar 13,351 8/11 H W 9/27 H W 5-1 Colome Eyre 13,045 9/18 A L 9/125 A L 9	6/29 7/19 7/20 9/22	H L A L A L A W	3 - 12 2 - 5 5 - 6 3 - 2	Castillo Escobar Quantrill Lidle	Lidle Lopez White	21,666 18,751 18,915 18,063	8/6 9/9 9/10 9/11	H H H	L L
2001 H/AW-L SCORE WINNER LOSER ATTENDANCE 4/3 H W 8-1 Lopez Parris 26,678 4/4 H L 8-11 Quantrill Hill 10,566 6/22 A W 4/5 H L 0-11 Carpenter Rekar 10,881 6/23 A L 4/9 A L 1-8 Hamilton Wilson 48,115 6/24 A W 4/10 A L 2-3(10) Quantrill Sturtze 18,071 6/28 H W 4/11 A W 4-3 Yan Koch 24,017 6/29 H L 6/28 Kennedy Michalak 16,298 7/10 H W 1/2 6/20 H W	6/29 7/19 7/20 9/22 9/23	H L A L A W A L	3 - 12 2 - 5 5 - 6 3 - 2 6 - 7	Castillo Escobar Quantrill Lidle Koch	Lidle Lopez White Frascatore Enders	21,666 18,751 18,915 18,063 24,437	8/6 9/9 9/10 9/11 9/22	H H H A	W L L W
100	6/29 7/19 7/20 9/22 9/23 9/24	H L A L A W A L A W	3 - 12 2 - 5 5 - 6 3 - 2 6 - 7 6 - 0	Castillo Escobar Quantrill Lidle Koch Harper	Lidle Lopez White Frascatore Enders Trachsel	21,666 18,751 18,915 18,063 24,437 28,117	8/6 9/9 9/10 9/11 9/22 9/23	H H H A A	W L W L
14/4	6/29 7/19 7/20 9/22 9/23 9/24 9/25	H L A L A W A L A W A W	3 - 12 2 - 5 5 - 6 3 - 2 6 - 7 6 - 0 5 - 1	Castillo Escobar Quantrill Lidle Koch Harper Wilson	Lidle Lopez White Frascatore Enders Trachsel Loaiza	21,666 18,751 18,915 18,063 24,437 28,117 20,715	8/6 9/9 9/10 9/11 9/22 9/23 9/24	HHHHAAA	W L L
A/5	6/29 7/19 7/20 9/22 9/23 9/24 9/25	H L A L A W A L A W A W A W H/AW-L	3-12 2-5 5-6 3-2 6-7 6-0 5-1	Castillo Escobar Quantrill Lidle Koch Harper Wilson	Lidle Lopez White Frascatore Enders Trachsel Loaiza	21,666 18,751 18,915 18,063 24,437 28,117 20,715	8/6 9/9 9/10 9/11 9/22 9/23 9/24 9/25	HHHHAAAA	W L W L L
4/9 A L 1-8 Hamilton Wilson 48,115 6/24 A W 4/10 A L 2-3(10) Quantrill Sturtze 18,071 6/28 H W 4/11 A W 4-3 Yan Koch 24,017 6/29 H L 6/29 H W 6/24 A W 6/29 H W 6/30 H W W 1 1 H W 7 A L 7	6/29 7/19 7/20 9/22 9/23 9/24 9/25 2001 4/3	H L A L A W A L A W A W W H/AWL	3-12 2-5 5-6 3-2 6-7 6-0 5-1 SCORE 8-1	Castillo Escobar Quantrill Lidle Koch Harper Wilson WINNER Lopez	Lidle Lopez White Frascatore Enders Trachsel Loaiza LOSER Parris	21,666 18,751 18,915 18,916 21,437 28,117 20,715 ATTENDANCE 26,678	8/6 9/9 9/10 9/11 9/22 9/23 9/24 9/25 2004	H H H A A A	W L W L L L
A/10	6/29 7/19 7/20 9/22 9/23 9/24 9/25 2001 4/3 4/4	H L A L A W A L A W A W H/AWL H W H L	3 - 12 2 - 5 5 - 6 3 - 2 6 - 7 6 - 0 5 - 1 SCORE 8 - 1 8 - 11	Castillo Escobar Quantrill Lidle Koch Harper Wilson WINNER Lopez Quantrill	Lidle Lopez White Frascatore Enders Trachsel Loaiza LOSER Parris Hill	21,666 18,751 18,915 18,063 24,437 28,117 20,715 ATTENDANCE 26,678 10,566	8/6 9/9 9/10 9/11 9/22 9/23 9/24 9/25 2004	H H H A A A A	W L W L L L
4/11 A W 4-3 Yan Koch 24,017 6/29 H L 6/5 A L 1-13 Loaiza Lopez 15,078 6/30 H W 6/6 A W 6-2 Kennedy Michalak 16,298 7/11 H L 6/7 A L 7-8 Borbon Phelps 26,835 7/123 A L 7/3 H W 7-2 Kennedy Michalak 13,789 7/23 A L 7/3 H W 7-2 Kennedy Michalak 13,789 7/23 A L 7/3 H L 1-8 Parris Rekar 13,119 77/24 A L 7/5 H L 4-7 Hamilton Rupe 10,706 7/25 A L 7/30 H L 9/22 A L 7-8 Coco Colome 2	6/29 7/19 7/20 9/22 9/23 9/24 9/25 2001 4/3 4/4 4/5	H L A L A W A L A W A W H/AWL H W H L H L	3-12 2-5 5-6 3-2 6-7 6-0 5-1 SCORE 8-1 8-11 0-11	Castillo Escobar Quantrill Lidle Koch Harper Wilson WINNER Lopez Quantrill Carpenter	Lidle Lopez White Frascatore Enders Trachsel Loaiza LOSER Parris Hill Rekar	21,666 18,751 18,915 18,963 24,437 28,117 20,715 ATTENDANCE 26,678 10,566 10,881	8/6 9/9 9/10 9/11 9/22 9/23 9/24 9/25 2004 6/22 6/23	H H H A A A A A	W L L L W L L W L
6/5 A L I-13 Loarza Lopez IS,0/8 6/30 H W 6/6 A W 6-2 Kennedy Michalak 16,298 7/11 H L 1-18 Parris Rekar 13,119 7/24 A L 7-8 H L 1-8 Parris Rekar 13,119 7/24 A L 1-8 P3/21 A W 7-2 Kennedy Michalak 13,789 7/24 A L 7/25 A L 1-18 P3/21 A W 7-4 Hamilton Rupe 10,706 7/25 A L 7/25 A L 1-18 P3/21 A W 7-4 Rekar Lyon 25,344 7/30 H L 1-18 P3/22 A L 7-8 Coco Colome 24,691 7/31 H W 9/22 A W 1-0 Kennedy Escobar 31,351 8/1 H W 9/27 H W 5-1 Colome Eyre 13,045 9/17 A W 9/28 H W 6-1 Rekar Escobar 10,586 9/18 A W 9/29 H W 5-2 Bierbroth 4lalladay 17,635 9/19 A L	6/29 7/19 7/20 9/22 9/23 9/24 9/25 2001 4/3 4/4 4/5 4/9	H L L A L L A W A W W W W W H W L L A L L L L L L L L L L L L L L L L	3-12 2-5 5-6 3-2 6-7 6-0 5-1 SCORE 8-1 8-11 0-11 1-8	Castillo Escobar Quantrill Lidle Koch Harper Wilson WINNER Lopez Quantrill Carpenter Hamilton	Lidle Lopez White Frascatore Enders Trachsel Loaiza LOSER Parris Hill Rekar Wilson	21,666 18,751 18,915 18,063 24,437 28,117 20,715 ATTENDANCE 26,678 10,566 10,881 48,115	8/6 9/9 9/10 9/11 9/22 9/23 9/24 9/25 2004 6/22 6/23 6/24	H H H A A A A A A A A	W L L W L W
6/6 A W 6-2 Kennedy Pilchalak 16,298 7/1 H L 6/72 Kennedy Pilchalak 18,298 7/1 H L 6/72 Kennedy Michalak 13,789 7/23 A L 7.8 Kennedy Michalak 13,789 7/24 A L 7/25 Kennedy Kenne	6/29 7/19 7/20 9/22 9/23 9/24 9/25 2001 4/3 4/4 4/5 4/9 4/10	H L L A L L A W A W W H L L L A W A W A W H L L A W W M A W W M A W M M M M M M M M M M	3 - 12 2 - 5 5 - 6 3 - 2 6 - 7 6 - 0 5 - 1 SCORE 8 - 1 8 - 1 0 - 11 1 - 8 2 - 3(10) 4 - 3	Castillo Escobar Quantrill Lidle Koch Harper Wilson WINNER Lopez Quantrill Carpenter Hamilton Quantrill	Lidle Lopez White Frascatore Enders Trachsel Loaiza LOSER Parris Hill Rekar Wilson Sturtze	21,666 18,751 18,915 21,8063 24,437 28,117 20,715 XTTENDANCE 26,678 10,566 10,881 48,115 18,071	8/6 9/9 9/10 9/11 9/22 9/23 9/24 9/25 2004 6/22 6/23 6/24 6/28	H H H A A A A A A H	W L L W L W W W W W W W W W W W W W W W
7/3 H W 7-2 Kennedy Michalak 13,789 //24 A L 7/24 H L 1-8 Parris Rekar 13,119 7/25 A L 7/25 H L 4-7 Hamilton Rupe 10,706 7/25 A L 9/21 A W 7-4 Rekar Lyon 25,344 7/30 H L 9/22 A L 7-8 Coco Colome 24,691 8/31 H W 9/23 A W 1-0 Kennedy Escobar 31,351 8/1 H W 9/27 H W 5-1 Colome Eyre 13,045 9/17 A W 9/28 H W 6-1 Rekar Escobar 10,586 9/18 A A 9/29 H W 5-2 Bierbrodt Halladay 17,635 9/19 A L	6/29 7/19 7/20 9/22 9/23 9/24 9/25 2001 4/3 4/4 4/5 4/9 4/10 4/11 6/5	H L L A W L A W W H L L A W L A W A W L A W A W L A W L A A W L A A W L A A W L A A W L	3 - 12 2 - 5 5 - 6 3 - 2 6 - 7 6 - 0 5 - 1 SCORE 8 - 1 8 - 11 0 - 11 1 - 8 2 - 3(10) 4 - 3	Castillo Escobar Quantrill Lidle Koch Harper Wilson WINNER Lopez Quantrill Carpenter Hamilton Quantrill Yan Loaiza	Lidle Lopez White Frascatore Enders Trachsel Loaiza LOSER Parris Hill Rekar Wilson Sturtze Koch Lopez	21,666 18,751 18,915 18,905 24,437 28,117 20,715 ATTENDANCE 26,678 10,566 10,881 48,115 18,071 24,017 15,078	8/6 9/9 9/10 9/11 9/22 9/23 9/24 9/25 2004 6/22 6/23 6/24 6/28 6/29	H H H A A A A A H H	W L L W L W L W L
7/4 H L L 1-8 Parris Rekar 13,119 //24 A L L 1-7/15 H L 4-7 Hamilton Rupe 10,706 /7/25 A L 19/21 A U 7-4 Rekar Lyon 25,344 /7/30 H L 4-7/30 P/22 A L 7-8 Coco Colome 24,691 /7/31 H W 9/23 A W 1-0 Kennedy Escobar 31,351 8/1 H W 9/27 H W 5-1 Colome Eyre 13,045 9/1/7 A W 9/28 H W 6-1 Rekar Escobar 10,586 9/1/8 A W 1-0 Rekar Stoobar 10,586 9/1/8 A R 9/29 H W 5-2 Bierbrodt Halladay 17,635 9/1/9 A L	6/29 7/19 7/20 9/22 9/23 9/24 9/25 2001 4/3 4/4 4/5 4/9 4/10 6/5 6/6	H L L A W A W W H L L A L L A W A L A W A L A W A W W A W W A W W A W W A A W A W A A A W A A A W A A A W A A A W A A A W A A A W A A A W A A A W A A A W A A A W A A A W A A A W A	3 - 12 2 - 5 5 - 6 3 - 2 6 - 7 6 - 0 5 - 1 SCORE 8 - 1 1 - 8 2 - 3(10) 4 - 3 1 - 13 6 - 2	Castillo Escobar Quantrill Lidle Koch Harper Wilson WINNER Lopez Quantrill Carpenter Hamilton Quantrill Yan Loaiza Kennedy	Lidle Lopez White Frascatore Enders Trachsel Loaiza LOSER Parris Hill Rekar Wilson Sturtze Koch Lopez Michalak	21,666 18,751 18,915 21,8063 24,437 28,117 20,715 XTTENDANCE 26,678 10,566 10,881 48,115 18,071 24,017 15,078 16,298	8/6 9/9 9/10 9/11 9/22 9/23 9/24 9/25 2004 6/22 6/23 6/24 6/28 6/29 6/30	H H H A A A A A H H H	W L L L L L L L L L L L L L L L L L L L
7/5 H L 4-7 Hamilton Rupe 10,706 //25 A L 19/21 A W 7-4 Rekar Lyon 25,344 7/30 H L 9/22 A L 7-8 Coco Colome 24,691 8/1 H W 9/23 A W 1-0 Kennedy Escobar 31,351 8/1 H W 9/27 H W 5-1 Colome Eyre 13,045 9/17 A W 9/28 H W 6-1 Rekar Escobar 10,586 9/18 A A 9/29 H W 5-2 Bierbrodt Halladay 17,635 9/19 A L	6/29 7/19 7/20 9/22 9/23 9/25 2001 4/3 4/4 4/5 4/9 4/10 4/11 6/5 6/6 6/7	H L L A W A L A W H L L A W A L A W A L A W A A L A A L A A L A A A A	3 - 12 2 - 5 5 - 6 6 - 7 6 - 0 5 - 1 8 - 1 8 - 1 1 - 8 2 - 3(10) 4 - 3 1 - 13 6 - 2 7 - 8	Castillo Escobar Quantrill Lidle Koch Harper Wilson WINNER Lopez Quantrill Carpenter Hamilton Quantrill Yan Loaiza Kennedy Borbon	Lidle Lopez White Frascatore Enders Trachsel Loaiza LOSER Parris Hill Rekar Wilson Sturtze Koch Lopez Michalak Phelps	21,666 18,751 18,915 21,437 28,117 20,715 20,715 26,678 10,566 10,881 48,115 18,071 24,017 15,078 16,298 26,835	8/6 9/9 9/10 9/11 9/22 9/23 9/24 9/25 2004 6/22 6/23 6/24 6/28 6/29 6/30 7/1 7/23	H H H H A A A A A H H H H H A	W L L W L W L W L L L L W L L L W L L L W L L L W L L L L W L L L W L L L W L L L W L W L L W L L W L L W L L W L L W L L W L L W L L W L L W L L W L W L L W L W L W L L W L W L L W L W L W L L W L W L L W L L W L W L L W L W L L W L W L L W L W L L W L W L L W L W L L W L W L L W L W L L W L W L W L L W
9/21 A W 7-4 Rekar Lyon 25,344 7/30 H L 79/22 A L 7-8 Coco Colome 24,691 31.31 H W 9/23 A W 1-0 Kennedy Escobar 31,351 8/1 H W 9/27 H W 5-1 Colome Eyre 13,045 9/17 A W 9/28 H W 6-1 Rekar Escobar 10,586 9/18 A A 9/29 H W 5-2 Bierbrodt Halladay 17,635 9/19 A L	6/29 7/19 7/20 9/22 9/23 9/24 9/25 2001 4/3 4/4 4/5 4/9 4/10 4/11 6/5 6/6 6/7 7/3	H L L L A W A W W H L L A L L A W A W L A W A L L A L L A W A L W A L W A L W W A L W W A L W W A L W W A L W W A L W W A L W W A L W W A L W W A L W W A L W W A L W W A L W W A L W W A L W W A L W W W W	3 - 12 2 - 5 5 - 6 3 - 2 6 - 7 6 - 0 5 - 1 SCORE 8 - 1 0 - 11 1 - 8 2 - 3(10) 4 - 3 1 - 13 6 - 2 7 - 8	Castillo Escobar Quantrill Lidle Koch Harper Wilson WINNER Lopez Quantrill Carpenter Hamilton Quantrill Yan Loaiza Kennedy Borbon Kennedy	Lidle Lopez White Frascatore Enders Trachsel Loaiza LOSER A Parris Hill Rekar Wilson Sturtze Kool Lopez Michalak Phelps Michalak Phelps Michalak	21,666 18,751 18,915 24,437 28,117 20,715 ATTENDANCE 26,678 10,566 10,881 48,115 18,071 24,017 15,078 16,298 26,835 13,789	8/6 9/9 9/10 9/11 9/22 9/23 9/24 9/25 2004 6/22 6/23 6/24 6/28 6/29 6/30 7/1 7/23 7/24	H H H H A A A A A H H H H A A	W L L W L W L L L L L L
9/22 A L 7-8 Coco Colome 24,691 //31 H W 9/23 A W 1-0 Kennedy Escobar 31,351 8/1 H W 9/27 H W 5-1 Colome Eyre 13,045 9/17 A W 9/28 H W 6-1 Rekar Escobar 0,586 9/18 A A 9/29 H W 5-2 Bierbroth Lalladay 17,635 9/19 A L	6/29 7/19 7/20 9/22 9/23 9/24 9/25 2001 4/3 4/4 4/5 4/9 4/10 6/5 6/6 6/7 7/3 7/4	H L L L A W L A A W H L L A L W A L W A L W A L W A L W L H L L A L W L W L H W L	3 - 12 2 - 5 5 - 6 3 - 2 6 - 7 6 - 0 5 - 1 8 - 1 8 - 1 1 - 8 2 - 3(10) 4 - 3 1 - 13 6 - 2 7 - 8 7 - 2 1 - 8	Castillo Escobar Quantrill Lidle Koch Harper Wilson WINNER Lopez Quantrill Carpenter Hamilton Quantrill Yan Loaiza Kennedy Borbon Kennedy Parris	Lidle Lopez White Frascatore Enders Trachsel Loaiza LOSER A Parris Hill Rekar Wilson Sturtze Koch Lopez Michalak Phelps Michalak Rekar	21,666 18,751 18,915 21,437 28,117 20,715 20,715 26,678 10,566 10,881 48,115 18,071 124,017 15,078 16,298 26,835 13,789 13,119	8/6 9/9 9/10 9/11 9/22 9/23 9/24 9/25 2004 6/22 6/23 6/24 6/28 6/29 6/30 7/1 7/23 7/24	H H H H A A A A A H H H H H A A A	W L L W W L L L L L L L L
9/27 H W 5-1 Colome Eyre 13,045 9/17 A W 9/28 H W 6-1 Rekar Escobar 10,586 9/18 A M 9/29 H W 5-2 Bierbrodt Halladay 17,635 9/19 A L	6/29 7/19 7/20 9/22 9/23 9/24 9/25 2001 4/3 4/4 4/5 4/9 4/10 6/5 6/6 6/7 7/3 7/4 7/5	H L L L W L W L W L W L W L H H L L L H H H L L L	3 - 12 2 - 5 5 - 6 5 - 6 6 - 7 6 - 0 5 - 1 SCORE 8 - 1 8 - 1 1 - 18 2 - 3(10) 4 - 3 1 - 13 6 - 2 7 - 8 7 - 2 1 - 18	Castillo Escobar Quantrill Lidle Koch Harper Wilson WINNER Lopez Quantrill Carpenter Hamilton Quantrill Yan Loaiza Kennedy Parris Hamilton	Lidle Lopez White Frascatore Enders Trachsel Loaiza LOSER A Parris Hill Rekar Wilson Sturtze Koch Lopez Michalak Phelps Michalak Rekar Rupe	21,666 18,751 18,915 21,437 22,117 20,715 21,175 21	8/6 9/9 9/10 9/11 9/22 9/23 9/24 9/25 2004 6/22 6/23 6/24 6/28 6/29 6/30 7/1 7/23 7/24 7/25 7/30	H	W L L L W L L L L L L L L
9/28 H W 6 - I Rekar Escobar 10,586 9/18 A A 9/29 H W 5 - 2 Bierbrodt Halladay 17,635 9/19 A L	6/29 7/19 7/20 9/22 9/23 9/24 9/25 2001 4/3 4/4 4/5 4/9 4/10 4/11 6/5 6/6 6/7 7/3 7/4 7/5 9/21 9/22	H	3 - 12 2 - 5 5 - 6 3 - 2 6 - 7 6 - 0 5 - 1 SCORE 8 - 1 8 - 1 1 - 8 2 - 3(10) 4 - 3 1 - 13 6 - 2 7 - 8 7 - 2 1 - 8 4 - 7 7 - 7	Castillo Escobar Guantrill Lidle Koch Harper Wilson Winner Lopez Quantrill Carpenter Yan Loaiza Kennedy Borbon Kennedy Parris Hamilton Rekar Cocc	Lidle Lopez White Frascatore Enders Trachsel Loaiza LOSER Frarris Hill Rekar Wilson Surtze Michalak Phelps Michalak Rekar Rupe Lyon Colome	21,666 18,751 18,915 21,483 24,437 28,117 20,715 ATTENDANCE 26,678 10,566 10,881 48,115 18,071 24,017 15,078 16,298 26,835 13,789 13,119 10,706 25,344 24,691	8/6 9/9 9/10 9/11 9/22 9/23 9/24 6/25 2004 6/22 6/23 6/24 6/29 6/30 7/1 7/23 7/24 7/25 7/30 7/31	HHHHAAAA H/A	W L L L W L L L L W
9/29 H W 5 - 2 Bierbrodt Halladay 17,635 9/19 A L	6/29 7/19 7/20 9/22 9/23 9/24 9/25 2001 4/3 4/4 4/5 4/9 4/10 6/5 6/6 6/7 7/3 7/4 7/5 9/21 9/23	H	3-12 2-5 5-6 3-2 6-0 5-1 SCORE 8-1 8-11 1-8-10 1-13 6-2 1-13 6-2 1-8-10 7-8 7-8 7-2 1-8-7 7-4 7-4	Castillo Escobar Quantrill Lidle Koch Harper Wilson WINNER Lopez Quantrill Carpenter Hamilton Quantrill Yan Loaiza Kennedy Borbon Kennedy Parris Hamilton Rekar Coco	Lidle Lopez White Frascator Enders Frachsel Loaiza Loser Parris Hill Rekar Wilson Sturtze Koch Lopez Michalak Rhelps Michalak Rekar Rupe Lyon Colome Escobar	21,666 18,751 18,915 18,063 24,437 28,117 20,715 ATTENDANCE 26,678 10,566 10,881 48,115 18,071 24,017 15,078 16,298 26,835 13,789 13,119 10,706 25,3444 24,691 31,351	8/6 9/9 9/10 9/11 9/22 9/23 9/25 2004 6/22 6/23 6/24 6/28 6/29 6/30 7/1 7/25 7/30 7/31 8/1	HHHHAAAA HHH HAAAHHH	W L L L L W W L L L L L W W
	6/29 7/190 7/20 9/22 9/23 9/24 2001 4/3 4/4 4/5 4/9 4/10 4/11 6/5 6/6 6/7 7/3 7/4 7/5 9/21 9/22 9/23 9/27	H	3 - 12 2 - 5 5 - 6 3 - 2 6 - 7 5 - 1 SCORE 8 - 1 0 - 11 1 - 8 2 - 3(10) 4 - 3 1 - 13 6 - 2 7 - 8 7 - 2 1 - 8 1 - 8 1 - 1 7 - 8 1 - 7 1 - 8 1 -	Castillo Escobar Quantrill Lidle Koch Harper Wilson WiNNER Lopez Quantrill Carpenter Hamilton Quantrill Yan Loaiza Kennedy Borbon Kennedy Parris Hamilton Kennedy Kennedy Cocoe Kennedy	Lidle Lopez White Frascator Frascator Enders Trachsel Loaiza Loaiza Hill Rekar Wilson Sturtze Koch Lopez Michalak Phelps Michalak Phelps Michalak Phelps Colome Escobar Eyre	21,666 18,751 18,915 18,905 24,437 28,117 20,715 ATTENDANCE 26,678 10,566 10,881 48,115 18,071 15,078 16,298 26,835 13,789 13,119 10,706 25,344 24,691 31,351 13,045	8/6 9/9 9/10 9/11 9/22 9/23 9/25 2004 6/22 6/23 6/24 6/28 6/29 6/30 7/1 7/23 7/245 7/30 7/31 8/1 9/17	H	W L L L L W W L L L L L W W W
	6/29 7/199 7/20 9/22 9/23 9/24 4/3 4/4 4/5 4/9 4/11 6/5 6/6 6/7 7/3 7/4 7/2 9/22 9/23 9/23 9/24	H	3 - 12 2 - 5 5 - 6 3 - 2 6 - 0 5 - 1 8 - 1 8 - 1 1 - 8 1 - 1 0 - 1 1 - 8 4 - 3 1 - 13 6 - 2 7 - 8 7 - 2 1 - 8 4 - 7 7 - 8 1 - 0 5 - 1	Castillo Escobar Quantrill Lidle Koch Harper Wilson WINNER Lopez Quantrill Carpenter Hamilton Quantrill Yan Loaiza Kennedy Parris Hamilton Rekar Coco Kennedy Colome Rekar	Lidle Lopez White Frascator Enders Trachsel Loaiza LOSER Hill Rekar Wilson Sturtze Kontz Michalak Phelps Michalak Rekar Rupe Lyon Colome Escobar Eyre	21,666 18,751 18,915 21,8063 24,437 28,117 20,715 21,715 2	8/6 9/9 9/10 9/11 9/22 9/23 9/24 9/25 2004 6/22 6/23 6/24 6/29 6/30 7/1 7/23 7/30 8/1 9/17 9/18	HHHHAAAA H/A AAAHHHHAAAHHHAA	W L L L L L L L L L L L L L L L L L L W W A

2002	H/A	W-L	SCORE	WINNER	LOSER	ATTENDANCE
4/12	Н	L	7 - 14	Miller	Rupe	11,058
4/13	Н	L	4 - 5	Prokopec	Sturtze	11,143
4/14	Н	W	5 - 4(10)		Coco	11,222
6/3	Α	L	1-6	Walker	Sturtze	13,002
6/4	Α	L	1 - 3	Miller	Wilson	13,162
6/5	Α	W	8 - 6	Alvarez	Loaiza	13,643
6/6	Α	L	4-5	Escobar	Harper	24,069
6/25	Н	L	11 - 20	Walker	Sosa	10,380
6/26	H	W	4-2	Sturtze	Parris	10,154
6/27	H	W	6-4	Harper	Politte	10,328
7/19	Α	L	8-11	Loaiza	Creek	16,985
7/20	A	L	10 - 12	Parris	DeLosSar	
7/21	A	W	7-5	Sosa	Walker	21,442
9/13	A	Ļ	2-5	Halladay	Brazelton	
9/14	A	L	4-8	Hendrickson		22,155
9/15	A	W	7 - 4	Kennedy	Loaiza	16,513
9/20	Н	W	11-7	Sturtze	Loaiza	12,682
9/21 9/22	Н	W	4 - 3 6 - 12	Carter	Walker	13,351
	H			Miller	Wilson	19,625
2003	H/A		SCORE			ATTENDANCE
4/22	Н	W	4 - 3	Kennedy	Kershner	10,013
4/23 4/24	Н		4 - 3 3 - 5	Venafro	Hendrick	
5/13	H A	L W	3 - 5 7 - 5	Sturtze	Sosa	8,618
5/13	A	L	7 - 3 6 - 7	Kennedy Lidle	Sturtze Brazelton	14,007 29,013
5/15	Ä	W	9-5	Colome	Davis	
7/29	Â	W	9-8	Levine	Miller	20,417 21,007
7/30	Â	W	5 - 3	Zambrano	Lidle	21,068
7/31	Â	w	7-6	Sosa	Hendrick	
8/4	Ĥ	ŵ	10 - 1	Zambrano	Lidle	8,193
8/5	H	ŵ		Colome	Acevedo	9,566
8/6	H	Ë	3 - 7	Halladay	Kennedy	9,430
9/9	H	w	11-6	Waechter	Lidle	8,528
9/10	H	L	5-6	Hendrickson		8,522
9/11	Н	L	1 - 3	Halladay	Gonzalez	
9/22	Α	W	I - 3 5 - 2	Bell	Halladay	22,869
9/23	Α	L	5 - 8	Kershner	Zambrán	
9/24	Α	L	3 - 5	Escobar	Waechte	
9/25	Α	L	8 - 10	Miller	Carter	13,408
2004	H/A		SCORE	WINNER	LOSER	ATTENDANCE
6/22	Α	W	5 - I	Harper	Hentgen	15,646
6/23	A	L	1 - 2(10)		Colome	14,713
6/24	A	W	19 - 13	Halama	Lilly	14,876
6/28	Н	W	10 - 2	Zambrano	Halladay	11,218
6/29	Н	L	0 - 4	Lilly	Halama	11,640
6/30 7/1	H	W	6 - 2 0 - 14	Brazelton	Towers	10,560
7/1	A	Ĺ	4-7	Batista	Hendrick	
7/24	A	Ĺ	2-4	Batista	Hendrick Bell	son 16,633 18,841
7/25	Â	Ĺ	3 - 5	Towers Bush	Zambran	
7/30	Ĥ	Ĺ	0-3	Towers	Halama	10,531
7/31	H	W	6-5	Sosa	Bush	17,418
8/1	H	W	5-3	Brazelton	Douglass	10,750
9/17	A	W	11-4	Waechter	Towers	25,987
9/18	Â	Ă	2-4	Bush	Ritchie	33,432
9/19	Â	î	7-9	Chulk	Kazmir	30,714
9/24	Ĥ	w	4 - 2	Hendrickson		13,003
9/25	H	w	6-5	Baez	Batista	20,978
			-	-		

DEVIL RAYS SERIES RECORDS

WIN STREAK	6, 5/15/03-8/5/03
LOSS STREAK	5, 7/1-30/04
MOST RUNS GAME	19, 6/24/04 at TOR
MOST RUNS ALLOWED, GAME.	20, 6/25/02 at TB
MOST HITS,GAME	24, 6/24/04 at TOR
MOST HITSALLOWED, GAME	20, 7/1/04 at TB
MOST RUNS, INNING	7, 2x, latest 7/20/02 at Tor, 6th inn
MOST RUNS ALLOWED, INN	7, 2x, latest 7/20/02 at Tor, 5th inn

Year	Overall W-L	Home W-L	Road W-L
1998	5-7	5-I	0-6
1999	5-8	3-3	2-5
2000	5-7	2-4	3-3
2001	9-10	5-5	4-5
2002	8-11	5-4	3-7
2003	11-8	5-4	6-4
2004	9-9	6-3	3-6
Total	52-60	31-24	21-36



N.L OPPONENTS

ARIZONADIAMONDBÆKS

ALL-TIMERESULTS

				/////		
2004	H/A	W-L	SCORE	WINNER 4	LOSER	ATTENDANCE
6/18	Α	W	6-2	Halama	Johnson	27,995
6/19	Α	W	11 - 4	Bell A	Cormier	29,440
6/20	Α	W	2 - 1	Hendrickson	n Webb	36.037

Year	Overall W-L	Home W-L	Road W-L
2004	3-0	0-0	3-0

ATLANTA BRAVES

ALL-TIMERESULTS

1998	H/A	W-L	SCORE	WINNER	LOSERATTE	NDANCE
6/30	Н	L	2-7	Neagle	Saunders	41,047
7/1	Н	L	5-6	R. Springer	Hernandez	41,100
7/2	Н	L	0-6	Maddux	Arrojo	40,749
1999	H/A	W-L	SCORE	WINNER	LOSERATTE	NDANCE
6/7	Α	16	5-9	Smoltz	Eiland	36,731
6/8	Α	46	2-11	Perez	Alvarez	35,709
6/9	Α	//Ľ٦	3-4	McGlinchy	White	35,160
2000	H/A	W-L	SCORE	WINNER	LOSERATTE	NDANCE
7/16	H	L	4-6	Kamienicki	Mecir	41,066
7/17	Н	W	8-6	Rupe	Mulholland	28,538
7/17 7/18	H	W L	8-6 2-8	Rupe Maddux	Mulholland Rekar	28,538 31,354
. ,	Н			Maddux		31,354
7/18	Н	L	2-8	Maddux	Rekar	31,354
7/18 2001	H/A	W-L	2-8 SCORE	Maddux WINNER	Rekar LOSERATTE	31,354 NDANCE

2003	H/A	W-L	SCORE	WINNER	LOSER	ATTENDANCE
6/27	Н	L	2-8	Ramirez	Gonzale	z 16,398
6/28	Н	W	9-7	Zambrano	Reynolds	26,696
6/29	Н	L	0-2	Ortiz	Sosa	22,670

Year	Overall W-L	Home W-L	Road W-L
1998	0-3	0-3	0-0
1999	0-3	0-0	0-3
2000	1-2	1-2	0-0
2001	2-1	0-0	2-1
2003	1-2	1-2	0-0
Total	4-11	2-7	2-4

CHICAGO CUBS

ALL-TIMERESULTS

2003	H/A	W-L	SCORE	WINNER	LOSER	ATTENDANCE
6/3	Α	L	2-3	Remlinger	Levine	32,210
6/4	Α	W	5-2	Zambrano	Estes	33,317
6/5	Α	L	1-8	Clement	Brazeltor	1 28,713

Year	Overall W-L	Home W-L	Road W-L
2003	1-2	0-0	1-2

CINCINNATI REDS

ALL-TIMERESULTS

2003	H/A	W-L	SCORE	WINNER	LOSER	ATTENDANCI
6/10	Н	L	2-4	Wilson Reitsma	Standridg Colome	e 12,294 10.105
6/12	Н	L	1-2	Dempster	Gonzalez	

Overall		Home	Road	
Year W-L		W-L	W-L	
2003	0-3	0-0		

COLORADO ROCKIES

ALL-TIMERESULTS

2002	H/A	W-L	SCORE	WINNER	LOSER	ATTENDANCE
6/21	Α	L	7-8	Speier	Yan	30,284
6/22	Α	L	5-6	limenez	Kent	31,190
6/23	Α	L	5-6	White	Kennedy	31,403
2004	H/A	W-L	SCORE	WINNER	LOSER	ATTENDANCE
6/11	H	W	8 - 7(10)	Baez	Chacon	9,280
6/12	Н	W	10 - 7	Halama	Harikkala	11.299

Year	Overall W-L	Home W-L	Road W-L
2002	0-3	0-0	0-3
2004	3-0	3-0	0-0
Total	3-3	3-0	0-3

FLORIDA MARLINS

ALL-TIMERESULTS

1998	H/A	W-L	SCORE	WINNER	LOSER	ATTENDANCE
6/22	Н			Alfonseca	Mecir	25,623
6/23	н	w	6-4	Lopez	Dempste	
6/24	A	Ľ	4-8	Meadows	Saunders	
6/25	A	, ī	1-5	Hernandez	Santana	16,826
1999		W-L		WINNER	LOSER	ATTENDANCE
			_			
6/4	Н	L	0-10	Springer	Rupe	20,167
6/5	Н	L	7 - 9	Meadows	Duvall	22,686
6/6	Н	L	6-11	Alfonseca	Yan	21,321
7/9	Α	L	4-11	Hernandez	Rupe	17,976
7/10	Α	W	9-8	Rekar	Springer	26,156
7/11	Α	L	2 - 3	Fernandez	Alvarez	19,984
2000	H/A	WŁ.	SCORE	WINNER	LOSER	ATTENDANCE
6/9	Н	W	6-4	Trachsel	Dempste	r 16,035
6/10	Н	L	1 - 5	Cornelius	Yan	42,823
6/11	Н	W	7-6	Mecir	Bones	20,647
6/11 7/7		W	7 - 6 8 - 3	Mecir Lopez	Bones Dempste	
	Н					
7/7	H	W	8-3	Lopez	Dempste	r 13,067
7/7 7/8	H A A	W	8 - 3 5 - 6	Lopez Looper	Dempste White	13,067 21,157
7/7 7/8 7/9	H A A	W L L	8 - 3 5 - 6 9 - 10	Lopez Looper Sanchez	Dempste White Creek	13,067 21,157 11,907 ATTENDANCE
7/7 7/8 7/9 2001	H A A A	W L L	8 - 3 5 - 6 9 - 10 SCORE	Lopez Looper Sanchez WINNER	Dempste White Creek LOSER Sturtze	13,067 21,157 11,907
7/7 7/8 7/9 2001 6/15	H A A A H/A	W L L	8 - 3 5 - 6 9 - 10 SCORE 4-7	Lopez Looper Sanchez WINNER Burnett Penny	Dempste White Creek LOSER Sturtze Lopez	13,067 21,157 11,907 ATTENDANCE 14,387 16,877
7/7 7/8 7/9 2001 6/15 6/16	H A A A A A A A	W L L L L	8-3 5-6 9-10 SCORE 4-7 0-11 4-6	Lopez Looper Sanchez WINNER Burnett Penny Dempster	Dempste White Creek LOSER Sturtze	13,067 21,157 11,907 ATTENDANCE 14,387 16,877
7/7 7/8 7/9 2001 6/15 6/16 6/17	H A A A A A A	W L L L L L	8-3 5-6 9-10 SCORE 4-7 0-11 4-6	Lopez Looper Sanchez WINNER Burnett Penny	Dempste White Creek LOSER Sturtze Lopez Kennedy Bones	ar 13,067 21,157 11,907 ATTENDANCE 14,387 16,877 13,281
7/7 7/8 7/9 2001 6/15 6/16 6/17 7/6	H A A A A A A H	W L L L L L	8-3 5-6 9-10 SCORE 4-7 0-11 4-6 5-4 (11)	Lopez Looper Sanchez WINNER Burnett Penny Dempster Zambrano	Dempste White Creek LOSER Sturtze Lopez Kennedy	13,067 21,157 11,907 ATTENDANCE 14,387 16,877 13,281 11,202

2002	H/A	W-L	SCORE	WINNER	LOSER	ATTENDANCE
6/14	Α	W	4 - 3(14)	Yan	Mairena	9,580
6/15	Α	L	0 - 3	Burnett	Wilson	10,904
6/16	Α	W	4 - I	Zambrano	Almanza	9,380
6/28	Н	W	4 - 0	Alvarez	Dempst	er 10,831
6/29	Н	L	2 - 3	Tavarez	Kennedy	15,874
6/30	Н	W	6 - 5(12)	Yan	Nunez	12,373
2003	H/A	W-L	SCORE	WINNER	LOSER	ATTENDANCE
6/20	Α	L	1 - 3(11)	Almanza	Levine	12,515
6/21	Α	L	0 - 2(5)	Willis	Standrid	ge 15,397
6/22	Α	L	2 - 3	Pavano	Gonzale	z 10,392
2004	H/A	W-L	SCORE	WINNER	LOSER	ATTENDANCE
6/25	Н	W	2 - 0	Brazelton	Burnett	25,157
6/26	Н	W	6 - 4	Sosa	Manzani	llo 28,361
6/27	Н	L	4 - 11	Pavano	Gaudin	23,442
7/2	Α	W	4 - 2	Colome	Pavano	15,079
7/3	Α	W	6 - I	Zambrano	Penny	30,124
7/4	Α	L	3 - 4	Burnett	Halama	15.310

Year	Overall W-L	Home W-L	Road W-L
1998	1-3	1-1	0-2
1999	1-5	0-3	1-2
2000	3-3	2-1	1-2
2001	2-4	2-1	0-3
2002	4-2	2-1	2-1
2003	0-3	0-0	0-3
2004	4-2	2-1	2-1
Total	15-22	9-8	6-14

DEVIL RAYS SERIES RECORDS

WINSTREAK	2, 7 times, latest 7/2-7/3/04
LOSS STREAK	6, 6/24/98-7/9/99
MOST RUNS GAME	9, 2 times, latest 7/9/00 at Florida
MOST RUNS ALLOWED, GAME	II, 4 times, latest 6/27/04 at Tampa Bay
MOST HITS,GAME	
MOST HITSALLOWED, GAME	17, 2 times, latest 6/27/04 at Tampa Bay
MOST RUNS, INNING	4, 4 times, latest 6/26/04 at Tampa Bay, 4th inning
MOST RUNS ALLOWED, INNING	7, 2 times, latest 7/20/02 at Toronto, 5th inning



HOUSTON ASTROS

ALL-TIMERESULTS

2003	H/A	W-L	SCORE	WINNER	LOSER	ATTENDANCE
6/6	Α	L	8-11	Dotel	Harpee	27,546
6/7	Α	L,	4-5	Saarloos	Levine	32,408
6/8	Α	E	1-2/	Redding	Zambran	28,821

Year	Overall W-L	Home W-L	Road W-L
2003	0-3	0-0	0-3

LOS ANGELES DODGERS

ALL-TIMERESULTS

2002	H/AWJ	SCODE	WINNER	LOSED	ATTENDANCE
2002	II/AW-L	SCORE	MIMIATI	LOJLK	ALILINDANCE
6/10	H/L/	5-10	Nomo	Alvarez	10,905
6/11	H W	11-2	Kennedy	Daal	11,416
6/12	H L	2-4	Ashby	Rupe	11.083

Year	Overall	Home	Road
	W-L	W-L	W-L
2002	1-2	1-2	0-0

WASHINGTON NATIONALS*

ALL-TIMERESULTS

*AS MONTREALEXPOS

1998	H/A	W-L	SCORE	WINNER	LOSER A	ATTENDANCE
6/5	Н	L	2-5	Hermanson	White	24,025
6/6	Н	L	5-7 A	Telford	Ruebel	26,501
6/7	Н	W	4-3 (10)	Lopez	Kline	26,334
1999	H/A	W-L	SCORE	WINNER	LOSERAT	TENDANCE
6/11	Α	1	4-5	Batista	Witt	7,067
6/12	Α	W	5-3	Callaway	Hermanso	on 9,307
6/13	Α	L	0-4	Pavano	Rekar	7,234
2000	H/A	W-L	SCORE	WINNER	LOSERAT	TENDANCE
7/13	Н	W	6-4	Mecir	Lima	TM 14,924
7/14	Н	W	8-5	Lopez	Armas	15,870
7/15	Н	L	1-4	Hermanson	Trachsel	19.366

2001	H/A	W-L	SCORE	WINNER	LOSER AT	TENDANCI
7/12	Α	W	10-0	Sturtze	Mattes	4,877
7/13	Α	L	2-6	Vazquez	Kennedy	4,277
7/14	Α	L	2-10	Armas	Rekar	5,471

Year	Overall W-L	Home W-L	Road W-L
1998	1-2	1-2	0-0
1999	1-2	0-0	1-2
2000	2-1	2-1	0-0
2001	1-2	0-0	1-2
Total	5-7	3-3	2-4

NEWYORK METS

ALL-TIMERESULTS

1998	H/A	W-L	SCORE	WINNER	LOSER	ATTENDANCE
6/8	Α	L	0-3	Reed	Springer	24,186
6/9	Α	W	5-4 (11)	Mecir	Hudek	30,336
6/10	Α	L	2-3	Leiter	White	21,682
1999	H/A	W-L	SCORE	WINNER	LOSERA	TENDANCE
7/15	Н	L	7-8	Benitez	Charlton	20,905
7/16	Н	L	7-9	Reed	Eiland	22,858
7/17	Н	W	3-2	Alvarez	Hershise	r 40,186
2000	H/A	W-L	SCORE	WINNER	LOSERAT	TENDANCE
6/2	Α	L	3-5	Rusch	White	24,123
6/3	Α	L	0-1	Leiter	Trachsel	33,694
6/4	Δ	W	15-5	Yan	R lones	43.610

2001	H/A	W-L	SCORE	WINNER	LOSERATT	ENDANCE
6/8	Н	W	7-5	Rupe	Trachsel	15,547
6/9	Н	W	5-2	Sturtze	Leiter	19,235
6/10	Н	L	0-10	Appier	Lopez	19,994

Year	Overall W-L	Home W-L	Road W-L
1998	1-2	0-0	1-2
1999	1-2	1-2	0-0
2000	1-2	0-0	1-2
2001	2-1	2-1	0-0
Total	5-7	3-3	2-4

PHILADELPHIAPHILLIES

ALL-TIMERESULTS

1998	H/A	W-L	SCORE	WINNER	LOSER	ATTENDANCE
6/26	Н	L	0-7	Green	Johnson	17,559
6/27	Н	W	5-1	Arrojo	Schiling	44,262
6/28	Н	W	5-4 D	Lopez	Gomes	25,157
1999	H/A	W-L	SCORE	WINNER	LOSERA	TTENDANCE
7/18	Н	L	2-3	Schilling	Lopez	20,075
7/19	Н	L	3-16	Ogea	Rekar	17,600
7/20	Н	W	5-4	Charlton	Schrenk	30,868
2000	H/A	W-L	SCORE	WINNER	LOSER	ATTENDANCE
6/5	Α	W	5-3	Guthrie	Boyd	13,237
6/6	Α	W	5-3	Hernandez	Brantley	13,415
6/7	Α	L	4-5	Brock	Guthrie	20,514

2001	H/A	W-L	SCORE	WINNER	LOSER ATT	ENDANCE
6/12	Н	W	9-5	Kennedy	Telemaco	12,602
6/13	Н	W	5-3	Rekar	Bottalico	10,539
6/14	Н	W	6-3	Rupe	Wolf	11,606

Year	Overall W-L	Home W-L	Road W-L
1998	2-1	2-1	0-0
1999	1-2	1-2	0-0
2000	2-1	0-0	2-1
2001	3-0	3-0	0-0
Total	8-4	6-3	2-1

PITTSBURGH PIRATES

ALL-TIMERESULTS

2003	H/A	W-L	SCORE	WINNER	LOSER	ATTENDANCE
6/13	Н	W	7-1	Zambrano	Wells	9,487
6/14	Н	L \	9-12	Fogg	Bell	14,063
6/15	Н	L	5-9	Sauerbeck	Levine	13,943

Year	Overall	Home	Road
	W-L	W-L	W-L
2003	1-2	1-2	0-0

SAN DIEGO PADRES

SAN DIEGOALL-TIMERESULTS

2002	H/A	W-L	SCORE	WINNER	LOSER	ATTENDANCE
6/7	Н	Ľ	4-8	Lawrence	Rupe	10.578
6/8	Н	W	3 - 2(10)	Zambrano	Embree	14.039
6/9	Н	Ĺ	6-9	Jones	Wilson	13,286
2004	H/A	W-L	SCORE	WINNER	LOSER	ATTENDANCE
6/15	Α	W	5 - 2	Hendrickso	n Lawrenc	e 28,933
6/16	Α	W	9-6	Zambrano	Linebrin	k 26,645
6/17	Α	W	4 - 1	Gaudin	Eaton	28.321

Year	Overall W-L	Home W-L	Road W-L
2002	1-2	1-2	0-0
2004	3-0	0-0	3-0
Total	4-2	1-2	3-0

SAN FRANCISCO GIANTS

ALL-TIMERESULTS

2002	H/A	W-L	SCORE	WINNER	LOSER A	TTENDANCE
6/18	Α	W	8 - 3	Kennedy	Hernandez	36,869
6/19	Α	L	0-8	Schmidt	Rupe	35,909
6/20	Α	L	2 - 10	Ortiz	Sturtze	39,101
2004	H/A	W-L	SCORE	WINNER	LOSER A	TTENDANCE
2004 6/8	H/A H	W-L	SCORE 3-7	WINNER Williams	LOSER A' Waechter	13,275
		L W	75	Williams		

Year	Overall W-L	Home W-L	Road W-L
2002	1-2	0-0	1-2
2004	2-1	2-1	0-0
Total	3-3	2-1	1-2

		RAYS WALK-OFFWINS	
Date 1998(7)	Орр.	How Won/Batter	Final
April 13 May 12 June 7 June 16 July 14 Aug. 9 Aug. 11	MIN CLE MTL TOR BOS CLE BAL	Home run - Bobby Smith Home run - Kevin Stocker Error - Dave Martinez Double - Miguel Cairo Single - Miguel Cairo Double - John Flaherty Single - Bobby Smith	13-12 (14 innings) 6-5 (14 innings) 4-3 (10 innings) 4-3 5-4 2-1
1999 (2)			
July 20 Aug. 20 2000 (11)	PHI KC	Sacrifice fly - Fred McGriff Hit batter - John Flaherty	5-4 (13 innings) 5-4
April 13 April 22 May 4 June 14 June 15 Aug. 1 Aug. 5 Aug. 9 Aug. 13 Sept 26 Oct. I	CWS ANA TEX ANA ANA CLE BAL MIN CWS NYY BOS	Single - Greg Vaughn PH home run - Bubba Trammell Home run - Greg Vaughn Home run - Fred McGriff Single - Russ Johnson Single - Gerald Williams Walk - Miguel Cairo Error - Jose Guillen Home run - John Flaherty Single - Fred McGriff Fielder's choice - Fred McGriff	6-5 (12 innings) 11-9 (10 innings) 8-7 (11 innings) 3-2 2-1 6-5 5-4 (10 innings) 5-4 (10 innings) 5-3 2-1 3-2 (10 innings)
2001 (3)			
July 6 Aug. 11 Aug. 22	FLA MIN BAL	Single - Russ Johnson Home Run - John Flaherty Single - Jason Tyner	5-4 (11 innings) 4-3 (12 innings) 11-10
2002 (9)			
April 3 April 14 May 11 May 30 June 8 June 30 July 13 Aug. 15 Sept. 19	DET TOR BAL OAK SD FLA SEA CLE NYY	Singe - Randy Winn Single - Ben Grieve Grand Slam - Randy Winn Double - Greg Yaughn Single - Steve Cox Single - Brent Abernathy Single - Ben Grieve Home Run - Andy Sheets Single - Andy Sheets	2-1 (13 innings) 5-4 (10 innings) 6-4 4-3 (13 innings) 3-2 (10 innings) 6-5 (12 innings) 4-3 (10 innings) 4-3 (10 innings) 4-3 -2 (10 innings)
2003 (10)		ŭ ,	ν σ,
March 3 I April 5 April 8 July 1 July 3 July 4 Aug. 5 Aug. 7 Aug. 1 I Aug. I I	BOS NYY BAL BOS BOS CWS TOR KC BAL BAL	Home Run - Carl Crawford Single - Al Martin Infield Single - Travis Lee Error - Rocco Baldelli Single - Marlon Anderson Home Run - Carl Crawford Single - Travis Lee Single - Julio Lugo PH Double - Jared Sandberg Double - Travis Lee	6-4 6-5 8-7 4-3 (11 innings) 6-5 (10 innings) 4-3 5-4 3-2 4-3 6-5 (10 innings)
2004(7)			
April 9 May 23 June 9 June 11 June 13 Aug. 6 Sept. 25	BAL CLE SF COL COL SEA TOR	Single - Eduardo Perez Single - Tino Martinez Single - Jose Cruz, Jr. Inside the Park Home Run - Rey Sanchez Single - Julio Lugo Obstruction Error - Carl Crawford awarded Home Sacrifice Fly - Geoff Blum	4-3 (10 innings) 5-4 (10 innings) 4-3 (10 innings) 8-7 (10 innings) 3-2 2-1 (10 innings) 6-3

Tampa Bay Devil Rays Player Development

Director of Player Personnel & Scouting	Cam Bonifay
Assistant to Player Development	
Admin. Asst. to Player Development	Giovanna Rodriquez
Field Coordinator	Jim Hoff
Minor League Hitting Coordinator	
Minor League Pitching Coordinator	
Minor League Head Trainer and Rehabilitation Coordinator	Paul Harker
Minor League Strength and Conditioning Coordinator	Nate Shaw
Minor League Equipment Manager	Tim McKechney
(727) 925 2247	•

(727) 825-3267 FAX: (727) 825-3493

2005 Minor League Affiliates

CLUB	LEAGUE	CLASS	STAFF
Durham Bulls	International	AAA	Manager-Bill Evers Pitching Coach-Joe Coleman Coach-Richie Hebner Trainer-Tom Tisdale
Montgomery Biscuits	Southern	AA	Manager-Charlie Montoyo Pitching Coach-Xavier Hernandez Coach-Mako Oliveras Trainer- Matt Lucero
Visalia Oaks	California	A	Manager-Steve Livesey Pitching Coach-Marty DeMerritt Coach-Omer Muñoz Trainer-Jimmy Southard
Southwest Michigan Devil Rays	Midwest	A	Manager-Joe Szekely Pitching Coach-R.C. Lichtenstein Coach-Skeeter Barnes Trainer-Chris Tomashoff
Hudson Valley Renegades	New York-Penn	Short A	Manager-Dave Howard Pitching Coach-Dick Bosman Coach-Matt Quatraro Trainer-Joel Smith
Princeton Devil Rays	Appalachian	Rookie	Manager-Jamie Nelson Pitching Coach-Rafael Montalvo Coach-Manny Castillo Trainer-Kris Russell



Jim Hoff

MinorLeague Field Coordinator
Born:4-16-45 Ht: 5'11" Wt: 170
Bats:R Throws: R Position:INF

Birthplace:Detroit, MI Residence:Tampa, FL Tenure: Begins his 38th year in professional baseball...He joined the Rays organization January 1, 2002.

Jim returns for his fourth season overseeing all on-field operations for uniform staff in minor league operations...Before joining the Devil Rays, he served as field coordinator for the Toronto Blue Jays in 2001 and as Director of Minor League Development from 1998-2000...He also held the field coordinator position with the Cincinnati Reds from 1984-1990...Hoff managed in the Reds organization for 11 seasons compiling a 489-474 record (.508)...Hoff replaced Tom Foley who was named the Rays Major League third base coach in Nov. 2001...A Tampa resident, Hoff is a 1963 graduate of the University of Detroit High School...he graduated from Xavier University in 1967 and attended the University of Notre Dame Law School.




Steve Henderson

Minor League Hitting Coordinator
Born: 11-18-52 Ht: 6' 2" Wt: 225
Bats: R Throws: R Position OF
Birthplace Houston, TX Residence: Tampa, FL

Tenure: Enters his 30th season in professional baseball, 14th as a coach. He joined the Rays organization October 29, 1996.

Steve begins his seventh season as minor league hitting coordinator after serving the big club as hitting coach in its inaugural season...Was originally hired as minor league hitting coordinator in '96...Came to the Rays after serving as a major league coach for the Houston Astros for three years...immediately following his 12-year playing career in 1989, he served as a coach in the Pittsburgh Pirates minor league system from 1990 through 1993...His playing career spanned a dozen seasons with five major league teams: New York Mets, Chicago Cubs, Seattle Mariners, Oakland Athletics and Astros...Batted .290 or better six times during his career, including a career-high .306 in 98 games for the Mets in 1979...In 1977, he was one of four players traded to the Mets for pitcher Tom Seaver...Although he played in only 99 games for New York that year, he led the last place club with 65 RBI and lost by one vote to Andre Dawson in the NL Rookie-of-the-Year balloting...He graduated from Prairie View A&M University and was drafted by the Cincinnati Reds in 1974...He and his wife, Pamela, reside in Tampa, Fla.



Jerry Nyman

Bats:L Throws:L Position?
Birthplace:Logan, UT Residence:Helena, MT

Tenure: Begins his 18th season as a professional coach. This is his second season in the Rays organization.

Jerry returns for his second year as the minor league pitching coordinator...In 2003, he was the pitching coach for the rookie Idaho Falls Padres of the Pioneer League after serving as the Milwaukee Brewers minor league pitching coordinator from 2001-02...Previously, he spent eight seasons with the Braves organization including stops in Idaho Falls (1992), Danville-R (1993-94, 99), Eugene-A (1995-98) and Jamestown-A (2000)...He began his coaching career in 1987 with Salinas, an independent co-op team in the California League, before moving on to Single-A Welland in the Pittsburgh organization from 1990-91...The former pitcher made 30 major league appearances (19 starts) with the White Sox (1968-69) and Padres (1970), going 6-7 with three complete games, two shutouts and a 4.57 ERA.

Paul Harker

Minor League Head Trainer and Rehabilitation Coordinator

Paul Harker enters his third season overseeing all minor league trainers and rehabilitation with minor league players and assisting with the major league club...He joined the organization in November, 1996, as the trainer for the Class A St. Petersburg Devil Rays in their inaugu-

ral season (1997), then served as a trainer for Triple-A Durham from 1998-2002.

Prior to joining the Rays, Harker worked in the Seattle Mariners organization: Carolina (1991-92), Jacksonville (1993-94), Port City (1995-1996).

He is a graduate of Florida State University with a Bachelor's of Science in Nutrition and Fitness and is certified by the National Athletic Trainers Association (NATA). Paul resides in Tierra Verde with son, Cameron (2-10-97).




NateShaw

Minor League Strengthand Conditioning Coordinator

Nate returns for his second season as Minor League Strength and Conditioning Coordinator. He spent 2003 as the trainer for Hudson Valley (A). Prior to that, Shaw served as an intern with the Toronto Blue lays major league training staff during spring training of 2000 and 2001

in Dunedin. He is a graduate of the University of Florida (2000) with a degree from the College of Health and Human Performance and worked as the Director of Sports Performance for Gainesville Health and Fitness Center in Gainesville, FL, following his graduation.



Tim McKechney

Minor League EquipmentManager

Tim McKechney begins his 10th year with the Tampa Bay organization, third as Minor League Equipment Manager. He oversees the Raymond A. Naimoli Baseball Complex year-round, maintains the clubhouse for minor league spring training, acts as an assistant during major

league spring training as well as orders all equipment for all six Devil Rays minor league affiliates. He previously acted as the assistant minor league equipment manager for the Devil Rays organization from 2000-03. He served as batboy in the Tampa Bay organization from 1996-99 Including the organization's first ever game. Tim began his career as a batboy with the St. Pete Cardinals of the Florida State League (1993-96). He attended Northeast High School (St. Petersburg), where he played first base.

DURHAMBULLS

League: International League (Class AAA)

Stadium(Year Opened): Durham Bulls Athletic Park (1995)

Address:409 Blackwell St., Durham, NC 27701 **Phone:**(919) 687-6500 **Fax:**(919) 687-6560

President-CEO im Goodmon

VP: George Habel

General Manager: Mike Birling

Public RelationsContact: Matt DeMargel (919) 687-6516

E-mailaddress: mdemargel@durhambulls.com

Press Box Phone: (919) 687-0681 Website: www.durhambulls.com

Year-by-Year Results(postseason)2004:77-67 Wild Card (2-3); **2003:**73-67 Ist (6-1) IL Champions; **2002:**80-64 Ist (6-0) IL Champions; **2001:**74-70, 2nd; **2000:**81-62, Ist (2-3); **1999:**80-64, Ist (4-3); **1998:**80-64, Ist (5-3)

3:80-64, 1st (5-3)

		20	os scriedale		
April	7-10TOLEDO	June	3-6@ Ottawa	July	26-29@ Louisville
April	11-14COLUMBUS	lune	7-8	July	30-31@ Toledo
April	15-18@Toledo	June	9-10NORFOLK	Aug.	ICHARLOTTE
April	19-22@ Columbus	lune	11-14SCRANTONW/B	Aug.	2-3NORFOLK
April	23-26NORFOLK	lune	16-19LOUISVILLE	Aug.	4-7@ Charlotte
April	27-28RICHMOND	lune	20-23@ Pawtucket	Aug.	9-10@ Richmond
April	29@ Charlotte	lune	24-27@ Buffalo	Aug.	11-12INDIANAPOLIS
April	30CHARLOTTE	lune	28-30SYRACUSE	Aug.	13-14LOUISVILLE
May	ICHARLOTTE	July	ISYRACUSE	Aug.	15-18@ Indianapolis
May	3-4@ Norfolk	July	2-3COLUMBUS	Aug.	19-21CHARLOTTE
May	5-8 Richmond	July	4-5TOLEDO	Aug.	22-23@ Columbus
May	9-12BUFFALO	July	7-8@ Louisville	Aug.	24-25CHARLOTTE
May	13-16OTTAWA	July	9-10 Indianapolis	Aug.	26-29RICHMOND
May	17-20@ Scranton W/B	July	I I - I 3All-Star Break	Aug.	30-31@ Norfolk
May	21-24INDIANAPOLIS	July	14-17ROCHESTER	Sept.	1-2@ Norfolk
May	26-29PAWTUCKET	July	18-19@ Richmond	Sept.	3-5@ Charlotte
May	30-31@ Syracuse	July	20-21RICHMOND		
June	1-2@ Syracuse	July	22-25@ Rochester		



Bill Evers

Manager

Born:1-29-54 Ht:5'10" Wt:210
Bats:R Throws:R Position:C
Birthplace:New York, NY Residence:New Port Richey, FL
Tenure: Bill begins his 30th season of professional baseball...He joined the Rays on October 16, 1995.

Returns for his 10th season in the Rays organization...Compiled his seventh straight winning season to lead the Bulls to their sixth playoff appearance in their seven years as an affiliate of the Devil Rays finishing 2004 as the International League Wild Card team...Recorded an IL-best 47-26 record at home, including a Durham record 10-0 homestand July 21-31... Notched his 500th win with the Bulls on June 8 when Durham defeated the Syracuse SkyChiefs (TOR)...Led Durham to back-to-back Governor's Cup Championships in 2002 and 2003...ls Durham's all-time leader with 548 victories as a manager...Picked up his 1,000th career minor league win August 12, 2000 vs. Ottawa...Skippered the first Devil Rays minor league game for the Gulf Coast League Rays on June 19, 1996...Has managed 2,443 career minor league games capturing titles with Durham, St. Petersburg in 1997 and Shreveport in 1990 and 1991...Has previously worked for the Cubs (1980), Yankees (1981-85, 93-95) and Giants (1986-92) organizations...Caught and played first base in the Cubs farm system 1976-79 and batted .250 in 274 games with 11 home runs...Received a management and recreation degree from Eckerd College in St. Petersburg in 1976 and was a two-time baseball All-

American...He and wife Patricia have two children William (8/3/82) and Kelly (6/17/85); William was selected by the Rays in the 35th round of the 2004 Draft and completed his first year of professional baseball with Princeton (A) in 2004....Bill has joined the Rays' Major League coaching staff each of the last six seasons in September.

Managing Record

YEAR	CLUB	LEAGUE	CLASS	RECORD	PCT
1987	Clinton	Midwest	Α	72-67	.518
1988	Clinton	Midwest	Α	78-62	.557
1989	Shreveport	Texas	AA	75-61	.551
1990	Shreveport	Texas	AA	65-68	.489
1991	Shreveport	Texas	AA	86-50	.632
1992	Phoenix	Pacific Coast	AAA	66-78	.458
1993	Greensboro	South Atlantic	Α	45-25	.750
	Albany	Eastern	AA	34-33	.507
1994	Albany	Eastern	AA	71-70	.504
1995	Columbus	International	AAA	71-68	.511
1996	GCL Rays	Gulf Coast	R	24-35	.407
1997	St. Petersburg	Florida State	Α	81-56	.591
1998	Durham	International	AAA	80-64	.556
1999	Durham	International	AAA	83-60	.580
2000	Durham	International	AAA	81-62	.566
2001	Durham	International	AAA	74-70	.514
2002	Durham	International	AAA	80-64	.556
2003	Durham	International	AAA	73-67	.521
2004	Durham	International	AAA	77-67	.535
Totals				1316-1127	.539



Joe Coleman Pitching Coach

Born: 2-3-47 Ht: 6' 3" Wt: 215 Throws: R Position: RHP

Birthplace:Boston, MA Residence:Cape Coral, FL

Tenure: Begins his 40th year in professional baseball including 15 Major League seasons. Joined the Devil Rays organization January 1, 2000.

Enters his sixth season with the Rays organization as Triple-A Durham's pitching coach...Joined the Rays' Major League coaching staff in September of 2003 as well as 2001...Before that he spent three seasons as Anaheim Angels bullpen coach under Manager Terry Collins. He also served that post from 1988-1990... Was the pitching coach under Joe Torre with the St. Louis Cardinals from 1991-94... Managed or coached at the minor league level for eight seasons (1980-87). From '84-87 he was the Angels' roving minor league pitching coach... Had a 15-season major league career with seven different clubs: Washington Senators (1965-70), Detroit (1971-76), Chicago Cubs (1976), Oakland (1977-78), Toronto (1978), San Francisco (1979) and Pittsburgh (1979)... Finished his career with a 142-135 (.513) record and a 3.69 ERA.Was a 20-game winner two times as a Tiger (1971, '73). Set a LCS record for strikeouts with 14 in 1972 in Game 3 vs. the Oakland A's (later broken by Mike Mussina in 1997). Was originally selected by the Washington Senators in the first round of baseball's first amateur draft in 1965. He was the first player from that draft to play in the major leagues... Is a son of former Philadelphia Athletics (1942-53) pitcher Joseph Coleman. Joe and his wife Donna have two children: Kristen (3-23-84) and Casey (7-3-87).

	W-L	ERA	G	GS	CG	SV	SHO	IP	Н	R	ER	BB	SO
Major League Totals	142-135	3.69	484	340	94	18	7	2570.2	2416	1202	1055	1003	1728
	Leag	ue (Ch	am	nio	nsh	inS	eria	s R	ecc	ord		
	_	,			•								
	W-L	ERA	G	GS	CG	SV	SHO	IP	н	R	ER	BB	SO
1972 DET vs. OAK	1-0	0.00	- 1	- 1	1	0	0	90	7	0	0	3	14





Richie Hebner

Coach

Born: | | -26-47 | Ht: 6'|" | Wt: | 97 | Bats: L | Throws: R | Position: | NF

Birthplace:Boston, MA **Residence:**Walpole, MA **Tenure:** Begins his 4th year in the Rays organization, 38th in professional baseball and 17th in a coaching capacity.

Richie returns for his 4th season with Durham...Named to the Durham Bulls coaching staff January 1, 2002, after serving as the Philadelphia Phillies hitting coach in 2001...He also served as a Major League hitting coach with the Red Sox (1989-91)...Was the hitting coach in the Pirates organization with class A Lynchburg (1997) and AAA Nashville (1998-2000)...Began his coaching career in 1988 with Myrtle Beach (Toronto) and was named South Atlantic League Manager of the Year...Also worked as the Blue Jays roving minor league hitting instructor (1992-95) before managing their AAA affiliate Syracuse (1995-96)...Played 20 years of professional baseball, 18 years in the majors with the Pirates (1968-76, 82-83), Phillies (1977-78), Mets (1979), Tigers (1980-82) and Cubs (1984-85)...Member of the 1971 World Champion Pirates...Was a career .276 hitter with 203 home runs in 1,908 regular season games...Hit .270 in 30 career playoff contests with 4 home runs and 16 RBI... He and his wife Patricia have four children: Elizabeth, Katherine, Joseph and Victoria and reside in Walpole, Massachusetts.



Tom Tisdale

Trainer

Begins his 18th season in baseball as a trainer and 8th in the Devil Rays organization: 1989-Butte (Rangers-Class A), 1990-91-Gastonia (Rangers Class A), 1992-94-Minor League Coordinator (Rangers), 1995-Tulsa (Rangers-Class AA), 1996-97-St. Paul Saints (Independent), 1998-GCL Devil Rays (Rookie), 1999-2002-Orlando Rays (AA), 2003-present Durham.

He owns a Bachelor's of Arts in Physical Education from California Lutheran University (1988) in Thousands Oaks, CA, and certified by the National Athletic Trainers Association (NATA).

BASEBALLTOMORROW FUND

Major League Baseball and the Major League Baseball Players Association have awarded more than \$6.2 million to 143 youth baseball and softball programs across the country since its inception in October, 1999. The mission of the Baseball Tomorrow Fund is to promote and enhance the growth of baseball in the United States, Canada and throughout the world by funding programs, fields, and equipment purchases to encourage and maintain youth participation in the game.

DurhamBulls (77-67) - 2004 Final Statistics

												_															
BATTERS	AVG	G	AB	R	u	TD	2B	3B	HR	DDI	SH	SF HP	ВВ	IB	SO	SB	re	DP	61 (י חני	מפ	GA 1B 2				OSI OF	TIOI C
		-			Н	TB		_			_	-												_	-	_	_
Badeaux, Brooks				26	63	78	8	2	1	18	3	2 1	16	0	23	1	2	6	.404				46	3	1	7	0
Cancel, Robinson		18	57	6	15	25	7	0	1	4	0	0 1	1	0	10	0	1	4	.439			1	0	0	0		15
Cantu, Jorge				57	111	212	33	1	22	80	1	3 4	16	2	64	3	0	11	.576						37	0	0 1
*Cummings, Midre				83	118	231	26	3	27	89	0	4 3	86	12	107	13	2	6	.558			1	0	0	0	29	0
Diaz, Matt	.332 1			81	167	287	47	5	21	93	1	5 13	26	0	96	15	4	10	.571	.37		0	0	0		132	0
French, Anton				19	25	41	2	1	4	12	0	2 1	14	0	27	15	1	1	.373			0	0	0	0	29	0
'Gathright, Joey				34	77	88	9	1	0	8	2	0 3	19	0	46	33	13	5	.373			0	0	0	0	60	0
Gipson, Charles				50	88	114	14	3	2	27	6	2 7	35	0	57	8	8	5	.384	.38				16	1	67	0
Gomes, Jonny	.256 1			73	100	207	27	1	26	78	0	7 22	51	0	136	8	5	6	.531	.36		0	0	0	0	97	0
*Guzman, Edwards		25	84	7	17	21	4	0	0	7	0	0 0	2	0	8	1	0	0	.250			14	0	5	0	3	1
Hoover, Paul	.296	16	54	9	16	20	1	0	1	8	0	1 1	4	0	15	0	0	2	.370	.35		4	0	5	0	1	6
LaForest, Pete	.222	84	275	37	61	101	19	0	7	31	2	1 0	35	5	64	1	1	6	.367	.30)9	1	0	0	0	0	75
Massiatte, Danny	.146	32	89	6	13	19	4	1	0	5	8	2 1	10	0	30	0	0	2	.213	.23	35	0	0	0	0	0	30
Maxwell, Jason	.264 1	00	363	41	96	150	13	1	13	55	5	4 2	20	1	55	0	1	8	.413	.30)3	63	11	17	1	0	0
*McGriff, Fred	.238	7	21	4	5	8	0	0	1	4	0	0 0	5	0	6	0	0	0	.381	.38	35	1	0	0	0	0	0
Ordaz, Luis	.255 1	03	361	39	92	140	27	6	3	34	8	4 2	11	0	51	1	4	11	.388	.27	78	0 3	36	25	41	0	0 1
Osik, Keith	.244	26	82	6	20	23	0	0	1	8	3	1 1	6	0	10	0	0	1	.280	.30	00	0	0	0	0	0	25
Parker, Matt	.000	2	1	0	0	0	0	0	0	0	0	0 0	0	0	1	0	0	0	.000	.00	00	0	0	0	0	0	0
Rolls, Damian	.278	23	97	23	27	43	7	0	3	14	0	0 3	7	0	17	2	1	2	.443	.34	16	0	3	4	0	16	0
Sandberg, Jared	.230 1	26	435	61	100	185	26	1	19	67	1	3 3	29	0	138	1	2	8	.425	.28	31	58	0	65	0	2	0 1
Trammell, Bubba	.366	10	41	6	15	31	4	0	4	14	0	0 0	5	0	2	0	0	2	.756	.43	35	7	0	0	0	1	0
Upton, B.J.		69	264	65	82	137	17	1	12	36	4	0 3	42	0	72	17	5	9	.519			0	0		66	0	0 2
Total-All Batters	.276	144 4			1308	2161	295		168	692	44	41 71	440	20	1034	119	50		.456			-	-			-	14
PITCHERS	W-L	PC	T EF	zΛ	G	CS L	G SH	U GE	. cv	IP	Н	AB	TBF	R	FR	HR	SH	SF	НВ	ВВ	IR	en.	WP	D RV	UH	1H	9Н 3
Bell, Rob		1.00			7		0 0	0	0	37.1	28		142	7	7	3	1	0	0	8	0	35	1	0	0	0	0
Brazelton, Dewon					10		0 0	0	0	49.2		201	221	35	26	0	1	3	1	15	0	38	2	0	0	0	0
	4-4				28	1	0 0	9	2	53.2		214	239	23	18	3	0	2	1	22	1	43	5	0	0	0	0
Carnes, Matt	1-2				4	2	0 0	0	0	12.0		51	63	17	15	5	0	1	2	9	0	5	1	0	0	0	0
Cloude, Ken										30.2							2		1								
Colome, Jesus	2-1				18		0 0	7	2			115	134	12	12	0 4	1	0		16	0			0	0	0	
Corcoran, Tim	3-3	.50	3.9	91	33															00		17	3			0	
	- 4 0	F7		40	0.4	0	0 0	9		50.2		190	229	22	22				2	33	1	40	2	0	0	0	0
					34	0	0 0	24	9	44.2	28	160	182	14	12	4	0	1	0	21	1	40 54	2	0	0	0	0
Frendling, Neal	0-0	.00	3.0	00	1	0	0 0	24 0	9	44.2 3.0	28	160 11	182 13	14 1	12 1	4 0	0	1	0	21	1 1 0	40 54 2	2 2 0	0 0 0	0 0 0	0	0 0 0
Frendling, Neal Gaudin, Chad	0- 0 1- 3	.00 .25	3.0	00 72	1 17	0 0 7	0 0 0 0 0 0	24 0 7	9 0 2	44.2 3.0 47.2	28	160 11 183	182 13 205	14 1 26	12 1 25	4 0 8	0 0 2	1 0 1	0 0 2	21 2 17	1 1 0 0	40 54 2 52	2 2 0 0	0 0 0	0 0 0	0 0	0 0 0
Frendling, Neal Gaudin, Chad Glen, William	0- 0 1- 3 0- 1	.00 .25 .00	3.0 3.0 4.1 3.12.1	00 72 27	1 17 2	0 0 7 0	0 0 0 0 0 0	24 0 7 0	9 0 2 0	44.2 3.0 47.2 3.2	28	160 11 183 16	182 13 205 18	14 1 26 5	12 1 25 5	4 0 8 3	0 0 2 0	1 0 1 0	0 0 2 0	21 2 17 2	1 1 0 0	40 54 2 52 4	2 2 0 0	0 0 0 1 0	0 0 0 0	0 0 0 0	0 0 0 0
Frendling, Neal Gaudin, Chad Glen, William Gonzalez, Dicky	0- 0 1- 3 0- 1 1- 2	.000 .250 .000	3.0 3.4.1 3.4.1 3.4.1	00 72 27 80	1 17 2 6	0 0 7 0 6	0 0 0 0 0 0 0 0 0 0	24 0 7 0 0	9 0 2 0	44.2 3.0 47.2 3.2 30.0	28 5 48 5 28	160 11 183 16 110	182 13 205 18 119	14 1 26 5 16	12 1 25 5 16	4 0 8 3 3	0 0 2 0 0	1 0 1 0	0 0 2 0 1	21 2 17 2 7	1 0 0 0 0	40 54 2 52 4 30	2 0 0 0	0 0 0 1 0	0 0 0 0 0	0 0 0 0	0 0 0 0 0
Frendling, Neal Gaudin, Chad Glen, William Gonzalez, Dicky Gonzalez, Jeremi	0- 0 1- 3 0- 1 1- 2 4- 2	.000 .250 .000 .333 .66	3.0 3.1 3.1 3.4 4.1 7.3.9	00 72 27 80 97	1 17 2 6 18	0 0 7 0 6	0 0 0 0 0 0 0 0 0 0	24 0 7 0 0 4	9 0 2 0 0	44.2 3.0 47.2 3.2 30.0 56.2	28 5 48 5 28 50	160 11 183 16 110 210	182 13 205 18 119 231	14 1 26 5 16 27	12 1 25 5 16 25	4 0 8 3 3 7	0 0 2 0 0	1 0 1 0 1 1	0 0 2 0 1	21 2 17 2 7 18	1 1 0 0 0 0	40 54 2 52 4 30 44	2 0 0 0 0 4	0 0 0 1 0 0	0 0 0 0 0 0	0 0 0 0 0	0 0 0 0 0 0
Frendling, Neal Gaudin, Chad Glen, William Gonzalez, Dicky Gonzalez, Jeremi Harper, Travis	0-0 1-3 0-1 1-2 4-2 1-0	.000 .250 .000 .333 .660	3.0 3.1 3.1 3.4 4.8 7.3.9 3.9 3.9	00 72 27 80 97 52	1 17 2 6 18 2	0 0 7 0 6 8	0 0 0 0 0 0 0 0 0 0 0 0	24 0 7 0 0 4 0	9 0 2 0 0 1	44.2 3.0 47.2 3.2 30.0 56.2 7.2	28 48 48 5 28 50	160 11 183 16 110 210 34	182 13 205 18 119 231 34	14 1 26 5 16 27 3	12 1 25 5 16 25 3	4 0 8 3 7 1	0 0 2 0 0 1	1 0 1 0 1 1 0	0 0 2 0 1 1	21 2 17 2 7 18 0	1 1 0 0 0 0 0	40 54 2 52 4 30 44 5	2 0 0 0 0 4 0	0 0 0 1 0 0 0	0 0 0 0 0 0	0 0 0 0 0 0	0 0 0 0 0 0
Frendling, Neal Gaudin, Chad Glen, William Gonzalez, Dicky Gonzalez, Jeremi Harper, Travis 'Holtz, Mike	0- 0 1- 3 0- 1 1- 2 4- 2 1- 0 1- 2	.000 .250 .000 .333 .660 1.00	3.0 3.1 3.1 3.4 4.1 7.3 9.3 9.3 9.3 9.3	00 72 27 80 97 52	1 17 2 6 18 2 17	0 0 7 0 6 8 1	0 0 0 0 0 0 0 0 0 0 0 0 0 0	24 0 7 0 0 4 0 3	9 0 2 0 0 1 0	44.2 3.0 47.2 3.2 30.0 56.2 7.2 23.2	28 48 5 28 28 50 10 17	160 11 183 16 110 210 34 86	182 13 205 18 119 231 34 96	14 1 26 5 16 27 3 10	12 1 25 5 16 25 3 10	4 0 8 3 7 1 4	0 0 2 0 0 1 0	1 0 1 0 1 1 0 0	0 0 2 0 1 1 0	21 2 17 2 7 18 0 8	1 1 0 0 0 0 0 0	40 54 2 52 4 30 44 5 27	2 0 0 0 0 4 0 1	0 0 0 1 0 0 0 0	0 0 0 0 0 0 0 0	0 0 0 0 0 0	0 0 0 0 0 0 0
Frendling, Neal Gaudin, Chad Glen, William Gonzalez, Dicky Gonzalez, Jeremi Harper, Travis 'Holtz, Mike Magrane, Jim	0- 0 1- 3 0- 1 1- 2 4- 2 1- 0 1- 2 8- 5	.000 .250 .000 .333 .660 1.00	3.0 3.1 3.1 3.4 4.6 7.3.9 3.8 3.8 3.8 3.8	00 72 27 80 97 52 80 93	1 17 2 6 18 2 17 25	0 0 7 0 6 8 1 0 21	0 0 0 0 0 0 0 0 0 0 0 0 0 0 0 0	24 0 7 0 0 4 0 3 0	9 0 2 0 0 1 0 0	44.2 3.0 47.2 3.2 30.0 56.2 7.2 23.2 132.2	28 48 48 50 28 50 10 17 160	160 11 183 16 110 210 34 86 525	182 13 205 18 119 231 34 96 574	14 1 26 5 16 27 3 10 67	12 1 25 5 16 25 3 10 58	4 0 8 3 7 1 4 18	0 0 2 0 0 1 0 1 3	1 0 1 0 1 1 0 0	0 0 2 0 1 1 0 1 3	21 2 17 2 7 18 0 8 42	1 1 0 0 0 0 0 0 0	40 54 2 52 4 30 44 5 27 65	2 2 0 0 0 4 0 1 7	0 0 0 1 0 0 0 0 0	0 0 0 0 0 0 0 0	0 0 0 0 0 0 0	0 0 0 0 0 0 0 0
Frendling, Neal Gaudin, Chad Glen, William Gonzalez, Dicky Gonzalez, Jeremi Harper, Travis 'Holtz, Mike Magrane, Jim McClung, Seth	0- 0 1- 3 0- 1 1- 2 4- 2 1- 0 1- 2 8- 5 2- 1	.000 .250 .000 .333 .660 1.00 .333 .611	3.0 3.0 3.1 3.1 3.1 3.1 3.1 3.1 3.1 3.1	00 72 27 80 97 52 80 93 29	1 17 2 6 18 2 17 25 11	0 0 7 0 6 8 1 0 21	0 0 0 0 0 0 0 0 0 0 0 0 0 0 0 0 1 0	24 0 7 0 0 4 0 3	9 0 2 0 0 1 0	44.2 3.0 47.2 3.2 30.0 56.2 7.2 23.2 132.2	28 48 48 50 28 50 10 17 160 10	160 11 183 16 110 210 34 86 525 51	182 13 205 18 119 231 34 96 574 58	14 1 26 5 16 27 3 10 67 5	12 1 25 5 16 25 3 10 58 5	4 0 8 3 7 1 4 18 0	0 0 2 0 0 1 0 1 3 0	1 0 1 0 1 1 0 0 0 1 0	0 0 2 0 1 1 0	21 2 17 2 7 18 0 8	1 1 0 0 0 0 0 0 0 1 0	40 54 2 52 4 30 44 5 27 65 12	2 2 0 0 0 4 0 1 7 2	0 0 0 1 0 0 0 0	0 0 0 0 0 0 0 0 0	0 0 0 0 0 0	0 0 0 0 0 0 0 0
Frendling, Neal Gaudin, Chad Glen, William Gonzalez, Dicky Gonzalez, Jeremi Harper, Travis 'Holtz, Mike Magrane, Jim McClung, Seth	0- 0 1- 3 0- 1 1- 2 4- 2 1- 0 1- 2 8- 5	.000 .250 .000 .333 .660 1.00 .333 .611 .660	3.0 3.0 4.3 12.3 4.6 3.9 3.9 3.9 3.9 3.9 3.9 3.9 3.9 3.9 3.9	00 72 27 80 97 52 80 93 29	1 17 2 6 18 2 17 25 11 22	0 0 7 0 6 8 1 0 21	0 0 0 0 0 0 0 0 0 0 0 0 0 0 0 0	24 0 7 0 0 4 0 3 0 2 11	9 0 2 0 0 1 0 0	44.2 3.0 47.2 3.2 30.0 56.2 7.2 23.2 132.2 13.2 36.0	28 48 5 28 28 50 28 50 10 17 160 10 39	160 11 183 16 110 210 34 86 525 51 147	182 13 205 18 119 231 34 96 574	14 1 26 5 16 27 3 10 67	12 1 25 5 16 25 3 10 58	4 0 8 3 3 7 1 4 18 0 6	0 0 2 0 0 1 0 1 3 0	1 0 1 0 1 1 0 0 1 0 0	0 0 2 0 1 1 0 1 3 0 0	21 2 17 2 7 18 0 8 42	1 1 0 0 0 0 0 0 0	40 54 2 52 4 30 44 5 27 65	2 2 0 0 0 4 0 1 7	0 0 0 1 0 0 0 0 0	0 0 0 0 0 0 0 0	0 0 0 0 0 0 0	0 0 0 0 0 0 0 0 0
Frendling, Neal Gaudin, Chad Glen, William Gonzalez, Dicky Gonzalez, Jeremi Harper, Travis 'Holtz, Mike Magrane, Jim McClung, Seth Minix, Travis	0- 0 1- 3 0- 1 1- 2 4- 2 1- 0 1- 2 8- 5 2- 1	.000 .250 .000 .333 .660 1.00 .333 .611 .660	3.0 3.0 12.3 4.8 7 3.9 3 3.8 3 3.8 5 3.9 7 3.2 7 5.8	00 72 27 80 97 52 80 93 29 75	1 17 2 6 18 2 17 25 11	0 0 7 0 6 8 1 0 21	0 0 0 0 0 0 0 0 0 0 0 0 0 0 0 0 1 0	24 0 7 0 0 4 0 3 0 2	9 0 2 0 0 1 0 0 0 1 0	44.2 3.0 47.2 3.2 30.0 56.2 7.2 23.2 13.2.2 13.2 36.0 89.0	28 48 5 28 28 50 28 50 10 17 160 10 39	160 11 183 16 110 210 34 86 525 51	182 13 205 18 119 231 34 96 574 58	14 1 26 5 16 27 3 10 67 5	12 1 25 5 16 25 3 10 58 5	4 0 8 3 7 1 4 18 0	0 0 2 0 0 1 0 1 3 0 0 5	1 0 1 0 1 1 0 0 0 1 0	0 0 2 0 1 1 0 1 3	21 2 17 2 7 18 0 8 42 7	1 1 0 0 0 0 0 0 0 1 0	40 54 2 52 4 30 44 5 27 65 12 28 67	2 2 0 0 0 4 0 1 7 2	0 0 0 1 0 0 0 0 0	0 0 0 0 0 0 0 0 0	0 0 0 0 0 0 0	0 0 0 0 0 0 0 0 0
Frendling, Neal Gaudin, Chad Glen, William Gonzalez, Dicky Gonzalez, Jeremi Harper, Travis 'Holtz, Mike Magrane, Jim McClung, Seth Minix, Travis 'Moss, Damian	0- 0 1- 3 0- 1 1- 2 4- 2 1- 0 1- 2 8- 5 2- 1 3- 0	.000 .250 .000 .333 .661 .661 .661 .661	3.0 3.0 12.3 4.8 7 3.9 3 3.8 3 3.8 5 3.9 7 3.2 7 5.8	00 72 27 80 97 52 80 93 29 75	1 17 2 6 18 2 17 25 11 22	0 0 7 0 6 8 1 0 21 0	0 0 0 0 0 0 0 0 0 0 0 0 0 0 1 0 0 0	24 0 7 0 0 4 0 3 0 2 11 2	9 0 2 0 0 1 0 0 0	44.2 3.0 47.2 3.2 30.0 56.2 7.2 23.2 132.2 13.2 36.0	28 48 5 28 28 50 28 50 10 17 160 10 39	160 11 183 16 110 210 34 86 525 51 147 346	182 13 205 18 119 231 34 96 574 58 157	14 1 26 5 16 27 3 10 67 5 27	12 1 25 5 16 25 3 10 58 5 19	4 0 8 3 3 7 1 4 18 0 6	0 0 2 0 0 1 0 1 3 0	1 0 1 0 1 1 0 0 1 0 0	0 0 2 0 1 1 0 1 3 0 0	21 2 17 2 7 18 0 8 42 7	1 1 0 0 0 0 0 0 1 0 2	40 54 2 52 4 30 44 5 27 65 12 28	2 0 0 0 4 0 1 7 2	0 0 0 1 0 0 0 0 0 0	0 0 0 0 0 0 0 0 0	0 0 0 0 0 0 0 0	0 0 0 0 0 0 0 0 0 0
Frendling, Neal Gaudin, Chad Glen, William Gonzalez, Dicky Gonzalez, Jeremi Harper, Travis 'Holtz, Mike Magrane, Jim McClung, Seth Minix, Travis 'Moss, Damian Nunez, Franklin	0- 0 1- 3 0- 1 1- 2 4- 2 1- 0 1- 2 8- 5 2- 1 3- 0 5- 9	.000 .255 .000 .333 .661 .661 .661 .000 .355 .666	3.1.1 3.1 12.1 12.1 12.1 12.1 12.1 12.1	00 72 27 80 97 52 80 93 29 75 87	1 17 2 6 18 2 17 25 11 22 20	0 0 7 0 6 8 1 0 21 0 0 17 0	0 0 0 0 0 0 0 0 0 0 0 0 0 0 0 0 0 0 0	24 0 7 0 0 4 0 3 0 2 11 2	9 0 2 0 0 1 0 0 0 1 0	44.2 3.0 47.2 3.2 30.0 56.2 7.2 23.2 13.2.2 13.2 36.0 89.0	28 48 50 28 1 10 10 10 10 10 10 10 10 10 10 10 10 1	160 11 183 16 110 210 34 86 525 51 147 346	182 13 205 18 119 231 34 96 574 58 157 421	14 1 26 5 16 27 3 10 67 5 27 68	12 1 25 5 16 25 3 10 58 5 19 58	4 0 8 3 7 1 4 18 0 6 7	0 0 2 0 0 1 0 1 3 0 0 5	1 0 1 0 1 1 0 0 1 0 0 1 0 0 3	0 0 2 0 1 1 0 1 3 0 0 2	21 2 17 2 7 18 0 8 42 7 10 65	1 0 0 0 0 0 0 1 0 2	40 54 2 52 4 30 44 5 27 65 12 28 67	2 0 0 0 4 0 1 7 2 2 10	0 0 0 1 0 0 0 0 0 0 0	0 0 0 0 0 0 0 0 0 0	0 0 0 0 0 0 0 0 0	0 0 0 0 0 0 0 0 0 0
Frendling, Neal Saudin, Chad Glen, William Gonzalez, Dicky Gonzalez, Jeremi Harper, Travis 'Holtz, Mike Wagrane, Jim WcClung, Seth Minix, Travis 'Moss, Damian Junez, Franklin Orvella, Chad	0-0 1-3 0-1 1-2 4-2 1-0 1-2 8-5 2-1 3-0 5-9	.000 .250 .000 .333 .666 1.00 .356 .666 .000	3.0 3.0 4.1 12.1 12.1 12.1 12.1 12.1 12.1 12.1	00 72 27 80 97 52 80 93 29 75 87 81	1 17 2 6 18 2 17 25 11 22 20 40	0 0 7 0 6 8 1 0 21 0 0 0 17 0	0 0 0 0 0 0 0 0 0 0 0 0 0 0 0 0 0 0 0	24 0 7 0 0 4 0 3 0 2 11 2 21	9 0 2 0 0 1 0 0 0 1 0 0 0 1	44.2 3.0 47.2 3.2 30.0 56.2 7.2 23.2 13.2.2 36.0 89.0 51.1	288 488 5 50 100 100 100 100 100 100 100 100 10	160 11 183 16 110 210 34 86 525 51 147 346 193	182 13 205 18 119 231 34 96 574 58 157 421 227	14 1 26 5 16 27 3 10 67 5 27 68 21	12 1 25 5 16 25 3 10 58 5 19 58 16	4 0 8 3 7 1 4 18 0 6 7	0 0 2 0 0 1 0 1 3 0 0 5 0	1 0 1 0 1 1 0 0 1 0 0 0 3 0	0 0 2 0 1 1 0 1 3 0 0 2 0	21 2 17 2 7 18 0 8 42 7 10 65 34	1 0 0 0 0 0 0 1 0 2 0	40 54 2 52 4 30 44 5 27 65 12 28 67 70	2 0 0 0 4 0 1 7 2 2 10 5	0 0 0 1 0 0 0 0 0 0 0 0	0 0 0 0 0 0 0 0 0 0 0	0 0 0 0 0 0 0 0 0 0	0 0 0 0 0 0 0 0 0 0 0 0
Frendling, Neal Saudin, Chad Silen, William Sonzalez, Dicky Gonzalez, Jeremi Harper, Travis Holtz, Mike Magrane, Jim McClung, Seth Minss, Damian Hunez, Franklin Drvella, Chad Parker, Josh	0-0 1-3 0-1 1-2 4-2 1-0 1-2 8-5 2-1 3-0 5-9 4-2 0-0	.000 .250 .000 .333 .611 .660 .355 .660 .000	3.0 3.1 12. 3.1 12. 3.2 12. 3.3 4.4 3.9 3.9 3.1 3.1 3.1 3.1 3.1 3.1 3.1 3.1 3.1 3.1	00 72 27 80 97 52 80 93 29 75 87 81 40	1 17 2 6 18 2 17 25 11 22 20 40 2	0 0 7 0 6 8 1 0 21 0 0 0 17 0 0	0 0 0 0 0 0 0 0 0 0 0 0 0 0 0 0 0 0 0	24 0 7 0 0 4 0 3 0 2 11 2 21 0	9 0 2 0 0 1 0 0 0 1 0 0 0	44.2 3.0 47.2 3.2 30.0 56.2 7.2 23.2 13.2.2 36.0 89.0 51.1 1.2	28 48 5 50 28 10 10 10 10 10 10 10 10 10 10 10 10 10	160 11 183 16 110 210 34 86 525 51 147 346 193 6	182 13 205 18 119 231 34 96 574 58 157 421 227 8	14 1 26 5 16 27 3 10 67 5 27 68 21 1	12 1 25 5 16 25 3 10 58 5 19 58 16 1	4 0 8 3 7 1 4 18 0 6 7 1	0 0 2 0 0 1 0 1 3 0 0 5 0 0	1 0 1 0 1 1 0 0 1 0 0 3 0 0	0 0 2 0 1 1 0 1 3 0 0 2 0 1	21 2 17 2 7 18 0 8 42 7 10 65 34 1	1 0 0 0 0 0 0 1 0 2 0 0	40 54 2 52 4 30 44 5 27 65 12 28 67 70 2	2 0 0 0 4 0 1 7 2 10 5	0 0 0 1 0 0 0 0 0 0 0 0 0	0 0 0 0 0 0 0 0 0 0 0 0	0 0 0 0 0 0 0 0 0 0	0 0 0 0 0 0 0 0 0 0 0 0 0
Frendling, Neal Gaudin, Chad Glen, William Gonzalez, Dicky Gonzalez, Jeremi Harper, Travis (Holtz, Mike Magrane, Jim McClung, Seth Minix, Travis (Moss, Damian Vunez, Franklin Drvella, Chad Parker, Josh Parker, Matt	0-00 1-30 0-1 1-24 4-2 1-0 1-28 8-5 2-1 3-0 5-9 4-2 0-0	.000 .250 .000 .333 .661 .666 1.000 .355 .666 .000	3.0 3.0 12. 3.1 12. 4.1 12.	00 72 27 80 97 52 80 93 29 75 87 81 40	1 17 2 6 18 2 17 25 11 22 20 40 2 12	0 0 7 0 6 8 1 0 21 0 0 0 17 0 0	0 0 0 0 0 0 0 0 0 0 0 0 0 0 0 0 0 0 0	24 0 7 0 0 4 0 3 0 2 11 2 21 0 7	9 0 2 0 0 1 0 0 0 1 0 0 0 0 0 0 0 0 0 0 0	44.2 3.0 47.2 3.2 30.0 56.2 7.2 23.2 13.2.2 13.2 36.0 89.0 51.1 1.2	28 48 5 50 28 10 10 10 10 10 10 10 10 10 10 10 10 10	160 11 183 16 110 210 34 86 525 51 147 346 193 6 51	182 13 205 18 119 231 34 96 574 58 157 421 227 8 59	14 1 26 5 16 27 3 10 67 5 27 68 21 1	12 1 25 5 16 25 3 10 58 5 19 58 16 1 4	4 0 8 3 7 1 4 18 0 6 7 1 1	0 0 2 0 0 1 0 1 3 0 0 5 0 0	1 0 1 0 1 1 0 0 0 1 0 0 0 0 0 0 0 0	0 0 2 0 1 1 0 1 3 0 0 2 0 1 1 1	21 2 17 2 7 18 0 8 42 7 10 65 34 1 7	1 1 0 0 0 0 0 0 1 0 2 0 0 0 1	40 54 2 52 4 30 44 5 27 65 12 28 67 70 2	2 0 0 0 4 0 1 7 2 2 10 5 1	0 0 0 1 0 0 0 0 0 0 0 0 0 0	0 0 0 0 0 0 0 0 0 0 0 0 0	0 0 0 0 0 0 0 0 0 0 0	0 0 0 0 0 0 0 0 0 0 0 0 0 0 0 0 0 0 0
Frendling, Neal Gaudin, Chad Glen, William Gonzalez, Dicky Gonzalez, Jeremi Harper, Travis Holtz, Mike Magrane, Jim McClung, Seth Minix, Travis Moss, Damian Junez, Franklin Chad Parker, Matt Parker, Matt Parker, Matt	0-0 1-3 0-1 1-2 4-2 1-0 1-2 8-5 2-1 3-0 5-9 4-2 0-0 0-1	.000 .250 .000 .333 .661 .666 1.000 .355 .666 .000	3.0 3.1 3.1 12.1 12.1 12.1 12.1 12.1 12.1 1	00 72 27 80 97 52 80 93 29 75 87 81 40 00 79	1 17 2 6 18 2 17 25 11 22 20 40 2 12 1 2	0 0 7 0 6 8 1 0 21 0 0 17 0 0 0 1 1	0 0 0 0 0 0 0 0 0 0 0 0 0 0 0 0 0 0 0	24 0 7 0 0 4 0 3 0 2 11 2 21 0 7 0 0	9 0 2 0 0 1 0 0 0 1 0 0 0 0 0 0 0 0 0 0 0	44.2 3.0 47.2 3.2 30.0 56.2 7.2 23.2 132.2 13.2 36.0 89.0 51.1 1.2 4.2	28 50 50 50 50 50 50 50 50 50 50 50 50 50	160 11 183 16 110 210 34 86 525 51 147 346 193 6 51 22 38	182 13 205 18 119 231 34 96 574 58 157 421 227 8 59 23	14 1 26 5 16 27 3 10 67 5 27 68 21 1 4 3	12 1 25 5 16 25 3 10 58 5 19 58 16 1 4 3	4 0 8 3 3 7 1 4 18 0 6 7 1 1 0 2	0 0 2 0 0 1 0 1 3 0 0 5 0 0 0 0	1 0 1 0 1 1 0 0 0 1 0 0 0 0 0 0 0	0 0 2 0 1 1 0 1 3 0 0 2 0 1 1 1 0 0	21 2 17 2 7 18 0 8 42 7 10 65 34 1 7	1 0 0 0 0 0 0 0 1 0 2 0 0 0 0 0	40 54 2 52 4 30 44 5 27 65 12 28 67 70 2 7	2 0 0 0 4 0 1 7 2 2 10 5 1 0	0 0 0 1 0 0 0 0 0 0 0 0 0 0 0 0 0	0 0 0 0 0 0 0 0 0 0 0 0 0 0 0	0 0 0 0 0 0 0 0 0 0 0 0	0 0 0 0 0 0 0 0 0 0 0 0 0 0 0
Frendling, Neal Jaudin, Chad Glen, William Gonzalez, Jeremi Harper, Travis 'Holtz, Mike Magrane, Jim WcClung, Seth Winix, Travis 'Moss, Damian Nunez, Franklin Drvella, Chad Parker, Josh Parker, Matt Reyes, Al	0-0 1-3 0-1 1-2 4-2 1-0 1-2 8-5 2-1 3-0 5-9 4-2 0-0 0-1 0-1 2-1	.000 .250 .000 .333 .611 .000 .350 .660 .000 .000	3.0 3.0 12.1 12.1 12.1 12.1 12.1 12.1 12.1 12	00 72 27 80 97 52 80 93 29 75 81 40 00 79 48	1 17 2 6 18 2 17 25 11 22 20 40 2 12 1 2	0 0 7 0 6 8 1 0 21 0 0 0 17 0 0 0 1 1 0	0 0 0 0 0 0 0 0 0 0 0 0 0 0 0 0 0 0 0	24 0 7 0 0 4 0 3 0 2 11 2 21 0 7 0 0 2 221	9 0 2 0 0 1 0 0 0 1 0 0 0 0 0 0 0 0 0 0 0	44.2 3.0 47.2 3.2 30.0 56.2 7.2 23.2 132.2 13.2 36.0 89.0 51.1 1.2 12.0 4.2 8.1 23.0	28	160 11 183 16 110 210 34 86 525 51 147 346 193 6 51 22 38	182 13 205 18 119 231 34 96 574 58 157 421 227 8 59 23 41	14 1 26 5 16 27 3 10 67 5 27 68 21 1 4 3 6	12 1 25 5 16 25 3 10 58 5 19 58 16 1 4 3 6	4 0 8 3 3 7 1 4 18 0 6 7 1 1 0 2 2	0 0 2 0 0 1 0 1 3 0 0 0 5 0 0 0 0 0 0 0 0 0 0 0 0 0	1 0 1 0 1 1 0 0 0 1 0 0 0 0 0 0 0	0 0 2 0 1 1 0 1 3 0 0 2 0 1 1 1 0 0 0	21 2 17 2 7 18 0 8 42 7 10 65 34 1 7	1 1 0 0 0 0 0 0 1 0 2 0 0 0 1 0 1 0 1 1 1 1	40 54 2 52 4 30 44 5 27 65 12 28 67 70 2 7	2 0 0 0 4 0 1 7 2 2 10 5 1 0 0 2	0 0 0 1 0 0 0 0 0 0 0 0 0 0 0 0 0 0 0 0	0 0 0 0 0 0 0 0 0 0 0 0 0 0 0 0 0 0 0	0 0 0 0 0 0 0 0 0 0 0 0 0 0 0 0 0	0 0 0 0 0 0 0 0 0 0 0 0 0 0 0 0 0 0 0
Frendling, Neal Saudin, Chad Glen, William Gonzalez, Jeremi Harper, Travis 'Holtz, Mike Magrane, Jim McClung, Seth Minix, Travis 'Moss, Damian Nunez, Franklin Drvella, Chad Parker, Matt Parker, Matt Peyes, Al Ritchie, Todd	0-0 0 1-3 0-11-2 4-2 1-0 1-2 8-5 2-13-0 5-9 4-2 0-0 0-1 0-12-1 4-6	.000 .255 .000 .333 .613 .666 .000 .000 .000	3.0 3.0 12.1 12.1 12.1 12.1 12.1 12.1 12.1 12	00 72 27 80 97 52 80 93 29 75 81 40 00 79 48	1 17 2 6 18 2 17 25 11 22 20 40 2 12 1 2 21 16	0 0 7 0 6 8 1 0 21 0 0 17 0 0 17 0 0 1 1 1 0 1 1 1 1 1 1	0 0 0 0 0 0 0 0 0 0 0 0 0 0 0 0 0 0 0	24 0 7 0 0 4 0 3 0 2 11 2 21 0 7 0 0 0 0 2 0 0 0 0 0 0 0 0 0 0 0 0 0	9 0 2 0 0 1 0 0 0 1 0 0 0 0 0 0 0 0 0 0 0	44.2 3.0 47.2 3.2 30.0 56.2 7.2 23.2 132.2 13.2 36.0 89.0 51.1 1.2 12.0 4.2 8.1 23.0	28 28 28 28 28 28 28 28 28 28 28 28 28 2	160 11 183 16 110 210 34 86 525 51 147 346 193 6 51 22 38 87	182 13 205 18 119 231 34 96 574 58 157 421 227 8 59 23 41 97	14 1 26 5 16 27 3 10 67 5 27 68 21 1 4 3 6	12 1 25 5 16 25 3 10 58 5 19 58 16 1 4 3 6 6	4 0 8 3 7 1 4 18 0 6 7 1 1 0 2 2 0	0 0 2 0 0 1 0 1 3 0 0 5 0 0 0 0 0 0 0 0 0 0 0 0 0 0 0 0	1 0 1 0 1 1 0 0 0 1 0 0 0 0 0 0 0 0 0	0 0 2 0 1 1 0 0 0 2 0 0 1 1 0 0 0 3 0 0 0 0 0 0 0 0 0 0 0 0	21 2 17 2 7 18 0 8 42 7 10 65 34 1 7 1 2 6	1 1 0 0 0 0 0 0 0 1 0 2 0 0 0 1 0 0 1 1 0 1 1 1 1	40 54 2 52 4 30 44 5 27 65 12 28 67 70 2 7 7	2 0 0 0 4 0 1 7 2 2 10 5 1 0 0 2	0 0 0 1 0 0 0 0 0 0 0 0 0 0 0 0 0 0 0 0	0 0 0 0 0 0 0 0 0 0 0 0 0 0 0 0 0 0 0	0 0 0 0 0 0 0 0 0 0 0 0 0 0 0 0 0 0 0	0 0 0 0 0 0 0 0 0 0 0 0 0 0 0 0 0 0 0
Frendling, Neal Gaudin, Chad Galen, William Gonzalez, Jeremi Harper, Travis Holtz, Mike Magrane, Jim McClung, Seth Minix, Travis Moss, Damian Nunez, Franklin Orvella, Chad Parker, Josh Parker, Matt Reyes, Al Ritchie, Todd Seay, Bobby	0-0 1-3 0-11-2 4-2 1-0 1-2 8-5 2-1 3-0 0-1 0-1 2-1 4-6 2-1	.000 .255 .000 .333 .661 .666 .000 .000 .000 .000 .666	3.0 3.0 12.1 12.1 12.1 12.1 12.1 12.1 12.1 12	00 72 27 80 97 52 80 93 29 75 87 81 40 00 79 48 35 29	1 17 2 6 18 2 17 25 11 22 20 40 2 12 1 2 2 11 2 2 2 12 1 1 6 1 1 1 1 2 1 2	0 0 7 0 6 8 1 0 21 0 0 17 0 0 0 1 1 0 0 1 1 0 0 0 1 0 0 0 1 0 0 0 0 1 0	0 0 0 0 0 0 0 0 0 0 0 0 0 0 0 0 0 0 0	24 0 7 0 0 4 0 3 0 2 11 2 21 0 7 0 0 0 0 2 11 2 11 11 11 11 11 11 11 11 11 11 11	9 0 2 0 0 0 1 0 0 0 1 0 0 0 0 0 0 0 0 0 0	44.2 3.0 47.2 30.0 56.2 7.2 23.2 13.2 23.2 13.2 12.0 4.2 8.1 23.0 88.2 36.0	28 28 5 5 5 6 1 1 1 1 1 1 1 1 1 1 1 1 1 1 1 1	160 11 183 16 110 210 34 86 525 51 147 346 193 6 51 22 38 87 363	182 13 205 18 119 231 34 96 574 58 157 421 227 8 59 23 41 97 399 144	14 1 26 5 16 27 3 10 67 5 27 68 21 1 4 3 6 71 9	12 1 25 5 16 25 3 10 58 5 19 58 16 1 4 3 6 6 6 6 2	4 0 8 3 3 7 1 4 18 0 6 7 1 1 0 2 2 0 19 3 3	0 0 2 0 0 1 0 1 3 0 0 0 5 0 0 0 0 0 0 0 0 0 0 0 0 0 0 0	1 0 1 0 1 1 0 0 0 1 0 0 0 0 0 0 0 0 0 0	0 0 2 0 1 1 0 0 1 3 0 0 2 0 1 1 0 0 1 0 0 0 3 3 3 3 3 3 3 3 3 3 3	21 2 17 2 7 18 0 8 42 7 10 65 34 1 7 1 2 6 3 2 3	1 1 0 0 0 0 0 0 0 1 0 2 0 0 0 1 0 0 1 0 1	40 54 2 52 4 30 44 5 27 65 12 28 67 70 2 7 7 10 22 41	2 0 0 0 4 0 1 7 2 2 10 5 1 0 0 2 0 3	0 0 0 1 0 0 0 0 0 0 0 0 0 0 0 0 0 0 0 0	0 0 0 0 0 0 0 0 0 0 0 0 0 0 0 0 0 0 0	0 0 0 0 0 0 0 0 0 0 0 0 0 0 0 0 0 0 0	0 0 0 0 0 0 0 0 0 0 0 0 0 0 0 0 0 0 0
Frendling, Neal Gaudin, Chad Glen, William Gonzalez, Dicky Gonzalez, Jeremi Harper, Travis *Holtz, Mike Magrane, Jim McClung, Seth Minix, Travis *Moss, Damian Nunez, Franklin Orvella, Chad Parker, Josh Parker, Matt Parker, Matt Reyes, Al Ritchie, Todd *Seay, Bobby Sosa, Jorge	0-0 0 1-3 0-1 1-2 4-2 1-0 1-2 8-5 2-1 3-0 0-0 0-1 2-1 4-6 2-1 1-2	.000 .255 .000 .000 .000 .000 .000 .666 .400 .000 .0	3.0 3.0 12.1 12.1 12.1 12.1 12.1 12.1 12.1 12	00 72 27 80 97 52 80 93 29 75 87 81 40 00 79 48 35 29 72	1 17 2 6 18 2 17 25 11 22 20 40 2 12 1 2 21 16 29 3	0 0 7 0 6 8 1 0 21 0 0 0 17 0 0 0 1 1 0 0 1 1 0 0 0 1 0 0 0 1 0	0 0 0 0 0 0 0 0 0 0 0 0 0 0 0 0 0 0 0	24 0 7 0 0 4 0 3 0 2 11 2 2 21 0 7 0 0 0 0 0 1 1 1 0 0 0 0 0 0 0 0 0	9 0 2 0 0 1 0 0 0 1 0 0 0 0 0 0 0 0 0 0 0	44.2 3.0 47.2 30.0 56.2 7.2 23.2 13.2 23.2 13.2 25.1 12.0 4.2 8.1 23.0 88.2 36.2 13.0	28 28 50 50 50 50 50 50 50 50 50 50 50 50 50	160 11 183 16 110 210 34 86 525 51 147 346 193 6 51 22 38 87 363 134 47	182 13 205 18 119 231 34 96 574 58 157 421 227 8 59 23 41 97 399 144 48	14 1 26 5 16 27 3 10 67 5 27 68 21 1 4 3 6 6 71 9 5	12 1 25 5 16 25 3 10 58 5 19 58 16 1 4 3 6 6 6 2 7 4	4 0 8 3 3 7 1 4 18 0 6 7 1 1 0 2 2 0 0 19 3 0 0	0 0 2 0 0 1 0 1 3 0 0 5 0 0 0 0 0 0 0 0 0 0 0 0 0 0 0 0	1 0 1 0 1 1 0 0 0 1 0 0 0 0 0 0 0 0 0 0	0 0 2 0 1 1 0 0 0 2 0 1 1 0 0 0 0 3 1 0 0 0 0 0 0 0 0 0 0 0	21 2 17 2 7 18 0 8 42 7 10 65 34 1 7 1 2 6 23 9 0	$\begin{matrix} 1 \\ 1 \\ 0 \\ 0 \\ 0 \\ 0 \\ 0 \\ 0 \\ 0 \\ 0 \\$	40 54 2 52 4 30 44 5 27 65 12 28 67 7 7 10 22 41 35 23	2 0 0 0 4 0 1 7 2 2 10 5 1 0 0 2 0 3 4 1	0 0 0 1 0 0 0 0 0 0 0 0 0 0 0 0 0 0 0 0	0 0 0 0 0 0 0 0 0 0 0 0 0 0 0 0 0 0 0	0 0 0 0 0 0 0 0 0 0 0 0 0 0 0 0 0 0 0	0 0 0 0 0 0 0 0 0 0 0 0 0 0 0 0 0 0 0
Fortunato, Bartolom Frendling, Neal Gaudin, Chad Gaudin, Chad Glen, William Gonzalez, Dicky Gonzalez, Jeremi Harper, Travis "Holtz, Mike Magrane, Jim McClung, Seth Minix, Travis "Moss, Damian Nunez, Franklin Orvella, Chad Parker, Matt Parker, Matt Reyes, Al Ritchie, Todd "Seay, Bobby Sosa, Jorge Standridge, Jason Veras. Jose	0-0 0 1-3 0-1 1-2 4-2 1-0 1-2 8-5 2-1 3-0 0-1 0-1 2-1 4-6 2-1 1-2 8-4	.000 .255 .000 .333 .661 .666 .000 .000 .666 .400 .666 .333 .666 .333 .666 .333 .666 .333 .666 .333 .666 .333 .666 .333 .666 .333 .666 .333 .666 .333 .666 .333 .666 .333 .666 .333 .666 .333 .666 .333 .333 .666 .333 .333 .666 .333 .333 .334 .334	3.0 3.0 12.1 12.1 12.1 12.1 12.1 12.1 12.1 12	00 72 27 80 97 52 80 93 75 87 81 40 00 79 48 35 29 77 85	1 17 2 6 18 2 17 25 11 22 20 40 2 12 1 2 2 21 16 29 3 20	0 0 7 0 6 8 1 0 21 0 0 17 0 0 0 1 1 0 0 0 1 1 0 0 0 0 1 0 0 0 0	0 0 0 0 0 0 0 0 0 0 0 0 0 0 0 0 0 0 0	24 0 7 0 0 4 0 3 0 2 11 2 21 0 7 0 0 2 0 0 0 1 1 0 0 0 0 0 0 0 0 0 0 0 0	9 0 2 0 0 1 0 0 0 1 0 0 0 0 0 0 0 0 0 0 0	44.2 3.0 47.2 30.0 56.2 7.2 23.2 13.2 23.2 13.2 23.6 89.0 51.1 1.2 4.2 8.1 23.0 88.2 36.2 11.0	288 488 55 488 55 100 100 100 100 100 100 100 100 100	160 11 183 16 110 210 34 86 525 51 147 346 193 6 51 22 38 87 363 134 47 441	182 13 205 18 119 231 34 96 574 58 157 421 227 8 59 23 41 97 399 144 48 498	14 1 26 5 16 27 3 10 67 5 27 68 21 1 4 3 6 6 71 9 5 56	12 1 25 5 16 25 3 10 58 5 19 58 16 1 4 3 6 6 6 7 4 5 7	4 0 8 3 7 1 4 18 0 6 7 1 1 0 2 2 0 19 3 0 7 7	0 0 2 0 0 1 1 3 0 0 5 0 0 0 0 0 0 0 0 0 0 0 0 0 0 0 0	1 0 1 0 1 1 0 0 0 1 0 0 0 0 0 0 0 0 0 0	0 0 2 0 1 1 0 0 0 2 0 1 1 0 0 0 3 3 1 0 0 3 1 0 0 3 1 0 0 3 1 0 0 3 1 0 0 3 1 0 0 3 1 0 3 1 0 3 1 0 3 1 0 3 1 0 3 1 0 3 1 0 3 3 1 0 3 1 0 3 3 1 0 3 1 0 3 3 1 0 3 1 0 3 3 1 0 3 3 1 0 3 3 1 0 3 3 1 0 3 0 3	21 2 17 2 7 18 0 8 42 7 10 65 34 1 7 1 2 6 23 9 0 44	1 1 0 0 0 0 0 0 0 1 0 2 0 0 0 1 0 0 1 0 0 0 0	40 54 2 52 4 30 44 5 27 65 12 28 67 70 2 7 7 10 22 41 35 23 76	2 0 0 0 4 0 1 7 2 2 10 5 1 0 0 2 0 3 4 4 4 1 4 1 4 1 4 1 4 1 4 1 4 1 4 1 4	0 0 0 1 0 0 0 0 0 0 0 0 0 0 0 0 0 0 0 0	0 0 0 0 0 0 0 0 0 0 0 0 0 0 0 0 0 0 0	0 0 0 0 0 0 0 0 0 0 0 0 0 0 0 0 0 0 0	
Frendling, Neal Gaudin, Chad Glen, William Gonzalez, Dicky Gonzalez, Jeremi Harper, Travis "Holtz, Mike Magrane, Jim McClung, Seth Minix, Travis "Moss, Damian Nunez, Franklin Drvella, Chad Parker, Matt Parker, Matt Parker, Matt Reyes, Al Ritchie, Todd "Sosa, Jorge Standridge, Jason Veras, Jose	0-0 0 1-3 0-1 1-2 4-2 1-0 1-2 8-5 2-1 3-0 0-1 0-1 2-1 4-6 2-1 1-2 8-4 6-5	.000 .250 .000 .000 .000 .000 .666 .333 .666 .548	3.0 3.0 12.1 12.1 12.1 12.1 12.1 12.1 12.1 12	00 72 27 80 97 52 80 93 29 75 81 40 00 79 48 35 29 77 85 23	1 17 2 6 18 2 17 25 11 22 20 40 2 12 1 2 21 16 29 3 20 30	0 0 7 0 6 8 1 0 21 0 0 17 0 0 0 1 1 0 0 1 1 0 0 0 1 1 0 0 0 0	0 0 0 0 0 0 0 0 0 0 0 0 0 0 0 0 0 0 0	24 0 7 0 0 4 0 3 0 2 11 2 21 0 7 0 0 0 0 0 0 0 0 0 0 0 0 0 0 0 0 0	9 0 2 0 0 1 0 0 0 0 1 0 0 0 0 0 0 0 0 0 0	44.2 3.0 47.2 3.2 30.0 56.2 7.2 23.2 13.2 23.2 13.2 12.0 4.2 8.1 23.0 88.2 36.2 13.0 119.1 84.1	288 488 55 56 100 100 100 100 100 100 100 100 100 10	160 11 183 16 110 210 34 86 525 51 147 346 193 6 51 22 38 87 363 134 47 441 343	182 13 205 18 119 231 34 96 574 58 157 421 227 8 59 23 41 97 399 144 48 498 392	14 1 26 5 16 27 3 10 67 5 27 68 21 1 4 3 6 71 9 5 5 5 5 6 7 5 5 5 5 5 5 5 5 5 5 5 5 5 5	12 1 25 5 16 25 3 10 58 5 19 58 16 1 4 3 6 6 6 7 4 5 1 49	4 0 8 3 3 7 1 4 18 0 6 7 1 1 0 2 2 0 19 3 0 7 9 9 7 9	0 0 2 0 0 1 1 3 0 0 5 0 0 0 0 0 1 4 0 0 1 1 4 0 0 1 1 1 8 0 0 1 1 1 1 1 1 1 1 1 1 1 1	1 0 1 0 1 1 0 0 0 1 0 0 0 0 0 0 0 0 0 0	0 0 2 0 1 1 0 0 0 2 0 0 1 1 0 0 0 3 3 1 0 0 3 1 0 0 3 7	21 2 17 2 7 18 0 8 42 7 10 65 34 1 7 1 2 6 23 9 0 44 33	$\begin{matrix} 1 \\ 1 \\ 0 \\ 0 \\ 0 \\ 0 \\ 0 \\ 0 \\ 0 \\ 0 \\$	40 54 2 52 4 30 44 5 27 65 12 28 67 70 2 7 7 10 22 41 35 23 76 63	2 2 0 0 0 4 0 1 7 2 2 10 5 1 0 0 2 0 3 4 4 5 1 6 6 7 7 8 8 8 8 8 8 8 8 8 8 8 8 8	0 0 0 1 0 0 0 0 0 0 0 0 0 0 0 0 0 0 0 0	0 0 0 0 0 0 0 0 0 0 0 0 0 0 0 0 0 0 0	0 0 0 0 0 0 0 0 0 0 0 0 0 0 0 0 0 0 0	
Frendling, Neal Gaudin, Chad Galen, William Gonzalez, Dicky Gonzalez, Jeremi Harper, Travis Holtz, Mike Wagrane, Jim WcClung, Seth Minix, Travis Moss, Damian Morella, Chad Parker, Josh Parker, Matt Parker, Matt Reyes, Al Ritchie, Todd Seay, Bobby Sosa, Jorge Standridge, Jason	0-0 0 1-3 0-11 1-2 4-2 1-0 1-2 8-5 2-1 3-0 0-1 0-1 2-1 4-6 2-1 1-2 8-4 6-5 0-2	.000 .255 .000 .333 .661 .666 .000 .000 .666 .400 .666 .333 .666 .333 .666 .333 .666 .333 .666 .333 .666 .333 .666 .333 .666 .333 .666 .333 .666 .333 .666 .333 .666 .333 .666 .333 .666 .333 .666 .333 .333 .666 .333 .333 .666 .333 .333 .334 .334	3.0 3.0 12.1 12.1 12.1 12.1 12.1 12.1 12.1 12	00 72 27 80 97 52 80 93 29 75 87 88 40 00 79 48 35 29 77 85 23 75	1 17 2 6 18 2 17 25 11 22 20 40 2 12 1 2 2 21 16 29 3 20	0 0 7 0 6 8 1 0 21 0 0 17 0 0 0 1 1 0 0 1 0 0 1 0 0 1 0 0 1 0 0 0 0 1 0	0 0 0 0 0 0 0 0 0 0 0 0 0 0 0 0 0 0 0	24 0 7 0 0 4 0 3 0 2 11 2 21 0 7 0 0 20 0 0 11 0 0 0 0 0 0 0 0 0 0 0 0 0	9 0 2 0 0 1 0 0 0 0 1 0 0 0 0 0 0 0 0 0 0	44.2 3.0 47.2 30.0 56.2 7.2 23.2 13.2 23.2 13.2 23.6 89.0 51.1 1.2 4.2 8.1 23.0 88.2 36.2 11.0	288 488 550 288 100 100 100 100 100 100 100 100 100 1	160 11 183 16 110 210 34 86 525 51 147 346 193 6 51 22 38 87 363 134 47 441	182 13 205 18 119 231 34 96 574 58 157 421 227 8 59 23 41 97 399 144 48 498	14 1 26 5 16 27 3 10 67 5 27 68 21 1 4 3 6 7 7 5 5 5 5 5 5 5 5 5 5 5 5 5 5 5 5 5	12 1 25 5 16 25 3 10 58 5 19 58 16 1 4 3 6 6 6 7 4 5 1 4 9 1 9 1 9 1 9 1 9 1 9 1 9 1 9 1 9 1	4 0 8 3 7 1 4 18 0 6 7 1 1 0 2 2 0 19 3 0 7 7	0 0 2 0 0 1 1 3 0 0 5 0 0 0 0 0 0 0 0 0 0 0 0 0 0 0 0	1 0 1 0 1 1 0 0 0 1 0 0 0 0 0 0 0 0 0 0	0 0 2 0 1 1 0 0 0 2 0 0 1 1 0 0 0 3 3 1 0 0 3 1 0 0 3 1 0 0 3 7 1	21 2 17 2 7 18 0 8 42 7 10 65 34 1 7 1 2 6 23 9 0 44	$\begin{matrix} 1 \\ 1 \\ 0 \\ 0 \\ 0 \\ 0 \\ 0 \\ 0 \\ 0 \\ 0 \\$	40 54 2 52 4 30 44 5 27 65 12 28 67 70 2 41 35 23 76 63 22	2 0 0 0 4 0 1 7 2 2 10 5 1 0 0 2 0 3 4 4 4 1 4 1 4 1 4 1 4 1 4 1 4 1 4 1 4	0 0 0 0 0 0 0 0 0 0 0 0 0 0 0 0 0 0 0	0 0 0 0 0 0 0 0 0 0 0 0 0 0 0 0 0 0 0	0 0 0 0 0 0 0 0 0 0 0 0 0 0 0 0 0 0 0	

MONTGOMERY BISCUITS

League: Southern League (Class AA)

Stadium(Year Opened): Montgomery Riverwalk Stadium (2004)

Address:200 Coosa St., Montgomery, AL 36104 **Phone:**(334) 323-2255 **Fax:**(334) 495-1386

PrincipalOwner: Montgomery Professional Baseball Club, LLC.

General Manager: Eric Rauch

Public RelationsContact: Iim Tocco (334) 323-2255 ext. 363

E-mailAddress:jtocco@biscuitsbaseball.com

Press Box Phone: (334) 323-2255 Website: www.biscuitsbaseball.com

Year-by-Year Results(postseason)2004:57-83; 2003*:65-72, 4th; 2002*:58-79, 5th; 2001*:59-81, 5th; 2000*:65-71, 1st/5th; 1999*:70-68 2nd/4th (6-2) League Champions

2005 Schedule



April	7-10 MISSISSIPPI	Mav	16-18 MOBILE	lune	30@ Birmingham	Aug	8-10 @ Tennessee
					1-3		
					4-7MISSISSIPPI		
April	18-21@ Mississippi	May	27-30@ Mississippi	Ĵuly	8-11@ Jacksonville	Aug.	19-20@West Tenn
April	22-24BIRMINGHAM	May	31	July	12-14All-Star Break	Aug.	22-25JACKSONVILLE
April	25-27@ West Tenn	June	1-3	July	15-17JACKSONVILLE	Aug.	26-29MISSISSIPPI
April	28-30CAROLINA	June	4-7MOBILE		18-21@ Mississippi		
May	ICAROLINA	June	9-12TENNESSEE	July	22-24WEST TENN	Sept.	I@ Mobile
May	2-4JACKSONVILLE	June	13-15@ Mobile	July	26-28@ Birmingham	Sept.	2-5@Tennessee
			16-19@ Jacksonville			'	
			21-24TENNESSEE				
May	13-15HÚNSTVILLE	June	25-28CHATTANOOGA	Aug.	5-7BIRMINGHAM	l	



Charlie Monto o

Manager

Born: 10-17-64 Ht: 5'10" Wt: 168
Bats:R Throws:R Position: NF

Birthplace: Manati, Puerto Rico Residence Palm Harbor, FL

Tenure: This is his 19th season in professional baseball, ninth as a minor league manager. He joined the Rays organization on Oct. 31, 1996.

Begins his ninth season in the Rays organization, third at the Double-A level...Managed the Bakersfield Blaze of the California League in 2001 and 2002...Bakersfield was the only Rays affiliate to reach the playoffs in 2001 and missed the postseason by one game in 2002...Skippered the Charleston Riverdogs in 1999 and again in 2000 when he led the team to it's first winning season as a Devil Rays affiliate...Managed the Hudson Valley Renegades of the New York-Penn League (SS-A) to a division win in 1998 and the Princeton Rays of the Appalachian League (A) in 1997...He spent 10 years as an infielder in the Brewers, Expos and Phillies organizations...His lone major league experience came in Sept. 1993 when he spent 27 days with the Expos...Had a game-winning double in his first at-bat in the majors on Sept. 7 vs. Colorado...Was a sixth round choice of the Brewers in the June 1987 draft...Attended San Jose De Anza Junior College in San Jose, CA and Louisiana Tech University in Ruston, LA...He is married to Samantha and the couple has one child Tyson (11/20/02).

	AVG G		AB	R	н	2B	3B	HR	RBI	BB	SO	SB	CS		
Major League Totals	.400	4	5 1 2 1 0 0					3	0	0	0	0			
			ord	ord											
YEAR	CLUB			LEAGU		•	CLASS		REC	CORD		PC1	Γ		
1997	Princetor	า		Appalach	nian		R		3'	9-30		.565	;		
1998	Hudson\	/alley		New Yor	k-Penn		SS-A		5	0-26		.658	3		
1999	Charlesto	on '		South At	tlantic		Α		6.	5-77		.458	3		
2000	Charlesto	on		South At	dantic		Α		7.	3-66		.525	5		
2001	Bakersfie	ld		Californi	a		Α		6	4-76		.457	7		
2002	Bakersfie	ld		Californi	a		Α		6'	9-72		.489)		
2003	Orlando			Southern	1		AA		6	5-72		.474	1		
2004	Montgon		Southern				AA			7-83		.407			
Totals									48	5-502		.491			



Xavier Hernandez Pitching Coach

Born:8-16-65 **Ht:** 6'2" **Wt:**210

Bats:L Throws:R PositionRHP Birthplace:Port Arthur, TX ResidenceSugar Land, TX

Tenure: Begins his 17th year in professional baseball including 11 major league season. He joined the Devil Rays organization on Jan. 1, 2002.

Enters his fourth season as a pitching coach in the Rays organization with his third different team...He spent 2002 and 2003 with Charleston before joining Bakersfield last year...Has coached the Rays' two 14-game winners the last two seasons – Scott Autrey in 2003 and Chris Seddon in 2004...Spent 1999-2001 as the pitching coach for Houston Baptist University where he also received dual degrees in psychology and sociology...Vas originally drafted by the Toronto Blue Jays in the fourth round of the 1986 June Draft...Had a 13-year playing career with Toronto (1986-89), Houston (1990-93, 96), New York Yankees (1994), Cincinnati (1995-96) and Texas (1997-98) compiling a 34-29 record and a 3.93 ERA in 417 career appearances...he and his wife, Deborah, reside in Sugar Land, Texas, and have four children: Danielle (4/3/90), Michael (9/27/92), Sarah (10/16/96) and Stephen (4/23/99).



Mako Oliveras

Coach

Born:9-10-46 Ht:6'0" Wt:200

Bats:R Position:!NF

BirthplaceSanturce, Puerto Rico ResidenceBayamon, PR
Tenure: Begins his 25th year in professional baseball including eight major

league seasons. He joined the Rays organization April 1, 1999.

Returns for his seventh season in the Tampa Bay organization, this will be his second stint with the Double-A club...Spent 2002 as manager at Orlando (now Montgomery) before managing Charleston (A) in 2003 and Bakersfield last season...Has an 829-839 (.497) career managerial record with the Rays (2002-04), Indians (1998) and Angels (1987-1993) organizations...Joined the California Angels as bench coach in 1994 then served as bench coach (1995-96) and first base coach ('97) for the Chicago Cubs...Played seven seasons of minor league ball in the Pirates and Red Sox organizations from 1969-76...He and his wife, Dilsy, reside in Bayamon, Puerto Rico, with their three children: Max, Javier and Jenny Ann.



MattLucero

Trainer

Matt begins his seventh season in professional baseball, all with the Rays organization, this will be his third year with the Double-A club...He spent 2001-02 with Bakersfield, 2000 with Charleston and 1999 with Princeton...He has a bachelor's of science degree in athletic training from New Mexico State University (1993) and worked as an athletic trainer in a physical therapy clinic post graduation from 1993-99 in New Mexico.

Montgomery Biscuits(57-83)- 2004 Final Statistics

BATTERS	AVG G	AB	R	Н	ТВ	2B 3B	HR	RBI	SH	SF HP	ВВ	IB	SO	SB	CS	DP	SLG	OBP					SITION C E
*Bowser, Matt	.113 16	53	5	6	10	4 0	0	6	0	0 0	5	0	13	0	0	2	.189	.190	6	0 (0 (0	0 0
Brewer, Jace	.252 110	404		102	156	18 3	10	49	14	1 3	19	1	78	1		11	.386	.290	1	0 .		26	0 11
Cancel, Robinson	.214 52	159	15	34	58	10 1	4	24	0	2 2	15	3	27	0	2	2	.365	.287	6	0 (33 2
*Clark, Aaron	.201 115	299	36		113	12 4	11	28	2	0 5	20	1	113	3	1	2	.378	.262	19	0 (91	0 4
*Cortez, Fernando		359		103	142	20 5	3	30	6	2 1	32	1	60	7	7	3	.396	.345		94 (0	0 10
DeMent, Dan Espada, Joe	.256 98 .265 27	336 98	45 8	86 26	149 29	25 7 1 1	8	34 5	5 1	5 3 0 3	30 7	2	82 14	1	2	5	.443	.318		19 10 25 (40 0	0 7 0 2
*Feliciano, Jesus	.203 27	93	10	19	24	2 0	1	4	i	1 1	4	0	16	0	1	3	.258	.242	0 '	0 (28	0 0
Franco, Iker	.209 63	187	17	39	54	6 0	3	14	2	0 1	15	Ö	32	1	0	3	.289	.271	Ö	0 (60 6
*Gathright, Joey	.341 32	126	23	43	50	5 1	0	8	0	0 1	11	0	30	10	6	1	.397	.399	0	0 (22	0 1
German, Amado	.217 104	359	34	78	113	15 4	4	30	5	2 1	48	4	93	4	5	5	.315	.310	0	0 (104	0 3
Gomes, Joey	.270 25	89	12	24	37	7 0	2	8	0	1 0	6	0	17	0	0	3	.416	.313	0	0 (6	0 0
Harrison, Vince	.266 57	184 195	21 22	49 59	74 80	6 2 13 1	5 2	27 24	1	2 8	24 10	1	34 34	5	3	3	.402 .410	.372	0	0 5		0	0 10 30 5
Isenia, Chairon Martin, Brian	.303 57 .256 115	367	40	94	150	13 1 25 2	9	37	3	5 5	38	2	102	5	3	4 8	.410	.357 .330	0	0 (112	30 5 0 6
Massiatte, Danny	.246 20	57	6	14	24	4 0	2	10	2	0 2	6	0	15	1	0	0	.421	.338	0	0 (20 3
*Moore, Frank	.268 47	183	19	49	68	7 3	2	19	2	1 3	12	1	40	Ó	0	4	.372	.322	31	2 (20	0 7
Parker, Matt	.000 37	2	0	0	0	0 0	0	0	0	0 0	0	0	0	0	0	0	.000	.000	0	0 (0	0 2
Perez, Nestor	.321 42	131	18	42	52	8 1	0	11	3	2 1	2	0	10	1	0	3	.397	.331	0	5 (0	0 1
*Reece, Eric	.236 58	216	22	51	76	11 1	4	26	0	3 5	11	0	49	1	0	5	.352	.285	40	0 .		0	8 3
Riggans, Shawn	.222 10	36	3	8	15	1 0	2	7	0	0 1	2	0	14	0	0	2	.417	.282	0	0 (0	6 0
Salas, Juan Upton, B.J.	.246 78 .327 29	284 104	26 21	70 34	98 49	13 3 7 1	3	29 15	4	3 4 0 0	9 14	1	68 28	2	1	8	.345 .471	.277 .407	0	0 78		0	0 11 0 10
*Velazquez, Jose	.260 65	223	25	58	76	5 2	3	32	0	2 2	31	2	32	1	0	6	.341	.353	54	0 (0	0 3
Total-All Batters					697	225 42	80	477		33 59	371		1001	48		83	.374	.315	01		, ,	Ü	111
PITCHERS	W-L P	CT E	RA	G	GS C	G SHO GI	- SV	IP	Н	AB	TBF	R	ER	HR	SH	SF	НВ	BB IB	SO	WP E	K OH	1 1H :	2H
Autrey, Scott	3-5 .3	75 8	.08	9		0 0 0		42.1	57	163	188	41	38	10	2	8	1	14 1	27	2	2 0	0	0 0
Benedetti, John	2-0 1.0			28	0	0 0 17	0	39.1	35		168	17	11	2	0	0	2	13 1	29		0 0	0	0 0
Cancel, Robinson			.00	1		0 0 1	0	1.0			5	2	2	1	0	0	0	0 0	0		0 0	0	0 0
Coose, Austin			.18	43		0 0 11	2	56.2			248	22	20	4	2	2		23 3	60	4	1 0	0	0 0
Corcoran, Tim			.76 .15	6 27 2		0 0 3 2 1 0		16.1 147.1	14 180		59 640	5 79	5 68	2	0 7	0 11	1	3 0 46 1	12 86	0	0 0	0	0 0
*Cromer, Jason Diaz, Jose			.40	7		0 0 0		30.0	26		143	19	18	4	1	2	7	27 0	37		0 0	0	0 0
*Feliciano, Jesus			.00	ί		0 0 0	0	1.0			6	1	1	0	Ó	0	0	1 0	2		0 0	0	0 0
Flinn, Chris				21	-	0 0 14	-	39.1	46	-	175	32	28	9	1	Ö	-	11 1	38	5	1 0	Ö	0 0
Frendling, Neal	1-1 .5	00 7	.15	6	1	0 0 2	0	11.1	18		58	10	9	1	1	1	1	2 0	7		0 0	0	0 0
Glen, William				29		0 0 6		78.1	81		350	41	39	9	1	4		33 3	81		0 0	0	0 0
*Henderson, Brian				20		0 0 2	2	21.2	26		101	14	7	1	0	0	3	7 1	15		0 0	0	0 0
Hines, Carlos	4-2 .6		.41 .44	43 4		0 0 10 0 0 0	-	79.2	-		343	43 7	39 4	4	0	0	_	22 0 11 0	64	-	0 0	0	0 0
*Kazmir, Scott Magrane, Jim			.44	3		000 100		25.0 17.0			96 71	14	12	0	3	2	0	11 0 7 1	24 9		0 0	0	0 0
Matthews, Jarod			.67			1 0 4		100.2	85		404	49	41	12	4	6	5	25 0	84		0 0	0	0 1
McClung, Seth			.73	3		0 0 0		13.1	10		55	7	7	3	1	1	1	4 0	8		0 0	Ö	0 0
Minix, Travis			.76	12		0 0 7	1	15.1	12		62	3	3	1	0	0	1	3 1	18		0 0	0	0 0
Nunez, Franklin			.84	6		0 0 0		10.2	4		38	3	1	0	0	0	0	3 0	19		0 0	0	0 0
Orvella, Chad			.00	6		0 0 6		7.0	-		22	0	0	0	0	0	1	0 0	14		0 0	0	0 0
*Osting, Jimmy			.90 .94	4 42		0 0 0 0 0 35		10.0 48.0		- 00	51 200	11 23	11 21	0 6	0	1	3	8 0 12 1	9 54	2	0 0	0	0 0
Parker, Josh Parker, Matt	1-6 .1		.01	12		0 0 33	0	40.0	44		180	26	23	3	2	4		20 0	22	3	1 0	0	0 0
Parker, Matt				37		0 0 1		77.0			350	48	43	5	3	4		44 2	58	8	1 0	0	0 0
*Prochaska, Mike						1 0 0		92.0			404	60	56	14	5	8		28 0	68		0 0	Ö	0 0
*Pruett, Jason	0-1 .0	00 6	.14	8	0	0 0 2	0	7.1	13	32	34	5	5	3	0	0	1	1 0	9	0	0 0	0	0 0
Reece, Eric			.00	1		0 0 1	0	0.1	0		_1	0	0	0	0	0	0	0 0	0		0 0	0	0 0
Ritchie, Todd	1-0 1.0		.45	2		0 0 0		11.0	8		41	4	3	1	0	0	1	3 0	4		0 0	0	0 0
*Seddon, Chris						1 0 0		119.0			516	67	58	19	5	6	-	44 0	102		0 0	0	0 0
Shields, Jamie	0-3 .0 1-0 1.0		.85 .60	4 2		$0 0 0 \\ 0 0 0$		18.1 10.0	24 13		84 41	16 4	16 4	4	3	0	0	8 0 4 0	14 8		0 0	0	0 0
Standridge, Jason Veras, Jose	1-0 1.0		.30	3		000		10.0			41	7	7	2	0	1	0	7 0	6	1	00	0	0 0
Waligora, T.P.	2-1 .6		.29	13		000	-	24.1	25		117	17	17	1	0	i	6	13 0	19		0 0	0	0 0
*Walton, Sam			.32	10		0 0 3		15.2			77	11	11	Ó	1	Ó	1	14 0	13		0 0	0	0 0
Webb, John	2-1 .6	67 4	.10	9	3	0 0 2	0	26.1	26	100	113	12	12	3	0	2	3	8 0	12	1	0 0	0	0 0
Total-All Pitchers	57-83 .4	07 4	.53 1	40 14	10	6 10134	35 1	187.0	1237	4540	5134	672	597	128	41	64	63 4	25 14	974	72	7 0	1	0 1

VISALIAOAKS

League: California (Class A)

Stadium(Year Opened):Recreation Park (1946)

Address: 440 N. Giddings, Visalia, CA 93291

Phone: (559) 625-0480 **Fax:** (559) 739-7732

PrincipalOwner: Top of the Third, Inc.
Tom Seidler: Kevin O'Malley

General Manager: Jennifer Whiteley

Public RelationsContact: Ira Liebman (559) 625-0480

E-mailAddress: ira@oaksbaseball.com Press Box Phone:(559) 625-0489

Website:www.oaksbaseball.com

Year-by-Year Results(postseason)2004*:59-81, 4th; 2003*:70-70, 4th; 2002*:69-72, 3rd; 2001*:71-69, 3rd (3-3)



* As Bakersfield

2005 Schedule

April	7-10SAN JOSE	May	30-31STOCKTON	July	21-24@ Bakersfield
April	I I-13BAKERSFIELD	lune	ISTOCKTON	July	26-28
April	15-17@ Bakersfield	lune	2-5SAN JOSE	July	29-31@ Lancaster
April	18-20STOCKTON	lune	6-9@ Modesto	Aug.	I-4STOCKTON
April	21-24@ Stockton	June	10-12LANCASTER	Aug.	5-7BAKERSFIELD
April	25-27INLAND EMPIRE	June	14-16	Aug.	9-11MODESTO
April	29-30LAKE ELSINORE	June	17-19@ Lancaster	Aug.	12-14@ Stockton
May	ILAKE ELSINORE	lune	20-22BAKERSFIELD	Aug.	16-18@ Rancho Cucamonga
May	2-4@ San Jose	June	23-25@ San Jose	Aug.	19-21INLAND EMPIRE
May	5-8MODESTO	June	26-29All-Star Break	Aug.	22-24@ Modesto
May	10-12RANCHO	lune	30BAKERSFIELD	Aug.	26-28@ Inland Empire
,	CUCAMONGA	July	I-3STOCKTON	Aug.	29-31@ Bakersfield
May	13-15@ Bakersfield	July	4-7@ Modesto	Sept.	I
May	17-19@ Lake Elsinore	July	8-10@ San Jose	Sept.	2-5MODESTO
May	20-22@ Rancho Cucamonga	July	12-14@ Stockton	Ι΄.	
May	23-26MODESTO	July	15-17LAKE ELSINORE		



Steve Livesey

27-29......HIGH DESERT

Manager

Born: 7-27-68 **Ht:** 6'2" **Wt:** 200

Bats:R Throws:R Position:!NF

Birthplace:Falmouth, MA **Residence**St. Petersburg Beach, FL

Tenure: This is his 15th season in professional baseball, 13th as a coach. He joined the Rays organization on May 1, 1996.

Begins his first year as manager of the Rays' new Cal League affiliate in Visalia...Skippered Charleston last year to their first playoff appearance since 1988 in his managerial debut...This will be his 10th season as a coach in the Devil Rays' minor league system...Livesey, Rays first base coach Billy Hatcher and Durham manager Bill Evers are the only coaches who have coached or managed in the Rays organization since the inaugural 1996 season... A 35th round draft pick of the New York Yankees in 1991, Steve played two years in the Yankees organization before becoming a coach at San Bernardino, an independent team in the California League in 1993...He spent 1994-95 as a coach for the Yankees Gulf Coast League team before joining the Rays...Steve is the son of former Rays Special Assistant to the GM Bill Livesey and the brother of Jeff Livesey, who caught in the Yankees organization...Earned his bachelors degree from Davidson College in North Carolina...He and his wife, Blythe, reside in St. Petersburg Beach, Fla.

Managing Record

YEAR	CLUB	LEAGUE	CLASS	RECORD	PCT
2004	Charleston	South Atlantic	Α	76-63	.547





Marty DeMerritt Pitching Coach

Born: 3-4-53 Ht: 6'3" Wt: 240
Bats: R Throws: R Position: RHP

Birthplace:San Francisco, CA Residence:Granite Bay, CA

Tenure: This is his 29th season in professional baseball, 21st as a manager or coach. He joined the organization January 1, 2001.

Begins his fifth season with the Rays organization and returns to the California League after spending last season with Charleston in the South Atlantic League...His staff has led the organization in strikeouts in each of his five seasons as pitching coach including 2002 when his staff led all of minor league baseball with 1,281 K's...Spent the 2000 season as the Pittsburgh Pirates minor league pitching coordinator...Prior to that, he was the major league pitching coach for the Chicago Cubs under manager Jim Riggleman in 1999...Spent four seasons as pitching coach in the Cubs minor league system (Orlando-AA, in 1995-96 and in Iowa-AAA, 1997-98)...Coached in the Marlins organization from 1992-94 before joining the Cubs...Began his coaching career with the San Francisco Giants Clinton (A) affiliate in 1983 and remained in the Giants system through 1989 including stints on the major league staff in 1987 and 89...Was originally selected by the St. Louis Cardinals in the 1971 June draft and spent eight seasons in the minor leagues with St. Louis, Milwaukee and Houston...Marty and his wife, Colleen, have three daughters: Alicia, Amanda and Amy.



Omer Muñoz

Coach

Born:6-3-66 **Ht:** 5'9" **Wt:** 190

Bats:R Throws:R Position:INF/OF Birthplace:Maracaibo, Venezuela Residence:Mesa, AZ

Tenure: This is his 20th season in professional baseball, 12th as a coach. He joined the organization January 1, 2003.

Omer returns to the Rays organization for his third season, second with Tampa Bay's Cal League affiliate...He managed Bakersfield in 2003 (70-70) and was a coach with Charleston in 2004...He spent the previous six seasons in the Seattle Mariners organization, including manager of Everett (R) in 2002, Peoria (R) 2000-01 and as a coach for Wisconsin (A) from 1997-99...Played professionally as a shortstop from 1985-95 in the Montreal, Pittsburgh and San Francisco farm systems and played in the Venezuelan Winter Leagues from 1983-93...Resides in Mesa, Arizona, with two children; Manny (2/8/93) and Dominic (2/4/96).



Jimmy Southard

Trainer

Begins his third season in the Devil Rays organization, first in the California League...Spent last season with Charleston and 2003 with Princeton...He worked as a trainer with New Mexico State University's baseball and football programs from 2001-2002...In the fall of 2003, he served as the head athletic trainer and teacher of athletic training for Nogales High School in Nogales, Ariz.

He has a bachelor's of science degree in physical education from Northern Arizona University (2000) in Flagstaff, Ariz.

Bakersfield(59-81)-2004 Final Statistics

											Ĺ																
																						GAI					
BATTERS	AVG	G	AB	R	Н	TB	2B	3B	HR	RBI	SH	SF HF	BE	B IB	S0	SB	CS	S DP	SLG	OBP	1B	2B	3B	SS	0F	. C	E
Aracena, Sandy	.284	47	162	12	46	68	12		2	26	0	2 2	12		34	2	1	6	.420	.337	2		0	0	1	29	10
Bouman, John	.188	9	32	4	6	8	2		0	5	0	0 2			10	2	1	0	.250	.257	0		0	2	0	0	0
Centeno, Irwin	.186	21	70	10	13	19	3		1	5	0	0 0			17	4	3	1	.271	.269	0		0	0	20	0	3
Cordell, Brent		106	341	47	94	157	22	1	13	68	0	5 13	40	4	73	4	1	5	.460	.368	39	0	0	0	0	50	12
Cuevas, Aneudi	.182	5	11	1	2	5	(1	2	0	0 0			6	1	1	0	.455	.400	0		0	4	0	0	3
De Paula, Luis	.293	94	372	60	109	142	18		3	39	14	1 4		1	79	30	12	10	.382	.348	0	87	0	9	0	0	9
Dufner, Kris	.198	79	268	24	53	63	4	3	0	23	3	1 2	22	0	73	5	0	2	.235	.263	2	45	20	5	0	0	8
Dukes, Elijah	.332	58	211	44	70	114	16	2	8	34	1	1 5	26	1	50	16	7	1	.540	.416	0	0 (0	0	54	0	2
*Feliciano, Jesus	.303	70	251	41	76	95	13	3	0	23	9	3 1	18	0	20	9	4	7	.378	.348	0	0 (1	0	54	0	2
Gomes, Joey	.300	72	277	41	83	123	17	1	7	45	0	2 9	18	0	44	7	- 1	8	.444	.359	0	0 (0	0	40	0	0
Harrison, Vince	.281	69	256	46	72	124	17	1	11	42	1	1 6	45	0	49	8	5	9	.484	.399	0) 1	67	0	0	0	11
Jones, Mitch	.214	14	42	7	9	13	4	0	0	3	1	0 1	2	0	11	1	1	1	.310	.267	1	1	0	0	13	0	3
Jones, Mitch	.273	4	11	4	3	6	(0	1	1	0	0 0	0	0	2	1	0	0	.545	.273	1	0	1	0	2	0	2
Lincoln, Justin	.263	50	167	21	44	72	13		5	16	2	2 4	20	0	62	2	2	3	.431	.352	2	1	37	0	1	0	6
Maniscalco, Matt	.253		463	56	117	142	23		0	47	10	3 2			66	22	10	14	.307	.329	0		0	124	0	0	23
*Martinez, Gabriel	.323		436	54	141	198	39		4	47	2	0 3			90	4	8	12	.454	.371	68		20	0	27	0	17
Mateo, Luis	.300		476	59	143	232	28		19	69	0	2 5			131	13	4	4	.487	.320	0		0	0	111	0	14
Merritt, Graig	.184	51	152	10	28	32	4		0	7	4	1 3			33	1	3	3	.211	.228	0		1	0	0	50	5
*Ramos, Carlos	.104	30	114		31	35	4	-	0	7	2	1 1	11	-	10	7	5	2	.307	.339	0		0	0	30	0	2
*Reece, Eric	.263	54	213	31	56	90	Ç		7	35	0	4 1	13		49	3	0	2	.423	.303	36		0	0	0	2	8
Rico, Matt	.203	97	338	44	77	114	10		7	33	1	3 6			94	6	4	5	.337	.286	1		0	0	90	0	2
,					44				5	22		1 1			23		1			.417		-		0			
Riggans, Shawn	.346	34	127	20	3	70 3	11		0	0	0	0 2	15		23 4	0	0	3	.551	.417	0		0		0	29	1
Riley, Ryan	.188	6	16	1	0	0	(-	0	0	0	0 2	2		7	0	1	0		.330	0		1	2	0	0	2
St. Clair, Jason Total-All Batters	.000		15 4821						94	599	50	33 75	406		, 1037	-	75	0 98	.000	.110	U) 4	0	U	U	0	168
IUIAI-MII DAILGIS	.214	140	4021	000	1020	1323	203	LI	34	333	JU	30 13	400	J	1001	143	13	30	.000	.000							00
PITCHERS	W-L	F	PCT	ERA	G	GS	CG SI	10 GI	F SV	IP	H	I AB	TB	F R	ER	HR	SH	SF	НВ	BB IE	3 S	0 W	P BK	(OH	1H	2H	
Allen, Brian	1-1			4.30	11	0		0 4	0	23.0			10		11	1	0	0	0	7 1	1			0	0	0	0
Autrey, Scott	3-7			3.81	15	15		0 0		80.1	9		33		34	6	2	9		20 1				0	0	0	0
Comolli, Mark	4-15		211	7.74	29	23	0	0 5	0	116.1	13			3 118	100	10	9	7	25 1	31 0	8	3 2	5 0	0	0	0	0
Cordell, Brent	0- () .	000	0.00	1	0	0	0 1	0	1.0	1	2 5		5 0	0	0	0	0	0	0 0		1 (0 (0	0	0	0
*Cromer, Nathan	2-3	3 .	400	6.16	37	1	0	0 12	0	68.2	112	2 312	34	1 57	47	10	1	1	1	26 0	4	3	7 1	0	0	0	0
DeBarr, Nick	1-4	1 .	200	4.91	26	10	0	0 2	1	66.0	5	9 241	31	0 41	36	6	4	2	8	55 0	4	5 13	3 0	0	0	0	0
Dufner, Kris	0- () .	000	0.00	1	0	0	0 1	0	1.0	1 2	2 5		5 0	0	0	0	0	0	0 0		0 (0 (0	0	0	0
*Feliciano, Jesus	0- () .	000	1.69	5	0	0	0 3	0	5.1		1 17	2	0 1	1	0	0	0	0	3 0)	2 .	1 0	0	0	0	0
Flinn, Chris	3- (1.1	000	1.21	24	0	0	0 12	8	29.2	! 1!	9 108	12	4 5	4	1	0	0	1	15 1	3	5 3	3 0	0	0	0	0
Girdner, Jason	0- 1		000	5.71	18	0	0	0 1	0	41.0	5	9 172	20	2 31	26	3	0	3	2	25 0	2	2 3	3 0	0	0	0	0
Gor, Nicholas	0- () .	000 1	1.91	9	0	0	0 3	0	11.1	18	3 52	6	0 15	15	4	0	0	0	8 1		2 .	1 0	0	0	0	0
Hammel, Jason	6-2			1.87	11	11	0	0 0	0	72.1	5		27		15	4	3	1	4	21 0					0	0	0
*Henderson, Brian	1-5		167	3.54	29	0		0 16	4	40.2			18		16	1	1	0		11 1	4			0	0	0	0
*Little, Joe	2-5			4.55	11	11		0 0	0	55.1	5		24		28	7	2	3		30 0	5		10		0	0	0
Lockwood, Brian	4-11			6.86	28	20		0 0	0	127.1	16			0 108	97	9	10	7		49 0					0	0	0
McCally, Ryan	4-11		571	3.43	24	0		0 4	2	42.0			18		16	4	10	0		13 1			30		0	0	0
Navaroli, Michael	0-5			6.00	32	0		0 4 0 15	2	39.0			19		26	3	1	0		23 5					0	0	0
Orvella, Chad	0- t 0- 1			3.06	32 15	0		0 13 0 13	4	17.2			7		20 6	2	0	0	1	4 1					0	0	0
,	6-2									63.2			25		12	3		1									0
*Prochaska, Mike				1.70	11	11		0 0	0								0			16 1					0	0	
*Ridgway, Jeff	2-3			2.31	15	1		0 1	1	35.0			15		9	0	1	0		19 1					0	0	0
*Seddon, Chris	5- (0.65	7	7		0 0	0	41.1	31		15		3	0	1	0	2	8 0				0	0	0	0
Shields, Jamie	8-5			4.23	20	20		1 0	0	117.0			48		55	13	4	5		33 0					0	1	0
*Walton, Sam	2-5			3.93	23	10	-	0 5	2	73.1	6		31		32	3	4	2	-	38 0	-			-	0	0	0
*Yarbrough, Joe	5-3			5.14	60	0		0 41	8	68.1	72		32		39	6	0	0		39 3					0	0	0
Total-All Pitchers	59-81	١.	421	4.57	140	140	1	8 139	32 1	1236.2	133	1 4760	553	6 735	628	96	44	41	95 5	94 17	101	2 113	3 9	0	0	1	0

SOUTHWESTMICHIGANDEVIL RAYS

League: Midwest (Class A)

Stadium(Year Opened): C.O. Brown Stadium (1989)

Address: 1392 Capital Ave. NE, Battle Creek, MI 49014

Phone:(269) 660-2287 **Fax:**(269) 660-2288

PrincipalOwner: Fun Entertainment, LLC.

President:William Shea, Sr.

Public RelationsContact: Brett Carow

E-mailAddress:bcarow@southwestmichigandevilrays.com

Press Box Phone: (269) 441-2280 Websitewww.southwestmichigandevilrays.com Year-by-Year Results(postseason) 2004*:76-63, Wild Card (0-2); 2003*:77-62, 3rd;

2002*:60-76, 6th; 2001*:64-76, 5th; 2000*:73-66, 3rd/3rd; 1999*:65-77, 5th/5th; 1998*:67-74, 5th; 1997*:60-82

2005 Schedule

* As Charleston, SC

April	7-8WEST MICHIGAN	1
April	9-10	1
April	12-14FORT WAYNE	Ė
April	15-18@ South Bend	1
April	19-22DAYTON	1
April	23-26@ Clintor	1
April	28-29 @ West Michigan	1
April	30WEST MICHIGAN	
May	IWEST MICHIGAN	1
May	2-5WISCONSIN	1
May	6-9	ξ
May	10-13@ Fort Wayne	
May	14-17SOUTH BEND	
May	19-22LANSING	ì
May	23-26@ Peoria	
May	27-30BELOIT	

May	31	PEORIA
June	1-3	PEORIA
lune	4-7@W	isconsin
June	9-12WEST MIC	HIGAN
lune	13-15@ For	t Wayne
lune	16-19@	Dayton
lune	20-22All-Sta	
lune	23-26SOUTH	
lune	27-29@	
lune	30@ Kane	County
July	I-3@ Kane	
July	4-7LA	
July	8-11@	Dayton
July	13-15LA	
July	16-19(
July	21-24WEST MIC	HIGAN
. ,		

July	25-28	
	@ Sw	ing of the Quad Cities
July	29-31	@ West Michigan
Aug.	I	@ West Michigan
Aug.	2-5	CEDAR RAPIDS
Aug.	6-9	FORT WAYNE
Aug.	11-14	@ Burlington
Aug.		@ Cedar Rapids
Aug.		BURLINGTON
Aug.		
Aug.		KANE COUNTY
Sept.		KANE COUNTY
Sept.	2-5	
оори		FTHE QUAD CITIES



Joe Szekely

Manager

Born:6-28-61 **Ht:** 6'1" **Wt:** 195

Bats: L Throws: R Position: C

Birthplace:Paris,TX Residence:Marion,TX

Tenure: This will be his 20th year in professional baseball, 11th in a coaching capacity.

Joe joins the Rays organization as manager of the new Single-A Midwest League affiliate Southwest Michigan Devil Rays...He spent the previous six season with the Kansas City Royals organization as hitting coach with the Single-A Spokane Indians (1999) before moving on to manage Single-A Charleston,WV (2000) and then Burlington (A) from 2001-2003...last year he served as the organization's minor league catching instructor... A 2nd round pick of the Kansas City Royals in 1982, Szekely's playing career spanned eight seasons in the minor leagues with Kansas City (1982-83), Los Angeles (1983-89), Toronto (90) and Atlanta (1991-92)...He then coached in the Braves organization for two seasons before signing on as Atlanta's roving catching coordinator in 1994 and '95...He spent 1997 with the Colorado Silver Bullets women's baseball team as the Catching and Hitting Coach before coaching with the Somerset Patriots of the Atlantic League in 1998...He majored in physical education at Texas A&M University and resides in New Braunfels, Tex., with his wife Kim and daughters Shelby and Morgan.

Managing Record

YEAR	CLUB	LEAGUE	CLASS	RECORD	PCT
2000	Charleston, WV	South Atlantic	Α	53-80	.398
2001	Burlington	Midwest	Α	30-36	.455
2002	Burlington	Mindwest	Α	33-36	.478
2003	Burlington	Midwest	Α	29-39	.426
TOTALS	· ·			145-191	.432



R.C. Lichtenstein itching Coach

Born: 8-22-68 Ht: 5'10" Wt: 185

Bats:R Throws:R Position:RHP
Birthplace:Chicago, IL Residence:Wheeling, IL

Tenure: This is his 29th season in professional baseball, 21st as a manager or coach. He joined the organization January 1, 2001.

R.C. joins the Southwest Michigan Devil Rays for his first assignment with the Tampa Bay organization and his 10th season as a coach in professional baseball...He spent last season as the pitching coach for Central League champion Edinburg (Ind.) and 2003 as manager of the Alexandria Aces, also of the Central League...His previous five seasons (1998-2002) saw him as a pitching coach in the Brewers organization; his teams made the playoff three of his first four seasons and his staff led the Rookie-level Pioneer League in ERA in 1999...In 1995, he appeared as a player/pitching coach of the Merrillville Muddogs (Ind.) of the Mid-American League where he finished among league leaders in ERA and strikeouts while being selected to the All-Star team...His next two years (1996-97), RC was the manager and Director of Baseball Operations for the DuBois County Dragons (Ind.)...He is a graduate of the University of Illinois-Chicago where he also served as a coach 1991-94...During the summers of 1993-94, he guided the USA Select Team in International Tournaments in Belgium, Holland and Aruba.


Skeeter Barnes

Coach

Born:3-7-57 Ht: 5'10" Wt: 190
Bats:R Throws: R Position:INF/OF
Birthplace:Cincinnati, OH Residence:Indianapolis, IN

Tenure: This is his 27th year in professional baseball, 11th as a coach. He joined the Rays organization January 1, 2003.

William Henry "Skeeter" Barnes returns for his third season as a coach in the Rays organization...Coached the Double-A club in 2003-04...He served as the hitting coach for AAA Indianapolis (Brewers) 2001-02...In 2000, he managed the Class-A Lakeland Tigers to a 52-88 record in his lone season as skipper...Previously, Barnes coached in the Tigers' organization with A Western Michigan (1997-98) and AAA Toledo (1995-96, 99)...Originally drafted by the Cincinnati Reds in 1978, Barnes played 17 years in professional baseball including nine in the major leagues...He started all positions except pitcher and catcher in his 353 game career owning a .253 average with four organizations: Cincinnati (1983-84, 1989), Montreal (1985), St. Louis (1987) and Detroit (1991-94)...Skeeter and his wife Karen reside in Indianapolis and have one daughter, Christy (3/22/74).



ChrisTomashoff Trainer

Chris begins his 10th season in the Rays' organization as either a trainer or clubhouse manager...He was selected as the Professional Baseball Athletic Trainer's Society California League Trainer of the Year in 2004 for his work at Single-A Bakersfield...His resume includes stops at Bakersfield (2003-04), Hudson Valley (2001-02), Princeton (2000), Orlando (1999-clubhouse manager), Charleston (1998-clubhouse manager), Mexico City

Tigers (1997) and Butte (trainer, 1993-95; clubhouse manager-1996)...He received his sports medicine training at the University of Washington...Chris has sang the National Anthem at both Spring Training and regular season Devil Rays games the last two seasons.

Charleston-ScRiverdogs (76-63)- 2004 Final Statistics

																					GA	ME	ים פ	Y PC	NO IT	rio.
BATTERS	AVG G	AB	R	Н	ТВ	2B	3B	HR	RBI	SH S	SF HP	ВВ	ΙB	SO	SB	rs	DP:	SIL	e ni	3P 1E					C	E
							_								_	_			_			_			_	_
Aracena, Sandy	.173			5 17	20	3	0	0	3		0 2	6	0	27	0	0	3	.204	.23) (0		29	5
Arhart, Josh	.262		44 3		87	8	0	5	33	1	3 8	31	1	28	1	4	7	.357	.31) (0		62	4
Bankston, Wes			70 8		241	30	3	23	101	0	2 6	73	8	104	9	0	5	.513	.39				0	10	0	5
*Brignac, Reid	.500	-		3 7	8	1	0	0	5		0 0	1	0	2	0	0	0	.571	.5) (3	0	0	1
Carpenter, Calvin	1.000	10		1 1	1	0	0	0	0		0 0	0	0	0	0	0	-	1.000	1.0) (0	0	0	1
Cuevas, Aneudi	.214		54 2		52	8	1	3	21	1	1 1	13	0	60	4	2	3	.338	.2) (-	45	0		13
Dion, Nate	.220		45 2		71	9	1	2	23		0 5	20	0	82	14	6	1	.290	.29			-	0	73	0	6
Dukes, Elijah	.288		63 2		69	12	2	2	15	0	1 3	18	3	47	14	1	1	.423	.31) (0	40	0	1
Johnson, Elliot			03 9		186		7	6		10	2 5	54	1	91	43	15	2	.370	.3		125		0	0		17
Jones, Mitch	.211			7 12	12	0	0	0	5	0	1 1	7	0	14	1	0	1	.211	.31) (0	17	0	0
*Leandro, Francisco	.349		06 3		55	10	1	2	19		0 0	19	0	11	7	1	1	.519	.4) (0	0	31	0	1
Nichols, Thomas	.214	82 2	B5 3	5 61	107	10	0	12	41		0 3	24	0	97	0	0	7	.375	.28	32 50) (0	0	0	0	7
*Pridie, Jason	.276 1	128 5	15 10	3 142	242	27	11	17	86	9	8 6	37	3	114	17	6	1	.470	.3	27 () (0 (0	122	0	4
Schleicher, Mark	.233 1	104 3	78 3	5 88	123	15	4	4	43	9	1 9	17	1	101	4	6	10	.325	.28	31 () 2	33	70	1	0	33
Schlichting, Travis	.260	94 3	31 5	0 86	113	19	1	2	34	3	4 7	36	0	71	6	4	6	.341	.34	41 () (93	1	0	0	27
Simmons, Colt	.290 1	101 3	41 4	4 99	124	16	0	3	33	3	6 14	41	0	49	1	3	18	.364	.3	33	1 (0	0	8	47	1
Speigner, Brent	.200	29	50	2 10	10	0	0	0	4	1	0 1	6	0	18	0	1	0	.200	.29	98 () (0	0	0	23	1
St. Clair, Jason	.243	53 1	85 2	6 45	66	8	2	3	28	5	1 2	12	0	43	8	3	4	.357	.29	95 () 5	14	19	13	0	16
Touchstone, Josh	.226	22	62 1	3 14	17	1	1	0	6	1	0 5	4	0	12	0	1	1	.274	.3	24 () 15	3	5	0	0	3
Young, Delmon	.320 1	131 5	13 9	5 164	275	26	5	25	115	0	6 6	53	6	120	21	6	11	.536	.31	36 () (0 (0	114	0	5
Total-All Batters	.265 1	139 47	15 73	3 1249	1879	225	39	109	656	49 3	6 84	472	23	1091	150	59	82	.399	.3	40					1	84
PITCHERS	W-L	PCT	ERA	G	GS C	e en	0 00	: sv	ΙP	Н	AB	TBF	: R	ER	HR	eп	SF	НВ	BB	IB S	יח ע	IP BI	K OH	1 1H	лu	
								_								_	_				_					_
Allen, Brian	4-2				0	0 (49.2			193			3	0	0	1	5	-		3 (0	0	0
Basilio, Manuel		1.000		10	0	0 (18.2			93			3	0	0	3	15	-		2 (0	0	0
Bulger, Brian	10-8			37	17	0 (123.1	103		517			5	6	1	8	50	2 12		3 (0	0	0
Carpenter, Calvin	1- (0	0 (14.2			79			0	0	0	1	15			6 (0	0	0
*Cramer, Bob	6- 4			35	0	0 (62.1	52		254			4	0	0	4	12	-	-	6 1	-	0	0	0
Dobyns, Jon	0- (5	1	0 (11.2		41	49			3	0	2	0	6	0		0 0		0	0	0
Flanagan, Jeremy	4- 1	1 .800	3.86	18	5	0 () 5	0	44.1	43	175	191	23	19	5	0	0	4	12	0 3	88	2 (0	0	0	0
*Gangi, Aaron	2-9	.182	8.19	31	11	0 () 4	1	85.2	134	367	410	84	78	8	3	6	3	31	0 4	16	7 (0 (0	0	0
*Gonzalez, Jino	9- 5	.643	3 4.56	24	23	0 () (0 (120.1	128	459	539	74	61	11	9	5	13	53	0 8	18	6 (0 (0	0	0
Hammel, Jason	4- 7	7 .364	3.23	18	18	0 () (0 (94.2	94	366	405	54	34	7	5	5	2	27	0 8	88	8 (0 (0	0	0
*Houser, James	3-1	.750	2.20	7	7	0 (0 (0 (32.2	27	113	131	9	8	1	1	1	3	13	0 2	27	0 1	0	0	0	0
*King, Timothy	0-3	.000	23.14	3	2	0 () (0 (7.0	14	35	47	20	18	3	0	0	1	11	0	4	1 (0 (0	0	0
Kranawetter, Josh	6-2	.750	1.79	12	11	1 1	1 0	0 (65.1	54	235	264	21	13	2	3	0	5	21	0 6	9	3 (0 (0	0	0
*Little, Joe	1-3	.250	6.49	10	9	0 () (0 (43.0	54	177	202	36	31	13	2	2	4	17	0 4	14	1 (0 (0	0	0
McCally, Ryan	2-3	.400	5.35	15	2	0 () 2	2 0	38.2	60	168	179	25	23	2	0	1	3	7	0 2	25	0 0	0 (0	0	0
McClung, Seth	0- (.000	0.00	3	3	0 () (0	9.1	5	33	39	0	0	0	2	0	0	4	0 1	0	0 0	0	0	0	0
*Olson, Jordan	0- (.000	6.39	16	0	0 () 7	0	25.1	21	98	121	20	18	3	0	0	4	19	0 1	9	1 (0 (0	0	0
Orvella, Chad	1- (1.000			0	0 () 4	47.1	28		177			4	0	0	1	5			0 0		0	0	0
Pequero, Tony	10-6				23	1 1			133.0			532			9	8	5	4	22	0 8		4 1		0	1	0
*Perez, Antonio	4-3			45	0	0 (74.2			324			1	0	0	1	22	1 5		2 (0	0	0
Ritchie, Todd	1-1			2	2	0 (11.0			45			0	0	0	0	3			2 (0	0	0
Sonnanstine, Andre				8	5	0 (30.2			116			0	1	0	0	7			0 0		0	0	0
Speigner, Brent	0-(2	0	0 (1.2		6	7		1	0	0	0	0	1	0		0 0		0	0	0
Vandermeer, Scott	5- 5			52	0	0 (63.1	51		277			6	0	0	6	29			2 (0	0	0
*Walker. Aaron	0- (1	0	0 (5.0			19		1 0	0	0	0	0	2	0		0 0		0	0	0
Weimer, Andrew	0- (0	0 (9.0			50		-	1	0	0	0	5	-	•	1 (0	0	0
Total-All Pitchers	76-63			139	-		3 137		9.0 1222.1						94	40	28	71	-	5105				0	1	0
IUIAI"AII FILGIIEIS	10.00	.34	3.30	192	103	4 16	19/	აა	1444.	2319	4/0/	J20U	000	J30	34	40	40	11 1	+14	บเป	o I	U S	U	U	1	U

HUDSONVALLEY RENEGADES

League: New York-Penn (short season Class A)

Stadium(Year Opened):Dutchess Stadium (1994)

Address:P.O. Box 661, Fishkill, NY 12524 **Phone:**(845) 838-0094 **Fax:** (845) 838-0014

PrincipalOwner/Chairmanof the Board: Marvin S. Goldklang

General Manager: David Burke

Public RelationsContact: Tyler Tumminia (845) 838-0094, ext. 232

E-mailAddress:tumminia@hotmail.com

Press Box Phone: (845) 838-0094 ext. 244

Website:www.hvrenegades.com


Year-by-Year Results(postseason)2004:39-33, 3rd; **2003:**37-37, 4th; **2002:**26-49, 6th; **2001:**39-37, 4th; **2000:**23-52, 7th; **1999:**42-34, 2nd (5-1) League Champions; **1998:**50-26, 1st (0-2); **1997:**35-40, 4th; **1996:**32-44, 4th



June June June June June July July July July July July July	24-26 27 28-29 30 1-2 4 5 6-8 9-11	

U5 S	cneaui
	1AHONING VALLEY
22-24	BATAVIA
25-27	@ Auburn
28-30	
1-3	ONEONTA
4-6	
7-9	@Vermont
10-12	LOWELL
	NEW JERSEY
16-17	
18	STATEN ISLAND
19	
	WILLIAMSPORT
	19-21\\\\\\\\\\\\\\\\\\\\\\\\\\\\\\\\\\

Aug. Aug. Aug. Aug. Aug. Sept. Sept. Sept. Sept.	24 25 26-28 29-30 31 1-2 3-4 5-6	
Sept. Sept.		ABERDEENPlayoffs Begin



David Howard

Manager

Born:5-10-58 Ht:5'4" Wt: 160
Bats:S Throws:R Position:INF

Birthplace:Northboro, MA Residence:Tampa, FL

Tenure: Enters his 10th season in professional baseball, all as a coach or manager in the minor leagues.

Returns for his fifth straight season as manager of Hudson Valley...Has a career managerial record of 179-186 (.490)...In 1998, he skippered the Princeton Devil Rays (R) to a first-place finish in the Appalachian League...Left after that season to become the coach of Tampa Prep High School in Tampa, Fla...Previously he was a coach for Tampa (A) in the Yankees organization from 1994-97...He was the hitting and third base coach at the University of Florida 1987-94...Earned both his bachelor's and master's degrees from Georgia Southern University in Statesboro, GA, where he also coached for six season (1981-86)...He and his wife, Sherri, have two daughters-Samantha (12/26/89) and Gracie Mae (2/21/02).

		,
Man	aging	Record

1 141165116 1100014									
YEAR	CLUB	LEAGUE	CLASS	RECORD	PCT				
1998	Princeton	Appalachian	R	38-30	.559				
2001	Hudson Valley	New York-Penn	SS-A	39-37	.513				
2002	Hudson Valley	New York-Penn	SS-A	26-49	.347				
2003	Hudson Valley	New York-Penn	SS-A	37-37	.500				
2004	Hudson Valley	New York-Penn	SS-A	39-33	.542				
Totals				179-186	.490				





Dick Bosman Pitching Coach

Born: 2-17-44 Ht: 6'3" Wt: 195
Bats: R Position: RHP

Birthplace:Kenosha, WI Residence:Tarpon Springs, FL

Tenure: This is his 34th year in professional baseball, 18th as a pitching coach. He owns 11 seasons as a Major League pitching coach. He joined the organization January 1, 2001.

Returns to the Rays organization for his fifth year as a pitching coach and second stint with Hudson Valley...He served as the Renegades' pitching coach in 2001 then served the same role with the Rays' Double-A affiliate from 2002-2004...Began his coaching career as Baltimore's roving minor league pitching instructor in 1988, then served as Triple-A Rochester's pitching coach from 1989-91...Spent the next nine seasons as a pitching coach at the Major League level with Baltimore from 1992-94 and the last six with the Texas Rangers (1995-2000)...Is a former major league pitcher with the Washington Senators (1966-71), Texas Rangers (1972-73), Cleveland Indians (1973-75) and the Oakland Athletics (1975-76) compiling an 82-85 record with a 3.67 ERA in 11 season...Captured the American League ERA title in 1969 with a 2.19 ERA and hurled a no-hitter for the Indians on July 19, 1974 vs. Oakland...Is the Senators' all-time leader in victories with 49...Was the starter in the Senators last game at RFK Stadium Sept. 30, 1971...Also the starter in the first game in Rangers history April 15, 1972 vs. California...Pitched in relief in game one of the 1975 ALCS vs. Boston with the A's in his only postseason appearance...Dick and his wife Pamela have four daughters: Michelle (4/22/72), Nadine (9/23/76), Elizabeth (12/31/85) and Amanda (7/20/89).

	W-L	ERA	G	GS	CG	SV	SHO	IP	Н	R	ER	BB	SO	
Major League Totals	82-85	3.67	306	229	29	2	10	1591.0	1594	736	648	412	757	



MattQuatram

Coach

Born: II-14-73 Ht: 6'2" Wt: 210
Bats: R Throws: R
Birthplace East Selkirk, NY
Tenure: This is his 2nd year as a coach with the organization.

Matt returns as the Renegades' coach, a position he filled midway

through last season after the departure of Jorge Robles...An eighth round pick by the Rays in the 1996 June Draft, he is the first Rays minor league player to join the organization's coaching staff...Matt played seven minor league seasons and hit .286 with 200 RBI in 414 games before taking on the role of catching instructor in the Tampa Bay organization in 2003...He became the first Rays player to hit for the cycle on July 6, 1997 vs. Hickory...He graduated from Old Dominion University with a history degree...He was named the 1996 ODU Male Athlete of the Year and Male Scholar Athlete of the Year and is one of only two players in school history to compile a career batting average above .400 (.413).



Joel Smith

Trainer

Joel enters his second season with Hudson Valley after replacing Nate Shaw last season following Shaw's promotion to Rays Minor league Strength and Conditioning Coordinator...Joel interned with the Rays in minor league Spring Training in 2003 then interned with the Tampa Yankees for their Florida State League season...He graduated from the University of South Florida in 2003 with a degree in athletic

training...While at USF, he worked with the football, basketball, baseball and men's soccer teams...He resides in St. Petersburg.

HudsonValley Renegades(39-33)-2004 Final Statistics

																						G	ΑN	IES	ВΥ	PO	SIT	ION
BATTERS	AVG	G	AB	R		H 1	ГВ	2B	3B	HR R	BI	SH	SF H	IP BB	IB	S0	SB	CS	DP	SLG	OBP	1B	2B	3B	SS	0F	C	E
Asanovich, Robert	.292	58	219	32	64	93	16	2	3	33	1	1	5	19	0	31	9	1	2	.425	.361	0	38	0	23	0	0 2	20
Baty, Ryan	.276	23	87	7	24	32	2	0	2	15	0	0	0	6	1	18	1	0	2	.368	.323	20	0	0	0	0	0	0
Bolen, J.B.	.143	2	7	2	1	1	0	0	0	0	0	0	0	1	0	1	0	0	0	.143	.250	0	0	0	0	2	0	0
Bouman, John	.111	5	18	3	2	2	0	0	0	1	0	0	0	1	0	4	0	0	0	.111	.158	0	0	0	5	0	0	3
*Breen, Patrick	.222	56	180	19	40	66	7	2	5	20	0	0	2	14	0	48	3	1	2	.367	.286	0	0	0	0	38	0	5
Cooper, Chad	.272	45	151	25	41	51	6	2	0	19	1	2	6	8	0	15	4	1	1	.338	.329	0	33	0	0	0	1	6
Cottrell, Patrick	.274	67	248	37	68	105	19	3	4	36	0	4	3	13	0	43	7	0	3	.423	.313	0	6	56	0	0	0	9
*Cumberland, Shaun	.329	50	164	25	54	72	7	4	1	11	0	0	1	11	2	23	9	1	2	.439	.375	0	0	0	0	49	0	6
Frias, Fernando	.214	38	103	12	22	41	2	4	3	14	2	1	0	3	0	31	1	0	0	.398	.234	0	0	0	0	34	0	2
*Jaso, John	.302	57	199	34	60	87	17	2	2	35	0	1	3	22	2	32	1	0	0	.437	.378	14	0	0	1	0	25	5
*Leandro, Francisco	.266	40	143	20	38	51	8	1	1	18	1	2	4	18	0	26	3	2	1	.357	.359	0	0	0	0	39	0	1
Nowak, Christopher	.279	62	219	26	61	88	18	3	1	32	1	2	8	16	1	35	1	2	1	.402	.347	41	0	18	0	0	0	7
Paredes, Salvador	.192	49	156	20	30	39	6	0	1	17	2	3	0	4	0	50	3	1	0	.250	.209	0	0	0	50	0	0 .	10
Perez, Fernando	.232	69	267	46	62	86	8	5	2	20	1	3	3	30	0	70	24	4	0	.322	.314	0	0	0	0	69	0	4
Ritchie, Jake	.125	3	8	1	1	1	0	0	0	1	0	0	1	1	0	5	0	0	0	.125	.300	0	0	0	0	3	0	1
Spring, Matthew	.220	50	168	20	37	69	4	2	8	23	0	3	3	17	0	62	0	1	0	.411	.298	0	0	0	0	0	35	3
Woodruff, Bud	.129	21	70	3	9	13	4	0	0	5	0	1	0	5	0	31	0	0	0	.186	.184	0	0	0	0	0	16	4
Total-All Batters	.255	72	2407	332	614	897	124	30	33	300	9	23	39	189	6	525	66	14	14	.373	.317							94

PITCHERS V	V-L PCT I	ERA	G	GS	CG S	SHO	GF	SV	IP	Н	AB	TBF	R	ER	HR	SH	SF	НВ	ВВ	IB	SO	WP	BK	ОН	1H	2H	ЗН
*Barratt, Jon	2-3 .400	2.74	10	10	1	0	0	0	42.2	38	163	179	21	13	2	3	1	1	11	0	50	4	1	0	0	0	0
Barriger, Marcus	2-2 .500	4.54	14	0	0	0	1	1	35.2	43	149	164	24	18	6	0	1	6	8	0	26	2	2	0	0	0	0
*Bigda, Drew	0-0 .000	0.00	2	0	0	0	2	0	2.0	1	7	7	0	0	0	0	0	0	0	0	2	0	0	0	0	0	0
Bitter, Ryan	3-1 .750	0.95	21	0	0	0	17	4	28.1	17	102	106	6	3	1	0	0	1	3	0	37	2	0	0	0	0	0
*Cobb, Matt	4-6 .400	3.45	13	10	0	0	2	0	60.0	59	224	250	29	23	3	2	4	5	15	0	58	4	0	0	0	0	0
De La Cruz, Jose	2-01.000	1.10	17	0	0	0	11	7	41.0	28	151	163	8	5	0	0	0	1	11	0	42	6	1	0	0	0	0
Delacruz, Eduardo	3-6 .333	3.91	15	14	0	0	1	1	69.0	54	246	292	34	30	6	4	3	8	31	0	65	8	1	0	0	0	0
Dobyns, Jon	0-0 .000	9.00	1	0	0	0	0	0	1.0	1	4	5	1	1	0	0	0	0	1	0	2	0	0	0	0	0	0
*King, Timothy	5-3 .625	4.08	11	11	0	0	0	0	57.1	50	207	237	31	26	4	4	2	6	18	0	43	12	0	0	0	0	0
*Lavergne, Jarrad	3-3 .500	1.64	12	8	1	1	3	0	60.1	47	218	233	19	11	0	4	3	0	8	0	46	4	0	0	0	0	1
*Mann, Brandon	5-5 .500	3.38	14	14	0	0	0	0	72.0	67	269	300	33	27	3	2	4	7	18	0	68	5	0	0	0	0	0
*Price, John	0-0 .000	4.86	12	0	0	0	5	1	16.2	20	70	81	11	9	0	0	0	3	8	1	8	2	0	0	0	0	0
Smith, Josh	0-0 .000	4.50	3	0	0	0	1	0	4.0	2	14	20	2	2	0	0	0	0	6	1	2	0	0	0	0	0	0
Sonnanstine, Andrew	3-1 .750	1.00	9	2	0	0	1	1	27.0	18	102	105	4	3	0	0	0	0	3	0	24	0	0	0	0	0	0
Volquez, Bolivar	2-01.000	3.21	12	0	0	0	6	0	14.0	18	60	69	8	5	1	0	0	0	9	1	7	5	0	0	0	0	0
Wagner, Nicholas	1-01.000	3.34	18	0	0	0	6	2	35.0	34	138	151	15	13	1	0	0	3	10	0	24	6	0	0	0	0	0
*Walker, Aaron	4-2 .667	2.70	14	3	0	0	4	2	30.0	21	111	123	12	9	0	1	0	2	9	0	36	2	0	0	0	0	0
Weimer, Andrew	0-1 .000	3.42	17	0	0	0	10	0	23.2	26	97	111	14	9	0	0	0	4	10	0	14	4	0	0	0	0	0
Total-All Pitchers	39-33 .542	3.01	72	72	2	5	70	19	619.2	544	2332	2596	272	207	27	20	18	47	179	3	554	66	5	0	0	0	1

ORGANIZATION CYCLES

Matt Quatraro-July 6, 1997 with Charleston Jose Guillen-April 22, 2000 with Durham Matt Diaz-June 14, 2000 with St. Petersburg Luis De Paula-July 21, 2000 with Hudson Valley Gabriel Martinez-July 26, 2002 with Princeton



PRINCETON DEVIL RAYS

League: Appalachian (Rookie)

Stadium(Year Opened):Hunnicutt Field (2000)

Address: PO Box 5646, Old Bluefield-Princeton Road, Princeton, WV 24740

President:Dewey Russell General Manager: Jim Holland

Public RelationsContact:jim Holland E-mailAddress:raysball@sunlitsurf.com Press Box Phone:(304) 487-2000

Website:www.princetondevilrays.com


Year-by-Year Results(postseason)2004:23-44, 5th; 2003:23-41, 5th; 2002:19-49, 5th; 2001:28-39, 5th; 2000:34-34, 2nd; 1999:25-45, 4th; 1998:38-30, 1st (0-2); 1997:39-30, 2nd

2005 Schedule

June	21-23	BURLINGTON
June	24-26	@ Pulaski
June	27-29	@ Danville
June	30	BLUEFIELD
July		BLUEFIELD
July	4	Bluefield
July	5-7	
July	8-10	
Ĵuly	12-14	BURLINGTON

July	15-17	@ Johnson City
July	18-20	JOHŃSON CITÝ
July	21-23	ELIZABETHTON
July	24-26	@ Bluefield
July	27-29	PULASKI
July	30-31	@ Greeneville
Aug.	I	
Aug.	3-5	DANVILLE
Aug.	6-8	GREENEVILLE
-		

ield
RT
/ille
stol
SKI
OL
ton
gin



Jamie Nelson

Manager

Born:9-5-59 Ht: 6'0" Wt: 215
Bats:R Throws:R Position:C

Birthplace:Clinton, OK Residence:Treasure Island, FL

Tenure: Begins his 23rd season in professional baseball, 11th as a manager or coach. He joined the organization on January 1, 2000.

Returns for his third season as manager with Princeton, sixth in the Rays organization...Returned to managing in 2003, first time in the Rays organization (27-41)...Spent 2001-2002 as a coach with the Class-A Charleston Riverdogs after coaching at Princeton in 2000...Managed in the Independent Leagues from 1994-98...Had a 12-year playing career in the minor leagues with seven clubs: New York Mets (1978-80), Seattle (81-83), Milwaukee (84-85), Kansas City (87), New York Yankees (88), California (89) and Minnesota (90)...Appeared in 40 games in the major leagues with the Mariners in 1983...Hosted a sports talk radio show in Mobile, Ala. in 1994-95 and co-hosted another show in Tri-City, Wash. in 1997-98...Jamie and his wife. Lee Ann. live in Treasure Island. Fla.

	AVG	G	AB	R	н	2B	3B	HR	RBI	BB	SO	SB	CS
Major League Totals	.219	40	96	9	21	3	0	- 1	5	13	12	4	2

		Managii	ng Recon	d	
YEAR	CLUB	LEAGUE	CLASS	RECORD	PCT
2003	Princeton	Appalachian	R	23-41	.359
2004	Princeton	Appalachian	R	23-44	.343
TOTALS		••		46-85	.346

RafaelMontal Pitching Coach

Bats:R Throws:R Position:RHP

BirthplaceSan Juan, PR Residence:Carolina, PR

Tenure: Begins his 26th year in professional baseball. He joined the organization February 1, 2000.

Enters his sixth season as a coach in professional baseball, all with the Rays organization...He returns to Princeton as pitching coach, a role he filled from 2000-01...He spent the last 3 seasons as pitching coach at Single-A Hudson Valley...Last season Montalvo's staff worked to an ERA of 3.01, the second-lowest mark in the minor leagues behind the GCL-Yankees (2.89)...Began his playing career with the Dodgers organization (1980-85, 95) before being traded to the Houston Astros (1986-88) where he made his only major league appearance in 1986...Also spent two seasons with the California Angels Triple-A club in 1990-91 and pitched for Atlantic City of the Independent Atlantic League, Taiwan and in Mexico...Played winter ball in Puerto Rico for 20 years...Rafael and his wife, Yasmin, reside in Tampa and have four children: Joel, Eric, Stefanie and Edgardo.



Manny Castillo

Coach

Born:4-1-57 Ht: 5'9" Wt: 195 Bats:S Throws: R Position: INF

Birthplace:Santo Domingo, DR **Residence**Santo Domingo, DR **Tenure:** Begins his 30th year in professional baseball including the last 14 seasons as a coach or manager. Joined the organization in November 1997.

Enters his third season as a coach with Princeton...In 2002, he was a coach with AA Orlando, his first coaching position in the United States since 1983...He spent four seasons as the manager for the Rays Dominican Summer League affiliate (1998-2001)...Managed or coached the minor league affiliate of the Hiroshima Karp in the Dominican Republic in San Pedro de Macoris (1989-96)...Had a 16-year professional playing career as an infielder with the Mets (1973-75), Cardinals (1976-79), Royals (1980-81) and the Mariners (1982-83)...The last three seasons were his only years in the Majors...He and his wife, Ingrid, reside in Santo Domingo with their six children: Marlene, Manuel Antonio, Esteban Antonio, Manuel "Tito", Daruin Alberto and Luis Alberto.

	AVG	G	AB	R	Н	2B	3B	HR	RBI	BB	SO	SB	CS
Major League Totals	.242	236	719	63	174	35	4	3	73	29	55	3	9



Kris Russell

Trainer

Kris joins the Princeton staff for his first assignment in the Rays organization...He spent all of last season as an intern at the Raymond A. Naimoli Complex... A St. Petersburg native, Kris graduated from the University of South Florida with a degree in athletic training in 1994....While at USF, he worked with the football, basketball, baseball and men's soccer teams...He resides in Tarpon Springs, Fla.

PrincetonDevil Rays (23-44) - 2004 Final Statistics

																						G	iΑM	ES	ВΥ	РО	SIT	ION
BATTERS	AVG	G	AB	R	Н	TB	2B	3B	HR	RBI	SH	SF	HP	BB	IB	SO	SB	CS	DP	SLG	OBP	1B	2B	3B	SS	0F	C	E
Bouman, John	.274	35	117	12	32	40	4	2	0	12	0	0	1	9	0	32	3	2	3	.342	.331	1	2	21	12	0	0	14
*Brignac, Reid	.361	25	97	16	35	46	4	2	1	25	0	2	1	9	0	10	2	1	2	.474	.413	0	0	0	24	0	0	10
*Crooks, Alejandro	.151	34	93	12	14	22	5	0	1	8	1	0	0	14	1	24	0	0	2	.237	.262	30	0	0	0	0	0	6
Cunningham, Chris	.259	55	174	31	45	69	8	2	4	36	0	5	9	23	1	45	1	5	7	.397	.365	0	0	0	0	47	0	6
Delarosa, Jairo	.295	46	146	26	43	67	4	4	4	22	2	1	7	5	0	43	3	3	2	.459	.346	0	0	13	30	0	0	22
*Hall, James	.193	41	119	21	23	37	3	1	3	16	0	1	5	15	0	47	1	2	1	.311	.307	5	0	0	0	17	0	2
*Irvin, Blair	.208	39	101	15	21	22	1	0	0	5	4	0	0	7	0	24	14	3	0	.218	.259	0	0	0	0	29	0	3
Lagreid, Thomas	.226	26	84	14	19	32	4	0	3	16	1	1	2	12	0	18	1	1	3	.381	.333	0	0	0	0	0	25	4
Lopez, Christian	.281	29	96	18	27	42	6	0	3	13	0	1	2	6	0	24	3	1	2	.438	.333	1	0	0	0	0	28	8
Lopez, Romelio	.250	6	4	1	1	1	0	0	0	0	0	0	0	0	0	1	0	0	0	.250	.250	0	0	0	0	0	1	1
Markel, Jr., Craig	.245	37	106	12	26	31	2	0	1	12	0	1	1	16	0	14	0	0	2	.292	.347	3	0	1	0	0	16	4
*Ramos, Carlos	.373	22	83	18	31	48	2	3	3	14	0	1	2	4	0	6	5	2	2	.578	.411	0	0	0	0	22	0	1
Ritchie, Jake	.287	47	167	31	48	79	13	0	6	28	0	0	4	21	0	50	4	1	3	.473	.380	0	0	21	0	19	0	17
Roberson, Craig	.077	6	13	1	1	1	0	0	0	0	0	0	0	0	0	8	0	0	0	.077	.077	0	0	0	0	4	0	0
Rousseve, Brandon	.208	50	183	26	38	49	5	3	0	12	1	0	8	18	1	57	13	3	2	.268	.306	0	42	0	8	0	0	13
Royster, Ryan	.273	52	176	25	48	77	10	2	5	26	2	2	2	5	0	47	3	3	1	.438	.297	0	0	0	0	48	0	4
Schultz, Blake	.291	42	141	20	41	52	3	1	2	14	1	1	1	16	1	27	5	0	5	.369	.365	0	0	0	0	31	0	2
Shelley, Shane	.158	6	19	3	3	3	0	0	0	1	0	0	2	0	0	10	1	1	0	.158	.238	0	0	0	0	6	0	1
Touchstone, Josh	.283	43	173	21	49	66	8	0	3	20	0	3	2	11	0	32	9	4	3	.382	.328	0	27	15	0	0	0	9
Wiens, Logan	.174	42	144	13	25	34	6	0	1	13	3	2	0	7	0	44	1	0	5	.236	.209	40	0	0	0	0	0	8
Total-All Batters	.255	67	2236	336	570	818	88	20	40	293	15	21	49	198	4	563	69	32	45	.366	.326						1	46

PITCHERS	W-L	PCT	ERA	G	GS	CG	SHC	GF	SV	IP	Н	AB	TBF	R	ER	HR	SH	SF	НВ	BB	IB	SO	WP	BK	ОН	1H	2H	
*Bigda, Drew	1-1	.500	3.43	18	0	0	0	7	0	21.0	18	80	99	10	8	1	0	1	3	15	0	21	1	1	0	0	0	0
*Brehm, Derek	1-0	1.000	11.81	6	0	0	0	1	0	5.1	8	24	35	9	7	0	0	0	1	10	0	4	3	0	0	0	0	0
*Brock, Kenneth	0-4	.000	10.13	14	2	0	0	1	0	24.0	46	116	133	32	27	3	2	0	1	14	2	19	2	0	0	0	0	0
Carpenter, Calvin	1-0	1.000	1.98	5	1	0	0	0	0	13.2	8	46	57	4	3	0	1	0	1	9	0	20	3	0	0	0	0	0
Cayton, Jason	0-0	.000	81.00	1	0	0	0	0	0	0.1	3	4	5	4	3	0	0	0	0	1	0	0	0	0	0	0	0	0
Davis, Wade	3-5	.375	6.09	13	13	0	0	0	0	57.2	71	236	264	46	39	8	1	6	2	19	0	38	3	0	0	0	0	0
Dobyns, Jon	2-3	.400	2.78	11	0	0	0	1	0	22.2	25	93	104	11	7	1	0	0	1	10	1	20	6	0	0	0	0	0
Evers, William	2-2	.500	7.53	21	0	0	0	6	0	34.2	44	148	180	37	29	4	0	0	1	31	0	24	10	1	0	0	0	0
Geddes, Michael	0-1	.000	4.15	9	0	0	0	4	0	13.0	8	46	58	6	6	1	0	0	3	9	0	14	1	0	0	0	0	0
Gil, Roberto	0-1	.000	9.45	10	0	0	0	3	0	13.1	17	57	65	16	14	2	0	0	0	8	0	17	2	0	0	0	0	0
Gor, Nicholas	1-2	.333	4.09	20	1	0	0	16	6	22.0	24	89	99	18	10	2	0	0	0	10	1	21	3	0	0	0	0	0
Kelly, Chris	1-1	.500	7.56	4	0	0	0	2	0	8.1	13	38	42	7	7	0	0	0	1	3	0	7	4	1	0	0	0	0
Larson, Matt	1-2	.333	4.12	6	3	0	0	2	1	19.2	22	81	96	12	9	3	2	3	1	9	1	22	5	0	0	0	0	0
*Lavergne, Jarrad	0-1	.000	13.50	1	0	0	0	0	0	1.1	4	8	9	5	2	1	0	0	0	1	0	2	0	0	0	0	0	0
Limas, Alejandro	0-9	.000	6.83	13	12	0	0	0	0	54.0	63	209	254	54	41	6	3	2	5	35	0	53	12	3	0	0	0	0
Lopez, Romelio	1-1	.500	2.96	5	5	0	0	0	0	24.1	27	98	116	11	8	2	1	0	4	13	0	29	3	0	0	0	0	0
Markel, Jr., Craig	0-0	.000	9.00	1	0	0	0	0	0	1.0	0	3	4	2	1	0	0	0	0	1	0	3	0	0	0	0	0	0
*McGee, Jacob	4-1	.800	3.97	12	12	0	0	0	0	56.2	49	201	233	30	25	5	3	4	0	25	1	53	5	0	0	0	0	0
Muro, Joseph	1-3	.250	10.25	10	6	0	0	0	0	26.1	36	103	147	34	30	5	2	2	6	34	0	21	12	1	0	0	0	0
Redfern, Chad	1-3	.250	7.86	10	8	0	0	1	0	34.1	46	142	167	36	30	8	2	5	0	18	0	23	7	1	0	0	0	0
Roberson, Craig	0-0	.000	9.00	1	0	0	0	1	0	1.0	1	4	4	1	1	1	0	0	0	0	0	0	0	0	0	0	0	0
Rodriguez, Claudio	0-0	.000	4.62	15	3	0	0	3	0	39.0	48	162	191	33	20	4	1	1	2	25	0	30	6	3	0	0	0	0
Rodriguez, Joan	0-1	.000	5.79	5	0	0	0	3	0	9.1	10	34	43	8	6	2	0	1	2	6	0	7	2	0	0	0	0	0
Salas, Juan	1-0	1.000	4.82	8	0	0	0	3	0	9.1	10	38	44	7	5	2	0	0	0	6	1	6	0	1	0	0	0	0
Smith, Cole	1-1	.500	2.96	11	1	0	0	0	0	27.1	17	96	118	14	9	1	2	2	1	16	0	30	2	0	0	0	0	0
Sues, Jarret	1-2	.333	5.94	23	0	0	0	13	2	33.1	47	143	163	27	22	4	0	1	1	18	0	31	1	0	0	0	0	0
Total-All Pitchers	23-44	.343	5.80	67	67	0	0	67	9	573.0	665	2299	2730	474	369	66	20	28	36	346	7	515	93	12	0	0	0	0

2004Tampa Bay Devil Rays Minor League Summary

YOUNG'STOWN: In his first professional season, Delmon Young, the 2003 number one overall draft pick, belted 25 home runs, the most ever for a Rays first-year minor leaguer. His I 16 RBI led the South Atlantic League as well as the Rays organization and set a new Charleston single-season record. It is the second-highest RBI total ever for a Tampa Bay minor leaguer behind Steve Cox's I27 in 1999. He was one of just six members of the 20/20 club this season and the only player in the minors to post 25 home runs and steal 20 or more bases. Young was named the Topps SAL August Player of the Month as well as the South Atlantic League's Most Outstanding Major League Prospect, marking the second straight year a Rays farmhand has received the honor (B.J. Upton).

CHARLESTON CHEWS: Charleston's return to the playoffs for the first time since 1988 was anchored offensively by Wes Bankston, Jason Pridie and Delmon Young.

Bankston and Young became the first teammates in the SAL to each record 100 RBI in a season since Ronald Wright (104) and Andruw Jones (101) did it for Macon in 1995. Pridie finished the regular season with 103 runs scored, just the second time the century mark has been reached in Charleston's history and the most since Marvel Wynne had 106 in 1980 for the Charleston Rainbows.

In addition, infielder Elliot Johnson landed in the record books when he homered in his first three at-bats coming in the first, second and third innings on May 28 in a game that saw the RiverDogs belt an SAL-record eight home runs. He had also gone deep in his final at-bat the previous night making it four straight at-bats with a home run in four consecutive innings. Though it is unknown if this has ever happened in minor league baseball, this feat has never been accomplished in the Major Leagues and according to the Elias Sports Bureau, Carl Reynolds of the Chicago White Sox in 1930 is the only Major League player to hit a home run in each of the first three innings of a game.

MR.K: Righthander Chad Orvella led all minor league relievers in 2004 striking out 116 batters over 73.2 innings. Orvella appeared in 45 games making stops in Charleston (A), Bakersfield (A), Montgomery (AA) and Durham (AAA). The reliever converted 12 of 13 save opportunities while holding opponents to a .159 average and issuing just 10 walks all season. His 14.17 strikeouts/9 IP ratio was the 6th highest in all of minor league baseball.

CLOSING THE DOOR: Reliever Josh Parker saved 19 games with Montgomery in 2004 before joining Durham to close out the year. In four professional seasons in the minors with the Devil Rays, Parker has compiled 68 saves. Only Bart Miadich (ANA, TEX & SD) has saved more games (71) than Parker over the stretch.

OLYMPIANS:Two Rays farmhands were selected to represent their respective homelands at the 2004 Summer Olympics in Athens, Greece. Catcher Pete Laforest played for his native Canada while catcher Chairon Isenia took the field for the Netherlands. Isenia batted .353 (6-for-17), ninth best among Olympic competitors, while Laforest belted a pair of home runs and drove in seven runs in eight games as Canada fell just shy of the Bronze medal.

2004 DEVI	L RAYS ALL-STARS (BY LEAGUE)
Durham	Charleston	HudsonValley
Jorge Cantu	Colt Simmons	John Jaso
Matt Diaz	Delmon Young	



2004 Minor League Highlights

Club	League	Class	Record	Pos
Durham Bulls	International	AAA	77-67	Second (Wild Card)
Montgomery Biscuits	Southern	AA	57-83	Èifth
Bakersfield Blaze	California	Α	57-76	Fourth
Charleston RiverDogs	South Atlanti	c A	76-63	Second (Wild Card)
Hudson Valley Renegades	New York-Pe	nn SS-A	39-33	Third ´
Princeton Devil Rays	Appalachian	R	23-44	Fifth
Totals			329-366(.473)	
Postseason	Record			
Durham Bulls	2-3 Int	ernational League Semi-Finals	Bulls lost to Buffalo 2-3	
Charleston RiverDogs				rDogs lost to Capital City 0-2

2004 Rays Minor League Player and Pitcherof the Year Player of the Year: Delmon Young (Charleston) Pitcherof the Year: Chad Orvella (Charleston/Bakersfield/Montgomery/Durham)

2004 Rays Minor League Players and Pitchersof the Month Player of the Month

	i layer or enter remain	5 64.65
April	Midre Cummings-OF (Durham)	351 (27-77), 9-2B, 2-3B, 4-HR, 19-RBI, 18-R
•	Chris Seddon-LHP (Bakersfield)	3-0, 0.64 ERA, 4-G/GS, 22.0-IP, 14-H, 2-R/ER, 3-BB, 22-SO, .179 opp. avg.
May	Wes Bankston-INF (Charleston)	299 (29-97), 10-2B, 6-HR, 30-RBI, 21-R
	Chad Orvella-RHP (Charleston)	0-0, I save, 0.60 ERA, 8-G, 15.0-IP, 12-H, 1-R/ER2-BB, 22-SO
June	Matt Diaz-OF (Durham)	375 (39-104), 11-2B, 1-3B, 7-HR, 30-RBI
	Jino Gonzalez-LHP (Charleston)	2-0, 2.79 ERA, 5-GS, 29.0-IP, 20-H, 11-R, 9-ER, 12-BB, 25-SO
July	Midre Cummings-OF (Durham)	312 (29-93), 4-2B, 10-HR, 30-RBI, 25-BB, 25-R
	Wade Davis-RHP (Princeton)	3-1, 3.03 ERA, 6-G, 35.2-IP, 34-H, 13-R, 12-ER, 3-BB, 26-SO
August	Delmon Young-OF (Charleston)	437 (45-103), 7-2B, 1-3B, 9-HR, 27-RBI, 20-BB, 31-R, .524 OBP
	Jason Hammel-RHP (Bakersfield)	3-1, 1.80 ERA, 5-GS, 35.0-IP, 20-H, 9-R, 7-ER, 13-BB, 37-SO, .171 opp. avg.

2004 ORGANIZATIONAL LEADERS

20	UTU	RUANIZA IUNA		ADEI13	
Average (Min 3 I 3 PA)		Hits		RBI	
Matt Diaz (DUR)	.332	Matt Diaz (DUR)	167	Delmon Young (CSC)	16
Joey Gathright (DUR)	.331	Delmon Young (CSC)	164	Wes Bankston (CSC)	01
Gabriel Martinez (BÁK)	.323	Luis Mateo (BAK)	143	Matt Diaz (DUR)	93
Delmon Young (CSC)	.320	Jason Pridie (CSC)	142	Midre Cummings (DUR)	89
Home Runs		Doubles		StolenBases	
Midre Cummings (DUR)	27	Matt Diaz (DUR)	47	Joey Gathright (DUR)	43
Jonny Gomes (DUR)	26	Gabriel Martinez (BAK)	39	Elliot Johnson (CSC)	43
Delmon Young (CSC)	25	Jorge Cantu (DUR)	33	Luis DePaula (BAK)	30
Wes Bankston (CSC)	23	Wes Banskton (CSC)	30	Elijah Dukes (ČSC/BAK)	30
Wins		Strileouts		Saves	
Wins Chris Seddon (BAK/MTG)	14*	Strileouts Jason Hammel (CSC/BAK)	154	Saves Scott Vandermeer (CSC)	22
	14* 10		154 143		22 19
Chris Seddon (BAK/MTG)		Jason Hammel (CSC/BAK)		Scott Vandermeer (CSC)	19
Chris Seddon (BAK/MTG) Tony Peguero (CSC)	10	Jason Hammel (CSC/BAK) Chris Seddon (BAK/MTG)	143	Scott Vandermeer (CSC) Josh Parker (MTG/DUR)	19
Chris Seddon (BAK/MTG) Tony Peguero (CSC) Mike Prochaska (BAK/MTG) Brian Bulger (CSC)	10 10	Jason Hammel (CSC/BAK) Chris Seddon (BAK/MTG) Mike Prochaska (BAK/MTG) Brian Bulger (CSC)	143 124	Scott Vandermeer (CSC) Josh Parker (MTG/DUR) Chad Orvella (CSC/BAK/MTG/DUR)	19 12
Chris Seddon (BAK/MTG) Tony Peguero (CSC) Mike Prochaska (BAK/MTG) Brian Bulger (CSC) ERA (Min 94.0-IP)	10 10	Jason Hammel (CSC/BAK) Chris Seddon (BAK/MTG) Mike Prochaska (BAK/MTG) Brian Bulger (CSC)	143 124	Scott Vandermeer (CSC) Josh Parker (MTG/DUR) Chad Orvella (CSC/BAK/MTG/DUR) Al Reyes (DUR) Games	19 12
Chris Seddon (BAK/MTG) Tony Peguero (CSC) Mike Prochaska (BAK/MTG) Brian Bulger (CSC) ERA (Min 94.0-IP) Jason Hammel (CSC/BAK)	10 10 10	Jason Hammel (CSC/BAK) Chris Seddon (BAK/MTG) Mike Prochaska (BAK/MTG) Brian Bulger (CSC) InningsPitched Jason Hammel (CSC/BAK)	143 124 120	Scott Vandermeer (CSC) Josh Parker (MTG/DUR) Chad Orvella (CSC/BAK/MTG/DUR) AI Reyes (DUR) Games Joe Yarbrough (BAK)	19 12 10
Chris Seddon (BAK/MTG) Tony Peguero (CSC) Mike Prochaska (BAK/MTG) Brian Bulger (CSC) ERA (Min 94.0-IP) Jason Hammel (CSC/BAK) Tony Peguero (CSC)	10 10 10 2.64 3.32	Jason Hammel (CSC/BAK) Chris Seddon (BAK/MTG) Mike Prochaska (BAK/MTG) Brian Bulger (CSC) InningsPitched Jason Hammel (CSC/BAK) Chris Seddon (BAK/MTG)	143 124 120 167.0 160.1	Scott Vandermeer (CSC) Josh Parker (MTG/DUR) Chad Orvella (CSC/BAK/MTG/DUR) Al Reyes (DUR) Games Joe Yarbrough (BAK) Josh Parker (MTG/DUR)	19 12 10 60 54
Chris Seddon (BAK/MTG) Tony Peguero (CSC) Mike Prochaska (BAK/MTG) Brian Bulger (CSC) ERA (Min 94.0-IP) Jason Hammel (CSC/BAK)	10 10 10	Jason Hammel (CSC/BAK) Chris Seddon (BAK/MTG) Mike Prochaska (BAK/MTG) Brian Bulger (CSC) InningsPitched Jason Hammel (CSC/BAK) Chris Seddon (BAK/MTG) Mike Prochaska (BAK/MTG)	143 124 120 167.0 160.1	Scott Vandermeer (CSC) Josh Parker (MTG/DUR) Chad Orvella (CSC/BAK/MTG/DUR) AI Reyes (DUR) Games Joe Yarbrough (BAK)	19 12 10

* Ties organization record



2003 Review

Club	League	Class	Record	Pos
Durham Bulls	International	AAA	73-67	lst
Orlando Rays	Southern	AA	65-72	3rd
Bakersfield Blaze	California	Α	70-70	4th
Charleston RiverDogs	South Atlantic	Α	77-62	3rd
Hudson Valley Renegades	New York-Penn	Short-A	37-37	4th
Princeton Rays	Appalachian	R	23-41	5th

 Totals
 345-349(.497)

 Postseason
 Record

 *Durham Bulls
 6-1

2002 Review

Club	League	Class	Record	Pos
Durham Bulls	International	AAA	80-64	lst
Orlando Rays	Southern	AA	58-79	5th
Bakersfield Blaze	California	Α	69-72	3rd
Charleston RiverDogs	South Atlantic	Α	60-76	6th
Hudson Valley Renegades	New York-Penn	Short-A	26-49	6th
Princeton Rays	Appalachian	R	19-49	5th

 Totals
 312-389(.445)

 Postseason
 Record

 * Durham Bulls
 6-0

200 I Review

Club	League	Class	Record	Pos
Durham Bulls	International	AAA	74-70	2nd
Orlando Rays	Southern	AA	59-81	5th
Bakersfield Blaze	California	Α	71-69	3rd
Charleston RiverDogs	South Atlantic	Α	64-76	5th
Hudson Valley Renegades	New York-Penn	Short-A	39-37	4th
Princeton Devil Rays	Appalachian	R	28-39	5th

 Totals
 336-372(.473)

 Postseason
 Record

 Bakersfield Blaze
 3-3

2000 Review

Club	League	Class	Record	Pos
Durham Bulls	International	AAA	81-62	lst
Orlando Rays	Southern	AA	65-71	4th
St.Petersburg Devil Rays	Florida State	Α	58-80	4th
Charleston RiverDogs	South Atlantic	Α	73-66	3rd
Hudson Valley Renegades	New York-Penn	Short-A	23-52	7th
Princeton Devil Rays	Appalachian	R	34-34	2nd

Totals	334-365(.478)
Postseason	Record
Durham Bulls	2-3

*League Champions



1999 Review

Club	League	Class	Record	Pos
Durham Bulls	International	AAA	80-64	lst
Orlando Rays	Southern	AA	70-68	2nd/1st
St. Petersburg Devil Rays	Florida State	Α	74-63	3rd/4th
Charleston RiverDogs	South Atlantic	Α	65-77	5th/5th
Hudson Valley Renegades	New York-Penn	Short-A	42-34	2nd
Princeton Devil Rays	Appalachian	R	25-45	4th
Totals			356-35 I(.504)	
Postseason			Record	
Durham Bulls			4-3	
* Orlando Rays			6-2	
* Hudson Valley Renegades			5-1	

1998 Review

Club	League	Class	Record	Pos
Durham Bulls	International	AAA	80-64	lst
St. Petersburg Devil Rays	Florida State	Α	64-75	T-8th
Charleston RiverDogs	South Atlantic	Α	67-74	5th
Hudson Valley Renegades	New York-Penn	Short-A	50-26	lst
Princeton Devil Rays	Appalachian	R	38-30	lst
GCL Devil Rays	Gulf Coast	R	36-24	lst

Totals 335-293(.533)

Postseason	Record
Durham Bulls	5-3
Hudson Valley Renegades	0-2
Princeton Devil Rays	0-2
GCL Devil Rays	1-2

1997 Review

Club	League	Class	Record	Pos
St. Petersburg Devil Rays	Florida State	Α	81-56	2nd
Charleston RiverDogs	South Atlantic	Α	60-82	6th
Hudson Valley Renegades	New York-Penn	Short-A	35-40	4 th
Princeton Devil Rays	Appalachian	R	39-30	2nd
GCL Devil Rays	Gulf Coast	R	25-35	3rd

Totals 240-243(.497)

Postseason	Recor
* St. Petersburg Devil Rays	5-2

1996 Review

Club	League	Class	Record	Pos
Hudson Valley Renegades	New York-Penn	Short-A	32-44	4th
Butte Copper Kings	Pioneer	R	37-35	lst
GCL Devil Rays	Gulf Coast League	R	24-35	4th

Totals 93-114(.449)

Postseason	Record
Butte Copper Kings	1-2

*League Champions



MinorLeague Bios

BRIANALLEN

RHP

Born:9/15/79 HT: 6'3" WT: 175 B/T R/R

Birthplace:Thomasville, GA ResidenceCairo GA

Acquired: Signed as a free agent on June 12, 2002 Signing Scout: Jonathan Bonifay

2004-Did not allow an earned run in the month of July (2-0, 9-G, 17.0-IP, 3-R)...Combined in July and August to allow just I earned run in I3 appearances (24.1 IP) for a 0.36 ERA...Struck out 21 while walking just 2 batters and holding opponents to a .161 (14-87) average over the 2-month stretch. 2003-Tossed 23.0 consecutive scoreless innings from 5/25-7/14...lowered his ERA from 3.77 to a season-low 2.15 over the 18-game stretch.

Year	Club	W - L	ERA	G	GS	CG	SHO	SV	IP	Н	R	ER	HR	HBP	ВВ	IBB	SO	WP	BK
2002	Princeton	0 - 0	4.50	3	0	0	0	0	4.0	6	3	2	0	0	0	0	2	1	0
	Hudson Valley	1 - 1	2.55	14	0	0	0	0	24.2	25	12	7	1	3	9	0	20	3	0
	Charleston	0 - 0	6.75	2	0	0	0	0	2.2	5	2	2	0	1	1	0	1	1	0
2003	Charleston	6 - 5	2.89	50	0	0	0	3	71.2	63	28	23	2	1	12	2	53	2	0
2004	Bakersfield	1 - 1	4.30	11	0	0	0	0	23.0	27	15	11	1	0	7	1	18	4	1
	Charleston	4 - 2	2.36	26	0	0	0	0	49.2	38	20	13	3	1	5	0	40	3	0
Minor	League Totals	12 - 9	2.97	106	0	0	0	3	175.2	164	80	58	7	6	34	3	134	14	1

SANDY ARACENA

Born: 1/3/78 HT: 6'0" WT: 180 B/T R/R

Birthplace:La Vega, DR ResidenceLa Vega, DR

Acquired: Signed as a free agent January 30, 2004 SigningScout:Pablo Peguero & Ramon Perez (Dodgers)

2004-Compiled a 10-game hitting streak 8/21-9/3 with Bakersfield...2003-Played for Tecate (Ind.) of the Arizona-Mexico League where he hit .407 (22-54)...2002-Opened the year 24-for-92 (.261), then had just one hit in his next 33 at-bats...2001-Spent the majority of the season with Great Falls...Compiled three straight 3-hit games 7/1-3 (.643, 9-14, 9 RBI)...Caught 50% of potential base stealers (14-28)...2000-Appeared in 27 games for the Northwest League Champion Yakima...Transferred to Great Falls in August to close out the season...1998-99-Signed as a non-drafted free agent by Los Angeles...Played in the Dominican Summer League.

Year	Club	AVG	G	AB	R	Н	2B	3B	HR	RBI	SH	SF	HBP	ВВ	IBB	SO	SB	CS	GDP	SLG	ОВР	Е
1998	DSL Dodgers	.333	11	30	4	10	4	0	0	5	1	0	0	5	0	5	1	0	1	.467	.429	-
	DSL Los Angeles	.143	18	49	5	7	0	1	0	5	1	1	0	4	0	7	1	0	3	.184	.204	-
1999	DSL Dodgers	.307	62	202	36	62	10	1	3	34	4	7	4	32	1	25	5	7	8	.411	.400	-
2000	Yakima	.217	27	92	7	20	5	0	0	12	2	1	0	6	0	20	6	1	5	.272	.263	2
	Great Falls	.316	5	19	1	6	1	0	0	3	0	0	0	1	0	1	1	0	1	.368	.350	0
2001	Great Falls	.256	44	164	26	42	9	1	4	25	1	1	2	12	0	20	2	0	4	.396	.313	8
	Vero Beach	.333	2	6	0	2	0	0	0	0	0	0	0	1	0	1	0	0	0	.333	.429	0
2002	Vero Beach	.196	70	224	19	44	3	0	1	15	3	4	2	20	0	50	2	0	8	.223	.264	10
2003	Tecate	.407	16	54	13	22	7	0	1	19	0	2	1	19	1	9	1	1	2	.593	.553	0
2004	Bakersfield	.284	47	162	12	68	12	2	2	26	0	2	2	12	0	34	2	1	6	.420	.337	10
	Charleston	.173	31	98	5	17	3	0	0	3	1	0	2	6	0	27	0	0	3	.204	.236	5
Minor	League Totals	.253	333	1100	128	278	54	5	11	147	13	18	13	118	2	199	21	10	41	.341	.327	35



JOSHARHART

Born:9/13/79 HT: 6'1" WT: 219 B/T R/R

Birthplace:Santa Ana, CA Residence:Tustin, CA

Acquired: Signed as a free agent on June 14, 2002 SigningScout: Fred Repke

2004-Belted a career-high 5 home runs...Enjoyed his first career 4-hit game 7/2 against Savannah. **2002**-Started his professional career with 4 straight multi-hit games, 8-for-20 (.400).

Year	Club	AVG	G	AB	R	Н	2B	3B	HR	RBI	SH	SF	HBP	ВВ	IBB	so	SB	CS	GDP	SLG	OBP	E
2002	Princeton	.300	55	200	25	60	15	0	4	31	0	3	2	13	1	28	0	1	7	.435	.344	4
2003	Bakersfield	.255	88	286	43	73	15	1	4	28	0	2	7	26	0	70	1	3	8	.357	.330	4
2004	Charleston	.262	71	244	36	64	8	0	5	33	1	3	8	31	1	28	1	4	7	.357	.360	4
Minor	League Totals	.270	214	730	104	197	38	1	13	92	1	8	17	70	2	126	2	8	22	.378	.344	12

ROBERT ASONOVICH

D (T D (D

2B

Born: 1/31/83 **HT:** 6'2" **WT:** 185 **B/T** R/R

Birthplace:Miami, AZ **Residence**Apache Junction, AZ

Acquired: Rays' I I th round pick in the 2004 June Draft SigningScout: Craig Weissmann 2004-Hit in I I straight 8/5-15... Gave the Renegades the 'walk-off' win 6/21 with a 2-RBI double, his first professional hit.

Year Club AVG G AB R H 2B 3B HR RBI SH SF HBP BB IBB SO SB CS GDP SLG OBP E
2004 Hudson Valley .292 58 219 32 64 16 2 3 33 1 1 5 19 0 31 9 1 2 .425 .361 20

SCOTTAUTREY

Born:1/26/81

UTREY RHP
HT: 6'2" WT: 235 B/T R/R

Birthplace:Dallas,TX Residence:Arlington,TX

Acquired: Rays' 7th round choice of 2002 June Draft Signing Scout: Jonathan Bonifay

2004-Tied his career high with 8 strikeouts 8/20 vs. Stockton in his lone shutout performance of the year- 7.0-IP, 3-H, 2-BB in the no-decision (also 8-K, Apr. 3, 2003)...Allowed for 10 home runs in 9 starts with Montgomery...2003-Named Rays' Minor League Pitcher of the Year... set Rays' minor league single-season record with 14 victories (matched in 2004 by Chris Seddon)...his 2.78 ERA was the second lowest in the organization...worked an organization-high 171.1 innings...began season with 21.0 consecutive scoreless innings...named SAL pitcher-of-the-week April 10-17 and Rays' Minor League pitcher-of-the-month for April...worked 6.0+ innings in 21 of 24 starts including 17 "quality starts"...recorded his first professional complete game on 7/15 then repeated the feat on 8/27 when he allowed just three hits against Greenville...one of just eight minor league pitchers to win more than 13 games and maintain an ERA below 3.00.

Year	Club	W - L	ERA	G	GS	CG	SHO	SV	IP	Н	R	ER	HR	НВР	ВВ	IBB	SO	WP	BK
2002	Hudson Valley	2 - 3	3.57	11	11	0	0	0	58.0	55	24	23	3	3	14	0	36	4	0
2003	Charleston	9 - 3	2.61	14	14	0	0	0	93.0	77	29	27	6	3	10	0	54	3	2
	Orlando	5 - 4	2.99	12	12	2	0	0	78.1	79	31	26	9	2	15	0	37	1	0
2004	Montgomery	3 - 5	8.08	9	9	0	0	0	42.1	57	41	38	10	1	14	1	27	2	2
	Bakersfield	3 - 7	3.81	15	15	0	0	0	80.1	91	44	34	6	5	20	1	67	5	1
Minor	League Totals	22 - 22	3.78	61	61	2	0	0	352.0	359	169	148	34	14	73	2	221	15	5

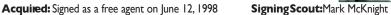


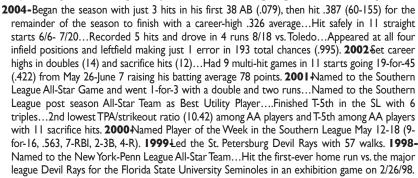
BROOKS BADEAUX

INF

Born: 10/20/76 HT: 5'10" WT: 177 B/TS/R

Residence Lafayette, LA Birthplace: Lafayette, LA





Year	Club	AVG	G	AB	R	Н	2B	3B	HR	RBI	SH	SF	НВ	ВВ	IBB	SO	SB	CS	GDP	SLG	OBP	Е
1998	Hudson Valley	.300	68	267	48	80	9	4	1	36	7	2	3	29	0	47	11	4	4	.375	.372	22
1999	St. Petersburg	.284	96	342	68	97	6	1	0	19	5	0	2	57	1	44	2	7	4	.307	.389	11
	Orlando	.500	3	2	1	1	0	0	1	1	0	0	0	0	0	0	0	0	0	2.000	.500	0
2000	Orlando	.262	73	260	37	68	8	6	1	27	5	1	5	34	1	29	2	2	5	.350	.357	6
	Durham	.327	33	98	11	32	2	1	0	3	1	0	0	9	0	21	1	0	1	.367	.383	2
2001	Orlando	.249	127	470	48	117	11	6	1	27	11	2	5	33	2	50	14	7	10	.304	.304	17
2002	Durham	.250	99	340	45	85	14	2	2	29	12	2	6	28	0	45	8	2	7	.321	.316	13
2003	Durham	.224	73	245	27	55	13	0	1	13	11	3	4	17	2	46	0	2	4	.290	.283	8
	Orlando	.286	13	42	7	12	1	2	1	3	2	0	0	9	0	6	2	1	1	.476	.412	1
2004	Durham	.326	58	193	26	63	8	2	1	18	3	2	1	16	0	23	1	2	6	.404	.377	1_
Minor	League Totals	.270	643	2259	318	610	72	24	9	176	57	12	26	232	6	311	41	27	42	.335	.343	81

WES BANKSTON

INF

Born: 1/23/83 HT: 6'4" WT: 210 B/T R/R

ResidencePlano, TX Birthplace:Dallas,TX



Acquired: Rays 4th round choice in the 2002 June Free Agent Draft Signing Scout: Milt Hill 2004 - Named Charleston Player of the Year... Had a career-high 101 RBI (T-4th in SAL)... Joined fellow 'Dog Delmon Young to become the first teammates in the SAL to each record 100 RBI in a season since Ronald Wright (104) and Andruw Jones (101) did it for Macon in 1995...Recorded 56 XBH (tied for tops on the team, T-6th in league), led the team with a career-high 73 walks and a personal-best .390 OBP (8th in SAL) with 42 multi-hit affairs...Also set career highs with 136 hits, 30 doubles, 3 triples, 23 home runs, 82 runs and 9 stolen bases...Hit in 11 straight 5/31- 6/16...Belted his 5th career grand slam 5/20 vs. Augusta...Had his 6th career GS 7/20 on an inside the park HR...Enjoyed his 2nd career multi-home run game 5/24 at Capital City, repeated the feat two games later at Greensboro...Hit a 2-run home run 5/28, one of a SAL-record 8-HR in a single game by Charleston...Named a SAL midseason All-Star and awarded Rays May player of the month (6-HR, 30-RBI in 27-G)...2003 Began season on DL, reinstated 5/31...earned Rays June Player of the Month after hitting .411 (37 H, 90 AB) with six doubles, three home runs and 18 RBI...hit safely in 25 of 26 games between 5/15 and 7/2 including a career-high streak of 16 straight...had four hits 6/13 at Ashville...belted his fourth career grand slam 7/22 against Rome...named the Rays' seventh-best prospect by Baseball America. 2002: Named Princeton's Co-Player of the Year along with Jason Pridie...He was named the 2nd-best prospect in the Appalachian League, 6th-best prospect in the Rays organization and an All-Star among 18-year old players by *Baseball America*...Was one of three Rays farmhands to lead his respective league in home runs...He broke the Princeton club record with 18 home runs surpassing Jared Sandberg's mark of 17 in 1997 and finished 4th in the organization...He hit a home run in five consecutive games from August 10-14...Led the Rays organization with three grand slams (7/8,8/12,8/18)...The Texas native was the third Devil Rays player to win the Appalachian League MVP award in the last 6 years (Jonny Gomes-2001, Sandberg-1997)...Also captured the Appy League RBI title with 57 including two 4RBI and 5RBI games as well as a streak of eight straight games with a RBI (16 total) from August 6-14...In addition, finished 3rd in hits (74) and extra-base hits (29) and 2nd in slugging (.569) and home run ratio (1/13.67)...He and Jason Pridie were named Co-Players of the Month in the Rays organization for August (.294, 27/95, 5-2B, 9-HR, 24-RBI, 20-R).

Year	Club	AVG	G	AB	R	Н	2B	3B	HR	RBI	SH	SF	НВР	ВВ	IBB	SO	SB	CS	GDP	SLG	OBP	E
2002	Princeton	.301	62	246	48	74	10	1	18	57	0	4	1	18	1	46	2	1	3	.569	.346	6
	Hudson Valley	.303	8	33	2	10	1	0	0	1	0	1	0	0	0	6	1	0	0	.333	.294	1
2003	Charleston	.256	103	375	46	96	18	1	12	60	0	6	2	53	3	94	2	3	11	.405	.346	4
2004	Charleston	.289	127	470	82	136	30	3	23	101	0	2	6	73	8	104	9	0	5	.513	.390	5
Minor	League Totals	.281	300	1124	178	316	59	5	53	219	0	13	9	144	12	250	14	4	19	.484	.364	16

JONATHANBARRATT

Born: 3/19/85

Born 8/5/82

HT: 5'9" WT: 165 B/T R/L

Birthplace:Stoneham, MA ResidenceSpringfield, MO

LHP

RHP

ΙB

Acquired: Rays' 5th round choice in the 2003 June Draft

SigningScout: Rickey Drexler

2004-Fanned 50 batters in 42.2 IP, while walking just 11...Led Renegades starters with a 2.74 ERA...the entire staff was 2nd in all of the minors with a 3.01 ERA (GCL Yankees-2.99).

Recorded a 2-0 record for the U.S. Junior National Team...allowed just one earned run in 13.0 innings, a 0.69 ERA...held opponents to a .191 average while fanning a team-high 26.

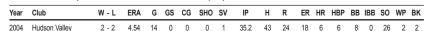
Year	Club	W - L	ERA	G	GS	CG	SHO	SV	IP	Н	R	ER	HR	HBP	ВВ	IBB	SO	WP	BK
2004	Hudson Valley	2 - 3	2.74	10	10	1	0	0	42.2	38	21	13	2	1	11	0	50	4	1

MARCUS BARRIGER

HT: 6'1" WT: 215 B/T R/R

Birthplace:Belleville, IL ResidenceSwansea, IL

Acquired: Rays' 17th round pick in the 2004 June Draft SigningScout: Milt Hill 2004-Allowed just 3 ER over his first 19.0 IP (6G) to start his career.




RYAN BATY

Born: 12/27/80 **HT:** 6'4" **WT:** 215 **B/T** R/R

Birthplace:Wichita, KS Residence:Wichita, KS

Acquired: Signed as a free agent May 28, 2004 SigningScout: Ricky Drexler





JOHN BENEDETTI

Born: 6/27/78

HT: 6'0" WT: 193 B/TR/R

Birthplace:Park Ridge, IL Residence:Chicago, IL



RHP

Acquired: Rays' 10th round choice of 2000 June Draft SigningScout: Steve Foster

2004-Did not record a save for the first time in his career...All but one outing were 2.0 innings or less...Opponents batted just .170 (8-47) in August. 2002±ed organization with 54 appearances (2nd in California League)...Did not allow a run in 16 consecutive outings 4/26-6/12 (27.1 IP, 10 H, 6 BB, 29 SO), going 4-0 with one save. 2001 Named Charleston's Pitcher of the Month for August (2-0-1, 0.73 ERA, IER, 12.1 IP)...led the club with 44 appearances.

Year	Club	W - L	ERA	G	GS	CG	SHO	SV	IP	Н	R	ER	HR	НВР	ВВ	IBB	SO	WP	BK
2000	Hudson Valley	4 - 3	4.14	26	0	0	0	3	41.1	44	26	19	3	0	17	4	37	0	0
2001	Charleston	2 - 4	3.28	44	0	0	0	4	68.2	74	35	25	4	6	21	4	63	4	0
2002	Bakersfield	6 - 6	3.87	54	0	0	0	13	76.2	74	33	33	4	0	21	2	74	4	1
2003	Orlando	5 - 5	3.72	42	1	0	0	3	65.1	69	28	27	6	4	25	3	51	5	0
2004	Montgomery	2 - 0	2.52	28	0	0	0	0	39.1	35	17	11	2	2	13	1	29	5	0
Minor	League Totals	19 - 18	3.55	194	1	0	0	23	291.1	296	139	115	19	12	97	14	254	18	1

DREW BIGDA

LHP

Born: 5/16/83 HT: 6'0" WT: 215 B/T R/L

Birthplace:Stamford, CT ResidenceStamford, CT

Acquired: Rays 39th round pick in the 2004 June Draft **SigningScout:** Brad Matthews **2004-**Had 6 straight scoreless outings to begin his career (6.1 IP).

Year	Club	W - L	ERA	G	GS	CG	SHO	SV	IP	Н	R	ER	HR	HBP	ВВ	IBB	SO	WP	BK
2004	Princeton	1 - 1	3.43	18	0	0	0	0	21.0	18	10	8	1	3	15	0	21	1	1
	Hudson Valley	0 - 0	0.00	2	0	0	0	0	2.0	1	0	0	0	0	0	0	2	0	0
Minor	League Totals	1 - 1	3.13	20	0	0	0	0	23.0	19	10	8	1	3	15	0	23	1	1

RYAN BITTER

RHP

Born: 9/30/81 **HT:** 6'1" **WT:** 195 **B/T** R/R

Birthplace:Pacific Grove, CA Residence Pacific Grove, CA



Acquired: Rays 22nd round pick in the 2004 June Draft SigningScout: Brad Matthews 2004-Appeared in a team-high 21 games...Allowed just 3 walks while fanning 37...Did not allow his first BB until his 14th appearance (13.0 IP).

Year	Club	W ·	- L	ERA	G	GS	CG	SHO	SV	IP	Н	R	ER	HR	HBP	ВВ	IBB	SO	WP	BK
2004	Hudson Valley	3-	1	0.95	21	0	0	0	4	28.1	17	6	3	1	1	3	0	37	2	0

JOHN BOUMAN

OF

Born:8/30/82 **HT:** 6'4" **WT:** 190 **B/T** R/R

Birthplace:Columbus, OH Residence:Afton, TN

Acquired: Rays 45th round pick in the 2004 June Draft SigningScout: Hank King, Jr.

Year	Club	AVG	G	AB	R	Н	2B	3B	HR	RBI	SH	SF	НВ	ВВ	IBB	so	SB	CS	GDP	SLG	OBP	E
2004	Princeton	.274	35	117	12	32	4	2	0	12	0	0	1	9	0	32	3	2	3	.342	.331	14
	Hudson Valley	.111	5	18	3	2	0	0	0	1	0	0	0	1	0	4	0	0	0	.111	.158	3
	Bakersfield	.188	9	32	4	6	2	0	0	5	0	0	2	1	0	10	2	1	0	.250	.257	0
Minor League Totals		.240	49	167	19	40	6	2	0	18	0	0	3	11	0	46	5	3	3	.299	.298	17

PATRICK BREEN

OF

Born: 6/23/82 HT: 6'3" WT: 215 B/T L/L

Birthplace: New Port Beach, CA

ResidenceSanta Ana, CA

Acquired: Rays 21st round pick in the 2004 June Draft **SigningScout:** Jonathan Bonifay **2004-**Endured a 1-for-44 slump 7/13-8/1 after hitting .400 (18-45) to begin the season.

Year Club AVG G AB R H 28 3B HR RBI SH BB IBB SO SB CS GDP SLG OBP E

2004 Hudson Valley .222 56 18.0 19 40 7 2 5 5 20 0 0 2 14 0 48 3 1 2 .367 .286 5

REID BRIGNAC

SS

Born: 1/16/86 HT: 6'3" WT: 170 B/T L/R

Birthplace:St. Amant, LA ResidenceSt. Amant, LA

Acquired: Rays' 2nd round pick in the 2004 June Draft SigningScout: Benny Latino

2004-Hit .567 (17-for-30) with 14 RBI in his first seven games...Homered (2nd AB) and drove in 5 runs in his professional debut, 8/4...Fanned just 12 times in 124 plate appearances...Closed out the year with a 13-game hitting streak and 15 RBI over the stretch...Tabbed by Baseball America as the 4th best prospect in the Appy League and the 5th best in the organization.

Year	Club	AVG	G	AB	R	Н	2B	3B	HR	RBI	SH	SF	НВР	ВВ	IBB	SO	SB	CS	GDP	SLG	OBP	E
2004	Princeton	.361	25	97	16	35	4	2	1	25	0	2	1	9	0	10	2	1	2	.474	.413	10
	Charleston	.500	3	14	3	7	1	0	0	5	0	0	0	1	0	2	0	0	0	.571	.533	1
Minor League Totals		.378	28	111	19	42	5	2	1	30	0	2	1	10	0	12	2	1	2	.486	.427	11

CHRIS BROCK

RHP

90

Born: 2/5/71 HT: 6'1" WT: 185 B/T R/R

Birthplace: Orlando, FL Residence Altamonte Springs, FL

Acquired: Signed as a free agent on Jan. 12, 2005 SigningScout: Steve Givens

2004-Did not play...2003-Went 8-8, 3.94 ERA with the Hiroshima Carp of the Japanese Baseball League...2002-Made Baltimore's Opening Day roster...Appeared in 3 games before he was sidelined with right shoulder inflammation...Returned to club 6/3...Held lefties to a .247 average while righties hit .333...2001 - Began the season in Philadelphia's bullpen going 3-0 with a 4.13 ERA...Designated for assignment on 7/19 and outrighted to Scranton 7/29 where he started 13 games and tossed two complete games...2000-Made 4 starts with the Phillies before heading to the bullpen when Curt Schilling returned from the DL...Compiled a 13.2 inning scoreless streak 4/29-5/18...Collected 5 straight wins 6/7-7/4...Earned his first ML save 7/17 at NYY...1999-Made his first major league Opening Day roster...averaged 3.5 BB/9 IP, 2nd among SF starters behind Kirk Reuter (2.7)...Earned his first ML win 4/9 vs. San Diego...Tore his anterior cruciate ligament in his left knee 7/23 vs. CIN ending his season...Underwent surgery 8/12 to repair the ligament...Acquired by Philadelphia on Dec. 12 in exchange for C Bobby Estalella... 1998-Invited to major league Spring Training with the Giants...Led Fresno with 112 strikeouts and a career-high 11 wins in 17 starts when he joined the Giants for the second half of the season... Appeared in 13 games with the Giants working to a 3.90 ERA... 1997-Went 5-0, 1.91 ERA with Richmond in 6 April starts...Contract was purchased by Atlanta on 6/10...Made his major league debut the following night at Colorado (4.0 IP,7 H, 3 ER)...Recorded a 5.70 ERA with no record in 5 starts before being optioned back to Richmond...Recalled again 9/2...Granted free agency following the season, signed with San Francisco... 1996-Finished T-5th in the International League in starts (25) and tied for 4th in complete games (3)...tied for 3rd among all AAA pitchers with a .239 opponent's average...led the staff in IP (150.1) and strikeouts (112)...1995-Was invited to major league Spring Training...was 2-8 in 22

games, 9 starts, with Richmond (AAA) when his season was cut short with tendonitis in his right rotator cuff on 7/26...1994-Spent the year with Greenville (AA)...Won just once in his first 16 games...Landed on the DL with right shoulder tendonitis 5/9-26...Threw a 2-hit, 4-0 shutout 7/30 at Nashville striking out a season-high 12...1993-Split season between Macon (A) and Durham (A)...Named co-pitcher of the month for April...Threw a 3-hit complete game 6/1 vs.Augusta in a 3-1 win...1992-Selected by the Atlanta Braves in the 12th round of the 1992 June Draft...Began his career at rookie level Idaho Falls...Ranked 4th in the league in ERA (2.31) and tied for 2nd with 15 starts...Named pitcher of the month for July and August.

Year	Club	W - L	ERA	G	GS	CG	SHO	sv	IP	Н	R	ER	HR	НВР	ВВ	IBB	so	WP	вк
1992	Idaho Falls	6 - 4	2.31	15	15	1	0	0	78.0	61	27	20	3	3	48	0	72	12	8
1993	Macon	7 - 5	2.70	14	14	1	0	0	80.0	61	37	24	3	2	33	0	92	8	1
	Durham	5 - 2	2.51	12	12	1	0	0	79.0	63	28	22	7	5	35	0	67	6	0
1994	Greenville	7 - 6	3.74	25	23	2	2	0	137.1	128	68	57	9	5	47	0	94	8	3
1995	Richmond	2 - 8	5.40	22	9	0	0	0	60.0	68	37	36	2	1	27	2	43	1	2
1996	Richmond	10 - 11	4.67	26	25	3	0	0	150.1	137	95	78	20	6	61	0	112	9	0
1997	Richmond	10 - 6	3.28	19	19	0	0	0	112.2	94	47	41	9	1	46	0	80	8	1
	ATLANTA	0 - 0	5.58	7	6	0	0	0	30.2	34	23	19	2	0	19	2	16	2	1
1998	Fresno	11 - 3	3.29	17	17	2	0	0	115.0	111	47	42	11	11	33	2	112	8	1
	SAN FRANCISCO	0 - 0	3.90	13	0	0	0	0	27.2	31	13	12	3	0	7	1	19	0	0
1999	SAN FRANCISCO	6 - 8	5.48	19	19	0	0	0	106.2	124	69	65	18	4	41	2	76	8	2
2000	PHILADELPHIA	7 - 8	4.34	63	5	0	0	1	93.1	85	48	45	21	3	41	0	69	4	1
2001	PHILADELPHIA	3 - 0	4.13	24	0	0	0	0	32.2	35	16	15	6	2	15	2	26	2	0
	Scranton-WB	6 - 2	3.55	13	13	2	0	0	48.2	75	31	31	9	4	16	0	56	2	3
2002	BALTIMORE	2 - 1	4.89	18	0	0	0	0	42.1	52	24	23	6	1	14	0	20	0	0
2003	Hiroshima (Japan)	8 - 8	3.94	24	23	1	0	0	144.1	165	75	63	23	9	37	1	88	3	11
2004	,							Di	d Not Pla	ıy									
Minor	League Totals	64 - 47	3.55	163	147	12	2	0	891.0	798	417	351	73	38	346	4	728	62	19
Major	league Totals	18 - 17	4.83	144	30	0	0	1	333.1	361	193	179	56	10	137	7	226	16	4

KEN BROCK

LHP

Born: 1/3/83 HT: 6'1" WT: 220 B/T L/L

Birthplace: The Dalles, OR Residence: The Dalles, OR

Acquired: Rays' 15th round pick in the June Draft SigningScout: Paul Kirsch

Year Club W - L ERA G GS CG SHO SV IP H R ER HR HBP BB IBB SO WP BK
2004 Princeton 0 - 4 10.13 14 2 0 0 0 24.0 46 32 27 3 1 14 2 19 2 0

BRIANBULGER

RHP



Born: 12/2/80 HT: 6'4" WT: 197 B/T R/R

Birthplace: Snellville, GA Residence Snellville, GA

Acquired: Rays' 25th round choice of the 2002 June Free Agent Draft

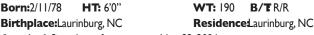
SigningScout: Jonathan Bonifay

2004-Tied for Charleston staff lead with 10 wins...Won his first 6 decisions 4/9- 5/26...Allowed 2 ER or less in 11 of his 16 starts...Posted a team-high 13 wild pitches...Became all-time career wins leader in Charleston history, passing Omar Oliveras, with the win 7/19 in game 2 at Savannah for his 18th victory as a RiverDog...Named SAL midseason All-Star. 2003-Tied for the 2nd most wins in the organization with 11...won six consecutive starts 5/6-6/12 ...led the SAL with 22 wild pitches, tied for 3rd most in the minors.

Year	Club	W - L	ERA	G	GS	CG	SHO	SV	IP	Н	R	ER	HR	НВР	ВВ	IBB	so	WP	ВК
2002	Hudson Valley	0 - 4	5.53	12	8	0	0	0	42.1	44	28	26	1	2	25	0	38	6	1
2003	Charleston	11 - 9	5.21	25	25	0	0	0	129.2	145	86	75	5	10	53	2	94	22	2
2004	Charleston	10 - 8	3.58	37	17	0	0	1	123.1	103	58	49	5	8	50	2	120	13	0
Minor	League Totals	21 - 21	4.57	74	50	0	0	1	295.1	292	172	150	11	20	128	4	252	41	3

BRENTBUTLER

INF





Acquired: Signed as a free agent on Nov. 22, 2004

SigningScout: Randy Benson (Cardinals)

2004-Went to Spring Training with the Cardinals and was released 3/18...Signed a minor league deal with Atlanta and spent the season with AA Greenville where he hit .245 in 70 games appearing at all four infield positions... Was 3-for-3 with two home runs 5/25 against Birmingham. 2003-Made his second straight Opening Day roster with Colorado and batted .211 in 37 games before being optioned to Triple-A for the remainder of the year...Hit safely in each of his final 5 games with the Rockies and belted his lone HR in his final contest June 19...Posted a .332 average in 54 games at Colorado Springs...Hit the 'walk-off' HR July 25 vs. Nashville 2002-Named to his first Opening Day roster with Colorado...Saw action in 113 games for the Rockies despite two stints in Triple-A... Went 3-for-5 with two triples on 5/28 vs. San Diego, just the 9th time in franchise history a player hit two triples in the same game...Hit two HR off Mike Mussina June 18 for his first career multi-homer game...6/22 vs. Tampa Bay, he was the lead act in back-to-back-to-back HR involving Larry Walker and Todd Helton. 2001-Began the season with Colorado Springs before being called-up 7/3 to the Rockies...Made his ML debut the next day against San Diego recording his first hit and RBI off Sterling Hitchcock...Hit his first ML homer 8/8 at the Cubs off Tom Gordon to break up a shutout in the 9th...Made 26 starts and batted .244 with 14 RBI...2000-A shortstop most of his career, Butler played 100 games at second base in his AAA debut and set career highs in average, runs, doubles, walks, slugging percentage and on-base percentage...His .292 avg. ranked 6th among IL second basemen... Was selected to the US Olympic squad but missed the competition due to a fractured hamate bone in his left hand... 1999-Named Cardinals minor league player of the month in June (.325, 3 HR, 12 RBI)...Played 22 consecutive games (6/20-7/13) without an error...Fanned only once every 12.02 plate appearances and went 18 straight games (67 AB) without a K, June 26-July 17... 1998-Rated 3rd best prospect in the org. (Baseball America) and named to the Carolina League All-Star squad. 1997-An All-Star at Single-A Peoria, he led the team with a .306 average, 129 games played and a league-high 220 putouts at shortstop...His 147 hits were the 3rd most in all of the minors and his 81 runs scored and 37 doubles led all Cardinals minor leaguers. 1996-Selected by the Cardinals in the 3rd round of the June Draft...Led the Appy League with 85 hits and a .946 fielding percentage...Led the club with 50 RBI...Named to the league's All-Star team

Year	Club	AVG	G	AB	R	Н	2B	3B	HR	RBI	SH	SF	НВР	ВВ	IBB	SO	SB	CS	GDP	SLG	OBP	E
1996	Johnson City	.343	62	248	45	85	21	1	8	50	1	2	2	25	1	29	8	1	11	.532	.404	12
1997	Peoria	.306	129	480	81	147	37	2	15	71	0	5	4	63	6	69	6	4	9	.485	.388	35
1998	Prince William	.286	126	475	63	136	27	2	11	76	2	7	9	39	2	74	3	4	12	.421	.347	29
1999	Arkansas	.269	139	528	68	142	21	1	13	54	0	5	6	26	0	47	0	4	16	.386	.308	17
2000	Colorado Springs	.292	122	438	73	128	35	1	8	54	7	9	4	44	1	46	1	3	15	.432	.356	16
2001	Colorado Springs	.335	65	272	51	91	20	3	7	38	3	2	4	15	0	26	4	2	13	.507	.375	5
	COLORADO	.244	53	119	17	29	7	1	1	14	2	2	1	7	0	7	1	1	4	.345	.287	5
2002	COLORADO	.259	113	344	55	89	18	4	9	42	4	4	5	10	3	40	2	6	6	.413	.287	9
	Colorado Springs	.333	24	105	20	35	9	1	2	17	0	0	1	6	1	12	0	0	3	.495	.375	4
2003	COLORADO	.211	37	90	13	19	3	1	1	4	1	0	1	7	2	13	1	0	2	.300	.276	3
	Colorado Springs	.332	54	205	37	68	19	1	6	27	0	0	4	19	1	20	0	1	7	.522	.399	5
2004	Greenville	.245	70	196	22	48	9	0	4	23	0	3	2	19	0	34	0	1	3	.352	.314	8
Minor	League Totals	.299	791	2947	460	880	198	12	74	410	13	33	36	256	12	357	22	20	89	.449	.358	131
Major	aletoT gunsa I	248	203	553	85	137	28	6	11	60	7	6	7	24	5	60	1	7	12	380	285	17

DAVID CARDONA

Born: 11/7/82

HT: 6'2" WT: 175 B/TR/R

Birthplace: San Juan, PR ResidenceSan Juan, PR

Acquired: Signed as a free agent on Dec. 22, 2004 **SigningScout:** Doug Carpenter (Dodgers)

Selected by Los Angeles in the 8th round of the 2001 Draft.

Year	Club	AVG	G	AB	R	Н	2B	3B	HR	RBI	SH	SF	НВ	ВВ	IBB	SO	SB	cs	GDP	SLG	OBP	Е
2001	GCL Dodgers	.232	47	168	20	39	5	1	0	21	5	0	2	10	0	42	2	1	3	.274	.275	3
2002	Great Falls	.216	35	116	11	25	5	1	0	19	0	1	1	13	0	42	2	3	3	.276	.298	2
2003	Ogden	.292	38	137	15	40	8	0	1	14	0	1	0	4	0	39	2	2	1	.372	.310	0
2004	-								D	id Not	Play											
Minor	League Totals	.247	120	421	46	104	18	2	1	54	5	2	3	27	0	123	6	6	7	.306	.296	5

MATT CARNES

RHP

OF

Born: 8/18/75 **HT:** 6'2" **WT:** 207 B/TR/R

Birthplace: oplin, MO Residence Miami, OH

Acquired: Signed as a free agent on June 5, 2004 SigningScout: John Leavitt (Twins)

2004-Began the year with Somerset of the Independent Atlantic League (3-0, 1.82)...Joined the Rays in June, went 4-2 with a 3.02 ERA in 28 games... Made his lone start in his final game of the season 9/6... Earned the win or save in his first three appearances... Fanned 8 batters in 4.0 IP June 12...2003-Took the loss in his final 6 decisions to close out the year...2002-Was tied for fifth in the Twins organization with 11 wins...Named player of the week 4/13-19 (2-0 with a save, 0.00, 8.2ip, 6so, 4g)...2001-Spent 5/31-6/7 on the disabled list following appendix surgery, held opponents to a .164 average the month following his return...Returned to the DL 8/7-21 with a strained right elbow, had not allowed a run in the 4 outings leading up to the injury...2000-Began the year with Fort Myers, promoted to New Britain where he finished third on the club in innings pitched... 1999-Was third in the GCL with 52 games... Allowed just 2 ER over his first 18 games (23.1 IP)... 1998-Appeared in 47 games for Fort Wayne, second most on the club... 1997-Named Appy League player of the week 7/7-13, then promoted 7/25 to Fort Wayne...Landed on the DL 8/1-9/19.

Year	Club	W - L	ERA	G	GS	CG	SHO	SV	IP	Н	R	ER	HR	HBP	ВВ	IBB	SO	WP	BK
1997	Elizabethton	3 - 0	3.08	8	7	1	0	0	38.0	33	17	13	3	1	5	0	42	7	1
	Fort Wayne	0 - 1	9.00	1	1	0	0	0	4.0	2	4	4	1	0	5	0	3	1	1
1998	Fort Wayne	8 - 5	5.37	47	10	1	0	5	104.0	119	74	62	5	7	36	5	92	8	1
1999	Fort Myers	4 - 4	3.67	52	1	0	0	4	81.0	74	48	33	4	2	26	0	67	6	1
2000	Fort Myers	0 - 2	2.65	19	9	0	0	0	54.1	54	20	16	1	1	19	3	48	4	0
	New Britain	1 - 8	5.18	14	14	0	0	0	88.2	99	59	51	7	4	37	1	63	4	0
2001	New Britain	4 - 5	3.76	28	7	0	0	2	64.2	64	31	27	4	1	20	4	63	1	0
2002	New Britain	7 - 3	2.86	21	0	0	0	1	44.0	33	16	14	1	2	14	1	42	3	0
	Edmonton	4 - 3	6.61	21	12	0	0	0	80.1	104	62	59	7	4	29	0	42	5	2
2003	New Britain	1 - 3	4.15	6	6	0	0	0	30.1	32	15	14	3	4	11	0	26	3	1
	Rochester	2 - 7	5.28	25	20	0	0	0	119.1	141	74	70	13	0	26	1	70	4	1
2004	Somerset	3 - 0	1.82	5	5	0	0	0	34.2	35	10	7	3	1	9	1	33	1	0
	Durham	4 - 2	3.02	28	1	0	0	2	53.2	58	23	18	3	1	22	1	43	5	0
Minor	League Totals	41 - 43	4.38	275	93	2	0	67	797.0	848	453	388	55	28	259	17	634	52	8



CALVIN CARPENTER

RHP

Born: 9/23/82 HT: 6'2" WT: 207 B/T R/R

Birthplace:Pineville, LA Residence: Beaumont, TX

Acquired: Signed as a free agent on April 6, 2004

Signing Scout: Jonathan Story (Brewers)

• Selected by Milwaukee in the 6th round of the 2001 June Draft.

Year	Club	W - L	ERA	G	GS	CG	SHO	sv	IP	Н	R	ER	HR	HBP	ВВ	IBB	so	WP	ВК
2001	Brewers (R)	3 - 3	4.06	11	10	0	0	0	37.2	39	24	17	0	1	22	0	29	3	1
2002	Ogden	4 - 2	4.44	16	15	0	0	0	71.0	81	48	35	6	5	27	0	65	7	1
2003	Beloit	3 - 6	3.86	16	12	0	0	0	60.2	53	40	26	4	4	50	0	46	5	0
	Brewers(R)	0 - 0	0.00	1	0	0	0	0	3.0	3	1	0	0	0	0	0	1	1	0
2004	Princeton	1 - 0	1.98	5	1	0	0	0	13.2	8	4	3	0	1	9	0	20	3	0
	Charleston	1 - 0	7.36	10	0	0	0	0	14.2	19	13	12	0	1	15	1	14	6	0
Minor	League Totals	12 - 11	4 17	59	38	0	0	8	200.2	203	130	93	10	12	123	1	175	25	2

JASON CAYTON

RHP

Born: 3/5/84 HT: 6'5" WT: 200 B/T L/R

Birthplace:Orange, CA Residence: Fountain Valley, CA

Acquired: Signed as a free agent on May 16, 2004 **Signing Scout:** Craig Weissman **2004-**Appeared in just 1 game (6/24 vs. Pulaski) allowing 4 runs, 3 earned, in 0.1 inning of work.

Year Club W - L ERA G GS CG SHO SV IP H R ER HR HBP BB IBB SO WP BK

AARON CLARK

2004 Princeton

INF

Born: 2/17/79 HT: 6'1" WT: 198 B/T L/L

81 00

0 - 0

Birthplace: Corsicana, TX Residence: Waxahachie, TX

Acquired: Rays' 8th round choice of 2001 June Draft Signing Scout: Skip Bundy

2004-Led the team with 11 home runs...Of his 60 hits, 27 went for extra bases. 2003-Belted 15 home runs, tied for tops on Bakersfield...led the Blaze with 134 hits and 83 RBI, both career highs. 2002-Finished 2nd in the organization with 77 RBI...Named Best Defensive first baseman in the California League by Baseball America...Had his 2nd career multi-HR game 5/29 vs. High Desert and matched his career high with 5 RBI...Finished 5th in the California League with 149 strikeouts...connected on his first career grand slam 5/29 vs. High Desert. 2001-Went 4-for-4 with 2 HR and 5 RBI, 7/23 @ Mahoning Valley...Led the Southeastern Conference in HR (20) and RBI (71) in 2001, and was a 2001 first team ALL-SEC selection, and 2001 second team All-American for the University of Alabama.

Year	Club	AVG	G	AB	R	Н	2B	3B	HR	RBI	SH	SF	НВ	ВВ	IBB	SO	SB	cs	GDP	SLG	OBP	E
2001	Hudson Valley	.201	66	254	31	51	16	2	6	35	0	6	4	22	1	66	4	2	3	.350	.269	3
2002	Bakersfield	.251	125	446	59	112	26	2	16	77	0	3	13	42	1	149	11	1	3	.426	.331	13
2003	Bakersfield	.254	136	527	57	134	26	1	15	83	0	2	5	43	1	146	6	4	1	.393	.315	8
2004	Montgomery	.201	115	299	36	60	12	4	11	28	2	0	5	20	1	113	3	1	2	.378	.262	4
Minor	League Totals	.234	442	1526	183	357	80	9	48	223	2	11	27	127	4	474	24	8	9	.393	.302	28

MATT COBB

Born: 7/30/83

HT: 6'3" WT: 180 B/T L/L

Birthplace: Montgomery, AL Resid

ResidencePrattville, AL

Acquired: Rays 38th round choice in the 2002 June Draft

Signing Scout: Skip Bundy

2004-Worked to a 1.80 ERA in 3 relief apps compared to a 3.78 mark in his 10 starts...Won back-to-back starts 8/4 & 8/9 allowing just one run (solo HR) over 11.0 IP (6-H, 13-K, 2-BB).

Year	Club	W - L	ERA	G	GS	CG	SHO	SV	IP	Н	R	ER	HR	HBP	ВВ	IBB	SO	WP	BK
2003	Princeton	2 - 1	3.34	10	1	0	0	1	35.0	34	15	13	5	3	15	1	39	5	1
2004	Hudson Valley	4 - 6	3.45	13	10	0	0	0	60.0	59	29	23	3	5	15	0	58	4	0
Minor	League Totals	6 - 7	3.41	31	11	0	0	1	95.0	93	44	36	8	8	30	1	97	9	1

MARKCOMOLLI

RHP

LHP

Born: 3/11/79 HT: 6'0" WT: 210 B/T R/R

Birthplace:Tillamook, OR ResidenceOcean City, MD

Acquired: Via the Rule V (AAA Phase) from the Toronto Blue Jays on December 15, 2003 Signing Scout: loey Davis (Blue Jays)

2004-Led all minor league pitchers with 131 walks and a 7.74 ERA and led the Cal League with 15 losses and 25 wild pitches while attempting to develop a knuckleball...Hit 25 batters, the 3rd highest single-season total ever behind Matt Clement (30 in 1998) and Brandon Webb (27 in 2001)...Beaned 4 batters 6/30 at Modesto, one shy of the Cal League single-game record. 2003-Led Toronto minor leaguers with 24 saves...began season with 12.0 scoreless innings...allowed just 3 walks and 4 hits while striking out 11 over the 9-game stretch. 2002-Fanned a careerhigh 8 batters 7/2 with Charleston-WV against Hagerstown during a career-high 5.0 innings of relief. 2001-Lone win with Charleston came via 5.0 shutout, 1-hit innings.

Year	Club	W - L	ERA	G	GS	CG	SHO	SV	IP	Н	R	ER	HR	HBP	ВВ	IBB	SO	WP	BK
2001	Auburn	2 - 1	4.74	10	0	0	0	1	19.0	21	11	10	1	0	6	0	21	6	0
	Syracuse	0 - 0	0.00	1	1	0	0	0	4.0	4	1	0	0	0	1	0	1	0	0
	Charleston-WV	1 - 2	3.90	8	5	0	0	0	32.1	28	16	14	2	5	6	0	27	2	0
2002	Auburn	0 - 1	1.80	6	0	0	0	1	10.0	11	3	2	1	0	0	0	9	2	0
	Syracuse	0 - 0	18.00	1	0	0	0	0	1.0	3	2	2	0	0	1	0	1	1	0
	Charleston-WV	3 - 3	4.86	15	1	0	0	2	37.0	43	25	20	5	3	9	1	36	4	0
2003	Charleston-WV	1 - 0	2.51	26	0	0	0	13	28.2	20	8	8	2	1	8	2	25	1	0
	Dunedin	1 - 3	3.43	21	0	0	0	11	21.0	16	9	8	1	2	13	2	24	1	0
2004	Bakersfield	4 - 15	7.74	29	23	0	0	0	116.1	136	118	100	10	25	131	0	83	25	0
Minor	League Totals	12 - 25	5.48	117	30	0	0	28	269.1	282	193	164	22	36	175	5	227	42	0

CHAD COOPER

INF

Born: 1/31/81 HT: 6'1" WT: 185 B/T R/R

Birthplace: Danville, PA Residence Picture Rocks, PA

Acquired: Rays' 11th round choice in the 2003 June Draft **Signing Scout:** Skip Bundy **2004**-Hit in a career high 9 straight games 8/23- 9/1... Carried a .404 average through the season's

first 10 games including 7 multi-hit affairs. **2003**-Stole 25 bases to lead the Appalachian League, 5th most in the organization...drove in four runs 7/11 against Burlington.


Year	Club	AVG	G	AB	R	Н	2B	3B	HR	RBI	SH	SF	НВ	ВВ	IBB	SO	SB	CS	GDP	SLG	OBP	E
2003	Princeton	.264	55	201	38	53	5	2	1	22	3	1	9	21	0	35	25	5	3	.323	.358	7
	Hudson Valley	.214	8	28	2	6	0	1	0	3	0	0	1	2	0	6	2	0	0	.286	.290	2
2004	Hudson Valley	.272	45	151	25	41	6	2	0	19	1	2	6	8	0	15	4	1	1	.338	.329	6
Minor	League Totals	.263	108	380	65	100	11	5	1	44	4	3	16	31	0	56	31	6	4	.326	.342	15



AUSTIN COOSE

RHP

Born: 1/27/79 HT: 6'2" WT: 249 B/T R/R



Acquired: Signed as a free agent July 4, 2001 Signing Scout: Milt Hill

2004-Was 0-1 in May despite pitching to a 2.03 ERA and holding opponents to a .184 average. 2003-Set career highs in every category except saves. 2002-Was named Rays Co-Pitcher of the Month for May (1-0, 0.57 ERA, 15.2-IP, 1ER, 19-SO, 5-BB)...Did not allow an earned run in his first 18 appearances (23.0 IP)...Did not allow a HR in his first 46 career appearances...Struck out a career high 6 batters 8/24 vs. Lake Elsinore in a career high 3.0 innings. 2001-Did not allow an earned run in his first 11 appearances (12.1 IP).

Year	Club	W - L	ERA	G	GS	CG	SHO	SV	IP	Н	R	ER	HR	НВР	ВВ	IBB	SO	WP	вк
2001	Princeton	0 - 0	0.00	8	0	0	0	2	9.1	4	2	0	0	0	2	0	16	0	0
	Charleston	0 - 1	4.61	10	0	0	0	2	13.2	13	8	7	0	1	7	0	21	0	0
2002	Charleston	2 - 1	0.32	20	0	0	0	9	28.1	15	3	1	0	0	9	1	39	0	0
	Bakersfield	1 - 4	7.11	25	0	0	0	4	31.2	41	28	25	3	0	22	4	40	6	0
2003	Bakersfield	5 - 5	3.44	50	0	0	0	2	65.1	69	30	25	4	2	41	1	66	7	0
	Orlando	0 - 0	1.80	3	0	0	0	0	5.0	2	1	1	1	0	1	0	4	0	0
2004	Montgomery	5 - 4	3.18	43	0	0	0	2	56.2	51	22	20	4	4	23	3	60	4	1
Minor	League Totals	13 - 15	3.39	159	0	0	0	21	210.0	195	94	79	12	7	105	9	246	17	1

BRENTCORDELL

C

Born: 5/22/80 HT: 6'3" WT: 228 B/T S/R

Birthplace: Oregon, OH Residence:Reno, NV

Acquired: Rays' 23rd round choice of 2001 June Draft Signing Scout: Hank King

2004 Hit by a pitch 3 times in a game 5/30 vs.Visalia tying a CL record (12 times), his 13 HBP tied for 5th-most in the league...Had a career-high 12 errors. 2003 Went 3-for-4 with 2 HR, a triple and a career-high 8 RBI 5/4 vs.Ashville - set a RiverDogs single-game RBI record...was his second career multi-home run game...became the first RiverDog to hit a home run from both sides of the plate in the same game...launched the game-winning 2-run "walk-off" home run 4/6 to defeat South Georgia 6-5...stole his first professional base 7/11 @ Ashville...Won the SAL All-Star Catcher Skills Competition. 2002 Was named NYPL Player of the Week for June 24-30 batting .369 (7/19) with a 2B, 2HR and 12 RBI...Recorded the most putouts (447), assists (79), double plays (7) by a catcher in the NYPL. 2001 Finished 9th in the Appy League with a .307 batting average...also ranked 4th with a .515 slugging percentage...Led Princeton with 13 doubles...Had a 12-game hit streak 8/7-8/20 (16-40, .400)...had a 2 HR game 7/8 @ Burlington.

Year	Club	AVG	G	AB	R	Н	2B	3B	HR	RBI	SH	SF	НВ	ВВ	IBB	so	SB	cs	GDP	SLG	OBP	E
2001	Princeton	.307	48	163	23	50	13	0	7	26	0	3	5	12	0	32	0	3	0	.515	.366	7
	Charleston	.143	2	7	2	1	0	0	0	1	0	0	0	2	0	2	0	0	0	.143	.333	2
2002	Hudson Valley	.211	69	228	25	48	15	1	8	39	0	4	9	23	0	44	0	0	5	.390	.303	6
2003	Charleston	.229	97	323	42	74	20	1	12	48	1	1	13	49	4	74	1	2	11	.409	.352	5
2004	Bakersfield	.276	106	341	47	94	22	1	13	68	0	5	13	40	4	73	4	1	5	.460	.368	12
Minor	League Totals	.251	322	1062	139	267	70	3	40	182	1	13	40	126	8	225	5	6	21	.436	.349	32

WILLY CORPORAN

RHP

Born: 9/2/81 HT: 6'4" WT: 230 B/T R/R

Birthplace: San Pedro de Macoris, DR **Residence**San Pedro de Macoris, DR **Acquired:** Signed as a free agent on Dec. 15, 2004 **Signing Scout:**Rudy Santin

FERNANDOCORTEZ

HT: 6'1"

Born:8/10/81

WT: 175 B/TL/R



INF

Acquired: Rays' 9th round choice of 2001 June Draft SigningScout:Craig Weissmann

2004-Montgomery's Player of the Year...Led the team with 103 hits and 51 runs scored despite his season being cut short with a knee injury on 7/27....Reached base safely via hit or walk in 24 of 25 games during the month of June including a 10-game hit streak 6/11-23 (.500, 19-for-38)...Selected as the BC Powder Southern League Hitter of the Week June 18-24...Carried a .347 (25-for-72) average driving in 28 runs with runners in scoring position for the year...Collected 4 hits 5/4 vs. JAX including the walk-off, RBI single...Named the organization's best defensive infielder by Baseball America. 2003 Stole 33 bases, tied for 3rd most in the organization...recorded a 15-game hitting streak 8/15-8/31...hit .448 (26-for-58) over the stretch raising his average 117 points...tied for 6th most errors among minor league second basemen with 27. 2002 Fied for organization lead with 37 stolen bases (also Ryan Freel)... Stole 3 bases April 23 @ Delaware and went 5-for-5 vs. Savannah - both Rays organization bests. 2001 Had a 18-game hit streak, (28-83, .337), 8/2-25, tied for the longest in the organization in 2001 with Bakersfield's Matt Diaz...scored a run in 8 straight games 8/16-24 (12 runs total)...Turned the most double plays (16) by a shortstop in the NYPL.

Year	Club	AVG	G	AB	R	Н	2B	3B	HR	RBI	SH	SF	НВ	ВВ	IBB	SO	SB	CS	GDP	SLG	OBP	Е
2001	Hudson Valley	.278	55	234	36	65	14	3	1	25	3	2	3	15	1	26	6	3	5	.376	.327	22
2002	Charleston	.267	127	475	60	127	14	5	2	49	2	6	4	41	0	59	37	16	9	.331	.327	19
2003	Bakersfield	.281	102	384	53	108	19	0	1	53	2	9	2	41	2	61	32	9	7	.339	.346	23
	Orlando	.316	30	114	15	36	3	1	1	6	1	0	0	3	0	22	1	2	2	.386	.333	4
2004	Montgomery	.287	94	359	51	103	20	5	3	30	6	2	1	32	1	60	7	7	3	.396	.345	10
Minor	League Totals	.280	408	1566	215	439	70	14	8	163	14	19	10	132	4	228	83	37	26	.358	.336	78

PATRICK COTTRELL

3B

Born: 3/16/82 HT: 5'11" WT: 170 B/TR/R

Birthplace: Mobile, AL Residence: Chatom. AL

Acquired: Rays' 33rd round pick in the 2004 June Draft SigningScout:Skip Bundy

2004-Had a team-high 68 hits including 19 doubles...tied for 4th most in the league, while driving in a team-most 36 runs...Scored a run in 10 straight games 6/20-30...Led all NYPL 3rdbasemen with 130 assists.

Year	Club	AVG	G	AB	R	Н	2B	3B	HR	RBI	SH	SF	НВ	ВВ	IBB	so	SB	CS	GDP	SLG	OBP	Е
2004	Hudson Valley	222	56	180	19	40	7	2	5	20	0	0	2	14	0	48	3	1	2	367	286	-5

CHAD COWARD

RHP

Born: 9/10/78 **HT:** 6'3" **WT:** 181 B/TR/R



ResidenceSt. Petersburg, FL

Acquired: Rays' 14th round choice of 2000 June Draft Signing Scout: Jonathan Bonifay

2003-2004 Missed both seasons following shoulder surgery... 2002 Led AA Orlando with 9 wins and a 2.98 ERA... Won 8 straight decisions from 7/14/01-6/9/02. 2001 Named Rays Minor League Pitcher of the Month for May (0-1, 0.56, 16.0-IP, 10-H, 19-SO, 4-BB)...Allowed only 1HR in 77.1 IP...Tossed 13.0 consecutive scoreless innings 5/2-26 over 7 appearances.

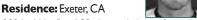
Year	Club	W - L	ERA	G	GS	CG	SHO	SV	IP	Н	R	ER	HR	НВР	ВВ	IBB	so	WP	BK
2000	Princeton	2 - 1	2.08	6	6	0	0	0	30.1	27	13	7	1	1	16	0	41	4	0
	Hudson Valley	2 - 3	4.28	6	6	1	0	0	33.2	34	22	16	1	2	14	0	31	5	0
2001	Charleston	0 - 0	0.90	5	0	0	0	0	10.0	11	3	1	0	0	4	2	13	1	0
	Bakersfield	2 - 2	2.00	32	4	0	0	3	67.1	59	20	15	1	1	22	2	65	2	0
2002	Orlando	9 - 4	2.98	37	3	0	0	0	87.2	82	38	29	6	2	33	2	60	4	0
2003								Di	d Not Pite	ch-Injur	ed								
2004								Di	d Not Pite	ch-Injur	ed								
Minor	Loague Totale	15 10	2 67	20	10	- 1	n	2	220.0	212	96	68	٥	6	20	6	210	16	Λ

STEVE COX

ΙB

Born: 10/31/74 **HT:** 6'4" **WT:** 228 B/TL/L

Birthplace: Delano, CA



Acquired: Signed as a free agent on Nov. 8, 2004... Was Rays' 23rd round choice from the Oakland Athletics in the 1998 Expansion Draft

Signing Scout: Craig Wallenbrock (Athletics)

2004-Signed with the St. Louis Cardinals and attended spring training...Outrighted 3/16 and elected free agency...Did not play a regular season game...2003-Had his contract purchased by the Yokohama Bay Stars of the Japanese Central League...Played in just 15 games and had 50 at-bats with I HR and 7 RBI when he underwent arthroscopic surgery on his right knee...2002-Drove in a career high 72 RBI, including 28 go-ahead or game-tying RBI, as TB's regular first baseman...Hit in a career-high 12 straight games 6/20-7/4 (.367, 18-49)...2001-Started 83 games with the Rays belting a career-high 12 home runs (3rd on the club), all off right handers...Committed just I error in the OF and went errorless in 535 chances at IB...Went on the DL 8/6-22 with a lower back strain...2000-Named Rays most outstanding rookie by the Tampa Bay chapter of the BBWAA as he spent the whole year in the majors...Made his first Opening Day roster...Led AL rookies with 46 walks and set the club rookie record (prev-Bobby Smith 34 in '98)...Also, led AL rookies in pinch-hitting with a .33 avg. (7-21)...Belted his first ML home run 5/26 vs. SEA...Hit his first grand slam 6/7 vs. TOR (off Kelvim Escobar)...His .305 average at home was 2nd on the club to Greg Vaughn (.308)... 1999-Spent the entire season at Durham, joined the Rays 9/18 and made his Major League debut the following night doubling in his first AB... Was the International League's MVP (first in Durham history) leading the league in hitting, RBI, hits, runs, doubles, slugging percentage and extra-base hits (78)...Named Devil Rays Minor League Player of the Year, led the organization in average and RBI...Named TOPPS IL Player of the Year, a member of Baseball America's Minor league All-Star team and Best Defensive First Baseman by Baseball America...127 RBI led AAA and was the 4th highest in all of the minors... 1998-Selected by the Rays in the 23rd round of the 1998 Expansion Draft...At Triple-A Durham, he left the game Opening Day with a right hamstring pull...Returned 4/26 hitting safely in his first 5 games back and 12 of 14...Belted a 9th-inning, game-winning 3-Run HR 8/I against Columbus... 1997-Led Edmonton (AAA) in RBI (93), games (131), at-bats (467) and a league-high walks (88) as the Trappers won the Pacific Coast League pennant... 1996-Hit .281 in 104 games with Huntsville (AA) when his season

was cut short with a back injury...Hit safely in 24 of his last 25 games including a 20-game hit streak (.387, 29-75) when he went down... 1995-Named the Athletics' Organizational Player of the Year by Baseball America and the A's Minor League Player of the Year...Led the California League in HR (30) and RBI (110-2nd in all of minor leagues)...Hit 3 HR with 8 RBI 6/7 vs. Bakersfield... 1994-Played with West Michigan appearing at a position other than first base for the first time with 8 games in the outfield...Fractured his right orbital bone and was on the DL 5/28-7/3... 1993-Appeared in just 15 games for Southern Oregon (Northwest League) before a season ending injury to his right hand... 1992-Selected by the Oakland Athletics in the 5th round of the 1992 June Draft...Made his pro debut with Arizona League Champion Scottsdale...Led the team and ranked 2nd in the league with 35 RBI.

Year	Club	AVG	G	AB	R	Н	2B	3B	HR	RBI	SH	SF	НВ	ВВ	IBB	SO	SB	CS	GDP	SLG	OBP	Е
1992	Athletics	.234	52	184	30	43	4	1	1	35	0	2	3	27	1	51	2	1	2	.283	.338	11
1993	South Oregon	.316	15	57	10	18	4	1	2	16	0	2	0	5	0	15	0	0	0	.526	.359	2
1994	West Michigan	.241	99	311	37	75	19	2	6	32	1	3	4	41	3	95	2	6	5	.373	.334	10
1995	Modesto	.298	132	483	95	144	29	3	30	110	0	10	14	84	6	88	5	4	12	.557	.409	17
1996	Huntsville	.281	104	381	59	107	21	1	12	61	2	3	6	51	6	65	2	2	10	.436	.372	15
1997	Edmonton	.274	131	467	84	128	34	1	15	93	2	9	2	88	4	90	1	3	16	.448	.385	10
1998	Durham	.253	119	430	64	109	23	2	13	67	2	5	2	56	6	100	3	4	9	.407	.339	7
1999	Durham	.341	134	534	107	182	49	4	25	127	0	6	5	67	11	74	3	3	12	.588	.415	5
	TAMPA BAY	.211	6	19	0	4	1	0	0	0	0	0	0	0	0	2	0	0	2	.263	.211	0
2000	TAMPA BAY	.283	116	318	44	90	19	1	11	35	0	1	5	45	2	47	1	2	9	.453	.379	8
2001	TAMPA BAY	.257	108	342	37	88	22	0	12	51	0	2	10	24	0	75	2	2	11	.427	.323	1
	Orlando	.214	4	14	2	3	1	0	1	3	0	0	0	2	1	1	0	0	0	.500	.313	1
2002	TAMPA BAY	.254	148	560	65	142	30	1	16	72	0	6	7	60	5	116	5	0	15	.396	.330	7
2003	Yakohama	.200	15	50	5	10	1	0	1	7	0	0	0	7	0	17	0	0	3	.280	.298	1
2004										oid Not	Play											
Minor	League Totals	.283	790	2861	488	809	184	15	105	544	7	40	36	421	32	579	18	23	66	.468	.377	78
Major	League Totals	.262	378	1239	218	324	72	2	39	158	0	9	22	129	7	240	8	4	37	.417	.340	16

BOB CRAMER

LHP

Born: 10/28/79 HT: 6'1" WT: 193 B/TL/L

Residence Anaheim, CA

Birthplace: Anaheim, CA **Acquired:** Signed as a free agent on April 18, 2003 SigningScout:Craig Weissmann

2003 Began career with 6.2 scoreless innings over a 5-game stretch...allowed just 2 earned runs in his first 22.1 innings of work split between Hudson Valley and Bakersfield (9G, 0.81 ERA).

Year	Club	W - L	ERA	G	GS	CG	SHO	SV	IP	Н	R	ER	HR	НВР	ВВ	IBB	SO	WP	BK
2003	Hudson Valley	0 - 1	1.69	5	2	0	0	1	10.2	9	2	2	1	0	1	0	6	0	0
	Bakersfield	0 - 0	3.55	5	0	0	0	0	12.2	10	6	5	1	0	5	0	10	0	0
2004	Charleston	6 - 4	3.32	35	0	0	0	4	62.1	52	27	23	4	4	12	0	48	6	1
Minor	League Totals	6 - 5	3.15	45	2	0	0	5	85.2	71	35	30	6	4	18	0	64	6	1



JASON CROMER

LHP

R/TR/I Born: 12/11/80 **HT:** 6'4" **WT:** 226

Residence:Des Moines, IA Birthplace: Des Moines, IA

Acquired: Rays' 11th round choice of the 1999 June Draft SigningScout:Steve Foster

2004-Led Montgomery with 26 starts and 147.1 IP...Was one of just five pitchers in the SL to toss two complete games, including the Biscuits' lone complete-game shutout of the season...Tied for 2nd in the league with 11 losses. 2003 Lost 14 games allowing 203 hits, both organization highs...losses were tied for 3rd most in the minor leagues... one of only two pitchers in minor leagues to lose more than 13 games and give up more than 200 hits. 2002-Named Hudson Valley Pitcher of the Year. 2001 Named Pitcher of the Month for August with Princeton (2-0, 1.59, 4-ER, 18-SO, 8-BB). He and brother Nathan are one of two sets of twins drafted in the same draft by the same team (1990, Mark and Michael Mimbs-Dodgers).

Year	Club	W - L	ERA	G	GS	CG	SHO	SV	IP	Н	R	ER	HR	HBP	ВВ	IBB	SO	WP	BK
1999	Princeton	1 - 5	7.46	11	8	0	0	0	41.0	69	45	34	6	3	14	0	26	9	0
2000	Princeton	3 - 4	3.95	13	13	0	0	0	70.2	88	36	31	5	3	15	0	50	4	0
2001	Princeton	2 - 0	1.59	5	2	0	0	0	22.2	14	5	4	2	0	8	0	18	2	0
2002	Charleston	1 - 1	3.63	8	1	0	0	0	22.1	29	18	9	4	3	6	0	16	2	0
	Hudson Valley	3 - 6	3.81	15	14	1	0	0	75.2	87	45	32	4	2	15	0	53	5	0
2003	Charleston	2 - 9	3.32	21	21	0	0	0	119.1	164	67	44	4	4	30	0	62	9	0
	Orlando	1 - 5	5.71	6	6	0	0	0	34.2	39	27	22	3	2	14	1	16	0	0
2004	Montgomery	9 - 11	4.15	27	26	2	1	0	147.1	180	79	68	8	4	46	1	86	4	1
Minor	League Totals	22 - 41	4.11	106	91	3	1	6	533.2	670	322	244	36	21	148	2	327	35	1

NATHANCROMER

LHP

Born: 12/11/80 HT: 6'4" WT: 215 B/TL/L

Birthplace: Des Moines, IA Residence:Des Moines, IA

Acquired: Rays' 10th round choice of the 1999 June Draft

Signing Scout: Steve Foster

2003 Allowed just one home run (4/11) in 62.1 innings of work...was his first home run allowed since Sept. 2, 2001...did not allow an ER between 5/31 and 7/16, 12 games (19.2 IP)...2001-Led the NYPL in starts (15) and hits allowed (94).

· He and brother lason are one of two sets of twins drafted in the same draft by the same team (1990, Mark and Michael Mimbs-Dodgers).

Year	Club	W - L	ERA	G	GS	CG	SHO	SV	IP	Н	R	ER	HR	HBP	ВВ	IBB	so	WP	ВК
1999	Princeton	0 - 4	11.44	13	7	0	0	0	39.1	72	69	50	7	1	33	1	28	10	1
2000	Hudson Valley	2 - 7	5.97	13	13	0	0	0	60.1	63	57	40	3	4	29	0	45	6	0
2001	Hudson Valley	4 - 3	3.99	15	15	0	0	0	79.0	94	38	35	6	0	24	0	39	8	0
2002	Charleston	0 - 1	5.23	3	3	0	0	0	10.1	14	6	6	0	0	2	0	4	1	0
2003	Charleston	3 - 2	3.47	43	1	0	0	3	62.1	71	29	24	1	4	17	1	54	3	1
2004	Bakersfield	2 - 3	6.16	37	1	0	0	0	68.2	112	57	47	10	1	26	0	43	7	1
Minor	League Totals	11 - 20	5.68	124	40	0	0	22	320.0	426	256	202	27	10	131	2	213	35	2

ALEX CROOKS

IB

Born:6/28/84 HT: 6'2" WT: 235 B/TL/L

Birthplace:Baldwin, CA Residence:Baldwin, CA

Acquired: Rays' 26th round pick in the 2004 June Draft SigningScout: Rich Aude

Club AVG 2B 3B HR RBI SH SF HBP BB IBB SO SB CS GDP SLG OBP E 2004 Princeton .151 34 5 0 1 8 1 0 0 14 1 24 0 0 2 .237 .262 6

ANEUDICUEVAS

INF

Born:10/6/81 HT:6'1" WT: 182 B/TR/R





Signing Scouts: Julio Linares and Sergio Beltre (Asros)

2004-Collected a career-high 3 doubles and 5 RBI 5/I at Capital City. 2003 Hit in a career-long 12 straight games 8/10 – 8/27 tallying seven extra-base hits and nine RBI over the stretch.

Year	Club	AVG	G	AB	R	Н	2B	3B	HR	RBI	SH	SF	НВР	ВВ	IBB	SO	SB	CS	GDP	SLG	OBP	E
1999	DSL-Astros	.115	22	61	8	7	1	0	0	3	1	0	2	6	0	24	0	1	0	.131	.217	-
2000	DSL-Astros	.201	66	224	32	45	11	3	0	20	3	2	4	27	1	63	10	7	8	.277	.296	-
2001	Martinsville	.283	57	173	23	49	9	1	1	16	1	0	6	12	0	57	8	7	3	.364	.351	15
2002	Lexington	.355	8	31	4	11	2	1	0	5	0	0	0	3	0	7	1	1	0	.484	.412	2
	Tri-City	.250	36	116	17	29	1	1	3	13	0	0	1	9	0	42	3	3	2	.353	.310	3
2003	Hudson Valley	.260	68	223	31	58	17	6	4	25	0	0	2	23	0	77	5	2	3	.444	.335	18
2004	Charleston	.214	46	154	21	33	8	1	3	21	1	1	1	13	0	60	4	2	3	.338	.278	13
	Bakersfield	.182	5	11	1	2	0	0	1	2	0	0	0	4	0	6	1	1	0	.455	.400	3
Minor	League Totals	.236	308	993	137	234	49	13	12	105	6	3	16	97	1	336	32	24	19	.347	.313	54

SHAUN CUMBERLAND

OF

Born:8/1/84 HT: 6'2" WT: 185 B/T L/R

Birthplace:Mobile,AL ResidencePace, FL

Acquired: Rays' 10th round choice in the 2003 June Draft SigningScout:Skip Bundy

2004-Led Renegades with a .329 average and a .439 slugging percentage...Hit in 9 straight games 7/30-8/8 (.429, 15-for-35 with 5 multi-hit games). 2003+Named Princeton Player of the Year...led team with nine triples, 55 hits and 79 total bases.

Year	Club	AVG	G	AB	R	Н	2B	3B	HR	RBI	SH	SF	НВ	ВВ	IBB	so	SB	CS	GDP	SLG	OBP	E
2003	Princeton	.252	62	218	28	55	11	5	1	32	0	3	2	19	0	41	13	3	4	.362	.314	2
2004	Hudson Valley	.329	50	164	25	54	7	4	1	11	0	0	1	11	2	23	9	1	2	.439	.375	6
Minor	League Totals	285	112	382	53	109	18	9	2	43	0	3	3	30	2	64	21	4	6	395	.340	8

CHRIS CUNNINGHAM

OF

Born:8/24/82 **HT:** 6'1" **WT:** 200 **B/T** R/R

Birthplace:Homewood, IL Residence:Homewood, IL

Acquired: Rays' 12th round pick in the 2004 June Draft

SigningScout: Tom Couston

2004-Hit safely in his first 5 games...recorded 4 RBI 7/9 & 8/29...Played in a team-high 55 games, drew a team-most 23 walks and tied for team lead with 31 runs scored.

 Year
 Club
 AVG
 G
 AB
 R
 H
 2B
 3B
 HR
 RBI
 SH
 SF
 HB
 BB
 IBB
 SO
 SB
 CS
 GDP
 SLG
 OBP
 E

 2004
 Princeton
 .259
 55
 174
 31
 45
 8
 2
 4
 36
 0
 5
 9
 23
 1
 45
 1
 5
 7
 .397
 .365
 16



MICHAELCURRY

OF

Born:2/15/77 **HT:** 5'10" **WT:** 200 **B/T** L/R

Birthplace: lacksonville, FL Residence: lacksonville, FL

Acquired: Signed as a free agent Dec. 22, 2004 Signing Scout: Balos Davis (Royals)

2004-Signed as a free agent by the Red Sox, assigned to AAA Pawtucket, hit .262 in 50 games before being released June 28...Signed with Texas 7/2 and spent remainder of year with AA Frisco (.271,3 HR)...2003-Selected by the Seattle Mariners in the Rule 5 minor league draft on 12/16/02...spent season with AA San Antonio...Hit .276 with a career-high 30 doubles and 10 triples...2002- Started season in Mets organization, released on 6/22...signed by Reds 6/28...Batted a combined .279 with 64 runs scored...Reached base safely in 23 of 28 games with Single-A Stockton...2001- Aqcuired by the New York Mets in exchange for OF Endy Chavez on March 30, 2001...Belted a career-high 6 HR combined between Norfolk (AAA) and Binghamton (AA)...2000-With Wichita (AA), led the Texas League with 52 steals and was third with 94 walks and 104 runs scored...1999-Began year with Charleston (A), named to All-Star squad...Led the league with a .413 OBP, 3rd with 61 stolen bases and 6th with a .311 avg. earning a promotion to AA Wilmington...1998-Seleceted by the Kansas City Royals in the 6th round of the 1998 June Draft...Was third in the Northwest League with 30 stolen bases.

Year	Club	AVG	G	AB	R	Н	2B	3B	HR	RBI	SH	SF	НВ	ВВ	IBB	SO	SB	CS	GDP	SLG	OBP	Е
1998	Spokane	.251	67	227	53	57	8	2	1	25	2	6	3	46	2	41	30	7	1	.317	.376	4
1999	Charleston-WV	.311	85	318	70	99	13	3	0	25	6	3	9	48	0	58	61	13	4	.371	.413	1
	Wilmington	.230	54	200	31	46	4	2	1	16	3	2	1	34	1	39	24	9	2	.285	.342	0
2000	Wichita	.289	123	461	104	133	18	6	4	52	4	2	5	94	2	99	52	16	4	.380	.413	5
2001	Norfolk	.121	12	33	3	4	0	0	1	1	1	0	0	10	0	17	2	1	0	.212	.326	0
	Binghamton	.290	107	400	65	116	16	4	5	28	1	2	5	40	1	100	24	16	4	.388	.360	2
2002	Norfolk	.293	26	92	12	27	4	0	0	4	0	1	1	15	0	18	4	4	2	.337	.394	0
	Binghamton	.273	31	99	16	27	4	2	1	8	0	0	0	13	1	24	3	1	2	.384	.357	0
	Chattanooga	.194	26	72	12	14	0	0	0	3	3	0	0	15	0	18	5	1	1	.194	.333	0
	Stockton	.330	28	106	24	35	7	3	1	13	2	2	0	16	0	16	5	4	1	.481	.411	2
2003	San Antonio	.276	134	518	89	143	30	10	3	52	2	7	6	67	0	116	58	11	4	.390	.361	7
2004	Pawtucket	.262	50	164	29	43	5	0	0	16	0	2	2	24	1	43	12	4	5	.293	.359	1
	Frisco	.271	54	199	38	54	7	0	3	17	0	0	1	20	1	44	20	6	1	.352	.341	2
Minor	League Totals	.276	797	2889	546	798	116	32	20	260	24	27	33	442	9	633	300	93	31	.359	.375	24

WADE DAVIS

RHP

Born: 9/7/85 HT: 6'5" WT: 220 B/T R/R

Birthplace:Lake Wales, FL Residence:Lake Wales, FL

Acquired: Rays' 3rd round pick in the 2004 June Draft SigningScout: Kevin Elfering

2004-Started a team-high 13 games throwing a team-most 57.2 innings...Named Rays minor league pitcher of the month for July (3-1, 3.03 ERA, 3bb, 26so).

 Year
 Club
 W - L
 ERA
 G
 GS
 CG
 SHO
 SV
 IP
 H
 R
 ER
 HR
 HBP
 BB
 IBB
 SO
 WP
 BM

 2004
 Princeton
 3 - 5
 6.09
 13
 13
 0
 0
 0
 57.2
 71
 46
 39
 8
 2
 19
 0
 38
 3
 0

JAIRO DE LA ROSA

INF

Born:9/8/85 **HT:** 6'2" **WT:** 170 **B/T** R/R

Birthplace:La Victoria, DR ResidenceSanto Domingo, DR

Acquired: Signed as a non-drafted free agent on July 27, 2002 Signing Scout: Rudy Santin

Year Club AVG G AB R H 2B 3B HR RBI SH 5F HB BB IBB SO SB CS GDP SLG OBP E

2004 Princeton .295 46 146 26 43 4 4 4 22 2 1 7 5 0 43 3 3 2 .459 .346 22

EPIFANIO DE LEON

Born: 1/5/86

HT: 6'5" WT: 205 B/TR/R

Residence Azua, DR Birthplace: Azua, DR

Acquired: Signed as a non-drafted free agent on Oct. 7, 2004 Signing Scout: Junior Ramirez

RICHARDDE LOS SANTOS

RHP

OF

HT: 6'|" **WT:** 170 Born: 6/1/84 B/TR/R

Residence: Elias Pina, DR Birthplace:Comendador, DR

Acquired: Via the Rule V Draft (AAA Phase) from the Cleveland Indians on Dec. 13, 2004 **Signing Scout:** Rene Gayo (Indians)

2002-Missed season after undergoing "Tommy John" surgery 5/1. 2001-Signed by Cleveland as a non-drafted free agent 12/27/00...Spent first season with the Cleveland Dominican Summer League team going 6-2 with a 1.58 ERA.

Year	Club	W - L	ERA	G	GS	CG	SHO	sv	IP	Н	R	ER	HR	НВР	ВВ	IBB	so	WP	вк
2001	DSL Cleveland	6 - 2	1.58	13	13	0	0	0	80.0	67	17	14	1	1	13	0	41	3	1
2002								Di	d Not Pla	ıy-Injure	ed								
2003	Burlington	3 - 4	6.41	12	0	0	0	1	39.1	45	32	28	3	3	10	0	40	4	0
2004	Mahoning Valley	1 - 5	5.26	13	9	0	0	0	51.1	53	34	30	2	6	19	0	45	2	1
Minor	League Totals	10 - 11	3.80	38	22	0	0	1	170.2	165	83	72	6	10	42	0	126	9	2

NICK DEBARR

RHP

Born: 8/24/83 HT: 6'4" WT: 225 B/TR/R

Residence Pleasanton, CA Birthplace: Hayward, CA

Acquired: Rays' 14th round draft choice of 2002 June Free Agent Draft

SigningScout: Hank King

2004-Made 10 starts to begin the season (1-4, 5.32) before moving to the bullpen for remainder of the year (0-0, 4.09)...Earned his first career save 7/7 at Lancaster (1.0-IP, I-BB). 2003-Tied for 2nd-most wins in the organization...had the 4th-most strikeouts among Rays' pitchers with 105...allowed at least one run in each start except one (5/5 vs.Ashville)...set a career high with nine strikeouts 7/30 vs. Greensboro and tied it on 8/29 at Savannah.

Year	Club	W - L	ERA	G	GS	CG	SHO	sv	IP	Н	R	ER	HR	HBP	ВВ	IBB	SO	WP	ВК
2002	Princeton	3 - 1	4.71	11	6	0	0	0	49.2	60	31	26	5	4	12	1	31	4	1
	Hudson Valley	1 - 2	4.24	4	3	0	0	0	17.0	18	8	8	2	3	2	0	15	4	0
2003	Charleston	11 - 7	4.15	27	20	2	0	0	138.2	149	77	64	8	10	40	2	105	10	3
2004	Bakersfield	1 - 4	4.91	26	10	0	0	1	66.0	59	41	36	6	8	55	0	45	13	0
Minor	League Totals	16 - 14	4.44	68	39	2	0	6	271.1	286	157	134	21	25	109	3	196	31	4

EDUARDO DELACRUZ

RHP

Born:10/6/81 WT: 161 B/TR/R HT: 6'3"

Birthplace: Azua, DR Residence Pueblo Nuevo, Azua, DR

SigningScout:Rudy Santin Acquired: Signed as a free agent on Aug. 2, 2000

• 2001 Led the Dominican Summer League with 129 strikeouts.

Year	Club	W - L	ERA	G	GS	CG	SHO	SV	IP	Н	R	ER	HR	НВР	ВВ	IBB	so	WP	ВК
2001	DSL-Devil Rays	8 - 3	1.88	13	13	3	0	0	91.0	58	33	19	3	2	49	0	129	15	0
2002	02 Did Not Pitch																		
2003	Princeton	1 - 3	5.66	9	4	0	0	0	20.2	22	15	13	3	2	13	0	14	2	0
2004	Hudson Valley	3 - 6	3.91	15	14	0	0	1	69.0	54	34	30	6	8	31	0	65	8	1
Minor	League Totals	12 - 12	3.09	37	31	3	0	1	180.2	134	82	62	12	12	93	0	208	25	1



JOSE DE LA CRUZ

RHP

Born:9/23/83 **WT:** 206 B/TR/R

Birthplace:Bajos de Haina, DR Residence: Haina, DR

Acquired: Signed as a free agent on November 20, 2002 SigningScout: Rudy Santin

2004-Did not allow a home run in 41.0 IP...Was 7-for-7 in save opportunities...Worked a career-high 4.0 innings of relief 7/17 at Burlington fanning a career-high 6.

Year	Club	W - L	ERA	G	GS	CG	SHO	SV	IP	Н	R	ER	HR	НВР	ВВ	IBB	so	WP	ВК
	Princeton	0 - 2	1.33	15	1	0	0	1	27.0				1	1	9	0	15	4	0
2004	Hudson Valley	2 - 0	1.10	17	0	0	0	7	41.0	28	8	5	0	1	11	0	42	6	1_
Minor	League Totals	2 - 2	1.19	32	1	0	0	8	68.0	53	16	9	1	2	20	0	57	10	1

LUIS DE PAULA

Birthplace:Santo Domingo, DR

INF

Born: 12/11/82 HT: 5'11"WT: 174 B/TR/R

ResidenceSanto Domingo, DR

Acquired: Signed as a free agent on August 31, 1998 SigningScout: Rudy Santin

2004-Tied his career high with an 11-game hitting streak 6/15-26...Hit .326 over the season's final month to raise his average to .293 tying his career high. 2003 Singled, doubled, homered, drove in two runs and scored four times 4/8 against Stockton. 2002-T-3rd in minor league baseball with 41 errors. 2001 Became the fourth player in Rays organization to hit for the cycle 7/21 @ Mahoning Valley (Matt Diaz-2000, Jose Guillen-2000, Matt Quatraro-1997)...the home run was the first in his professional career...Led the NYPL with 303 at-bats and ranked second with six triples...Recorded the most assists for a shortstop in the NYPL...Had an 11-game hit streak 7/4-15 (17-49, .347) raising his average 70 points (.200 to .270).

Year	Club	AVG	G	AB	R	Н	2B	3B	HR	RBI	SH	SF	НВ	ВВ	IBB	SO	SB	cs	GDP	SLG	ОВР	E
2000	Princeton	.293	30	116	9	34	8	0	0	10	1	2	0	7	1	26	1	3	5	.362	.328	13
2001	Hudson Valley	.234	70	303	42	71	12	6	7	26	5	0	1	19	0	54	6	3	6	.383	.282	16
2002	Charleston	.232	125	466	52	108	23	3	3	47	10	6	3	23	0	100	11	7	15	.313	.269	41
2003	Bakersfield	.258	119	419	50	108	20	0	3	46	7	3	4	23	0	99	9	8	6	.327	.301	35
2004	Bakersfield	.293	94	372	60	109	18	3	3	39	14	1	4	28	1	79	30	12	10	.382	.348	8
Minor	League Totals	.257	438	1676	213	430	81	12	16	168	37	12	12	100	2	358	57	33	42	.348	.301	113

NATE DION



Born: | | / | 3/8 | HT: 6'3" WT: 195 B/TR/R

Birthplace:Oklahoma City, OK Residence Farmington, MN

Acquired: Rays' 15th round choice of 2000 June Draft **SigningScout:**Fernando Arrango

2004-Had a 4-Hit game June 17 vs. Savannah...Belted a game-tying, pinch-hit grand slam in the 7th inning 8/5 at Capital City. 2003 Hit a Renegades-record 10 triples, 2nd-most in the NYPL. 2002-Hit .319 (53/166) at home and .145 (20/138) on the road....led Charleston with 106 strikeouts in only 91 games. 2001 Named Hudson Valley's Player of the Month for August (.321, 18/56, 8R, 5RBI)...Had a 5-hit game 8/18 @ Batavia.

Year	Club	AVG	G	AB	R	Н	2B	3B	HR	RBI	SH	SF	НВ	ВВ	IBB	SO	SB	CS	GDP	SLG	OBP	E
2000	Princeton	.174	50	155	18	27	4	1	1	6	0	2	2	14	0	51	1	1	3	.232	.249	3
2001	Hudson Valley	.221	52	172	18	38	5	3	1	9	2	0	3	9	0	54	0	2	0	.302	.272	5
2002	Charleston	.240	91	304	26	73	5	4	3	18	8	0	1	12	2	106	6	2	4	.313	.271	8
2003	Charleston	.282	39	124	16	35	3	1	3	14	2	1	1	5	0	34	9	3	2	.395	.313	4
	Hudson Valley	.243	39	144	21	35	4	10	0	8	0	0	4	12	0	43	7	0	3	.410	.319	5
2004	Charleston	.220	79	245	27	54	9	1	2	23	1	0	5	20	0	82	14	6	1	.290	.293	6
Minor	Loague Totale	220	350	11//	126	262	30	20	10	79	12	2	16	72	2	270	27	1/	12	216	283	21

ION DOBYNS

RHP

WT: 210 B/TR/R Born: 9/8/81 **HT:** 6'2"

Residence Phoenix, AZ Birthplace:Billings, MT

Acquired: Signed as a free agent June 14, 2004 SigningScout: Milt Hill

2004-Played at three different levels in his first professional season...Did not allow an earned run over 6 appearances split between Princeton and Charleston 8/6-22 (12.1 IP).

Year	Club	W - L	ERA	G	GS	CG	SHO	SV	IP	Н	R	ER	HR	НВР	ВВ	IBB	so	WP	вк
2004	Princeton	2 - 3	2.78	11	0	0	0	0	22.2	25	11	7	1	1	10	1	20	6	0
	Hudson Valley	0 - 0	9.00	1	0	0	0	0	1.0	1	1	1	0	0	1	0	2	0	0
	Charleston	0 - 0	7.71	5	1	0	0	0	11.2	11	10	10	3	0	6	0	3	0	0
Minor	League Totals	2 - 3	4.58	17	1	0	0	0	35.1	37	22	18	4	1	17	1	25	6	0

KRIS DUFNER

INF

HT: 6'2" WT: 185 Born: 2/15/80 B/TS/R

Birthplace: Philadelphia, PA ResidencePhiladelphia, PA

Acquired: Rays' 38th round choice in the 2003 June Draft Signing Scout: Doug Witt

Year	Club	AVG	G	AB	R	Н	2B	3B	HR	RBI	SH	SF	НВР	ВВ	IBB	so	SB	cs	GDP	SLG	OBP	Е
2003	Princeton	.213	13	47	4	10	2	1	1	10	0	0	1	6	0	14	2	1	0	.362	.315	7
	Hudson Valley	.216	59	218	27	47	5	1	5	14	2	0	3	25	0	74	1	4	2	.317	.305	13
2004	Bakersfield	.198	79	268	24	53	4	3	0	23	3	1	2	22	0	73	5	0	2	.235	.263	8
Minor	League Totals	.206	151	533	55	110	11	5	6	47	5	1	6	53	0	161	8	5	4	.280	.285	28

ELIJAHDUKES

OF

Born: 6/26/84 HT: 6'2" WT: 227 B/TS/R

Residence:Tampa, FL Birthplace: Homestead, FL

SigningScout: Kevin Elfering Acquired: Rays' 3rd round choice in the 2002 June Draft

2004-Began season with a 9-game hitting streak...Hit in 48 of 58 games played with Bakersfield and reached base in all but 5 contests...Drove in 34 RBI with the Blaze and collected a run in seven straight contests 8/28-9/4 including two 4-RBI games (8/29 & 9/4)...30 steals tied for 3rdmost in the organization...Named Baseball America's number six prospect in the California League and the best athlete in the Rays organization. 2003 Stole 33 bases, tied for 3rd-most in the organization...struck out four times 5/14 against Delmarva...one of only eight SAL players with 130+ strikeouts...delivered the 10th-inning, game-winning, "walk-off," 2-run home run 5/31 against Savannah, his first career homer...belted two home runs 7/16 against Hickory, his first career multi-home run game...named the best defensive outfielder in the organization by Baseball America... Was voted by USA Today the best high school two-sport athlete in 2002 for Jefferson High School in Tampa, Florida...Had a scholarship to play football at North Carolina State University.

Year	Club	AVG	G	AB	R	Н	2B	3B	HR	RBI	SH	SF	НВР	ВВ	IBB	SO	SB	cs	GDP	SLG	OBP	Ε
2003	Charleston	.245	117	383	51	94	17	4	7	53	4	3	10	45	1	130	33	11	5	.366	.338	7
2004	Charleston	.288	43	163	26	47	12	2	2	15	0	1	3	18	3	47	14	1	1	.423	.368	1
	Bakersfield	.332	58	211	44	70	16	2	8	34	1	1	5	26	1	50	16	7	1	.540	.416	2
Minor	League Totals	.279	218	757	121	211	45	8	17	102	5	5	18	89	5	227	63	19	7	.427	.366	10

GREG DUPAS RHP

Born: 1/31/84 HT: 6'6" WT: 230 B/T R/R

Birthplace: Whittier, CA Residence Riverside, CA

Acquired: Signed as a free agent on July 6, 2003 Signing Scout: Craig Weissmann

2004-Sidelined for the year after undergoing right shoulder surgery on Jan. 26.

Year	Club	W - L	ERA	G	GS	CG	SHO	SV	IP	Н	R	ER	HR	HBP	ВВ	IBB	so	WP	BK
2003	Princeton	2 - 2	5.06	10	2	0	0	0	21.1	20	14	12	3	1	13	0	22	5	0
2004		2 - 2 5.06 10 2 0 0 0 21.1 20 14 12 3 1 13 0 22 5 (Did not Pitch - Injured																	
Minor	League Totals	2 - 2	5.06	10	2	0	0	0	21.1	20	14	12	3	1	13	0	22	5	0

BILLY EVERS RHP

Born: 8/31/82 HT: 6'2" WT: 195 B/T R/R

Birthplace:Bethpage, NY Residence:New Port Richey, FL

Acquired: Selected in the 35th round of the 2004 June Draft
SigningScout: Kevin Elfering

 \bullet Is the son of Durham (AAA) manager Bill Evers.

 Year
 Club
 W - L
 ERA
 G
 GS
 CG
 SHO
 SV
 IP
 H
 R
 ER
 HBP
 BB
 IBB
 SO
 WP
 BK

 2004
 Princeton
 2 - 2
 7.53
 21
 0
 0
 0
 34.2
 24
 37
 29
 4
 1
 31
 0
 24
 10
 1

JARROD FARRELL

RHP

P

Born: 1/25/84 **HT:** 6'6" **WT:** 204 **B/T** R/R

Birthplace: New Orleans, LA Residence Boutte, LA

Acquired: Rays 20th round choice of the 2002 June Draft

SigningScout: Benny Latino

2004-Missed the entire season after undergoing right shoulder surgery 4/9. 2003 Pitched a 9-0, two-hit, CG shutout 8/31 at Jamestown walking one and striking out three...was the only CG shutout in the NYPL.

Year	Club	W - L	ERA	G	GS	CG	SHO	sv	IP	Н	R	ER	HR	НВР	ВВ	IBB	so	WP	BK
2002	Princeton	3 - 3	3.59	12	8	1	0	0	57.2	46	34	23	5	2	24	0	34	2	1
2003	Hudson Valley	3 - 3	3.70	13	12	1	1	0	73.0	71	32	30	5	1	13	1	44	3	0
2004							Di	d Not	Pitch - In	jured									
Minor	League Totals	6 - 6	3.65	25	20	2	1	0	130.2	117	66	53	10	3	37	1	78	5	1

ROBERT FINDLAY

RHP

Born: 10/14/80 HT: 6'3" WT: 225 B/T R/R

Birthplace:Toronto, Canada Residence:Mississauga, Ontario, Canada Acquired:Signed as a free agent on June 3, 2004 SigningScout: Jonathan Bonifay

2004-Missed the season due to VISA complications

JEREMYFLANAGAN

RHP

Born:4/14/81 HT:6'3" WT:215 B/T R/R

Birthplace:Berkley, CA Residence:Concord, CA

Acquired: Signed as a free agent on June 1, 2004 Signing Scout: Steve Hinton (Cubs)

2004-Opened the year playing for Edinburgh of the Independent Atlantic League...Collected 7 saves allowing just 1 ER in 10.0 IP and held opponents to a .176 average (6-34) before signing with Tampa Bay...Allowed 2 runs in his Charleston debut then tossed 10.0 straight scoreless innings over his next 5 games...Struck out a career high 7 on 8/3 against Charleston-WV.

2002-Appeared in 22 games for Northwest League Champion Boise. 2000-Selected by the Chicago Cubs in the 13th round of the 2000 June Draft... Played his first season with the Cubs of the Arizona League.

Year	Club	W - L	ERA	G	GS	CG	SHO	sv	IP	Н	R	ER	HR	НВР	ВВ	IBB	SO	WP	BK
2000	AZL-Cubs	0 - 1	5.81	9	6	0	0	1	26.1	33	19	17	2	1	15	0	20	4	0
2001								Di	d Not Pit	ch									
2002	Boise	1 - 0	3.16	22	0	0	0	1	31.1	28	18	11	0	3	11	0	25	3	1
2002 Boise 1 - 0 3.16 22 0 0 0 1 31.1 28 2003 Did Not Pitch																			
2004	Edinburg	0 - 0	0.90	10	0	0	0	7	10.0	6	2	1	0	0	8	1	9	1	0
	Charleston	4 - 1	3.86	18	5	0	0	0	44.1	43	23	19	5	4	12	0	38	2	0
Minor	League Totals	5 - 2	3.86	59	11	0	0	9	112.0	110	62	48	7	8	46	1	92	10	1

CHRIS FLINN

RHP

Born:8/18/80 **HT:** 6'2" **WT:** 197 Birthplace:Bethpage, NY

B/TR/R Residence Levittown, NY



2004-Split the season between Montgomery (AA) and Bakersfield (A)...Gave up just 4 ER in 29.2 IP with the Blaze getting the win or save in 11 of his 24 appearances...Tossed 4 wild pitches 4/24 at Mobile. 2003-Won six straight games 5/21 - 6/19...allowed 15 runs and struck out 28 over the 36.0 inning stretch. 2002:Named Pitcher of the Year at Charleston...He ranked third in the South Atlantic League with a 2.31 ERA...Threw 17 quality starts in 19 games after he was transferred from Class A Bakersfield to Charleston May 15 including his last 12 starts....Threw a 3hit CG shutout 7/12 @ Columbia with a career-high 14 strikeouts and earned Player-of-the-Week Honors, July 12-18 for the performance...Named Rays Pitcher of the Month for July (2-2, I.32ERA, 41.0-IP, 30-H, 43-SO, II-BB, 6ER)...Led Charleston with II6 strikeouts in only 19 starts. 2001 Named Pitcher of the Year at Hudson Valley... Finished 9th in the NYPL with a 2.36 ERA and led Hudson Valley with 72 strikeouts...earned Player of the Week honors in the NYPL July 30-August 5 with a 1-1 record, 1.32 ERA, 18-SO, 13.0 IP...made 7 quality starts (6.0 IP +, 3ER or less) in 10 total starts including his last six starts... struck out a season high 11,8/4 @Vermont...recognized as having the Best Breaking Ball in the Rays organization by Baseball America...Became the highest drafted player from Stony Brook University...set a school record with 121 strikeouts...ranked 6th in the nation with 12.28 strikeouts per 9.0 IP ratio....he is one of 50 collegiate pitchers all-time to eclipse the 300 mark in career strikeouts...he is the all-time leader in wins (22), strikeouts (322) and innings pitched (234.0) at Stony Brook.

Year	Club	W - L	ERA	G	GS	CG	SHO	SV	IP	Н	R	ER	HR	HBP	ВВ	IBB	SO	WP	BK
2001	Hudson Valley	3 - 4	2.36	15	10	0	0	2	68.2	54	33	18	3	3	21	0	72	12	1
2002	Bakersfield	0 - 4	8.64	7	7	0	0	0	33.1	52	36	32	9	1	17	0	22	1	1
	Charleston	8 - 6	2.31	19	19	2	1	0	128.1	103	44	33	6	7	41	1	116	7	1
2003	Bakersfield	8 - 6	4.57	24	17	2	0	0	100.1	116	65	51	8	6	35	0	79	7	1
	Orlando	1 - 2	2.57	7	4	0	0	0	21.0	15	11	6	0	0	6	0	16	1	0
2004	Montgomery	0 - 1	6.41	21	0	0	0	1	39.1	46	32	28	9	2	11	1	38	5	1
	Bakersfield	3 - 0	1.21	24	0	0	0	8	29.2	19	5	4	1	1	15	1	35	3	0
Minor	League Totals	23 - 23	3.68	117	57	4	1	11	420.2	405	226	172	36	20	146	3	378	36	5

NEAL FRENDLING

RHP

Born: 10/7/79 HT: 6'3" WT: 204 B/T R/R

Birthplace: Chicago Heights, IL Residence Largo, FL

Acquired: Rays' 16th round choice of 1998 June Draft SigningScout: Steve Foster



2004-Opened season with Durham then transferred to Montgomery before his season was cut short by an injury to his right elbow. 2003-Missed the season after undergoing two surgeries on his right shoulder. 2002-Recorded his 8th career double-digit strikeout game 8/29 @ Lake Elsinore with a season-high 11 K's. 2001-Tossed 11 quality starts in 20 opportunities...Recorded his 7th career 10+ strikeout game of his career 5/17 vs. Mudville. 2000-Led the Rays organization with 174 strikeouts and ranked fourth in ERA (3.38)...Finished 5th in the South Atlantic League in strikeouts, T-2nd in complete games (4) and starts (27)...Recorded six consecutive strikeouts in a 13-SO game 4/28 vs. Asheville...Had the 8th highest strikeout total among class A pitchers and 13th among all minor league pitchers...Had 5 games of 10+ strikeouts. 1999-New York-Penn League Pitcher-of-the-Week for August 2-8...In two starts in the 1999 New York-Penn League playoffs he had a 1-0 record, with a 1.42 ERA in 12.2 IP and a 13/1 strikeout/walk ratio.

Year	Club	W - L	ERA	G	GS	CG	SHO	sv	IP	Н	R	ER	HR	НВР	ВВ	IBB	SO	WP	BK
1999	Princeton	2 - 1	2.50	4	3	0	0	0	18.0	16	8	5	1	2	5	0	18	2	0
	Hudson Valley	3 - 1	3.10	9	9	0	0	0	49.1	39	21	17	2	4	10	0	50	3	0
2000	Charleston	8 - 8	3.38	27	27	4	0	0	157.0	137	73	59	13	10	46	0	174	13	1
2001	Bakersfield	6 - 8	4.58	20	20	0	0	0	112.0	105	62	57	8	10	38	0	107	12	0
2002	Orlando	5 - 6	4.50	22	21	0	0	0	112.0	107	67	56	14	5	65	0	69	11	2
	Bakersfield	0 - 3	5.32	4	4	0	0	0	23.2	28	15	14	2	1	15	0	21	4	0
2003								Di	d Not Pit	ch-Injui	red								
2004	Montgomery	1 - 1	7.15	6	1	0	0	0	11.1	18	10	9	1	1	2	0	7	1	0
	Durham	0 - 0	3.00	1	0	0	0	0	3.0	5	1	1	0	0	20	2	0	0	
Minor	League Totals	25 - 28	4.03	93	85	4	0	0	486.1	455	257	218	41	33	183	0	448	46	3

FERNANDOFRIAS

OF

Born: 9/27/81 HT: 6'1" WT: 175 B/T R/R

Birthplace: San Pedro de Macoris, DR Residence: Miami, FL

Acquired: Signed as a free agent on July 10, 1999 Signing Scout: Rudy Santin

2004-Went 4-for-4 (2-HR) and scored 4 runs 8/29 against New Jersey, was his first career multi-home run game...Walked just 3 times in 109 plate appearances.

Year	Club	AVG	G	AB	R	Н	2B	3B	HR	RBI	SH	SF	HBP	ВВ	IBB	SO	SB	CS	GDP	SLG	OBP	Е
2000	DSL Devil Rays	.252	63	222	29	56	7	0	1	16	3	1	3	15	0	52	12	11	3	.297	.307	-
2001	DSL Devil Rays	.231	63	225	29	52	9	5	4	35	2	1	3	18	0	56	10	5	5	.369	.296	-
2002	Princeton	.185	36	130	12	24	5	3	2	12	0	0	1	12	0	60	1	2	2	.315	.259	2
2003	Princeton	.260	41	127	20	33	7	4	1	14	0	0	0	12	0	47	5	3	0	.402	.324	7
2004	Hudson Valley	.214	38	103	12	22	2	4	3	14	2	1	0	3	0	31	1	0	0	.398	.234	2
Minor	League Totals	.232	241	807	102	187	30	16	11	91	7	3	7	60	0	246	29	21	10	.349	.290	11

T.A. FULMER RHP

HT: 6'3" WT: 205 **Born:** 1/14/80 B/TR/R

ResidenceCharleston, SC Birthplace: Houston, TX

Acquired: Selected in the Rule 5 draft (AAA phase) from the Seattle Mariners Dec. 12, 2004 **SigningScout:** Craig Bell (Mariners)

2004-Played at three levels, Inland Empire (A), San Antonio (AA) and Tacoma (AAA)...Earned two saves and did not allow a run with Tacoma in 3 appearances (6.0 IP). 2003-Set the Wisconsin single season record with a 2.58 ERA, 8th in the Midwest League, and was tied for the league lead with 5 complete games, third with 167.2 IP and fifth with 130 strikeouts... Fanned a career-high 10 batters 6/29 at Clinton in a complete-game loss. 2002-Selected by Seattle in the 13th round of the 2002 June Draft...Made 4 starts (1-0, 2.25) and 8 relief appearances (0-2, 4.73)...Graduated from the Citadel in 2002...Led the Bulldogs with 96 strikeouts and tossed the school's 5th no-hitter 3/29 vs. East Tennessee State (9.0ip, 0h, 0r, 0er, 2bb, 14k).

Year	Club	W - L	ERA	G	GS	CG	SHO	SV	IP	Н	R	ER	HR	НВР	ВВ	IBB	SO	WP	BK
2002	Everett	1 - 2	3.24	12	4	0	0	0	33.1	35	16	12	2	2	9	0	34	2	0
2003	Wisconsin	9 - 8	2.58	27	27	5	0	0	167.2	154	60	48	5	5	37	0	130	4	0
2004	Inland Empire	6 - 7	5.16	17	17	1	0	0	96.0	109	61	55	7	5	21	0	86	6	0
	San Antonio	0 - 2	5.58	9	4	0	0	0	30.2	33	21	19	2	2	12	1	31	2	1
	Tacoma	0 - 0	0.00	3	0	0	0	2	6.0	2	0	0	0	0	3	0	4	0	0
Minor	League Totals	16 - 19	3.61	68	52	6	0	2	333.2	333	158	134	16	14	82	1	285	14	1

AARON GANGI

LHP

Born: 12/7/81 HT: 6'3" WT: 190 B/T L/L

Birthplace:San Diego, CA Residence Ashland, OH

Acquired: Rays' 14th round choice of the 2003 June Draft SigningScout: ames Bonnici

2004-Had a team-high 9 losses, including 7 straight to close out the year...recorded a 10.51 ERA in II starts compared to a 5.79 mark in 20 relief appearances. 2003 Hudson Valley Pitcher of the Year led the Renegades in starts, innings pitched, strikeouts and tied for most wins...ranked 7th in the NYPL with a 2.63 ERA...named to NYPL All-Star team...had the fewest number of walks among league pitchers who worked 70.0+ innings and the second lowest BB/9 inning (1.19)...posted a 1.55 ERA at home, 4.34 on the road...allowed 2 earned runs or less in 11 starts.

Year	Club	W - L	ERA	G	GS	CG	SHO	SV	IP	Н	R	ER	HR	НВР	ВВ	IBB	so	WP	BK
2003	Hudson Valley	5 - 2	2.63	14	14	0	0	0	75.1	75	33	22	2	1	10	0	59	4	0
2004	Charleston	2 - 9	8.19	31	11	0	0	1	85.2	134	84	78	8	3	31	0	46	7	0
Minor	League Totals	7 - 11	5.59	45	25	0	0	1	161.0	209	117	100	10	4	41	0	105	11	0



LEE GARDNER

RHP



Born: 1/16/75 HT: 6-0 WT: 219 B/T R/R
Birthplace: Hartland, MI Residence:Hartland, MI

Acquired: Signed as a free agent on January 4, 2005

SigningScout: Matt Kinzer

2004-Signed with Giants as a free agent and went to camp with San Francisco...Spent season with AAA Fresno appearing in 57 games for the second straight season but recording just I save...2003-Earned his second straight IL Rolaids Relief Man of the Year with 82 points closing out games for the IL Champion Durham Bulls...Led the league with a career highs 30 saves and 49 games finished while ranking second with 57 appearances...2002-Made two stints with Major league Rays (I-I, 4.50 ERA)...Made ML debut May 24 at OAK working 2.0 scoreless...Named IL All-Star and IL Rolaids Relief Man of the Year (77 points)...25 saves led the IL Champion Bulls and ranked second in the league...2001-Split the year between Durham and AA Orlando earning a career high 5 wins...2000-Finished 2nd among Rays farmhands with 17 saves between Orlando and Durham...1999-Limited to 21 games between St. Pete (A) and Orlando suffering from right elbow soreness...1998-Made pro debut with St. Petersburg, transferred to Single-A Charleston after 3 scoreless apps.

Year	Club	W -	· L	ERA	G	GS	CG	SHO	SV	IP	Н	R	ER	HR	HBP	ВВ	IBB	SO	WP	BK
1998	Charleston	0 -	- 3	4.04	28	0	0	0	3	35.2	38	18	16	3	1	4	0	55	1	0
	St. Petersburg	0 -	0	0.00	3	0	0	0	0	4.0	3	0	0	0	0	1	0	2	0	0
1999	St. Petersburg	2 -	0	1.96	20	0	0	0	7	23.0	20	7	5	1	2	5	0	22	0	0
	Orlando	0 -	0	9.00	1	0	0	0	0	2.0	3	2	2	0	0	1	0	1	0	0
2000	Orlando	3 -	2	3.40	36	0	0	0	12	45.0	34	19	17	0	2	14	1	48	6	0
	Durham	1 -	0	3.38	21	0	0	0	5	18.2	12	7	7	1	0	9	1	8	1	0
2001	Durham	5 -	2	2.72	56	0	0	0	2	76.0	76	27	23	10	2	23	2	55	4	0
	Orlando	0 -	0	0.00	1	0	0	0	0	1.2	0	0	0	0	0	0	0	0	0	0
2002	Durham	2 -	- 1	2.36	45	0	0	0	25	49.2	50	14	13	1	0	15	3	52	0	0
	TAMPA BAY	1 -	- 1	4.05	12	0	0	0	0	13.1	12	11	6	3	3	8	0	8	0	0
2003	Durham	3 -	7	3.73	57	0	0	0	30	62.2	68	29	26	9	3	14	2	56	3	0
2004	Fresno	7 -	4	4.46	57	0	0	0	1	70.2	79	40	35	8	1	22	3	42	5	0
Major	League Totals	1 -	- 1	4.05	12	0	0	0	0	13.1	12	11	6	3	3	8	0	8	0	0
Minor	League Totals	23 -	19	3.33	325	0	0	0	85	389.0	383	163	144	33	11	108	12	341	20	0

STEPHENGHUTZMAN

INF/OF

Born: 12/2/80 HT: 6'0" WT: 210 B/T S/R

Birthplace:Spring,TX ResidenceSpring,TX

Acquired: Signed as a free agent on Nov. 11, 2004

Year	Club	AVG	G	AB	R	Н	2B	3B	HR	RBI	SH	SF	НВ	ВВ	IBB	SO	SB	CS	GDP	SLG	OBP	E
2003	Casper	.304	28	102	11	31	8	1	1	14	0	0	0	13	0	25	1	2	1	.431	.383	4
2004	Tri-City	.283	41	145	29	41	9	1	2	20	2	4	3	21	0	30	0	2	1	.400	.376	3
Minor	League Totals	.291	69	247	40	72	17	2	3	34	2	4	3	34	0	55	1	4	2	.413	.378	7

ROBERTO GIL

RHP

Born: 5/20/84 HT: 6'1" WT: 160 B/T R/R

Birthplace: San Pedro de Macoris, DR **Residence**San Pedro de Macoris, DR **Acquired:** Signed as a free agent on Jan. 7, 2004 **Signing Scout:** Junior Ramirez

Year	Club	W - L	ERA	G	GS	CG	SHO	SV	IP	Н	R	ER	HR	HBP	ВВ	IBB	SO	WP	BK	
2004	Princeton	0 - 1	9.45	10	٥	٥	٥	٥	13.1	17	16	14	2	٥	8	٥	17	2		

JASON GIRDNER

Born: 12/17/80 HT: 6'1" WT: 200 B/T R/R

Birthplace: Tahlequah, OK Residence: Welling, OK

Acquired: Signed as a free agent on September 14, 2002 **Signing Scout:** Craig Weissmann

Year	Club	W - L	ERA	G	GS	CG	SHO	sv	IP	Н	R	ER	HR	НВР	ВВ	IBB	so	WP	BK
2003						[Did Not	Play-N	Military Lea	ave									
2004	Bakersfield	0 - 1	5.71	18	0	0	0	0	41.0	59	31	26	3	2	25	0	22	3	0

JOEY GOMES

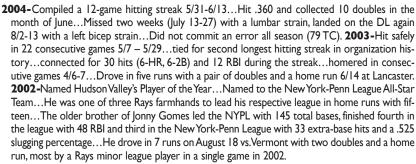
OF

RHP

Born: 11/2/79 **HT:** 6'2" **WT:** 210 **B/T** R/R

Birthplace: Marin, CA Residence Petaluma, CA

Acquired: Rays' 8th round choice in 2002 June Draft. SigningScout: Hank King



Year	Club	AVG	G	AB	R	Н	2B	3B	HR	RBI	SH	SF	НВР	ВВ	IBB	SO	SB	CS	GDP	SLG	OBP	Е
2002	Hudson Valley	.283	68	276	45	78	14	4	15	48	0	4	7	21	1	50	4	3	7	.525	.344	5
	Bakersfield	.227	5	22	1	5	0	0	1	4	0	0	0	0	0	4	0	0	0	.364	.227	0
2003	Bakersfield	.269	105	401	67	108	26	2	9	55	0	1	9	41	1	88	2	4	8	.411	.350	5
	Charleston	.349	26	86	12	30	9	1	2	10	0	0	0	17	0	15	6	2	4	.547	.456	1
2004	Bakersfield	.300	72	277	41	83	17	1	7	45	0	2	9	18	0	44	7	1	8	.444	.359	0
	Montgomery	.270	25	89	12	24	7	0	2	8	0	1	0	6	0	17	0	0	3	.416	.313	0
Minor	League Totals	.285	301	1151	178	328	73	8	36	170	0	8	25	103	2	218	19	10	31	.456	.354	11

JINO GONZALEZ

LHP

Born: 9/5/82 HT: 6'2" WT: 210 B/T L/L

BirthplaceLas Vegas, NV ResidenceLas Vegas, NV

Acquired: Rays' 46th round choice in the 2002 June Draft

SigningScout:Fred Repke

2004-Allowed 3 ER or less in 19 of 24 starts...Struck out a career-high 10 batters 6/17...Named Rays minor league pitcher of the month for June (2-0, 2.79 ERA).

Year	Club	W - L	ERA	G	GS	CG	SHO	sv	IP	Н	R	ER	HR	НВР	ВВ	IBB	so	WP	вк
2003	Princeton	2 - 1	2.00	3	1	0	0	0	9.0	5	6	2	0	1	1	0	10	2	0
	Hudson Valley	0 - 1	4.50	3	3	0	0	0	12.0	11	7	6	0	0	6	0	11	0	0
2004	Charleston	9 - 5	4.56	24	23	0	0	0	120.1	128	74	61	11	13	53	0	98	6	0
Minor	League Totals	11 - 7	4.39	30	27	0	0	0	141.1	144	87	69	11	14	60	0	119	8	0



NICK GOR RHP

Born: |0/|0/8| **HT:** 6'7" **WT:** 230 B/TR/R

Birthplace: Cerritos, CA Residence Yorba Linda, CA

Acquired: Signed as a free agent May 29, 2004 Signing Scout: Craig Weissman

2004-Tied for 4th in the Appy League with 6 saves. 2003 Allowed three earned runs in his first career appearance on 8/6 (1.0 IP) then allowed just three runs over his final seven games (13.0

Year	Club	W - L	ERA	G	GS	CG	SHO	SV	IP	Н	R	ER	HR	HBP	ВВ	IBB	SO	WP	BK
2004	Bakersfield	0 - 0	11.91	9	0	0	0	0	11.1	18	15	15	4	0	8	1	2	1	0
	Princeton	1 - 2	4.09	20	1	0	0	6	22.0	24	18	10	2	0	10	1	21	3	0
Minor	League Totals	1 - 2	6.75	29	1	0	0	6	33.1	42	33	25	6	0	18	2	23	4	0

CHRISTOPHER GUSTAFSON

OF

HT: 6'1" WT: 170 R/TI/R Born: 11/2/84

Residence: Granite Falls, WA Birthplace:Tacoma, WA

Acquired: Rays' 17th round choice in the 2003 June Draft Signing Scout: Paul Kirsch

2004-Missed season after undergoing surgery 1/13 to repair a right foot fracture.

Year	Club	AVG	G	AB	R	Н	2B	3B	HR	RBI	SH	SF	НВ	ВВ	IBB	so	SB	cs	GDP	SLG	OBP	E
2003	Princeton	.151	24	53	4	8	0	-	0		-		2	5	0	19	3	0	1	.151	.246	1
2004								D	id No	t Play-	Injure	ed										
Minor	League Totals	.151	24	53	4	8	0	0	0	4	0	1	2	5	0	19	3	0	1	.151	.246	1

J.T. HALL

OF

Born: 5/19/84 HT: 6'3" WT: 225 B/TL/R

Birthplace:McComb, MS ResidencePort Gibson, MS

Acquired: Signed as a free agent June 13, 2004 Signing Scout: Benny Latino

G 2B 3B HR RBI SH SF HB BB IBB SO SB CS GDP SLG OBP E 2004 Princeton 193 41 119 3 16 0 1 5 15 0 47 1 .311 .307

BRIANHENDERSON

LHP

Born:5/19/82

HT: 5'11" WT: 195

B/TL/L ResidenceSugar Land, TX

Birthplace:Canroe, TX Acquired: Rays' 7th round choice of the 2003 June Draft SigningScout: Jonathan Bonifay

2004-Did not allow a run in his first 9 appearances, 8.1 IP, with Montgomery...Was the lone Bakersfield representative at the midseason All-Star game after giving up just I unearned run over a 12-game stretch 5/23-6/20 (18.1 IP). 2003-Did not allow more than two runs in any appearance...held opponents to a .188 average in July working to a 1.50 ERA in 12 games.

Year	Club	W - L	ERA	G	GS	CG	SHO	SV	IP	Н	R	ER	HR	HBP	ВВ	IBB	SO	WP	BK
2003	Charleston	2 - 0	2.51	24	0	0	0	2	32.1	31	11	9	2	3	12	0	27	4	1
2004	Bakersfield	1 - 5	3.54	29	0	0	0	4	40.2	50	18	16	1	2	11	1	44	2	1
	Montgomery	1 - 0	2.91	20	0	0	0	2	21.2	26	14	7	1	3	7	1	15	0	0
Minor	League Totals	4 - 5	3.04	73	0	0	0	8	94.2	107	43	32	4	8	30	2	86	6	2

JAMES HOUSER

Born: 12/15/84

HT: 6'4" WT: 185 B/T L/L

Birthplace:Sarasota, FL ResidenceSarasota, FL



LHP

Acquired: Rays' 2nd round choice of the 2003 June Draft **SigningScout:** Kevin Elfering **2004-**Was 3-I with a 2.20 ERA when his season ended prematurely with a left elbow strain... Was working on a 17.0-inning scoreless streak at time of injury. 2003-Named as an Appy League Top Ten prospect, touted as the fourth-best prospect in the Rays organization and said to have the best control in the organization by Baseball America.

Year	Club	W - L	ERA	G	GS	CG	SHO	SV	IP	Н	R	ER	HR	НВР	ВВ	IBB	so	WP	ВК
2003	Princeton	0 - 4	3.73	10	10	0	0	0	41.0	43	23	17	1	2	13	0	44	5	0
2004	Charleston	3 - 1	2.20	7	7	0	0	0	32.2	27	9	8	1	3	13	0	27	0	1
Minor	League Totals	3 - 5	3.05	17	17	0	0	0	73.2	70	32	25	2	5	26	0	71	5	1

JOHN HUGHES

INF

Born:9/9/83 HT: 6'2" WT: 175 B/T L/L

Birthplace:Picayune, MS Residence:Picayune, MS

Acquired: Rays' 8th round choice of the 2004 June Draft

SigningScout:Benny Latino

 Played ball at Pearl River Community College (VA)...Led all junior college players with 18 home runs and ranked third with 70 RBI...Hit .401 and earned All-MACJC and all-Region XXIII honors leading the Wildcats to the MACJC State Championship...Named 2004 preseason All-American by Baseball America.

BLAIRIRVIN

OF

Born:5/16/83 HT: 6'2" WT: 158 B/T L/R

Birthplace: New Orleans, LA Residence Patterson, LA

Acquired: Rays 12th round choice of the 2002 June Draft SigningScout:Benny Latino

Year	Club	AVG	G	AB	R	Н	2B	3B	HR	RBI	SH	SF	НВР	ВВ	IBB	SO	SB	CS	GDP	SLG	OBP	Е
2002	Princeton	.167	11	36	5	6	1	1	0	1	1	0	1	1	0	17	2	1	0	.250	.211	3
2003	Princeton	.307	34	75	13	23	0	0	0	6	3	0	0	9	0	20	4	1	2	.307	.381	4
2004	Princeton	.208	39	101	15	21	1	0	0	5	4	0	0	7	0	24	14	3	0	.218	.259	3
Minor	Loggue Totale	226	0.4	242	22	50	2	4	_	42		_	4	47	_	64	20	-	2	255	206	40

CHAIRON ISENIA

C



Born: 1/23/79 HT: 5'11" WT: 220 B/T R/R
Birthplace:Curacao, NA Residence:Curacao, NA

Acquired: Signed as a free agent on April 28, 1996

Signing Scout: Rudy Santin

2004—Represented his native country, the Netherlands, at the 2004 Summer Olympics in Athens, Greece...Batted .353 (6-for-17), ninth best among Olympic competitors...Had back-to-back 3-hit, 3-RBI, 3-run games 7/22-23. 2001—Had a 12-game hit streak 7/16-29, 25-50 (.500), including a 4-for-4 game 7/22 vs. Lancaster...had the 10th best average in the organization (.273). 2000-Named to the Netherlands 2000 Olympic Team in Sydney, Australia...Ranked 7th among Class A catcher in hitting...hit a grand slam 7/15 vs. Augusta in a 15-4 Charleston victory. 1999–New York-Penn League McNamara Division All-Star...In six playoff games with the Renegades hit .261 (6/23), 3-2B, HR, 5 RBI.

Year	Club	AVG	G	AB	R	Н	2B	3B	HR	RBI	SH	SF	НВ	ВВ	IBB	SO	SB	CS	GDP	SLG	OBP	Е
1996	DSL-Devil Rays	.252	65	242	26	61	12	0	1	34	3	6	1	18	0	34	7	4	0	.314	.300	-
1997	DSL-Devil Rays	.223	53	188	15	42	3	0	3	20	0	1	4	12	1	15	3	1	7	.287	.283	-
1998	GCL-Devil Rays	.295	42	132	25	39	10	2	0	14	0	2	0	8	0	20	7	6	1	.402	.331	5
	St. Petersburg	.000	1	0	0	0	0	0	0	0	0	0	0	0	0	0	0	0	0	.000	.000	0
1999	Hudson Valley	.263	33	118	17	31	9	0	3	16	0	2	1	4	0	22	0	1	4	.415	.288	3
	Princeton	.275	30	102	19	28	7	2	2	12	0	1	2	8	0	16	5	2	2	.441	.336	5
2000	Charleston	.269	102	383	37	103	21	0	6	59	2	5	6	17	2	54	5	3	9	.371	.307	19
2001	Bakersfield	.290	76	290	42	84	16	0	8	50	1	1	4	16	1	41	2	3	4	.428	.334	7
	Orlando	.163	15	43	2	7	1	0	0	4	1	0	0	3	0	7	0	0	0	.186	.217	2
2002	Bakersfield	.247	68	255	20	63	12	0	1	25	2	3	4	11	0	45	0	0	11	.306	.286	10
2003	Orlando	.218	46	142	13	31	5	0	0	11	3	0	4	8	1	11	0	0	7	.254	.279	7
	Bakersfield	.272	24	92	16	25	9	0	2	11	1	2	4	9	0	19	0	0	4	.435	.355	1
2004	Montgomery	.303	57	195	22	59	13	1	2	24	0	1	7	10	1	34	0	0	4	.410	.357	5
Minor	League Totals	.263	612	2182	254	573	118	5	28	280	13	24	37	124	6	318	29	20	53	.360	.310	64

RUSS JACOBSON

Birthplace: Phoenix, AZ

C

Born: 10/14/77 HT: 6'3" WT: 220 B/T R/R

Residence Phoenix, AZ

Acquired: Signed as a free agent Nov. 1, 2004

Signing Scout: Miguel Machado

2004-Struggled at Reading and Scranton hitting a career-low .182 with just 3 multi-hit games. 2003-Had 4 stints on the DL and appeared in a career-low 37 games...Had 21 hits in his final 59 AB's (.356)...Was a non-roster invitee to Phillies Spring Training 2002-Recorded 6 RBI 4/8 at Altoona...Hit .571 (4-for-7), 9 RBI with the bases loaded...Had a .992 fielding percentage. 2001-Threw out 33.3% (31-94) of potential base stealers. 2000-Selected by Philadelphia in the 3rd round of the 1999 June Draft...Named a SAL mid-season All-Star...Had 5 RBI 5/I vs. Augusta and 8/16 at Hickory...Placed on DL 7/26-8/6 with a broken jaw.

 Attended the University of Miami 1996-99 where he was teammates with the Devil Rays' Aubrey Huff... Was a member of UM's National Championship team in 1999.

Year	Club	AVG	G	AB	R	Н	2B	3B	HR	RBI	SH	SF	НВ	ВВ	IBB	SO	SB	cs	GDP	SLG	OBP	E
2000	Piedmont	.247	102	348	43	86	17	0	19	71	2	1	11	29	0	105	0	1	8	.460	.324	4
2001	Clearwater	.208	102	351	35	73	21	2	4	40	2	5	10	27	0	99	1	0	11	.313	.280	5
2002	Reading	.195	86	282	20	55	15	0	3	34	1	0	8	18	2	78	1	0	6	.280	.263	4
2003	Reading	.275	37	109	9	30	4	0	1	5	0	1	4	7	2	16	1	1	6	.339	.339	3
2004	Reading	.178	54	174	12	31	8	0	2	17	2	3	3	11	0	37	0	0	6	.259	.236	6
	Scranton-W/B	.286	2	7	0	2	1	0	0	1	0	0	0	1	0	3	0	0	0	.429	.375	0
Minor	League Totals	.218	383	1271	119	277	66	2	29	168	7	10	36	93	4	338	3	2	37	.341	.288	22



JOHNJASO

Born:9/19/83 **HT:** 6'2" **WT:** 205 **B/T** R/R

Birthplace:Chula Vista, CA Residence:McKinleyville, CA



Acquired:Rays' 12th round choice of the 2003 June Draft **SigningScout:**Craig Weissmann **2004-** Rays Player of the Year at Hudson Valley...Named to New York-Penn League All-Star team...Had the 10th best average in the league...Led team with .378 OBP...Earned NYPL Topps Minor League Player of the Month honors for July.

Year	Club	AVG	G	AB	R	Н	2B	3B	HR	RBI	SH	SF	НВ	ВВ	IBB	so	SB	cs	GDP	SLG	OBP	E
2003	Hudson Valley	.227	47	154	20	35	7	0	2	20	2	3	4	25	3	26	2	0	2	.312	.344	-8
2004	Hudson Valley	.302	57	199	34	60	17	2	2	35	0	1	3	22	2	32	1	0	0	.437	.378	5
Minor	League Totals	.269	104	353	54	95	24	2	4	55	2	4	7	47	5	58	3	0	2	.382	.363	13

ELLIOT JOHNSON

INF

Born:3/9/84 HT: 6'0" WT: 171 B/T S/R
Birthplace:Safford,AZ Residence∓hatcher,AZ

Acquired: Signed as a free agent on June 29, 2002 Signing Scout: Craig Weissmann

2004-Homered in his first three at-bats coming in the 1st, 2nd and 3rd innings 5/28; had also gone deep in his final at-bat the previous night making it four straight at-bats with a home run in four consecutive innings...Though it is unknown if this has ever happened in minor league baseball, this feat has never been accomplished in the Major Leagues and according to the Elias Sports Bureau, Carl Reynolds of the Chicago White Sox in 1930 is the only Major League player to hit a home run in each of the first three innings of a game...Hit in a career-high 14 straight 4/14-5/1...Stole 43 bases, fourth most in the league and tied for tops in the organization...Doubled in 4 straight games 7/20-23...Tabbed by Baseball America as having the best strike-zone discipline in the Rays organization.

Year	Club	AVG	G	AB	R	Н	2B	3B	HR	RBI	SH	SF	HBP	ВВ	IBB	so	SB	CS	GDP	SLG	OBP	E
2002	Princeton	.263	42	152	21	40	10	1	1	13	1	0	1	18	0	48	14	2	2	.362	.345	7
2003	Charleston	.212	54	151	22	32	4	0	0	15	0	0	0	38	0	32	8	5	2	.238	.370	7
2004	Charleston	.262	126	503	92	132	22	7	6	41	10	2	5	54	1	91	43	15	2	.370	.339	17
Minor	League Totals	.253	222	806	135	204	36	8	7	69	11	2	6	110	1	171	65	22	6	344	.346	31

MITCHJONES

Born:8/20/81 HT: 6'2" WT: 185 B/T R/R

Birthplace:Birmingham, AL Residence: Shelby, AL

Acquired: Rays' 25th round choice of the 2003 June Draft SigningScout: Skip Bundy

									-								_					-
Year	Club	AVG	G	AB	R	Н	2B	3B	HR	RBI	SH	SF	НВР	ВВ	IBB	SO	SB	CS	GDP	SLG	OBP	Е
2003	Hudson Valley	.194	71	273	37	53	10	1	0	16	2	3	4	26	0	78	13	4	3	.238	.271	3
2004	Charleston	.211	21	57	7	12	0	0	0	5	0	1	1	7	0	14	1	0	1	.211	.303	0
	Bakersfield	.273	4	11	4	3	0	0	1	1	0	0	0	0	0	2	1	0	0	.545	.273	5
Minor	League Totals	.199	96	341	48	68	10	1	1	22	2	4	5	33	0	94	15	4	4	.243	.277	8



KYLEKANE RHP

Born:2/4/76 HT: 6'3" WT: 210 B/T L/R

Birthplace:Temecula, CA ResidenceReno, NV

Acquired: Signed as a free agent on January 18, 2005

2004-Underwent a second right shoulder surgery on April 8...Appeared in 11 games with A Great Falls and A Kannapolis (1-0, 4.50 ERA)...2003-Missed most of the season recovering from 2002 right shoulder surgery...Appeared in 5 games with Great Falls...2002-Appeared in 4 games for AAA Charlotte before suffering a season-ending shoulder injury...2001-Rated by Baseball America as the #19 prospect in the White Sox organization...Struck out all three batters faced 4/15 vs. Myrtle Beach in Single-A Winston Salem's first combined no-hitter in franchise history...2000-Averaged 8.3 K/9 IP with Winston Salem...1999-Missed the first half of the season with a knee injury he suffered in spring training...Combined to go 3-0 with a 6.85 ERA with Bristol (R) and Burlington (A)...1998-Made his pro debut with Bristol after the Chicago White Sox took him with a sandwich pick between the first and second rounds (33rd overall) of the 1997 June Draft.

Year	Club	W - L	ERA	G	GS	CG	SHO	SV	IP	Н	R	ER	HR	HBP	ВВ	IBB	SO	WP	вк
21998	Bristol	1 - 0	5.32	13	0	0	0	0	23.2	34	21	14	3	3	8	0	17	6	0
1999	Bristol	2 - 0	2.57	5	5	0	0	0	28.0	19	8	8	2	2	11	0	23	3	0
	Burlington	1 - 0	13.50	12	0	0	0	1	18.0	28	29	27	3	3	12	0	17	5	1
2000	Winston-Salem	1 - 2	5.86	32	0	0	0	0	50.2	57	39	33	3	6	31	3	47	1	0
2001	Winston-Salem	1 - 0	2.08	14	0	0	0	1	21.2	10	5	5	1	3	8	0	32	0	0
	Charlotte	0 - 0	6.00	1	1	0	0	0	3.0	4	2	2	0	0	1	0	0	0	0
	Birmingham	2 - 1	1.85	26	0	0	0	3	34.0	20	9	7	1	3	6	1	43	6	0
2002	Charlotte	0 - 0	4.26	4	0	0	0	0	6.1	7	3	3	1	1	3	0	9	1	0
2003	Great Falls	0 - 1	5.14	5	5	0	0	0	7.0	6	4	4	0	1	2	0	3	1	0
2004	Great Falls	1 - 0	6.35	7	0	0	0	2	5.2	5	4	4	1	0	3	0	7	0	0
	Kannapolis	0 - 0	2.08	4	0	0	0	0	4.1	5	5	1	0	1	3	0	6	0	0
Minor	League Totals	9 - 4	4.80	123	11	0	0	7	202.1	195	129	108	15	23	88	4	204	23	1

CHRIS KELLY

Born:6/29/80

RHP

Born:7/14/82 HT: 6'3" WT: 200 B/T R/R

Birthplace: Durham, NC Residence Sarasota, FL

Acquired: Selected in the 46th round of the 2004 June Draft Signing Scout: Milt Hill

 Year
 Club
 W - L
 ERA
 G
 GS
 CG
 SHO
 SV
 IP
 H
 R
 ER
 HR
 HBP
 BB
 IBB
 SO
 WP
 BK

 2004
 Princeton
 1 - 1
 7.56
 4
 0
 0
 0
 8.1
 13
 7
 7
 0
 1
 3
 0
 7
 4
 1

JOSHUA KENDRICK

HT: 6'3" **WT:** 230 **B/T** R/R

Birthplace:Brewton, AL Residence Monroeville, AL

Acquired: Rays' 44th round choice of the 2003 June Draft
Signing Scout: Skip Bundy

2004-Missed the entire season after undergoing surgery on his right knee 5/5. 2003-Belted a pair of 2-run home runs 7/27 against Staten Island.

Year	Club	AVG	G	AB	R	Н	2B	3B	HR	RBI	SH	SF	НВ	ВВ	IBB	SO	SB	CS	GDP	SLG	OBP	Е
2003	Hudson Valley	.233	63	219	22	51	13	0	4	24	0	3	8	8	0	68	2	3	6	.347	.282	5
2004							D	id No	t Play	- Inju	red											
Minor	League Totals	.233	63	219	22	51	13	0	4	24	0	3	8	8	0	68	2	3	6	.347	.282	5



INF

TIMKING LHP

Born:8/22/83 HT: 6'3" WT: 193 B/T L/L
Birthplace:Pasadena, TX Residence:Deer Park, TX



Acquired: Rays' 7th round choice of 2001 June Draft SigningScout:Benny Latino

2004-Tied for Hudson Valley team lead with 5 wins... Won his first 5 decisions of the year, working to a 3.74 ERA (14er, 33.2ip), dropped his next 6, 8.80 ERA (30er, 30.2ip)... Struck out a career-high 7 batters 7/11 against New Jersey. 2002-Led the Appalachian League with 9 losses... he lost his last 7 decisions but allowed 4ER or less in each those starts.

Year	Club	W -	L	ERA	G	GS	CG	SHO	sv	IP	Н	R	ER	HR	НВР	ВВ	IBB	SO	WP	BK
2001	Princeton	1 -	3	4.54	11	7	0	0	0	35.2	40	20	18	1	2	15	0	26	1	0
2002	Princeton	2 -	9	6.20	14	11	0	0	0	45.0	59	41	31	4	1	27	0	30	4	1
2003	Princeton	0 -	5	5.65	14	5	0	0	0	36.2	37	31	23	1	6	25	0	30	1	1
2004	Hudson Valley	5 -	3	4.08	11	11	0	0	0	57.1	50	31	26	4	6	18	0	43	12	0
	Charleston	0 -	3	23.14	3	2	0	0	0	7.0	14	20	18	3	1	11	0	4	1	0
Minor	League Totals	8 -	23	5.75	53	36	0	0	0	181.2	200	143	116	13	16	96	0	133	19	2

JOSH KRANAWETTER

RHP

Born:5/21/80 HT: 5'11" WT: 180 B/F R/R
Birthplace:Chester, IL Residence;acob, IL

Acquired: Signed as a free agent June 28, 2004 Signing Scout: Luke Wrenn (Diamondbacks)

2004-Produced 5 scoreless outings in 11 starts with Charleston, including his final 3 starts...Tossed his first career complete game 8/27 when he threw a 7.0-inning, 5-hit shutout in an 8-0 win over Ashville...Began season with Pensacola of the Independent Central League (4-3, 1.77)...Won 4 straight starts 5/26-6/12 (27.0 IP, 2 CG, 11 H, 2R/ER, 10 BB, 41 SO). 2003-Worked out of the bullpen for South Bend (A) and Lancaster (A) appearing in a career-most 41 games. 2002-Selected in the 27th round of the 2002 June Draft out of Polk CC (FL)...Appeared in 30 games for Missoula (R), 5th in the league...Held opponents scoreless over his final 10 outings (11.2 IP).

Year	Club	W - L	ERA	G	GS	CG	SHO	SV	IP	Н	R	ER	HR	HBP	BB	IBB	SO	WP	BK
2002	Missoula	4 - 3	2.42	30	0	0	0	3	44.2	41	26	12	2	3	14	1	41	2	0
2003	South Bend	1 - 3	6.96	24	0	0	0	0	32.1	43	30	25	1	7	20	0	23	5	1
	Lancaster	2 - 2	4.85	17	0	0	0	0	29.2	36	19	16	2	4	14	0	15	2	0
2004	Pensacola	4 - 3	1.77	12	9	2	1	1	56.0	37	15	11	0	2	21	0	69	5	0
	Charleston	6 - 2	1.79	12	11	1	1	0	65.1	54	21	13	2	5	21	0	69	3	0
Minor	League Totals	17 - 13	3.04	95	20	3	2	4	228.0	211	111	77	7	21	90	1	217	17	1

THOMASLAGREID



Born:10/24/83 HT: 6'1" WT: 185 B/TR/R
BirthplaceSeattle, WA ResidenceEdmonds, WA

Acquired: Rays' 31st round choice in the 2003 June Draft

Signing Scout: Paul Kirsch

2004-Played with Princeton in his first professional season...Had 5 RBI 7/5 at Burlington.

 Year
 Club
 AVG
 G
 AB
 R
 H
 2B
 3B
 HR
 RBI
 SH
 SF
 HBP
 BB
 BB
 SO
 SB
 CS
 GDP
 SLG
 OBP
 E

 2004
 Princeton
 .226
 26
 84
 14
 19
 4
 0
 3
 16
 1
 1
 2
 12
 0
 18
 1
 1
 3
 .381
 .333
 4

MATT LARSON

RHP

Born:4/9/81 HT: 6'4" WT: 215 B/T R/R

Birthplace: Newport Beach, CA Residence: Costa Mesa, CA

Acquired: Signed as a free agent May 20, 2004 SigningScout: Craig Weissmann

2004-Appeared in 6 games for Princeton in his professional debut...Began the year with 8.2 scoreless innings (3-G), with 13 strikeouts.

Year	Club	W - L	ERA	G	GS	CG	SHO	SV	IP	Н	R	ER	HR	HBP	ВВ	IBB	SO	WP	ВК
2004	Princeton	1 - 2	4.12	6	3	0	0	1	19.2	22	12	9	3	1	9	1	22	- 5	0



JARRADLAVERGNE

LHP



Acquired: Rays' 26th round choice of 2002 June Draft SigningScout:Benny Latino

2004-Led the starting staff and the NYPL with a 1.64 ERA...Did not allow a home run in 60.1 IP with Hudson Valley...Tossed his first career 9.0-inning, complete-game in the form of a shutout against Tri-City on 8/7, one of just three pitchers in the NYPL to accomplish the feat in 2004...Worked to a 0.59 ERA (2er, 30.2ip) at home in Hudson Valley...Fanned a career high 9 batters 8/23 vs.Williamsport. **2003** Fied for tops on Princeton with four victories.

Year	Club	W - L	ERA	G	GS	CG	SHO	SV	IP	Н	R	ER	HR	HBP	ВВ	IBB	so	WP	BK
2002	Princeton	0 - 1	7.80	8	0	0	0	0	15.0	22	16	13	1	0	15	0	20	3	0
2003	Princeton	4 - 2	4.28	11	10	0	0	0	54.2	69	35	26	4	2	19	0	23	5	1
2004	Hudson Valley	3 - 3	1.64	12	8	1	1	0	60.1	47	19	11	0	0	8	0	46	4	0
	Princeton	0 - 1	13.50	1	0	0	0	0	1.1	4	5	2	1	0	1	0	2	0	0
Minor	League Totals	7 - 7	3.56	32	18	1	1	0	131.1	142	75	52	6	2	43	0	91	12	1

FRANCISCO LEANDRO

OF

Born:7/19/80 HT: 5'10" WT: 180 B/T R/R

Birthplace:Caracas, Venezuela Residence:Tulsa, OK

Acquired:Rays' 24th round choice of the 2004 June Draft **SigningScout:**Ricky Drexler **2004-**Hit .378 (17-45) in his first month with Hudson Valley...Belted a home run 6/19 vs. New Jersey for his first professional hit...Promoted to Charleston Aug. 2...Hit .358 with the RiverDogs including a hit in each of his final 9 games of the year.

Year	Club	AVG	G	AB	R	Н	2B	3B	HR	RBI	SH	SF	НВ	ВВ	IBB	so	SB	CS	GDP	SLG	OBP	Е
2004	Hudson Valley	.266	40	143	20	38	8	1	1	18	1	2	4	18	0	26	3	2	1	.357	.359	1
	Charleston	.349	31	106	30	37	10	1	2	19	3	0	0	19	0	11	7	1	1	.519	.448	1_
Minor	League Totals	.301	71	249	50	75	18	2	3	37	4	2	4	37	0	37	10	3	2	.426	.397	2

ALEJANDRO LIMAS

RHP

Born:8/31/85 HT: 6'3" WT: 178 B/T R/R Birthplace:Bonao, DR Residence:Bonao, DR

Acquired: Signed as a free agent February 7, 2004 **Signing Scout:** Junior Ramirez

2004-Led the Appalachian League and tied for most losses in the Rookie level with 9 defeats while his 35 walks were 2nd most in the Appy League.

Year	Club	W - L	ERA	G	GS	CG	SHO	SV	IP	Н	R	ER	HR	НВР	ВВ	IBB	so	WP	ВК
2004	Princeton	0 - 9	6.83	13	12	0	0	0	54.0	63	54	41	6	5	35	0	53	12	3

IOE LITTLE

Born:3/10/82

HT: 6'1" WT: 170 B/TL/L

Birthplace:Wheatridge, CO



Residence Arvada, CO

Acquired: Rays' 26th round choice in the 2003 June Draft SigningScout: Craig Weissman 2004-Split the season between Bakersfield and Charleston...Allowed a home run in 8 of his 9 starts with Charleston, his 13 gopher balls led the team despite pitching in just 10 games...Fanned 5 or more batters in 13 of his 20 starts. 2003-Named Rays August pitcher of the month with a 3-1 record and a 1.55 ERA...began season with 30.0 shutout innings...struck out 22 while allowing 15 hits during the scoreless stretch...it was the 4th-longest scoreless streak of the season in the minor leagues and the longest in the NYPL since 1995...fanned a career-high 10 batters 8/19 against Brooklyn

Year	Club	W - L	ERA	G	GS	CG	SHO	sv	IP	Н	R	ER	HR	HBP	ВВ	IBB	so	WP	ВК
2001	Hudson Valley	4 - 5	3.24	12	10	0	0	0	58.1	50	28	21	5	2	20	0	48	5	0
2002	Charleston	4 - 7	3.32	22	17	0	0	0	95.0	97	44	35	6	3	30	1	74	9	0
2003	Hudson Valley	4 - 0	0.29	5	5	0	0	0	31.0	17	1	1	0	1	10	0	25	2	0
	Bakersfield	0 - 1	4.82	2	2	0	0	0	9.1	10	5	5	2	0	4	0	8	0	0
2004	Bakersfield	2 - 5	4.55	11	11	0	0	0	55.1	54	31	28	7	2	30	0	51	1	0
	Charleston	1 - 3	6.49	10	9	0	0	0	43.0	54	36	31	13	4	17	0	44	1	0
Minor	League Totals	7 - 9	4.22	28	27	0	0	0	138.2	135	73	65	22	7	61	0	128	4	0

BRIANLOCKWOOD

RHP

Born:2/20/81 HT: 6'2" **WT:** 180 B/TR/R Birthplace:Torrance, CA Residence: Torrance, CA

Acquired: Rays' 19th round choice of 2000 June Draft SigningScout:Craig Weissmann

2004-Made 8 relief appearances (5.85 ERA) with the Blaze before moving into the rotation for the remainder of the year (7.04 ERA)...Lost 8 straight decisions 5/4-7/19. 2003-Did not allow a run in his first three wins (19.2 IP, I BB, 9 K)...lost his next 5 decisions 5/9-6/7 boosting his ERA over two points during the span. 2001-Tossed 6 quality starts in 10 attempts, including his last 5.

Year	Club	W - L	ERA	G	GS	CG	SHO	sv	IP	Н	R	ER	HR	HBP	ВВ	IBB	so	WP	BK
2001	Hudson Valley	4 - 5	3.24	12	10	0	0	0	58.1	50	28	21	5	2	20	0	48	5	0
2002	Charleston	4 - 7	3.32	22	17	0	0	0	95.0	97	44	35	6	3	30	1	74	9	0
2003	Bakersfield	6 - 6	4.97	27	17	0	0	0	117.2	152	79	65	15	13	31	0	72	8	0
2004	Bakersfield	4 - 11	6.86	28	20	0	0	0	127.1	160	108	97	9	6	49	0	107	5	3
Minor	League Totals	18 - 29	4.93	89	64	0	0	0	398.1	459	259	218	35	24	130	1	301	27	3

CHRISTIANLOPEZ



Born:10/10/84 HT: 6'1" WT: 185 B/TR/R Birthplace: Miami, FL Residence Miami, FL

Acquired: Rays' 6th round choice in the 2003 June Draft SigningScout: Kevin Elfering

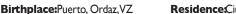
2004-Played his first professional season with Princeton...Enjoyed a 4-hit game with 2 doubles and 2 RBI 7/20 at Kingsport.

Year	Club	AVG	G	AB	R	Н	2B	3B	HR	RBI	SH	SF	НВ	ВВ	IBB	SO	SB	CS	GDP	SLG	OBP	E
2004	Princeton	.281	29	96	18	27	6	0	3	13	0	1	2	6	0	24	3	1	2	.438	.333	8

ROMELIO LOPEZ

RHP

Born:10/10/83 HT: 6'7" **WT:** 252 B/TS/R





Residence:Ciudad Piar Campo.VZ

Acquired: Rays' 18th round choice in the 2002 June Draft 2004-Struck out 29 in 24.1 IP...Lone win came 7/1 when he tossed 6.0 shutout innings...Made a start at catcher 8/6 going I-for-4 with a run scored and catching I of 3 base stealers. 2003 Led Princeton with 48 strikeouts.

Year	Club	W - L	ERA	G	GS	CG	SHO	SV	IP	Н	R	ER	HR	НВР	ВВ	IBB	SO	WP	ВК
2003	Princeton	2 - 6	4.37	11	11	0	0	0	57.2	63	40	28	6	5	21	0	48	10	1
2004	Princeton	1 - 1	2.96	5	5	0	0	0	24.1	27	11	8	2	4	13	0	29	3	0
Minor	League Totals	3 - 7	3.95	16	16	0	0	0	82.0	90	51	36	8	9	34	0	77	13	1

IEAN MACHI

RHP

HT: 6'0" WT: 160 Born:2/1/83 B/TR/R

Birthplace: El Tigre, Venezuela Residence El Tigre, Venezuela

Acquired: Via the Rule V draft (AAA phase) from the Philadelphia Phillies on Dec. 13, 2004

SigningScout: esus Mendez (Phillies)

2004-Pitched for Tronconero of the Venezuela Summer League...Held opponents to a team-low .195 average (29-149)...Did not allow an earned run over his final 3 starts. 2003-Played with Single-A Batavia of the New York-Penn League...Began the season with 2 scoreless outings (9.0-IP, I-H, 2-BB, 6-SO). 2002-Began the year with Mariara, did not allow an ER in II appearances (II.2 IP) and held opponents to a .132 average...Recorded a win or save in 8 straight apps. May 14-July 2... Promoted to GCL Phillies where he held the opposition to a .129 average. 2001 - Pitched for Mariara of the Venezuelan Summer League...Tied for tops in the league with 8 wins, led the team in wins, innings pitched and strikeouts. 2000-Signed by the Phillies as a non-drafted free agent.

Year	Club	W - L	ERA	G	GS	CG	SHO	SV	IP	Н	R	ER	HR	НВР	ВВ	IBB	SO	WP	вк
2000	VSL Phillies	2 - 2	4.13	11	3	0	0	1	24.0	21	15	11	1	5	14	0	23	5	1
2001	VSL Phillies	8 - 3	2.86	14	7	1	0	2	56.2	40	23	18	0	0	30	0	56	0	0
2002	VSL Phillies	2 - 0	0.00	11	0	0	0	7	11.2	5	0	0	0	2	3	0	13	0	1
	GCL Phillies	2 - 0	1.00	10	2	0	0	1	27.0	11	4	3	0	1	16	0	22	2	0
2003	Batavia	2 - 4	4.78	8	8	0	0	0	32.0	30	21	17	1	7	13	0	19	2	0
2004	VSL Phillies	2 - 2	2.18	9	7	1	0	0	41.1	29	15	10	0	4	10	0	39	1	0
Minor	League Totals	18 - 11	2.76	63	27	2	0	11	192.2	136	78	59	2	19	86	0	172	10	2

JIM MAGRANE

RHP

Born:7/23/78 HT: 6'2" Birthplace:Ottumwa, IA **WT:** 204 B/TR/R

Residence:Ottumwa. IA

Acquired: Signed as a free agent on August 21, 1999 SigningScout:Steve Foster

2004-Started a team-high 21 games with Durham while tossing 133.2 innings, most on the Bulls staff...His 149.2 combined IP was the 4th most among Rays minor leaguers. 2003 Led O-Rays with 10 wins and 143.2 innings pitched...3.58 ERA was 6th best in the organization...tossed an inning in the Southern League All-Star Game allowing a solo home run and striking out two...recorded a team-high 17 strikeouts in two starts for Durham in the postseason allowing just two runs in 11.1 IP (1.59 ERA). **2002** Went winless in his final 13 appearances (9 starts) going 0-6 with a 4.18 ERA (31ER/66.2 IP)...his last win came June 25 vs. Buffalo...led the International League with 13 wild pitches and ranked 4th in home runs allowed with 19. 2001-Named Orlando's Pitcher of the Year...Named Rays Pitcher of the Month for August (3-1, 1.82, 39.2 IP, 31-H, 8-ER, 35-SO/8-BB)...Ranked fifth in the SL with a 2.97 ERA, fourth in the system, led the organization and the league with a 182.2 IP, 12th in minor league baseball...Made 17 quality starts in 28 appearances...Named Pitcher of the Month in Orlando for May, June and August...Led Orlando with 8 wins, 28 starts, 182.2 innings and 126 strikeouts...Named to the

Southern League Midseason All-Star Game, tossing a scoreless inning...Recognized by Baseball America with the Best Control in the Rays organization. 2000 Rays Organization Pitcher of the Year...Led the system in wins (12) and ERA (2.76), finished second in strikeouts (162)...Rays Pitcher of the Month for June (5-0, 0.72, 37.1-IP, 23-H, 3-ER, 32-SO, 4-BB)...TOPPS Pitcher of the Month for June in the South Atlantic League...Ranked 4th in the SAL with a 2.76 ERA, third in innings pitched (173.0,T-2nd in starts (27) and T-5th with 12 wins...SAL Pitcher of the Week for June 30-July 6...Recorded seven consecutive wins while posting a 1.07 ERA (6/5-7/16)...Had the 4th best ERA in June in minor league baseball (0.72)...Finished 12th among single-A pitchers with 173.0 innings...Tossed at least 5.0 IP in 26 of his 27 starts...Allowed I-ER or less in 14 of his 27 starts...Did not allow a HR in 100.0 IP from 5/20-8/2 (14 starts).

Nephew of Rays television broadcaster and former major league pitcher loe Magrane.

Year	Club	W - L	ERA	G	GS	CG	SHO	SV	IP	Н	R	ER	HR	HBP	ВВ	IBB	SO	WP	BK
2000	Charleston	12 - 5	2.76	27	27	1	1	0	173.0	158	64	53	9	4	43	0	162	14	1
2001	Orlando	8 - 12	2.97	29	28	1	0	0	182.0	166	87	60	15	4	56	1	126	13	1
2002	Durham	7 - 8	5.99	20	19	0	0	0	112.2	136	81	75	19	7	47	1	53	13	0
	Orlando	0 - 3	3.09	9	6	1	0	0	43.2	35	17	15	1	0	22	1	25	2	0
2003	Orlando	10 - 6	3.26	25	24	0	0	0	143.2	147	69	52	9	6	51	1	87	5	1
	Durham	0 - 1	7.50	2	2	0	0	0	12.0	15	10	10	6	0	4	0	4	0	0
2004	Durham	8 - 5	3.93	25	21	1	0	0	132.2	160	67	58	18	3	42	1	65	7	0
	Montgomery	1 - 2	6.35	3	3	1	0	0	17.0	17	14	12	0	0	7	1	9	1	0
Minor	League Totals	46 - 52	3.69	140	130	5	1	0	816.2	834	409	335	77	24	272	6	531	55	3

MATTHEW MANISCALCO

INF

Born:2/18/81 **HT:** 5'10" **WT:** 180 B/TR/R

Birthplace:Birmingham.AL Residence:Oxford.AL

Acquired: Rays' 8th round choice in the 2003 June Draft SigningScout: Benny Latino

2004-Hit .338 (27-for-80) in August with 14 RBI...Hit in a career-long 8 straight Aug. 5-13, drove in a career-high 4 RBI Aug. 3 at Lake Elsinore and collected a career-high 4 hits May 16 vs. Modesto. 2003 Hit .387 (24-62) against left-handed pitching... Named Second Team All-Southeastern Conference, 2003...started all 246 games in his four-year career at Mississippi State University setting a school record.

Year	Club	AVG	G	AB	R	Н	2B	3B	HR	RBI	SH	SF	НВ	ВВ	IBB	SO	SB	CS	GDP	SLG	OBP	Ε
2003	Charleston	.259	62	205	31	53	10	1	0	18	5	2	3	23	0	46	9	7	2	.317	.339	6
2004	Bakersfield	.253	124	463	56	117	23	1	0	47	10	3	2	52	1	66	22	10	14	.307	.329	23
Minor	League Totals	.254	186	668	87	170	33	2	0	65	15	5	5	75	1	112	31	17	16	.310	.332	29

BRANDONMANN

Birthplace:Tacoma.WA

LHP



WT: 165 Born:5/16/84 HT: 6'2" B/TL/L

Residence:Normandy Park, WA

Acquired: Rays 27th round choice in the 2002 June Draft Signing Scout: Paul Kirsch 2004-Tied for team lead with 5 wins...Allowed 2 ER or less in 9 of 14 starts...Had back-to-back shutout performances Aug. 19 & Aug. 24. 2003-Worked a team-high 63.0 innings at Princeton recording four wins, tied for most on the team...walked 28 batters, 4th-most in the Appy League...one of six pitchers in the league to toss a complete game.

Year	Club	W - L	ERA	G	GS	CG	SHO	SV	IP	Н	R	ER	HR	HBP	ВВ	IBB	SO	WP	вк
2002	Princeton	1 - 2	5.40	10	0	0	0	0	18.1	16	17	11	1	2	14	0	15	1	0
2003	Princeton	4 - 2	4.29	11	11	1	0	0	63.0	61	34	30	2	3	28	0	46	11	2
	Hudson Valley	0 - 2	6.97	2	2	0	0	0	10.1	8	8	8	0	0	5	0	7	0	1
2004	Hudson Valley	5 - 5	3.38	14	14	0	0	0	72.0	67	33	27	3	7	18	0	68	5	0
Minor	League Totals	10 - 11	4.18	37	27	1	0	0	163.2	152	92	76	6	12	65	0	136	17	3

CRAIG MARKELJR.

Born:6/17/80 **HT:** 5'10" **WT:** 214 **B/T** R/R

Birthplace:Harbor City, CA Residence:Carson, CA

Acquired: Signed as a free agent May 3, 2004 SigningScout: Craig Weissmann

 Year
 Club
 AVG
 G
 AB
 R
 H
 28
 3B
 HR
 RBI
 SH
 SF
 HBP BB
 IBB
 SO
 SB
 CS GDP
 SLG
 OBP
 E

 2002
 Princeton
 .245
 37
 106
 12
 26
 2
 0
 1
 1
 16
 0
 14
 0
 0
 2
 .292
 .347
 4

INF

GABRIELMARTINEZ

Born:5/17/83 HT: 6'2" WT: 180 B/T L/R

Birthplace:Ponce, Puerto Rico Residence Sabana Grande, Puerto Rico

Acquired: Rays' 27th round choice of 2001 June Draft Signing Scout: Edwin Rodriguez

2004—Named Rays' Bakersfield Player of the Year...Batted .323, T-4th in the California League, 3rd among Rays minor leaguers ...Had 141 hits, 2nd on the team, including a team-high 39 doubles, T-2nd most in the league...Collected 41 multi-hit games with three four-hit contests for a team-leading .371 on-base percentage...Hit safely in 10 straight May 31-June 10...Played at six different on-field positions (1B, 2B, 3B, LF, CF and RF) as well as four games as the DH...2003 — Ranked 5th in the NYPL with 43 RBI. 2002: He became the 5th player in Devil Rays history to hit for the cycle, July 26 vs. Bristol...finished 5th in the Appy League with 17 doubles and 10th in average (.323).

Year	Club	AVG	G	AB	R	Н	2B	3B	HR	RBI	SH	SF	НВР	ВВ	IBB	so	SB	CS	GDP	SLG	OBP	E
2002	Princeton	.323	60	217	28	70	17	1	5	26	2	0	1	27	0	38	1	1	2	.479	.400	8
2003	Hudson Valley	.292	70	243	27	71	21	2	2	43	1	1	2	22	4	52	0	1	6	.420	.354	11
2004	Bakersfield	.323	116	436	54	141	39	3	4	47	2	0	3	30	1	90	4	8	12	.454	.371	17
Minor	League Totals	.315	246	896	109	282	77	6	11	116	5	1	6	79	5	180	5	10	20	.451	.374	36

LUIS MATEO

Born: 8/9/81 HT: 6'2" WT: 208 B/T R/R

Birthplace: San Pedro de Macoris, DR **ResidenceS**an Pedro de Macoris, DR

Acquired: Signed as a free agent on January 3, 1999 Signing Scout: Rudy Santin

2004 – Led Bakersfield with 143 hits, 19 home runs (T-8th in the Cal League) and 69 RBI...Hit safely in 23 straight starts 7/8 – 7/31 with 12 multi-hit affairs and 12 doubles over the stretch...Had two 2-HR games 8/24 and 8/29, all offVisalia starter Ben Crockett...Tabbed as having the best arm in the Cal League by Baseball America. 2003 Doubled in five straight games July 5-10...belted a grand slam 8/14 at Inland Empire...followed it up the next night with a pair of home runs against High Desert...had a 4-hit game on 7/1 and 7/18...did not walk in 34 consecutive games from 6/13-7/23 but did hit safely in 18 straight games from 6/28-7/15. 2001 Had a 4-for-4 game with 2 doubles, 8/12 at Brooklyn. 2000 Ranked 2nd in the NYPL with 85 strike-outs.

Year	Club	AVG	G	AB	R	Н	2B	3B	HR	RBI	SH	SF	НВ	ВВ	IBB	SO	SB	CS	GDP	SLG	OBP	Е
1999	DSL-Devil Rays	.318	59	233	55	74	15	1	12	58	0	4	5	21	2	28	2	3	15	.545	.380	6
	Princeton	.130	13	54	3	7	1	0	1	8	0	1	0	1	0	18	1	0	4	.204	.143	1
2000	Hudson Valley	.206	68	248	29	51	7	1	3	17	0	0	2	20	0	85	4	3	4	.278	.270	15
2001	Hudson Valley	.258	56	225	26	58	16	0	6	28	0	2	3	7	0	62	9	1	7	.409	.287	3
2002	Charleston	.207	43	150	17	31	6	1	5	19	0	0	3	6	0	43	2	2	6	.360	.252	7
	Hudson Valley	.200	10	30	3	6	1	0	1	3	0	0	0	0	0	7	0	1	0	.333	.200	0
	Bakersfield	.226	23	84	10	19	6	0	3	8	0	0	0	3	0	26	0	1	2	.405	.253	0
2003	Bakersfield	.280	107	400	45	112	26	0	11	46	1	0	3	8	0	130	1	3	9	.428	.299	13
2004	Bakersfield	.300	120	476	59	143	28	2	19	69	0	2	5	10	1	131	13	4	4	.487	.320	14
Minor	League Totals	.264	499	1900	247	501	106	5	61	256	1	9	21	76	3	530	32	17	51	.421	.298	63

IAROD MATTHEWS

Born: 11/10/82 HT: 6'2"

WT: 212 B/TR/R

Residence:Olympia, WA Birthplace:Olympia, WA



Acquired: Rays' 21st round choice of 2001 June Draft SigningScout:Paul Kirsch

2004–Made 15 starts, losing his final 5 decisions, before moving to the bullpen...Finished season with 5 straight scoreless outings (7.2-IP 2-H, 2-BB, 12-SO)... Was touched for 4 HR in his season debut 4/10 at Huntsville...Went 3-2 with a 2.10 ERA at home, 0-5, 5.29 on road. 2003-Credited with his first complete game 7/13 at Visalia in game one of a doubleheader...hurled 8.0 innings of shutout ball 6/9 against Lake Elsinore striking out seven and allowing just one hit. 2002 Started his professional career 3-0 with a 0.90 ERA in his first five starts (30.0-IP, 3ER, 28SO, 4BB)...Was name Rays organization Pitcher of the Month for April...13 of his 24 starts were quality starts.

Year	Club	W - L	ERA	G	GS	CG	SHO	sv	IP	Н	R	ER	HR	НВР	ВВ	IBB	so	WP	ВК
2002	Charleston	7 - 9	3.60	24	24	0	0	0	137.2	131	67	55	7	10	37	2	115	4	1
2003	Bakersfield	8 - 7	4.02	23	21	1	0	0	121.0	131	62	54	12	9	27	0	109	5	0
2004	Montgomery	3 - 7	3.67	24	15	1	0	0	100.2	85	49	41	12	5	25	0	84	2	0
Minor	League Totals	18 - 23	3.76	71	60	2	0	0	359.1	347	178	150	31	24	89	2	308	11	1

RYAN McCALLY

RHP

RHP

HT: 6'1" WT: 195 Born:2/27/81

Residence Phoenix, AZ

Birthplace: Phoenix, AZ Acquired: Rays' 23rd round choice in the 2003 June Draft

Signing Scout: Fred Repke

2004-Began year with Charleston...Compiled a 14.1 inning (6-G) scoreless streak 6/22-7/11 upon his promotion to Bakersfield on 6/18...Earned his first professional save 7/20 against San lose with 3.0 scoreless innings.

B/TR/R

•Recorded 13 career saves at Stanford University, tied for 8th-most in school history.

Year	Club	W - L	ERA	G	GS	CG	SHO	sv	IP	Н	R	ER	HR	НВР	ВВ	IBB	so	WP	ВК
2003	Charleston	0 - 0	4.50	2	0	0	0	0	4.0	4	2	2	0	0	1	0	5	0	0
	Hudson Valley	1 - 2	3.35	9	8	0	0	0	45.2	47	21	17	3	3	11	0	31	0	0
2004	Charleston	2 - 3	5.35	15	2	0	0	0	38.2	60	25	23	2	3	7	0	25	0	0
	Bakersfield	4 - 3	3.43	24	0	0	0	2	42.0	43	16	16	4	4	13	1	31	3	0
Minor	League Totals	7 - 8	3.97	51	10	0	0	2	131.1	154	64	58	9	10	32	1	93	3	0

JACOB McGEE

LHP

HT: 6'3" WT: 190 Born:8/6/86 B/TL/L

Birthplace:San Jose, CA ResidenceSparks, NV

Acquired: Selected in the 5th round of the 2004 June Draft SigningScout:Fred Repke 2004-Named Princeton Pitcher of the Year...Led staff with 5 wins and tied for team lead with 53 strikeouts.

Year	Club	W - L	ERA	G	GS	CG	SHO	SV	IP	Н	R	ER	HR	HBP	BB	IBB	SO	WP	BK
2004	Princeton	5 - 1	3.97	12	12	0	0	0	56.2	49	30	25	5	0	25	1	53	5	01

GRAIG MERRITT

Born:7/2/78 HT: 6'1"

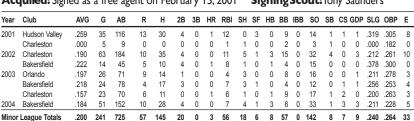
B/TR/R

Birthplace: Maple Ridge, B.C., Canada

Residence Pitt Meadows, B.C., Canada

Acquired: Signed as a free agent on February 15, 2001 Signing Scout: Tony Saunders

WT: 205



TRAVIS MINIX

RHP

Born:8/8/77 HT: 6'1" WT: 199 Birthplace: Knox, IN

Residence: Hamlet, IN

Acquired: Rays' 23rd round choice of 1999 June Draft Signing Scout: Matt Kinzer

2004-Began the year with Montgomery where he finished 7 games and gave up just 3 runs in 15.1 innings of work...promoted to Durham June 12 where he allowed just 1 ER in the month of July over 8 appearances (13.1 IP) with the Bulls. 2003 Appeared in a team-high 44 games...worked to a 2.28 ERA at home holding opponents to a .236 average compared to a 5.75 road ERA with opponents batting .314. 2001 Named Pitcher of the Month for Bakersfield in July (3-0, 0.57, IER, 15.2 IP, 19-SO, 3-BB)...Recorded a save in each of his last 7 appearances...Did not allow an earned run in 16.1 IP from 7/4-8/8 (10 appearances)...Also did not allow a run in his last 13.1 IP 8/10-9/1 (11 appearances). 1999-Led Hudson Valley with a 1.44 ERA.

B/TR/R

Year	Club	W - L	ERA	G	GS	CG	SHO	SV	IP	Н	R	ER	HR	HBP	ВВ	IBB	SO	WP	BK
1999	Hudson Valley	2 - 2	1.44	27	0	0	0	7	56.1	36	11	9	2	2	12	2	68	3	0
2000	Charleston	4 - 2	3.33	48	1	0	0	2	78.1	85	36	29	5	2	27	1	73	1	0
2001	Bakersfield	5 - 1	3.34	44	0	0	0	10	67.1	67	27	25	3	1	19	3	70	4	1
2002	Orlando	5 - 7	3.04	38	1	0	0	0	68.0	70	31	23	3	2	29	3	49	1	0
2003	Orlando	5 - 3	3.86	44	6	0	0	0	79.1	86	40	34	7	1	14	1	70	1	0
2004	Montgomery	0 - 0	1.76	12	0	0	0	1	15.1	12	3	3	1	1	3	1	18	1	0
	Durham	3 - 0	4.75	22	0	0	0	1	36.0	39	27	19	6	0	10	2	28	2	0
Minor	League Totals	24 - 15	3.19	235	8	0	0	21	400.2	395	175	142	27	9	114	13	376	13	1

RICARDOMONTILLA

RHP

Born:4/23/88 HT: 6'2" WT: 155 B/TR/R

Birthplace:Panama City, Panama Residence Panama City, Panama

Acquired: Signed as a free agent July 16, 2004 Signing Scout: Rudy Santin

NICK MORAN

RHP

Born:1/3/80 HT: 6'5" WT: 205 B/TR/R

Birthplace:Sacramento, CA Residence Elk Grove, CA

Acquired: Signed as a free agent Jan 8, 2004 SigningScout: Jason Smith (Indians)

2004 Missed the season recovering from surgery in 2003...2003-Returned to Kinston where he was 4-0 with a 3.55 ERA before landing on the season-ending DL with a right forearm strain...2002-Was 2-3 in 9 starts with Kinston...Season ended when he underwent right elbow surgery on June 6...**2001**-Selected by the Cleveland Indians in the 3rd round of the 2001 June Draft...Played his first season with Mahoning Valley where he led the Scrappers in wins (5), starts (15-also led the NYPL), innings pitched (79.1) and strikeouts (66).

Year	Club	W - L	ERA	G	GS	CG	SHO	SV	IP	Н	R	ER	HR	НВР	ВВ	IBB	so	WP	вк
2001	Mahoning Valley	5 - 2	3.40	15	15	0	0	0	79.1	82	36	30	6	6	13	0	66	4	0
2002	Kinston	2 - 3	4.73	9	9	0	0	0	51.1	51	33	27	5	8	17	1	46	3	0
2003	Kinston	4 - 0	3.55	6	6	0	0	0	33.0	32	14	13	4	2	7	0	20	1	0
2004								Di	d Not Pito	ch - Inju	ired								
Minor	League Totals	11 - 5	3.85	30	30	0	0	0	163.2	165	83	70	15	16	37	1	132	8	0

ADAM MORENO

RHP

Born:3/5/84 HT: 6'1" WT: 195 B/T R/R
Birthplace:Fresno, CA Residence-Fresno, CA

Acquired: Rays' 11th round choice of 2002 June Draft SigningScout: Hank King

2004-Missed his second straight season recovering from right shoulder surgery. **2003**-Missed season due to a right shoulder injury.

Year	Club	W - L	ERA	G	GS	CG	SHO	sv	IP	Н	R	ER	HR	НВР	ВВ	IBB	so	WP	BK
2002	Princeton	0 - 3	4.33	14	8	0			62.1		39	30	4	4	22	0	40	2	1
2002 Princeton 0 - 3 4.33 14 8 0 0 0 62.1 68 39 2003 Did Not Pitch-Injured 2004 Did Not Pitch-Injured																			
	League Totals	0 - 3	4.33	14	8	0		0	62.1	68	39	30	4	4	22	0	40	2	1

JOSEPH MURO

RHP

Born:2/16/84 **HT:** 6'0" **WT:** 165 **B/T**R/R

Birthplace:La Mirada, CA Residence:Chino, CA

Acquired: Rays' 9th round choice in the 2004 June Draft **SigningScout:** Craig Weissmann

Year	Club	W - L	ERA	G	GS	CG	SHO	SV	IP	Н	R	ER	HR	HBP	ВВ	IBB	so	WP	BK
2004	Princeton	1 - 3	10.25	10	6	0	0	0	26.1	36	34	30	5	6	34	0	21	12	1

MICHAEL NAVAROLI

RHP



Birthplace:Palm Beach Gardens, FL Residence:North Palm Beach, FL

Acquired: Rays' 17th round choice of 2001 June Draft **SigningScout:**Kevin Elfering • **2003** Allowed just one earned run in 26 games (36.0 IP) from 6/17–8/30, a 0.25 ERA...fanned

2003 Allowed just one earned run in 26 games (36.0 IP) from 6/17–8/30, a 0.25 ERA...fanned
 36 batters and walked 10 over the stretch.

Year	Club	W - L	ERA	G	GS	CG	SHO	sv	IP	Н	R	ER	HR	НВР	ВВ	IBB	so	WP	вк
2002	Charleston	2 - 4	5.09	36	0	0	0	1	53.0	70	37	30	5	4	23	2	42	5	0
2003	Charleston	0 - 1	2.67	21	0	0	0	0	27.0	38	16	8	0	1	5	1	26	3	0
	Hudson Valley	1 - 0	0.73	8	0	0	0	1	12.1	9	3	1	0	0	4	0	11	0	0
2004	Bakersfield	0 - 5	6.00	32	0	0	0	2	39.0	51	28	26	3	6	23	5	25	6	0
Minor	League Totals	3 - 10	4.39	97	0	0	0	4	131.1	168	84	64	8	11	55	8	104	12	0

TOMMY NICHOLS

INF

Born:8/27/83 **HT:** 6'4" **WT:** 200 **B/T** R/R





Acquired: Rays' 14th round choice of 2001 June Draft SigningScout: Hank King

2004—Had his first career multi-home run game 5/27 at Greensboro...Repeated the feat 7/19 (G-2) at Savannah, would finish the day 5-for-7 with 3 HR, 7 RBI and 4 R. 2003 Led the P-Rays in RBI and doubles.

Year	Club	AVG	G	AB	R	Н	2B	3B	HR	RBI	SH	SF	НВ	ВВ	IBB	SO	SB	cs	GDP	SLG	OBP	E
2001	Princeton	.205	43	151	14	31	4	1	1	18	1	0	2	6	0	51	1	0	4	.265	.245	4
2002	Princeton	.308	5	13	1	4	0	0	0	0	0	0	0	4	0	3	1	0	2	.308	.471	2
2003	Princeton	.266	55	203	21	54	12	1	1	34	1	0	2	17	0	55	7	2	7	.350	.329	8
2004	Charleston	.214	82	285	35	61	10	0	12	41	1	0	3	24	0	97	0	0	7	.375	.282	7
Minor	League Totals	.230	185	652	71	150	26	2	14	93	3	0	7	51	0	206	9	2	20	.340	.293	21

CHRIS NOWAK

INF

Born:2/21/83 **HT:** 6'5" **WT:** 225 **B/T** R/R

Birthplace:Milwaukee,WI Residence:Pewaukee,WI

Acquired: Rays' 19th round choice in the 2004 June Draft SigningScout: Hank King

2004-Collected 4 hits 8/31 at Lowell, including two doubles, a triple and 4 RBI...Drew 4 walks 7/4 against Staten Island. 2003 Struck out 61 times to lead the P-Rays, 5th most in the Appy League...went 0-15 with 13 K's 7/17-22.

Year	Club	AVG	G	AB	R	Н	2B	3B	HR	RBI	SH	SF	НВ	ВВ	IBB	so	SB	CS	GDP	SLG	OBP	Е
2004	Hudson Valley	.279	62	219	26	61	18	3	1	32	1	2	8	16	1	35	1	2	1	.402	.347	7

ADAM OLOW

OF

Born:4/2/77 HT: 6'4" WT: 215 B/T R/R

Birthplace:San Diego, CA Residence:Lemon Grove, CA

Acquired: Signed as a free agent on Dec. 21, 2004

2004-Set career highs in every major offensive category...Set a Northern League record with a .376 average for the year...Reached base in all but 10 games...Had a 4-for-4 game 6/4 at Kansas City when he drove in 7 runs...2003-Joined St. Paul of the Independent Northern League...hit safely in 15 of his first 16 games including 11 straight 5/28-6/8...Drove in 10 runs over a 6 game stretch 7/1-8...His .419 OBP ranked 4th in the league while his .327 average ranked 6th...2002-Led the Frontier League (Ind.) in OBP (.485), ranked 2nd in walks (60) and runs scored (71) and 5th in average (.345)...Was named to both the mid-season and annual league All-Star team...2000-Made his pro debut with Dubois City of the Indep. Frontier League.

Attended Chapman (CA) University where he holds the school career records for average (.411) and doubles (46) and owns the single season records for runs (62), hits (82) and average (.463).

Year	Club	AVG	G	AB	R	Н	2B	3B	HR	RBI	SH	SF	НВ	ВВ	IBB	SO	SB	CS	GDP	SLG	OBP	E
2000	Dubois City	.270	38	122	27	33	2	0	0	8	2	1	3	19	0	16	9	1	3	.287	.379	3
2001	Dubois City	.275	60	200	39	55	6	1	4	19	0	1	11	27	0	25	8	3	9	.375	.389	3
2002	Dubois City	.345	74	264	71	91	15	2	10	59	0	3	15	60	7	41	22	2	6	.530	.485	2
2003	St. Paul	.327	60	214	44	70	9	1	5	38	0	3	3	33	0	21	9	2	3	.449	.419	0
2004	St. Paul	.376	88	340	76	128	29	4	7	70	0	2	15	34	1	47	16	2	4	.547	.453	2
Minor	League Totals	.331	320	1140	257	377	61	8	26	194	2	10	47	173	8	150	64	10	25	467	436	10

SALVADOR PAREDES

Born:6/16/84 HT: 6'1"

WT: 170 B/TR/R

Birthplace: Nagua, DR ResidenceSanto Domingo, DR



Acquired: Signed as a free agent on February 1, 2001 SigningScout:Rudy Santin

2004-Singled home the winning run 6/25 vs. Vermont for the walk-off win. 2003 Struck out 61 times to lead the P-Rays, 5th most in the Appy League...went 0-15 with 13 K's 7/17-22.

Year	Club	AVG	G	AB	R	Н	2B	3B	HR	RBI	SH	SF	НВ	ВВ	IBB	so	SB	cs	GDP	SLG	OBP	Ε
2001	DSL-Devil Rays	.230	51	165	14	38	6	0	1	11	2	0	3	6	0	41	6	2	2	.285	.270	17
2002	Princeton	.258	55	186	21	48	5	0	0	16	2	1	4	19	0	56	5	3	1	.285	.338	19
2003	Princeton	241	63	199	33	48	4	0	2	19	1	2	4	15	0	61	7	8	1	.291	.305	15
2004	Hudson Valley	.192	49	156	20	30	6	0	1	17	2	3	0	4	0	50	3	1	0	.250	.209	10
Minor	League Totals	.232	218	706	88	164	21	0	4	63	7	6	11	44	0	208	21	14	4	.279	.286	44

JOSH PARKER

Birthplace:Birmingham, AL

INF

Born:1/12/81 HT: 6'5" WT: 234 B/TR/R

ResidenceLouisville, KY

Acquired: Rays' 29th round choice of 2001 June Draft SigningScout:Skip Bundy

2004-Recorded 15+ saves for the 3rd straight year...Converted 16 straight save opportunities 5/16-7/28 with Montgomery...Had the 5th most saves in the Southern League, converting 19 of 23 opportunities...2003-Set a career high with 28 saves, 2nd-most in the organization and tied for 13th among all minor leaguers...tied for 4th-most saves in the California League (16)... was the only minor leaguer to record at least 12 saves in two leagues...converted nine straight save opportunities to begin the season without surrendering a run over the 14-game stretch...selected as the California League Rolaids Relief Man award winner in April...tossed a scoreless inning in the California League All-Star Game. 2002 Ranked 5th in the SAL with 36 games finished. 2001-Finished 5th in the NYPL with 17 games finished.

Year	Club	W - L	ERA	G	GS	CG	SHO	sv	IP	Н	R	ER	HR	HBP	ВВ	IBB	so	WP	вк
2001	Princeton	2 - 1	2.35	22	0	0	0	5	30.2	29	12	8	0	3	6	0	34	3	1
	Charleston	2 - 1	2.70	3	0	0	0	0	6.2	7	3	2	0	0	4	1	4	2	0
2002	Charleston	3 - 7	2.85	45	0	0	0	15	60.0	75	29	19	3	6	22	3	64	10	0
	Bakersfield	0 - 2	9.00	8	0	0	0	1	9.0	18	9	9	1	0	6	0	8	3	0
2003	Bakersfield	0 - 0	1.38	31	0	0	0	16	32.2	32	6	5	0	1	4	0	42	0	0
	Orlando	0 - 3	3.10	24	0	0	0	12	29.0	29	13	10	0	0	7	0	19	2	1
2004	Montgomery	0 - 2	3.94	42	0	0	0	19	48.0	44	23	21	6	1	12	1	54	4	1
	Durham	0 - 1	3.00	12	0	0	0	0	12.0	15	4	4	0	1	7	1	7	0	0
Minor	League Totals	7 - 17	3.08	187	0	0	0	68	228.0	249	99	78	10	12	68	6	232	24	3

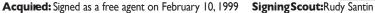


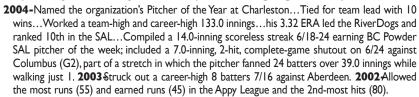
TONY PEGUERO

RHP

Born:2/17/81 HT: 6'3" WT: 174 B/T R/R







Year	Club	W - L	ERA	G	GS	CG	SHO	sv	IP	Н	R	ER	HR	НВР	ВВ	IBB	so	WP	BK
2000	DSL-Devil Rays	4 - 2	3.12	16	1	0	0	0	40.1	41	24	14	2	4	18	0	34	6	1
2001	DSL Devil Rays	5 - 3	2.62	15	11	2	2	1	89.1	68	31	26	3	5	24	0	50	4	0
2002	Princeton	0 - 6	7.45	13	11	0	0	0	54.1	80	55	45	8	6	13	0	28	6	1
2003	Hudson Valley	4 - 6	3.34	12	12	0	0	0	56.2	60	26	21	0	7	15	0	55	4	2
2004	Charleston	10 - 6	3.32	23	23	1	1	0	133.0	135	61	49	9	4	22	0	87	4	1
Minor	League Totals	23 - 23	3.73	79	58	3	3	1	373.2	384	197	155	22	26	92	0	254	24	- 5

ANTONIO PEREZ

LHP

Born: 6/12/81 HT: 5'9" WT: 165 B/T S/L

Birthplace: Chula Vista, CA Residence: Chula Vista, CA

Acquired: Signed as a free agent on June 11, 2003 Signing Scout: Craig Weissmann

2004-Allowed just 1 ER in his first 17.2 IP (9-G)...His ERA stayed below 2.00 for all but 6 days of the season until he allowed a season-high 4 runs in his final outing Sept. 4 vs. Capital City. 2003-Appeared in 28 games, tied for 4th-most in the NYPL...suffered the 4th-most losses in the league.

Year	Club	W - L	ERA	G	GS	CG	SHO	SV	IP	Н	R	ER	HR	HBP	ВВ	IBB	SO	WP	BK
2003	Hudson Valley	4 - 7	5.23	28	0	0	0	3	31.0	32	19	18	2	2	14	1	30	2	0
2004	Charleston	4 - 3	2.17	45	0	0	0	1	74.2	77	38	18	1	1	22	1	51	2	0
Minor	League Totals	8 - 10	3.07	73	0	0	0	4	105.2	109	57	36	3	3	36	2	81	4	0

FERNANDOPEREZ

OF

Born:4/28/83 HT: 6'I" WT: 195 B/T R/R

Birthplace:Elizabeth, N | ResidencePrinceton | unction, N |

Acquired: Rays' 7th round choice in the 2004 June Draft
SigningScout:Brad Matthews

2004- Led team with 24 stolen bases, 5th most in NYPL and among Rays' minor leaguers...Reached base in all but 8 games played.

 Attended Columbia University (NY) where he is ranked 8th all-time with 53 career steals...Was named to the All-lvy second team in 2004.

Year	Club	AVG	G	AB	R	Н	2B	3B	HR	RBI	SH	SF	НВ	BB	IBB	SO	SB	CS	GDP	SLG	OBP	E
2004	Hudson Valley	.232	69	267	46	62	8	5	2	20	1	3	3	30	0	70	24	4	0	.322	.314	4

JASON PHILLIPS

RHP

Born: 3/22/74 HT: 6'6" WT: 235 B/T R/R

Birthplace: Williamsport, PA Residence: Montoursville, PA

Acquired: Signed as a free agent on Dec. 15, 2004 SigningScout: Steve Fleming (Pirates)

2004-Was 2-7 with a 7.72 ERA in 14 games with the Orix Blue Wave of the Japanese Baseball League...2003-Opened the year with Buffalo (AAA), won 5 of his first 6 starts (5-0, 2.70 ERA) leading to his recall on 5/18...Made 3 appearances with the Indians (0-1, 9.00 ERA) before he was out-

righted 5/29...Received his release from the organization 6/28...2002-Made two stints with Cleveland (1-3, 4.97), his first appearance in the big leagues since 1999... Recorded his first and only major league victory in start on 7/15 vs. CWS...His season was cut short on 8/28 with an elbow injury...He underwent surgery on 9/11 in Cleveland by Dr. Mark Schickendantz to remove bone spurs and loose bodies and transpose the ulnar nerve...2001 - Joined the Indians organization in June after being released from the Pittsburgh Pirates Double A club in his tenth season in the Pirates organization...Did not start the season until 5/11 due to shoulder discomfort out of spring training...Posted a 2-0 with a 1.32 ERA (3GS, 13.2IP,8H, 2ER, 6BB, 9SO) for Team USA in the World Cup in Chinese Taipei...2000-Season was limited to just 6 starts and 30.2 innings as he recovered from right shoulder surgery...Started the year on the active roster for Nashville (AAA) before being shutdown for the season on 5/8... 1999-Was a member of Pittsburgh's Opening Day roster, making his major league debut on 4/5 vs. Montreal, surrendering 4 runs in 0.2 IP (first pitch thrown was a homer by Chris Widger)...Optioned to Nashville on 4/30...Had right shoulder surgery on 6/17 to repair a torn labrum and rotator cuff by Dr. Brian Jewell and missed the remainder of the season... 1998-Began the season with AA Carolina... Tossed a 5-hit shutout on 7/29 vs. West Tenn and was named Southern League Pitcher of the Week for his effort...His 13 losses were tied for the Southern League lead and his 135 combined strikeouts were 3rd among Pittsburgh farmhands...1997-His 162 strikeouts led all Pittsburgh minor league pitchers...Finished 2nd in the Carolina League in strikeouts (140), 3rd in wins (11), 9th in ERA (3.76)...Tossed 4 complete games and 2 shutouts...1996- Posted a combined 10-10 record with a 3.36 ERA in 27 starts with A Augusta and A Lynchburg... I 995-Made first pro relief appearance on 4/7 at Fayetteville...Allowed just 2 homers on the year... I 994-Spent the season at Class A Augusta and finished 3rd in the league in walks allowed (88) and 5th with 12 losses...Ranked 2nd in the league with 21 wild pitches...Lost his last 8 decisions... 1993-Ranked second on the team in innings (71.1) and strikeouts (66)... 1992-Selected by the Pittsburgh Pirates in the 14th round of the June Draft... Made his pro debut with the Pirates of the Gulf Coast League.

	-																		
Year	Club	W - L	ERA	G	GS	CG	SHO	sv	IP	Н	R	ER	HR	HBP	ВВ	IBB	so	WP	вк
1992	GCL Pirates	1 - 2	8.47	4	4	0	0	0	17.0	21	21	16	0	0	13	-	10	4	4
1993	Welland	4 -6	3.53	14	14	0	0	0	71.1	60	44	28	2	9	36	-	66	15	4
1994	Augusta	6 - 12	6.73	23	23	1	0	0	108.1	118	97	81	4	12	88	-	108	21	3
1995	Augusta	4 - 3	3.60	30	6	0	0	0	80.0	76	46	32	2	0	53	-	65	10	0
1996	Augusta	5 - 4	2.41	14	14	1	1	0	89.2	79	35	24	3	6	29	-	75	9	1
	Lynchburg	5 - 6	4.52	13	13	1	1	0	73.2	82	47	37	3	5	35	-	63	6	1
1997	Lynchburg	11 - 6	3.76	23	23	2	1	0	138.2	129	66	58	10	6	35	-	140	9	1
	Carolina	1 - 2	2.32	4	4	2	1	0	31.0	21	8	8	1	4	9	-	22	2	0
1998	Carolina	7 - 13	4.71	25	25	1	1	0	151.0	161	89	79	14	9	52	-	114	10	3
	Nashville	2 - 0	2.59	5	5	0	0	0	31.1	38	10	9	3	1	12	-	21	3	0
1999	PITTSBURGH	0 - 0	11.57	6	0	0	0	0	7.0	11	9	9	2	0	6	1	7	2	0
	Nashville	0 - 0	15.00	1	1	0	0	0	3.0	6	6	5	0	0	5	-	5	1	0
2000	Nashville	2 - 4	4.70	6	6	0	0	0	30.2	30	20	16	4	3	18	-	18	0	0
2001	Altoona	0 - 1	10.00	6	1	0	0	0	9.0	18	11	10	0	1	4	-	4	2	0
	Akron	2 - 1	4.13	10	3	0	0	0	24.0	18	11	11	2	1	15	-	20	2	0
	Buffalo	2 - 2	3.34	8	6	1	0	0	35.0	27	15	13	3	2	8	-	25	0	0
2002	Buffalo	7 - 4	3.39	16	16	1	0	0	98.1	88	37	37	8	7	17	-	71	0	0
	CLEVELAND	1 - 3	4.97	8	6	0	0	0	41.2	41	24	23	7	4	20	0	23	0	1
2003	Buffalo	10 - 1	2.12	13	12	1	0	0	85.0	68	24	20	4	5	19	0	56	0	0
	CLEVELAND	0 - 1	9.00	3	0	0	0	0	5.0	9	5	5	1	0	2	0	2	0	0
2004	Orix (Japan)*	2 - 7	7.72	14	12	0	0	0	59.0	79	60	51	13	-	31	-	36	-	-
Minor	league Totals	69 - 67	4.04	215	176	11	5	0	1077.0	1040	631	484	63	71	448		883	94	17
Major	League Totals	1 - 4	6.20	16	6	0	0	0	53.2	61	38	37	10	4	28	1	30	2	1

*2004=Unofficial stats (do not count in total)

LHP

JOHN PRICE

Born:7/10/81

HT: 6'2" **WT:** 220 B/TL/L

Residence:LaPlace, LA Birthplace:Baton Rouge, LA Acquired: Signed as a free agent on June 10, 2004 Signing Scout: Skip Bundy

2004-Surrendered just 2 ER over his final 8 outings (10.2 IP).





JASON PRIDIE Born:10/9/83 HT: 6'1"

Birthplace: Phoenix. AZ

WT: 188 B/T L/R

Residence:Higley, AZ



OF

Acquired: Rays' 2nd round draft choice of 2002 June Draft **SigningScout:**Craig Weismann 2004-Led the South Atlantic League with 103 runs scored...Became the second player in Charleston baseball history to score 100+ runs in a single season (also Marvel Wynne-106 for the Charleston Rainbows in 1980)...Tied for 3rd in the league with 11 triples, ranked 8th with 142 hits...Belted 4 home runs in 5 games 7/16-21...Hit his first career grand slam and had a career-high 5 RBI in game one on 6/24 at Columbus...Rated as the organization's best defensive outfielder by Baseball America. 2003 Led the South Atlantic League with 10 triples and the RiverDogs with 28 doubles...went 4-for-4 with 3 RBIs 6/22 at Augusta...had a SAL-high 530 at-bats. 2002 Finished in the top five in six offensive categories in the Appy League...He led the league with 105 hits, 2nd all-time in the league's history tied with Kirby Puckett...The Arizona native hit safely in 59 of 67 games including a 20-game streak from July 3-24 (39-for-98, .398)...The streak was tied for the 3rd longest in organizational history...Pridie finished 3rd in batting average at .368, first in hits (105) first in triples (9), 5th in slugging (.547), 4th in extrabase hits (28) and 2nd in runs (60)...He scored a run in 42 of 67 games, had 33 multi-hit games and was hitting above .300 from July 11 through the rest of the season...In August, he was named Co-Rays Player of the Month with his teammate Bankston (.386, 39/101, 5-2B, 5-3B, 5-HR, I7RBI, I9R)...Named to the All-Age All-Star Team for 18 year olds by Baseball America ... Rated Best Hitter in the Rays Organization by Baseball America and Best Tools ... Led all Appy League outfielders with 172 putouts and 11 assists.

Year	Club	AVG	G	AB	R	Н	2B	3B	HR	RBI	SH	SF	НВР	ВВ	IBB	SO	SB	CS	GDP	SLG	OBP	E
2002	Princeton	.368	67	285	60	105	12	9	7	33	1	1	2	19	1	35	13	9	2	.547	.410	2
	Hudson Valley	.344	8	32	4	11	1	1	1	1	0	0	0	3	1	6	0	0	0	.531	.400	1
2003	Charleston	.260	128	530	75	138	28	10	7	48	3	5	4	30	1	113	26	17	2	.391	.302	5
2004	Charleston	.276	128	515	103	142	27	11	17	86	9	8	6	37	3	114	17	6	1	.470	.327	4
Minor	League Totals	.291	331	1362	242	396	68	31	32	168	13	14	12	89	6	268	56	32	5	.457	.336	12

MIKEPROCHASKA

LHP



Born:5/23/80 HT: 6'1" WT: 210 B/T L/L
Birthplace:Memphis,TN Residence:Raleigh, NC

Acquired: Rays' 16th round choice of 2002 June Draft SigningScout:Jonathan Bonifay

2004-Surrendered a home run in 7 straight starts 7/25-8/30...Allowed 2 ER or less in 10 of 11 starts with Bakersfield. 2003-Worked to the 10th-best ERA in the SAL. 2002-Struck out 11 batters in each of his last two starts, both losses...had the 5th-best SO/9.0 IP ratio for a starter in the NYPL (9.62).

Year	Club	W - L	ERA	G	GS	CG	SHO	SV	IP	Н	R	ER	HR	HBP	ВВ	IBB	so	WP	BK
2002	Hudson Valley	3 - 6	4.07	15	11	1	0	1	73.0	78	43	33	6	2	17	0	77	5	1
2003	Charleston	9 - 7	2.98	29	20	0	0	0	124.0	111	49	41	10	8	35	0	76	6	0
2004	Bakersfield	6 - 2	1.70	11	11	0	0	0	63.2	67	15	12	3	0	16	1	56	0	0
	Montgomery	4 - 10	5.48	16	16	1	0	0	92.0	112	60	56	14	2	28	0	68	5	0
Minor	League Totals	22 - 25	3.62	71	58	2	0	1	352.2	368	167	142	33	12	96	1	277	16	1

JASON PRUETT

LHP

6

Born:1/21/79 HT: 6'3" W7

Birthplace:McKinney,TX

WT: 220 B/T L/L

Residence Princeton, TX

Acquired: Rays' 13th round choice of 1999 June Draft Signing Scout: Doug Gassaway

2004-Appeared in 8 games when his season was cut short by a right shoulder sprain...Allowed 4 runs on 3 home runs in his final outing 5/10...had allowed just 1 run in his previous 7 outings with 8 strikeouts and no walks. 2003 Made a team-high 48 appearances. 2000 Finished T-

4th in the South Atlantic League with 49 games...Ranked third in Rays organization with 15 saves. 1999-Pitched seven scoreless innings in five playoff games for HV.

Year	Club	W - L	ERA	G	GS	CG	SHO	SV	IP	Н	R	ER	HR	HBP	ВВ	IBB	so	WP	BK
1999	Hudson Valley	4 - 2	1.99	25	0	0	0	1	40.2	32	13	9	1	1	8	0	29	1	1
2000	Charleston	6 - 4	2.49	49	0	0	0	13	68.2	55	30	19	4	1	20	0	73	2	0
	St. Petersburg	2 - 1	0.84	8	0	0	0	2	10.2	11	2	1	0	0	3	0	7	1	0
2001	Orlando	2 - 5	5.12	38	0	0	0	1	51.0	59	38	29	5	2	19	0	29	3	0
2002								D	id Not Pit	ch-Injui	red								
2003	Bakersfield	2 - 0	3.78	48	0	0	0	1	47.2	54	23	20	3	5	16	0	34	3	0
2004	Montgomery	0 - 1	6.14	8	0	0	0	0	7.1	13	5	5	3	1	1	0	9	0	0
Minor	League Totals	16 - 13	3.31	176	0	0	0	18	226.0	224	111	83	16	10	67	0	181	10	1

JOHNNYRABURN

INF

Born:2/16/79 **HT:** 6'1" **WT:** 160 **B/T**S/R

Birthplace:Tampa, FL Residence:Plant City, FL

Acquired:Via the Rule V Draft (AAA Phase) from the Milwaukee Brewers on Dec. 13, 2004 **Signing Scout:**Tom Kotchman (Angels)

2004- Appeared in 115 games with Huntsville (AA)...Had a 4-hit game 6/17 at Birmingham...2003- Played in High Desert (A)...Hit .347 (17-95) over the season's final month...On 8/27, he appeared at all nine positions in a game against Lancaster (pitched 0.2 scoreless baseball, 1bb, 1so)...2002-Played 115 games with Rancho Cucamonga (.292, 20-2B, 36-RBI)...Acquired by the Milwaukee Brewers as a player to be named later along with C Jorge Fabregas on 8/14 in exchange for OF Alex Ochoa and C Sal Fasano...Ranked 3rd in the Cal League in walks (84) and stolen bases (40)...2001- Spent the year with Cedar Rapids (A)...Collected 5 hits and scored 4 runs 5/1 at Peoria...Led the team with a .315 average and 63 walks...2000-Selected by the Angels in the 16th round of the 2000 June Draft...Made his debut with Boise (A)...Led the Northwest League with 54 walks and ranked 4th in triples (4) and 3rd in stolen bases (28).

Attended the University of South Florida...Graduated from East Bay High School in Gibsonton, FL

Year	Club	AVG	G	AB	R	Н	2B	3B	HR	RBI	SH	SF	НВ	ВВ	IBB	SO	SB	CS	GDP	SLG	OBP	E
2000	Boise	.254	72	280	49	71	12	4	0	34	4	3	2	54	0	72	28	3	2	.325	.375	24
2001	Cedar Rapids	.315	68	235	56	74	2	1	0	12	4	1	5	63	1	43	37	7	1	.332	.467	21
2002	Rancho Cucamonga	.292	115	448	71	131	20	5	1	36	4	3	3	77	2	88	35	19	4	.366	.397	32
	High Desert	.212	16	66	8	14	3	1	0	3	0	0	0	7	0	13	5	1	1	.288	.288	3
2003	High Desert	.288	121	448	68	129	12	6	0	42	5	2	0	58	0	71	26	12	2	.342	.368	20
2004	Huntsville	.245	115	314	38	77	12	3	1	23	5	6	2	37	2	53	16	8	2	.312	.323	15
Minor	League Totals	.277	507	1791	290	496	61	20	2	150	22	15	12	296	5	340	147	50	12	.337	.380	115

CARLOS RAMOS

OF

Born:2/23/80 HT: 5'8" WT: 175 B/T L/L

Birthplace: Cienfuego, Cuba Residence: Miami, FL

Acquired: Signed as a free agent on June 17, 2004 SigningScout: Junior Ramirez

2004-Hit safely in 17 of 21 games with Princeton...Belted 2 home runs, drove in 7 runs and scored 5 times 7/16 against Bristol...Promoted to Bakersfield 8/2, scored 24 runs in 30 games with the Blaze.

Year	Club	AVG	G	AB	R	Н	2B	3B	HR	RBI	SH	SF	НВ	ВВ	IBB	SO	SB	CS	GDP	SLG	OBP	Е
2004	Princeton	.373	22	83	18	31	2	3	3	14	0	1	2	4	0	6	5	2	2	.578	.411	1
	Bakersfield	.272	30	114	24	31	4	0	0	7	2	1	1	11	0	10	7	5	2	.307	.339	2
Minor	League Totals	.315	52	197	42	62	6	3	3	21	2	2	3	15	0	16	12	7	4	.421	.369	3

CHAD REDFERN

RHP

Born: 12/27/80 HT: 6'1" WT: 160 B/TR/R

Birthplace: Mission Hills, CA Residence Chatsworth, CA

Acquired: Signed as a free agent on Sept. 14, 2003 Signing Scout: John Ramey

Year	Club	W - L	ERA	G	GS	CG	SHO	SV	IP	Н	R	ER	HR	HBP	ВВ	IBB	SO	WP	BK
2003	Danville	0 - 1	10.38	4	0	0	0	0	4.1	7	5	5	1	0	2	0	2	1	0
2004	Princeton	1 - 3	7.86	10	8	0	0	0	34.1	46	36	30	8	0	18	0	23	7	1
Minor	League Totals	1 - 4	8.15	14	8	0	0	0	38.2	53	41	35	9	0	20	0	25	8	1

ERIC REECE

INF

Born:6/16/78 HT: 6'3" WT: 214 B/T L/R

Birthplace:Point Claire, Quebec, Canada Residence:Pollock Pines, CA

Acquired: Signed as a free agent May 24, 2001 Signing Scout: Fred Repke

2004-Tied his career high with an 11-game hitting streak 7/30-8/10 (17-46, .370) while with Double-A Montgomery. 2003-Belted a team-high 15 home runs...had a pair of 4-hit games (6/30 and 7/14)...ended the season with a hit in 19 of his final 22 games. 2001-Named the Player of the Month with Hudson Valley for July (.304, 38/125, 9-2B, 28-RBI)...Tallied a Rays minor league record 28 RBI in the month of July...Ranked 4th in the NYPL with 48 RBI and 20 doubles...Had an 11-game hit streak 6/24-7/7 (16-43, .372)

Year	Club	AVG	G	AB	R	Н	2B	3B	HR	RBI	SH	SF	НВ	ВВ	IBB	SO	SB	CS	GDP	SLG	OBP	E
2001	Hudson Valley	.273	68	271	35	74	20	1	3	48	0	4	3	29	2	56	0	1	5	.387	.345	8
2002	Charleston	.193	65	192	21	37	5	1	2	23	6	4	1	20	0	46	4	3	2	.260	.267	8
	Bakersfield	.161	21	56	3	9	2	1	1	8	0	0	2	7	0	18	0	0	2	.286	.277	1
2003	Bakersfield	.278	90	324	44	90	22	3	15	52	0	2	1	24	1	75	1	0	7	.503	.328	10
2004	Bakersfield	.263	54	213	31	56	9	2	7	35	0	4	1	13	0	49	3	0	2	.423	.303	8
	Montgomery	.236	58	216	22	51	11	1	4	26	0	3	5	11	0	49	1	0	5	.352	.285	3
Minor	League Totals	.249	356	1272	156	317	69	9	32	192	6	17	13	104	3	293	9	4	23	.393	.309	38

MATT RICO

OF

F

Born: 10/8/81 HT: 6'3" WT: 197 B/T R/R Birthplace: Visalia, CA Residence: Visalia, CA

Acquired: Rays' 6th round choice of 2001 June Draft Signing Scout: Hank King

2004-Spent the season with Single-A Bakersfield...Hit in 10 straight 4/10-4/21, average reached season-high .308 over the streak...Also struck out in 22 straight games 4/14-5/10 2003-Hudson Valley Player of the Year...had the second-most home runs in the NYPL and 3rd-most RBI in the league...led the Renegades in hits, total bases and RBI...stroked his first career grand slam 7/20 against Aberdeen. 2001-Started his professional career with a 11-game hit streak (.292, 14-48).

Year	Club	AVG	G	AB	R	Н	2B	3B	HR	RBI	SH	SF	НВ	ВВ	IBB	SO	SB	CS	GDP	SLG	OBP	Е
2001	Hudson Valley	.221	46	154	21	34	5	0	1	16	0	1	2	12	0	34	1	1	4	.273	.284	5
2002	Charleston	.220	106	332	42	73	16	1	6	37	3	1	4	32	0	90	9	6	11	.328	.295	6
2003	Charleston	.160	10	25	3	4	0	0	0	2	0	1	0	2	0	11	1	0	2	.160	.214	1
	Orlando	.143	2	7	2	1	1	0	0	0	0	0	1	0	0	2	0	0	1	.286	.250	0
	Hudson Valley	.281	72	278	35	78	12	1	9	47	0	0	3	18	1	70	2	2	1	.428	.331	1
2004	Bakersfield	.228	97	338	44	77	10	3	7	33	1	3	6	23	0	94	6	4	5	.337	.286	2
Minor	League Totals	.235	333	1134	147	267	44	5	23	135	4	6	16	87	1	301	19	13	24	.344	.298	15

JEFF RIDGWAY

Born:8/17/80 HT: 6'3"

WT: 189 B/T R/L

Birthplace: Port Angeles, WA **Residence:** Port Angeles, WA



LHP

Acquired: Rays' 14th round choice of 1999 June Draft SigningScout: Paul Kirsch

2004-Appeared in 15 games with Bakersfield (A) before his season was cut short due to inflammation in his left shoulder ...Allowed just 1 ER in 7 road appearances (16.0 IP), a 0.56 ERA.
2003-One of just six pitchers in the SAL to hit 12+ batters. 2001-Tossed 22.0 innings without allowing an earned run from 6/21-7/13.

Year	Club	W - L	ERA	G	GS	CG	SHO	sv	IP	Н	R	ER	HR	HBP	ВВ	IBB	so	WP	вк
2000	Princeton	3 - 4	2.47	12	12	0	0	0	54.2	47	24	15	2	1	30	0	60	6	0
2001	Charleston	7 - 8	4.07	22	22	0	0	0	104.0	110	55	47	4	9	42	0	71	11	0
2002								Di	d Not Pite	ch-Injui	red								
2003	Charleston	5 - 8	4.17	24	19	0	0	0	99.1	102	63	46	2	12	41	0	74	5	1
2004	Bakersfield	2 - 3	2.31	15	1	0	0	1	35.0	32	17	9	0	2	19	1	27	3	0
Minor	League Totals	17 - 23	3.59	73	54	0	0	1	293.0	291	159	117	8	24	132	1	232	25	1

SHAWN RIGGANS

Born:7/25/80 HT: 6'2" WT: 190 B/T R/R

Birthplace: Ft. Lauderdale, FL Residence: Ft. Lauderdale, FL

Acquired: Rays' 24th round choice in 2001 June Draft SigningScout: Kevin Elfering

2004-Was 5-for-5 against Stockton on 5/12, part of a 20-for-37 stretch (.541, 6-2B, HR, 9-RBl, 9-R)...Hit .433 (13-30) against left-handed pitching...Missed nearly two months with right elbow inflammation, was leading the CL with a .383 average when he was shelved May 28...Named the organization's best defensive catcher by Baseball America for the 3rd time in his 4-year career. 2003 - Named Best Defensive Catcher in the SAL by Baseball America...belted the game-winning 3-run home run 4/22 at Hagerstown...named to the SAL midseason All-Star team. 2002 - He and Jason Pridie led Hudson Valley with 48 RBI, 4th in the NYPL...Ranked 5th in the NYPL in HR (9), games (73) and strikeouts (72)...Rated best defensive catcher in the Rays organization by Baseball America. 2001 - Had the lone 3-HR game in the Appalachian League, 7/7 @ Pulaski...T-5th in minor league baseball with a 4-game streak with a home run July 6-9...Named Player of the Week in the Appy League July 2-8 (.444, 8/18, 9-R, 7-HR, 10-RBI, 1.611 slugging)...Rated by Baseball America as the best defensive catcher in the Rays system.

Year	Club	AVG	G	AB	R	Н	2B	3B	HR	RBI	SH	SF	НВ	ВВ	IBB	SO	SB	CS	GDP	SLG	OBP	Ε
2001	Princeton	.345	15	58	15	20	4	0	8	17	0	0	0	9	0	18	1	0	0	.828	.433	3
2002	Hudson Valley	.263	73	266	34	70	13	0	9	48	2	1	1	32	1	72	2	2	0	.414	.343	1
2003	Charleston	.280	68	232	33	65	17	0	3	34	1	4	4	19	0	35	3	4	8	.392	.340	4
	Orlando	.274	22	62	7	17	6	0	1	11	0	2	1	4	0	14	0	0	0	.419	.319	0
2004	Bakersfield	.346	34	127	20	44	11	0	5	22	0	1	1	15	0	23	0	1	3	.551	.417	1
	Montgomery	.222	10	36	3	8	1	0	2	7	0	0	1	2	0	14	0	0	2	.417	.282	0
Minor	League Totals	.287	222	781	112	224	52	0	28	139	3	8	8	81	1	176	6	7	13	.461	.356	9

JAKERITCHIE

INF

Born: 10/15/80 HT: 6'2" WT: 202 B/T R/R

Birthplace: Racelan, LA Residence: Thibodaux, LA

Acquired: Signed as a free agent on May 30, 2004 Signing Scout: Benny Latino

2004-Led the P-Rays in batting (.287), doubles (13), slugging percentage (.473) and on-base percentage (.380).

Year	Club	AVG	G	AB	R	Н	2B	3B	HR	RBI	SH	SF	НВ	ВВ	IBB	SO	SB	CS	GDP	SLG	OBP	E
2004	Princeton	.287	47	167	31	48	13	0	6	28	0	0	4	21	0	50	4	1	3	.473	.380	17
	Hudson Valley	.125	3	8	1	1	0	0	0	1	0	0	1	1	0	5	0	0	0	.125	.300	1_
Minor	League Totals	.280	50	175	32	49	13	0	6	29	0	0	5	22	0	55	4	1	3	.457	.376	18



JHONNYRIVERA

OF

Born:4/7/83 **HT:** 6'I" **WT:** 170 **B/T** R/R

Birthplace: Caracas. VZ Residence: Guarenas. Miranda. VZ

Acquired: Via the Rule V Draft (AA Phase) from the Chicago White Sox on Dec. 13, 2004

SigningScout: Roberto Espinoza (White Sox)

2004-Appeared in 26 games in centerfield with Great Falls (R) without making an error...
2003-Stole I3 bases with Bristol (R), 3rd most on the team...Batted .356 in the month of Aug...Walked just twice in I49 plate appearances...2002-Spent the season with Rookie Phoenix where he was 2nd on the squad with 4 triples and tied for 2nd with 5 HBP...
2001- Returned to the Dominican Summer League appearing in 67 games in the outfield...2000-Signed with the White Sox as a free agent on 5/17/00...Played 50 games with the White sox affiliate in the Dominican Summer League...His .364 average ranked 2nd in the league behind teammate Carlos Lee (.377).

Year	Club	AVG	G	AB	R	Н	2B	3B	HR	RBI	SH	SF	НВ	ВВ	IBB	SO	SB	CS	GDP	SLG	OBP	Е
2000	White Sox DSL	.364	50	184	41	67	11	1	1	28	1	3	6	9	0	39	9	5	4	.451	.406	_
2001	White Sox DSL	.294	67	248	44	73	6	4	4	30	3	2	8	18	2	38	18	9	7	.399	.359	-
2002	Phoenix-Rookie	.268	46	153	26	41	10	4	0	21	1	1	5	12	0	31	7	4	2	.386	.339	4
2003	Bristol	.259	49	139	19	36	11	1	0	13	3	1	4	2	0	41	13	5	3	.353	.288	2
2004	Great Falls	.238	26	84	14	20	2	3	1	9	2	1	0	2	0	16	1	2	2	.369	.253	0
Minor	Loggue Totale	202	228	202	144	227	40	12	6	101	10	0	22	13	2	165	48	25	10	207	3//	-

JASON ROACH

RHP

Born: 4/20/76 **HT:** 6'4" **WT:** 205 **Birthplace:**Kinston, NC

B/TR/R

ResidenceRaleigh, NC

Acquired: Signed as a free agent Nov. 22, 2004 Signing Scout: Marlin McPhail (Mets)

2004-Pitched with Norfolk (AAA) the entire season...Carried a 1.93 ERA after his first 12 appearances out of the bullpen...2003-Began the year with Norfolk...Had his contract purchased by the Mets on 6/13...Made his Major League debut with a start the next night at Anaheim...Suffered the loss (3-13) after allowing 7 runs in 3.0 IP...Was 4-0 with a 2.86 ERA in the month of May leading to his call-up...2002-Split the season between Binghamton (AA) and Norfolk...Allowed just 7 ER over his final 9 games (41.1 IP), a 1.52 ERA, with the Tides...2001-Spent the majority of the year with Binghamton...Produced 3 straight scoreless outings 6/27-7/7 (16.0-IP, 7-H, 3-BB, 8-SO)...2000-Spent his first full season as a pitcher playing for three different teams...Was a combined 6-4 in 15 starts with a 2.58 ERA (IP-80.1, ER-23)...1999-Hit just .215 with St. Lucie in his final season as a position player...Appeared in 2 games as pitcher throwing 2.0 scoreless innings (0-BB, 3-SO)...1998-Led Columbia (A) in HR (18) and was 3rd in doubles (27)...1997-Selected by the New York Mets in the 20th round of the 1997 June Draft as an infielder...Made his debut with Pittsfield (A)...Finished 2nd among Mets minor leaguers with 11 doubles and 28 RBI and 3rd with 6 homers.

Year	Club	AVG	G	AB	R	Н	2B	3B	HR	RBI	SH	SF	НВ	ВВ	IBB	SO	SB	CS	GDP	SLG	OBP	Е
1997	Pittsfield	.213	64	235	26	50	11	0	6	28	1	3	5	8	0	70	0	0	1	.336	.251	23
1998	Columbia	.277	98	375	55	104	27	1	18	70	0	3	6	30	0	121	2	1	5	.499	.338	17
1999	St. Lucie	.215	115	409	51	88	21	0	15	62	3	6	9	30	0	122	6	0	11	.377	.280	24
Minor	League Totals	.237	277	1019	132	242	70	1	39	160	4	12	20	68	0	313	8	1	17	.423	.295	64

Roach's PitchingRecord

Year	Club	W - L	ERA	G	GS	CG	SHO	sv	IP	Н	R	ER	HR	HBP	ВВ	IBB	SO	WP	ВК
1998	Columbia	0 - 0	0.00	1	0	0	0	0	1.0	1	0	0	0	0	1	0	1	0	0
1999	St. Lucie	0 - 0	0.00	2	0	0	0	0	2.0	1	0	0	0	0	0	0	3	0	0
2000	St. Lucie	5 - 3	2.59	9	9	0	0	0	48.2	42	15	14	2	0	12	0	22	1	0
	Pittsfield	1 - 1	2.36	5	5	0	0	0	26.2	18	11	7	0	2	7	0	26	0	1
	Binghamton	0 - 0	3.60	1	1	0	0	0	5.0	7	3	2	0	0	3	0	3	0	0
2001	Binghamton	8 - 7	3.26	22	21	0	0	0	116.0	129	54	42	7	4	28	1	70	1	2
	Norfolk	1 - 2	7.16	4	4	0	0	0	16.1	21	13	13	1	1	7	1	7	0	0
2002	Binghamton	3 - 4	3.65	8	8	0	0	0	44.1	40	19	18	3	0	12	0	23	3	0
	Norfolk	6 - 6	2.79	19	17	0	0	0	106.1	117	41	33	9	3	31	2	64	0	1
2003	Norfolk	5 - 11	5.07	31	20	2	0	0	120.2	140	74	68	12	7	36	1	98	4	0
	NEW YORK-NL	0 - 2	12.00	2	2	0	0	0	9.0	14	12	12	3	1	4	0	2	2	0
2004	Norfolk	2 - 5	3.47	39	8	1	0	0	90.2	90	44	35	12	3	30	1	80	4	1
Minor	League Totals	31 - 39	3.61	141	93	3	0	0	577.2	606	274	232	46	20	167	6	397	13	5
Major	League Totals	0 2	12.00	2	2	0	0	0	9.0	14	12	12	3	1	4	0	2	2	0

CLAUDIO RODRIGUEZ

RHP

Born: 6/29/83 HT: 6'5" WT: 244 B/TR/R Birthplace:Bonao, DR Residence:Bonao, DR

Acquired: Signed as a free agent on Nov. 9, 2002 SigningScout: Junior Ramirez

Year	Club	W - L	ERA	G	GS	CG	SHO	SV	IP	Н	R	ER	HR	НВР	ВВ	IBB	SO	WP	ВК
2003	Princeton	0 - 1	8.36	15	1	0	0	0	14.0	13	15	13	0	2	20	1	12	5	2
2004	Princeton	0 - 0	4.62	15	3	0	0	0	39.0	48	33	20	4	2	25	0	30	6	3
Minor	League Totals	0 - 1	5.60	30	4	0	0	0	53.0	61	48	33	4	4	45	1	42	11	5

JOAN RODRIGUEZ

RHP

Born:10/3/85 HT: 6'2" WT: 177 B/TR/R

Birthplace:San Francisco de Macoris, DR **Residence**San Francisco de Macoris, DR **Acquied:** Signed as a free agent on July 2, 2002 **SigningScout:** Junior Ramirez

Year	Club	W - L	ERA	G	GS	CG	SHO	sv	IP	Н	R	ER	HR	НВР	ВВ	IBB	SO	WP	вк
2003	Princeton	0 - 0	5.51	10	0	0	0	0	16.1	16	18	10	2	0	14	0	4	5	0
2004	Princeton	0 - 1	5.79	5	0	0	0	0	9.1	10	8	6	2	2	6	0	7	2	0
Minor	League Totals	0 - 1	5.61	15	0	0	0	0	25.2	26	26	16	4	2	20	0	11	7	0

BRANDONROUSSEVE

INF



Born:8/4/84 HT: 6'1" WT: 175 B/T R/R

Birthplace: New Orleans, LA Residence: New Orleans, LA

Acquired: Rays' 45th round choice of the 2003 June Draft
SigningScout: Benny Latino

 Year
 Club
 AVG
 G
 AB
 R
 H
 2B
 3B
 HR
 RBI
 SH
 SF
 HB
 BB
 IBB
 SO
 SB
 CS
 GDP
 SLG
 OBP
 E

 2004
 Princeton
 .208
 50
 183
 26
 38
 5
 3
 0
 12
 1
 0
 8
 18
 1
 57
 13
 3
 2
 .268
 .306
 13

RYAN ROYSTER

OF

Born:7/25/86 **HT:** 6'2" **WT:** 210 **B/T** R/R

Birthplace:Eugene, OR Residence:Eugene, OR

Acquired: Rays' 6th round choice in the 2004 June Draft

Signing Scout: Paul Kirsch

2004-Named Princeton Player of the Year after recording 10 doubles, 2 triples, 5 home runs and

26 RBI in his first professional season.

Year	Club	AVG	G	AB	R	Н	2B	3B	HR	RBI	SH	SF	НВ	ВВ	IBB	SO	SB	CS (GDP	SLG	OBP	Е
2004	Princeton	273	52	176	25	48	10	2	5	26	2	2	2	5	n	47	3	3	1	438	297	

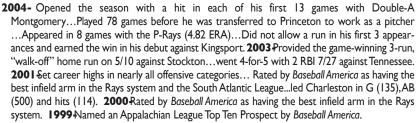


JUAN SALAS Born:11/7/78 HT: 6'2"

WT: 210 B/T R/R

Birthplace: Santo Domingo, DR **Residence:** Santo Domingo, DR





Year	Club	AVG	G	AB	R	Н	2B	3B	HR	RBI	SH	SF	НВ	ВВ	IBB	so	SB	CS	GDP	SLG	OBP	Е
1999	Princeton	.259	53	193	19	50	9	0	2	15	1	1	3	13	0	50	1	7	1	.337	.314	21
2000	Charleston	.241	60	220	25	53	11	0	1	26	0	3	7	3	0	50	6	3	4	.305	.270	16
	Hudson Valley	.284	38	134	22	38	7	1	2	14	1	0	1	9	0	31	3	5	11	.396	.333	11
2001	Charleston	.228	135	500	53	114	25	3	7	62	1	8	4	17	1	93	9	15	11	.332	.255	42
2002	Bakersfield	.323	66	260	32	84	13	0	4	25	0	1	2	9	1	59	6	3	7	.419	.349	26
2003	Bakersfield	.321	37	137	26	44	6	1	6	30	0	1	3	7	0	30	1	0	3	.511	.365	6
	Orlando	.272	75	279	30	76	8	2	3	41	0	3	1	10	0	43	1	2	7	.348	.297	15
2004	Montgomery	.246	78	284	26	70	13	3	3	29	4	3	4	9	1	68	2	1	8	.345	.277	11
Minor	League Totals	.264	542	2007	233	529	92	10	28	242	7	20	25	77	3	424	29	36	52	.361	.296	108

 Year
 Club
 W - L
 ERA
 G
 GS
 CG
 SHO
 SV
 IP
 H
 R
 ER
 HR
 HBP
 BB
 IBB
 SO
 WP
 BK

 2004
 Princeton
 1 - 0
 4.82
 8
 0
 0
 0
 9.1
 10
 7
 5
 2
 0
 6
 1
 6
 0
 1

MARKSCHLEICHER

INF

INF/RHP

Born:1/1/82 HT: 6'1" WT: 180 B/T R/R

Birthplace:Overland Park, KS Residence:Tucson, AZ

Acquired: Rays' 20th round choice in the 2003 June Draft
Signing Scout: Hank King

2004-Was 4-for-5 with 2 RBI and 2 runs 8/17 against Kannapolis.

Year	Club	AVG	G	AB	R	Н	2B	3B	HR	RBI	SH	SF	НВ	ВВ	IBB	SO	SB	CS	GDP	SLG	OBP	E
2003	Hudson Valley	.225	12	40	5	9	0	0	1	3	0	0	2	4	0	10	1	1	0	.300	.326	6
2004	Charleston	.233	104	378	35	88	15	4	4	43	9	1	9	17	1	101	4	6	10	.325	.281	33
Minor	League Totals	.232	116	418	40	97	15	4	5	46	9	1	11	21	1	111	5	7	10	.323	.286	39

TRAVIS SCHLICHTING

INF

Born: 10/19/84 HT: 6'4" WT: 188 B/TR/R
Birthplace: Denver, CO Residence: Round Rock, TX

Acquired: Rays' 4th round choice in the 2003 June Draft

SigningScout: Jonathan Bonifay

2004-Scored a run in 6 straight games 4/11-17... Was 5-for-12 (.417) with 12 RBI with the bases loaded... Baseball America tabbed him as having the organization's best infield arm. 2003 Struck out in 10 consecutive games 7/17-25.

Year	Club	AVG	G	AB	R	Н	2B	3B	HR	RBI	SH	SF	НВ	ВВ	IBB	so	SB	cs	GDP	SLG	OBP	Е
2003	Princeton	.226	46	146	18	33	2	2	0	9	2	0	1	14	0	38	6	4	7	.267	.298	13
2004	Charleston	.260	94	331	50	86	19	1	2	34	3	4	7	36	0	71	6	4	6	.341	.341	27
Minor	League Totals	.249	140	477	68	119	21	3	2	43	5	4	8	50	0	109	12	8	13	.319	.328	40

BLAKESCHULTZ

Born:9/26/81 HT: 6'3" WT: 200 B/TR/R

Residence: Jrbandale, IA Birthplace: Postville, IA

SigningScout:Tom Couston Acquired: Signed as a free agent June 16, 2004 2004-Hit safely in 11 of first 12 games and scored a run in 5 straight games 6/29-7/6.

3B HR RBI SH SF HB BB IBB SO SB CS GDP SLG OBP E 2B 2004 Princeton 291 42

IAMIESHIELDS

RHP

Born:12/20/81 **HT:** 6'3" **WT:** 214 B/T R/R

Acquired: Rays' 16th round choice of 2000 June Draft

Birthplace: Newhall, CA Residence Valencia, CA

SigningScout:Fred Repke

OF

2004-Began the year with Montgomery...Started 4 games losing his first 3 until he was sidelined with right shoulder tendinits...Transferred to Bakersfield when he returned from the DL...Led all Blaze pitchers with 8 wins and tossed the lone Bakersfield complete-game shutout, one of just five in the entire Cal League...ranked 10th in the CL with a 4.23 ERA. 2003-Led Bakersfield in wins, innings pitched and strikeouts...fanned the 2nd-most batters in the organization...allowed 19 home runs, tied for 3rd most in the league...notched his first career save with 4.0 shutout innings on 6/21 vs. San Jose...set a career high with 10 strikeouts 7/5 against Stockton. 2001-Had the 2nd best ERA (2.55) in the organization... Tossed two three-hit games (7/16, 9/2)

Year	Club	W - L	ERA	G	GS	CG	SHO	SV	IP	Н	R	ER	HR	HBP	BB	IBB	SO	WP	BK
2001	Hudson Valley	2 - 1	2.30	5	5	0	0	0	27.1	27	8	7	1	1	5	0	25	1	1
	Charleston	4 - 5	2.65	10	10	2	1	0	71.1	63	24	21	7	2	10	0	60	2	1
2002								Di	d Not Pit	ch-Injui	red								
2003	Bakersfield	10 - 10	4.45	26	24	0	0	1	143.2	161	85	71	19	12	38	0	119	6	4
2004	Montgomery	0 - 3	7.85	4	4	0	0	0	18.1	24	16	16	4	0	8	0	14	0	0
	Bakersfield	8 - 5	4.23	20	20	1	1	0	117.0	119	61	55	13	9	33	0	92	6	0
Minor	League Totals	24 - 24	4.05	65	63	3	2	1	377.2	394	194	170	44	24	94	0	310	15	6

COLT SIMMONS

Born: 12/4/83 HT: 6'0" WT: 205 B/TR/R

BirthplaceSt. George, UT Residence Las Vegas, NV



Acquired: Rays' 33rd round choice of 2000 June Draft SigningScout: Fred Repke

2004-Hit in a career-high 20 straight games 4/13-5/8, tied for the 3rd longest streak in the SAL and he is just the 6th Ray ever to hit in 20+...Named a league mid- and post-season All-Star. 2003-Finished second in the Appy League with a .424 on-base percentage...led league with a .368 average through the first month of the season...one of just three players in the league to be hit by a pitch 10 or more times.

Year	Club	AVG	G	AB	R	Н	2B	3B	HR	RBI	SH	SF	HBP	ВВ	IBB	so	SB	CS	GDP	SLG	OBP	Е
2002	Princeton	.363	31	113	12	41	4	2	0	8	0	0	1	5	2	13	1	1	6	.434	.395	 5
2003	Princeton	.274	50	146	19	40	9	1	0	15	0	0	10	28	1	18	4	5	10	.349	.424	6
2004	Charleston	.290	101	341	44	99	16	0	3	33	3	6	14	41	0	49	1	3	18	.364	.383	1_
Minor	League Totals	.300	182	600	75	180	29	3	3	56	3	6	25	74	3	80	6	9	34	.373	.396	12

JAY SITZMAN

OF

Born:3/13/78 HT: 6'3" WT: 190 B/TL/L

Birthplace:Denver, CO ResidenceScottsdale, AZ

Acquired: Signed as a free agent on Dec. 20, 2004 Signing Scout: Mitch Sokol (Phillies)

2004-Signed with the Red Sox playing with Single-A Sarasota...Hit .360 in the month of June including a 4-for-4 game 6/6 at Fort Myers...Also recorded 4 hits 8/26 at Lakeland and drove in 4 runs in the season finale 9/2 at Tampa...2003-Appeared in just 72 games with Double-A Reading after battling injuries...Missed most of May with a bruised right hip then suffered a strained groin that kept him out for most of July...his final stint on the DL came 8/9-16 when he endured a severe left foot contusion...2002-At Reading (AA), he set career highs with 9 HR and 57 RBI...Named Phillies minor league player of the week 6/24-30 (.357,8 RBI)...2001-Led Clearwater (A) with 31 steals...Scored 17 runs in 12 games 5/22-6/3...2000-At Piedmont (A), he led all Phillies minor leaguers in batting (.316, 2nd in SAL) and stolen bases (53, 4th in SAL)...Selected as the Phillies minor league player of the month in May (.342, 5-2B, 4-3B, 2-HR, 13-RBI and 21-SB)...Named to the league mid-season and postseason All-Star teams...Compiled a 13-game hitting streak 5/4-18...1999-Selected by the Philadelphia Phillies in the 32nd round of the 1999 June Draft...Made pro debut with Batavia (A)...Collected two 4-hit games 7/29 & 9/1.

Year	Club	AVG	G	AB	R	Н	2B	3B	HR	RBI	SH	SF	НВР	ВВ	IBB	SO	SB	cs	GDP	SLG	OBP	Е
1999	Batavia	.296	49	169	33	50	5	5	2	22	0	4	1	9	0	37	15	5	2	.420	.328	0
2000	Piedmont	.316	107	418	95	132	17	8	6	55	2	5	15	38	3	88	53	12	3	.438	.389	9
2001	Clearwater	.247	118	465	63	115	21	6	6	34	7	3	8	35	2	100	31	17	5	.357	.309	6
2002	Reading	.252	108	385	59	97	21	6	9	57	3	4	14	28	1	82	18	10	6	.408	.323	3
2003	Reading	.277	72	249	23	69	13	0	1	9	3	0	7	15	2	56	9	1	5	.341	.336	4
2004	Sarasota	.270	92	304	45	82	12	2	4	31	3	3	3	42	0	66	10	2	3	.362	.361	1
Minor	League Totals	.274	546	1990	318	545	89	27	28	208	18	19	48	167	8	429	136	47	24	.388	.342	23

COLE SMITH

RHP

Born: 10/30/83 HT: 6'4" WT: 175 B/T R/R
Birthplace: Dallas, TX Residence: Rockwall, TX

Acquired: Rays' 19th round choice of 2002 June Draft SigningScout: Benny Latino

2004-Began season with Princeton...Allowed I ER in 4 games (8.2 IP) in Aug. leading up to his promotion to Hudson Valley...Held the opposition to a combined .173 (19-110) batting average.

Year	Club	W - L	ERA	G	GS	CG	SHO	SV	IP	Н	R	ER	HR	НВР	ВВ	IBB	so	WP	BK
2002	Princeton	0 - 3	6.48	10	1	0	0	1	16.2	13	17	12	0	1	18	0	15	7	1
2003	Princeton	1 - 6	5.57	8	7	0	0	0	32.1	34	28	20	2	4	17	0	23	2	0
2004	Princeton	1 - 1	2.96	11	1	0	0	0	27.1	17	14	9	1	1	16	0	30	2	0
	Hudson Valley	0 - 0	4.50	3	0	0	0	0	4.0	2	2	2	0	0	6	0	2	0	0
Minor	League Totals	2 - 10	4.82	32	9	0	0	1	80.1	66	61	43	3	6	57	0	70	11	1

ANDY SONNANSTINE

RHP

Born:3/18/83 HT: 6'3" WT: 185 B/T R/R
Birthplace:Barberton, OH Residence:Wadsworth, OH

Acquired: Rays' 13th round choice in the 2004 June Draft **SigningScout:** James Bonnici

2004-Split the season between Hudson Valley and Charleston...Allowed just 3 ER in 27.0 IP (1.00 ERA) and struck out 24 while walking just 3, earning the Renegades Pitcher of the Year honors...Did not allow a run in 4 road games (14.1 IP) with the 'Gades...Promoted to Charleston 7/29... Surrendered just two earned runs in 30.2 innings of work over eight appearances, two starts, with the RiverDogs for a 0.59 ERA...Held opponents to a .171 (36-210) average combined...Did not allow a HR in 57.2 innings.

Year	Club	W - L	ERA	G	GS	CG	SHO	sv	IP	Н	R	ER	HR	НВР	ВВ	IBB	so	WP	вк
2004	Hudson Valley	3 - 1	1.00	9	2	0	0	1	27.0	18	4	3	0	0	3	0	24	0	0
	Charleston	2 -0	0.59	8	5	0	0	0	30.2	18	5	2	0	0	7	0	42	0	0
Minor	League Totals	5 - 1	0.78	17	7	0	0	1	57.2	36	9	5	0	0	10	0	66	0	0

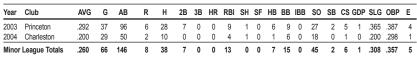
BRENTSPEIGNER

Born:4/3/81

HT: 6'1" WT: 200 B/TR/R

Birthplace:Birmingham, AL Residence:Auburn, AL

Acquired: Rays' 50th round choice of 2003 June Draft SigningScout: Skip Bundy



MATT SPRING

Born:11/7/84 HT: 6'2" WT: 215 B/T R/R

BirthplacePhoenix, AZ ResidencePeoria, AZ

Acquired: Rays' 4th round choice in the 2004 June Draft
SigningScout: Fred Repke

2004-Homered in his professional debut 6/18 at New Jersey (3rd AB)...Enjoyed his first multihome run game 8/30 at Lowell.

Year	Club	AVG	G	AB	R	Н	2B	3B	HR	RBI	SH	SF	НВ	ВВ	IBB	so	SB	CS	GDP	SLG	OBP	Е
2004	Hudson Valley	.220	50	168	20	37	4	2	8	23	0	3	3	17	0	62	0	1	0	.411	.298	3

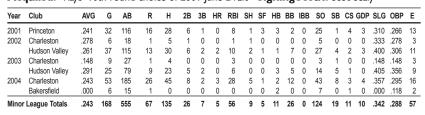
INF

JASON ST. CLAIR

Born:9/27/82 HT: 5'10" WT: 173 B/T R/R

Birthplace: Mission Viejo, CA **Residence:** Phoenix, AZ

Acquired: Rays' 10th round choice of 2001 June Draft SigningScout: Scot Sealy



JOSEPHTOUCHSTONE

Born:2/10/81 **HT:** 5'11" **WT:** 185 **B/T** R/R

Birthplace: Mobile, AL Residence Mobile, AL

Acquired: Signed as a free agent May 30, 2004 Signing Scout: Skip Bundy

2004-Began year in Princeton...Reached base via hit or walk in each of the first 19 games to begin to the season...Executed a bases-loaded suicide squeeze to bring in the winning run in Charleston's 12-inning, 11-10 win over Ashville on 8/19.

Year	Club	AVG	G	AB	R	Н	2B	3B	HR	RBI	SH	SF	НВ	ВВ	IBB	SO	SB	CS	GDP	SLG	OBP	E
2004	Princeton	.283	43	173	21	49	8	0	3	20	0	3	2	11	0	32	9	4	3	.382	.328	9
	Charleston	.226	22	62	13	14	1	1	0	6	1	0	5	4	0	12	0	1	1	.274	.324	3
Minor	League Totals	.268	65	235	34	63	9	1	3	26	1	3	7	15	0	44	9	5	4	.353	.327	12



INF

DANVALENTIN

RHP

Born:2/1/78 HT: 6'5" WT: 240 B/TR/R

Birthplace:Teanack, N ResidenceBrandon, FL

Acquired: Signed as a free agent Dec. 22, 2004

2004-Signed with the Edinburgh Roadrunners (Ind) and helped them to the Central League title....Posted a 10-5 record with a 3.82 ERA finishing third in strikeouts with 119 and fifth in the league with 129.2 innings pitched...Pitched both clinchers in the playoffs for Edinburgh as they swept their way to title as he went the distance in both games striking out 23 over the two contests...Pitched for Mayaguez of the Puerto Rico Winter League (0-1, 4.22) 2003-Pitched with the Rio Grande Valley White Wings of the Independent Central League...Was among the league leaders in strikeouts (123) and ERA (2.51)...2002-Played for the Washington WildThings of the Independent Frontier League going 1-0 with a 3.46 ERA in 8 games.

Graduated from Liberty University (VA) with a degree in business...In 2000, he ranked fourth
in the nation in strikeouts per nine innings (12.6) and was 40th in the nation with a 2.76 ERA
as the team won the Big South Championship...Became the 3rd pitcher in Flames history to
throw a no-hitter when he did it against Elon in April of 2000...Ranks sixth all-time in strikeouts in Liberty history with 186.

Year	Club	W -	L	ERA	G	GS	CG	SHO	sv	IP	Н	R	ER	HR	НВР	ВВ	IBB	so	WP	вк
2002	Washington	1 -	0	3.46	8	0	0	0	0	13.0	12	6	5	1	1	12	0	8	0	0
2003	Rio Grande	10 -	6	2.51	21	18	3	0	1	129.0	124	54	36	4	10	36	2	123	6	1
2004	Edinburg	10 -	5	3.82	20	20	0	0	0	129.2	122	64	55	7	10	58	0	119	5	0
Minor	League Totals	21 -	11	3.18	49	38	3	0	1	271.2	258	124	96	12	21	106	2	250	11	1

SCOTTVANDERMEER

RHP

Born:2/16/81 HT: 6'4" V

WT: 200 B/T R/R

Birthplace: New Orleans, LA Residence: Abita Springs, LA

Acquired: Rays' 15th round choice of 1999 June Draft Signing Scout: Skip Bundy

2004- Recorded a Rays minor league high 22 saves, tied for third most in the South Atlantic League...Began the season without allowing an earned run in his first 21.0 IP (17 G)...Converted his first nine straight save opportunities...Ranked second in the SAL with 52 appearances. 2002-Did not play due to "Tommy John" surgery. 2000-Led the NYPL with 15 starts.

Year	Club	W - I	_ ERA	G	GS	CG	SHO	SV	IP	Н	R	ER	HR	НВР	ВВ	IBB	so	WP	BK
1999	Princeton	2 - 8	6.63	14	11	0	0	0	58.1	58	54	43	10	2	36	0	32	13	2
2000	Hudson Valley	2 - 6	5.33	15	15	0	0	0	72.2	88	54	43	5	5	24	0	65	4	0
2001	Hudson Valley	2 - 5	6.02	12	8	1	0	1	55.1	74	44	37	4	7	23	0	31	2	1
2002								Di	id Not Pit	ch-Injui	red								
2003	Hudson Valley	2 - 2	3.05	8	8	0	0	0	41.1	36	20	14	2	7	20	0	21	3	0
	Charleston	3 - 2	4.55	6	6	0	0	0	31.2	34	16	16	5	4	15	0	18	0	0
2004	Charleston	5 - 5	2.98	52	0	0	0	22	63.1	51	27	21	6	6	29	1	67	2	0
Minor	League Totals	16 - 2	8 4.85	107	48	1	0	23	322.2	341	215	174	32	31	147	1	234	24	3

NICHOLASWAGNER

RHP

Born:6/16/83 HT: 6'2" WT: 215 B/T R/R

Birthplace: Springfield, OH Residence: Springfield, OH

Acquired: Rays' 28th round choice in the 2004 June Draft SigningScout: Milt HIII

 Year
 Club
 W - L
 ERA
 G
 GS
 CG
 SHO
 SV
 IP
 H
 R
 ER
 HR
 HBP
 BB
 IBB
 SO
 WP
 BK

 2004
 Hudson Valley
 1 - 0
 3.34
 18
 0
 0
 0
 2
 35.0
 34
 15
 13
 1
 3
 10
 0
 24
 6
 0

AARON WALKER

Born:2/4/82

HT: 6'3" WT: 210 B/T L/L

Residence: East Palestine, OH Birthplace: Salem, OH

Acquired: Rays' 30th round choice in the 2004 June Draft SigningScout: Milt Hill 2004-Made his debut with Hudson Valley where he surrendered just 1 ER in his first 8 appearances (11.2)...Pitched in one game for Charleston throwing 5.0 shutout innings of relief.

Year	Club	W - L	ERA	G	GS	CG	SHO	SV	IP	Н	R	ER	HR	HBP	ВВ	IBB	SO	WP	BK
2004	Hudson Valley	4 - 2	2.70	14	3	0	0	2	30.0	21	12	9	0	2	9	0	36	2	0
	Charleston	0 - 0	0.00	1	0	0	0	0	5.0	2	0	0	0	0	2	0	3	0	0
Minor	League Totals	4 - 2	2.31	15	3	0	0	2	35.0	23	12	9	0	2	11	0	39	2	0

MATTWALKER

RHP

LHP

Born:8/16/86 HT: 6'3" WT: 193 B/TR/R

Birthplace:Baton Rouge, LA Residence: Greenwell Springs, LA

Acquired: Rays' 10th round choice in the 2004 June Draft Signing Scout: Benny Latino

• Rated the 88th overall prospect in the 2004 Draft by Baseball America...Graduated from Central High School (Baton Rouge, LA) where he was also a two-year starter as the quarterback on the Wildcats' football team, throwing for 1,375 yards and nine touchdowns as a senior.

SAMUELWALTON

LHP

Born: 12/1/78 HT: 6'5" WT: 225 B/TL/L

Birthplace:New Hartford, NY

Residence:Dallas.TX

Acquired: Signed as a free agent on Sept. 27, 2003

SigningScout: Curtis Dishman

2004-Returned from rotator cuff surgery...Made his first professional appearance since July 9, 2001...Recorded first career save 5/6 at San Jose. 2001 Began season on the DL with a right shoulder strain...reinstated June 5 then went back on DL June 8 with a left shoulder strain later found to be a partially torn left rotator cuff. 1998-Began season 0-6 with a 9.79 ERA in his first eight games, then did not allow an earned run in his next three starts...led the Arizona League in innings pitched and walks.

Year	Club	W - L	ERA	G	GS	CG	SHO	sv	IP	Н	R	ER	HR	HBP	ВВ	IBB	SO	WP	BK
1997	Mariners (Rookie)	1 - 3	5.84	13	12	0	0	0	49.1	54	49	32	1	5	46	0	46	19	3
1998	Mariners (Rookie)	3 - 6	6.44	13	11	0	0	0	50.1	55	51	36	1	2	45	0	52	22	2
1999	Everett	3 - 3	4.94	14	14	0	0	0	62.0	55	39	34	7	2	60	0	59	16	0
2000	Everett	2 - 0	1.44	7	6	0	0	0	31.1	27	6	5	1	0	10	0	39	4	0
2001	Wisconsin	0 - 1	4.76	3	2	0	0	0	5.2	7	3	3	0	0	6	0	8	1	0
2002								Di	id Not Pit	ch – In	iured								
2002								Di	id Not Pit	ch – In	ured								
2004	Bakersfield	2 - 5	3.93	23	10	0	0	2	73.1	62	45	32	3	6	38	0	82	12	1
	Montgomery	0 - 1	6.32	10	1	0	0	0	15.2	15	11	11	0	1	14	0	13	7	0
Minor	League Totals	11 - 19	4.79	83	56	0	0	2	287.2	275	204	153	13	16	219	0	299	81	6

RICO WASHINGTON

3B

Born:5/30/78 HT: 5'9" WT: 204 B/TL/R

Birthplace:Milledgeville, GA Residence:Altoona, PA

Acquired: Signed as a free agent Oct. 28, 2004 SigningScout:George Swain (Pirates)

Year	Club	AVG	G	AB	R	Н	2B	3B	HR	RBI	SH	SF	HBF	ВВ	IBB	SO	SB	CS	GDP	SLG	OBP	Е
1997	Pirates-Rookie	.245	28	98	12	24	6	0	1	11	0	1	4	4	1	13	1	0	2	.337	.299	18
1998	Erie	.330	51	197	31	65	14	2	6	31	0	0	7	17	2	33	1	2	4	.513	.403	8
	Augusta	.300	12	50	12	15	2	1	2	12	0	1	2	7	0	9	2	0	0	.500	.400	0
1999	Hickory	.355	76	287	70	102	15	1	13	50	0	6	8	48	7	45	5	1	4	.551	.453	9
	Lynchburg	.283	57	205	31	58	7	0	7	32	1	2	4	30	0	45	4	1	8	.420	.382	10
2000	Altoona	.258	135	503	74	130	22	7	8	59	9	4	5	55	1	74	4	9	11	.378	.335	28
2001	Altoona	.302	75	291	31	88	17	0	4	29	1	0	5	21	3	49	5	5	5	.402	.360	14
2002	Altoona	.223	112	359	53	80	11	3	8	34	3	1	12	60	3	66	3	4	7	.337	.352	14
2003	Mobile	.244	111	402	60	98	19	2	14	60	0	4	9	44	4	73	2	2	7	.405	.329	16
	Portland	.224	17	58	11	13	2	1	3	10	0	1	1	10	0	14	0	1	1	.448	.343	3
2004	Portland	.192	47	104	10	20	6	0	1	13	0	1	2	13	2	15	0	0	3	.279	.292	8
	Mobile	.291	68	244	36	71	12	1	9	45	1	3	2	33	0	42	0	2	0	.459	.376	9
Minor	League Totals	.273	789	2798	431	764	133	18	76	386	15	24	61	342	23	478	27	27	52	.415	.362	137

BRETTWAYNE

RHP

Born:4/28/80 **HT:** 6'0" **WT:** 175 **B/T** R/R

BirthplaceSimi Valley, CA ResidenceSimi Valley, CA

Acquired: Via the Rule V Draft (AAA Phase) from the Los Angeles Dodgers on Dec. 13, 2004 **SigningScout:** Mark Sheehy (Dodgers)

2004-Converted to pitcher full-time stopping at Vero Beach (A) and Columbus (A)...Struck out 82 batters in 76.2 IP. **2003-**Played the entire season with South Georgia (A) as an infield-er...Made 5 appearances on the mound allowing 4 runs in 3.1 innings. **2002-**Selected by the Dodgers in the 22nd round of the 2002 June Draft...Made pro debut as an infielder with the GCL Dodgers.

Year	Club	AVG	G	AB	R	Н	2B	3B	HR	RBI	SH	SF	НВР	ВВ	IBB	SO	SB	cs	GDP	SLG	OBP	E
2002	GCL Dodgers	.209	43	139	9	29	3	1	0	13	3	0	1	14	0	26	4	2	3	.245	.286	8
2003	South Georgia	.268	88	272	30	73	8	1	2	29	3	2	2	14	1	58	8	4	5	.327	.307	16
Minor	League Totals	.248	161	411	39	102	11	2	2	42	6	2	3	28	1	84	12	6	8	.299	.300	24

Year	Club	W - L	ERA	G	GS	CG	SHO	SV	IP	Н	R	ER	HR	HBP	BB	IBB	SO	WP	BK
2003	South Georgia	1 - 0	10.80	5	0	0	0	0	3.1	5	4	4	0	1	5	0	3	0	0
2004	Vero Beach	0 - 0	7.00	4	0	0	0	0	9.0	9	10	7	3	0	6	0	11	2	1
	Columbus	2 - 4	2.66	27	0	0	0	5	67.2	45	28	20	7	6	31	1	71	4	0
Minor	League Totals	3 - 4	3.49	36	0	0	0	5	80.0	59	42	31	10	7	42	1	85	6	1

ANDREWWEIMER

RHP

Born:3/20/81 HT: 6'2" WT: 180 B/T R/R
Birthplace:New Hartford, NY Residen

Residence:North Hartford, NY

Acquired: Rays' 15th round choice of 2003 June Draft SigningScout: Mike Zimmerman

Year	Club	W - L	ERA	G	GS	CG	SHO	SV	IP	Н	R	ER	HR	HBP	ВВ	IBB	SO	WP	BK
2003	Hudson Valley	0 - 2	4.21	23	0	0	0	2	36.1	41	21	17	1	1	11	0	29	0	0
2004	Charleston	0 - 0	12.00	6	0	0	0	0	9.0	18	12	12	1	0	5	0	10	1	0
	Hudson Valley	0 - 1	3.42	17	0	0	0	0	23.2	26	14	9	0	4	10	0	14	4	0
Minor	League Totals	0 - 3	4.96	46	0	0	0	2	69.0	85	47	38	2	5	26	0	53	5	0

MATTWHITE

RHP

HT: 6'5" WT: 237 Born:8/13/78 **B/T** R/R

Acquired: Signed as a free agent on Nov. 25, 1996

Birthplace:Waynesboro, PA Residence Alpharetta, GA



2004- Missed season recovering from season-ending shoulder surgery in July, 2003...2003-Endured his 3rd straight abbreviated season due to right shoulder injuries...Made 7 starts with Double-A Orlando going on the DL with right shoulder strain... Had season-ending surgery July 15...2002-Opened the season on the DL recovering from surgery...Made 17 starts for Charleston (A) and Orlando (AA) going 4-6 with a 4.08 ERA...Held righties to a stingy .171 average in Orlando...2001-Returned to AAA Durham and made 7 starts (0-5, 7.80) before heading to the DL 5/10 with a right shoulder strain ending his season...Underwent surgery to "clean up" the rotator cuff on 5/31...2000-Won a career-high 10 games, struck out a careerhigh 126 and pitched a career-low 3.54 ERA as he split the year between AA Orlando and AAA Durham...tied for 4th in the organization in wins and 5th in strikeouts...Named April Rays player of the month (1.93 ERA)...Selected to play on Team USA at the Sydney Olympics (did not play), was one of four Rays farmhands chosen (2B Brent Abernathy, C Pat Borders and LHP Bobby Seay)... 1999-Won 9 games with St. Petersburg (A) despite missing 5 weeks with an oblique strain...Fanned a career-high 11, including 5 in a row, on 4/19 against Charlotte...Did not walk more than one batter in each of his first 11 starts...Played in the All-Star Future's Game 7/11 at Fenway Park (retired his only two batters faced)... 1998-Made a career-high 29 starts and threw a career-most 170.2 innings for Charleston (A) and St. Petersburg

 Named the 1996 National High School Player of the year by USA Today, Baseball America, Gatorade, the National High School Baseball Coaches Association and High School Baseball USA Magazine... Was the only prep player invited to the US Olympic trials in May 1996... Pitched for the US Junior National team in the summer of 1996 (2-0, 1.72 ERA, 16 IP, 16 K)...Was originally the 7th overall pick in the 1996 June Draft by the Giants but became a free agent based on major league baseball's amateur draft rule 4-3.

(A)...Named Devil Rays May pitcher of the month (3-0, 3.38 ERA)...Voted South Atlantic League's Best Pitching Prospect and Best Fastball by Baseball America...Started the club's first Spring Training game 2/26 vs. Florida State University (IP-2, H-1, SO-1)... 1997-Was sidelined with a stress fracture in his lower back in late March delaying the start of his minor league career until June...Named the top prospect in the New York Penn-League by Baseball America...Ranked 3rd in the league in games started...Earned Rays co-pitcher of the month for

Year	Club	W - L	ERA	G	GS	CG	SHO	SV	IP	Н	R	ER	HR	HBP	ВВ	IBB	SO	WP	BK
1997	Hudson Valley	4 - 6	4.07	15	15	0	0	0	84.0	78	44	38	3	11	29	0	82	11	1
1998	Charleston	4 - 3	3.82	12	12	0	0	0	75.1	72	41	32	1	5	21	0	59	10	1
	St. Petersburg	4 - 8	5.55	17	17	1	0	0	95.2	107	70	59	10	6	41	0	64	12	0
1999	St. Petersburg	9 - 7	5.18	21	20	2	0	0	113.0	125	75	65	6	8	33	0	92	10	1
2000	Orlando	7 - 6	3.75	20	20	2	0	0	120.0	94	56	50	10	15	58	0	98	7	1
	Durham	3 - 2	2.83	6	6	0	0	0	35.0	36	14	11	1	3	16	1	28	3	0
2001	Durham	0 - 5	7.80	7	7	0	0	0	30.0	33	28	26	4	4	25	0	16	9	0
2002	Charleston	3 - 4	3.15	10	10	0	0	0	54.1	48	21	19	5	4	15	0	38	2	0
	Orlando	1 - 2	5.56	7	7	0	0	0	34.0	33	22	21	7	1	19	0	20	2	0
2003	Orlando	0 - 4	7.47	7	7	0	0	0	31.1	40	34	26	8	2	23	1	18	3	0
2004								Di	d Not Pit	ch – Inj	ured								
Minor	League Totals	35 - 57	4.64	122	121	5	0	0	672.2	666	405	347	55	59	280	2	515	69	4

Aug. (2-1, 1.80 ERA, 40-SO, 11-BB).

LOGANWIENS

INF

HT: 6'6" WT: 210 Born:1/13/86 B/TE R/R

Birthplace: Merced, CA Residence: Merced, CA

SigningScout: Fred Repke **Acquired:** Rays' 23rd round choice in the 2004 June Draft

ΔVG 2B 3B HR RBI SH SF HBP BB IBB SO SB CS GDP SLG OBP Club G ΔR P н Voar 3 2 0 7 0 44 2004 Princeton 174 42 144 13 1 0 5 236 209

PHILWILSON RHP

Born:4/1/81 HT: 6'8" WT: 200 B/TR/R

Birthplace: Charleston, WV Residence: Ramona, CA

Acquired: Via the Rule V Draft (AA Phase) from the Anaheim Angels on Dec. 13, 2004

Signing Scout: Tim Kelly (Angels)

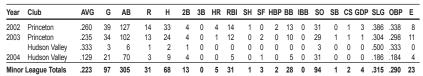
Year	Club	W - L	ERA	G	GS	CG	SHO	sv	IP	Н	R	ER	HR	HBP	ВВ	IBB	so	WP	ВК
2000	Cedar Rapids	8 - 5	3.41	21	21	1	0	0	129.1	114	61	49	9	7	49	0	82	9	1
	Lake Elsinore	3 - 0	1.96	6	6	0	0	0	41.1	32	9	9	1	2	10	0	33	2	0
2001	Rancho Cucamonga	8 - 10	5.23	26	26	1	0	0	160.0	173	102	93	15	13	55	0	134	19	0
	Arkansas	1 - 1	11.37	2	2	0	0	0	6.1	10	12	8	1	2	6	0	5	0	1
2002	Rancho Cucamonga	5 - 5	5.53	14	14	1	0	0	86.1	93	62	53	13	4	29	0	71	11	0
	Arkansas	2 - 4	7.17	7	7	0	0	0	42.2	57	37	34	10	3	14	0	15	7	0
2003	Cedar Rapids	0 - 1	4.09	2	2	1	0	0	11.0	10	6	5	2	0	3	0	6	0	0
	Rancho Cucamonga	1 - 1	3.72	2	2	0	0	0	9.2	13	13	4	0	1	3	0	6	1	0
2004	Rancho Cucamonga	3 - 9	6.50	38	16	0	0	0	109.1	132	96	79	15	8	58	1	75	9	1
Minor	League Totals	31 - 36	5.04	118	96	4	0	0	596.0	634	398	334	66	40	227	1	427	58	3

ERNESTWOODRUFF

Born:9/23/82 HT: 6'4" WT: 205 B/T R/R

Birthplace:Tuscaloosa, AL Residence: Tuscaloosa. AL

Acquired: Rays' 17th round choice of the 2002 June Draft Signing Scout: Skip Bundy



MinorLeague Pitcher& Player of the Year

1998 Pitcher: Dave Eiland (Durham)
Player: Alex Sanchez (St. Petersburg)

1999 Pitcher Jason Standridge (Charleston/St. Petersburg) **Player:** Steve Cox (Durham)

Pitcher | im Magrane (Charleston) 2000 Player: Aubrey Huff (Durham)

Pitcher Joe Kennedy (Orlando/Durham)

Player: Toby Hall (Durham) Pitcher Lance Carter (Durham)

2002 Player: Rocco Baldelli (Bakersfield/Orlando/Durham)

Pitcher Scott Autrey (Charleston/Orlando) 2003 Player: Joey Gathright (Bakersfield/Orlando)

Pitcher Chad Orvella (Charleston/Bakersfield/Montgomery/Durham) 2004 Player: Delmon Young (Charleston)

MinorLeague Career/SingleSeasonLeaders

	BATT	TINIC	2		
НОМЕ		IIIC	,		
All-time	RUNS	C:I	l- C		
			e Season	1000	2.4
I.	Jared Sandberg113	I.	Scott McClain		
2.	Jonny Gomes89	2.	Jonny Gomes		
3.	Dan Grummitt86	3.	Ozzie Timmons		
4.	Pete Laforest80	_	Luke Wilcox		
5.	Matt Diaz68	5.	Scott McClain		
6.	Scott McClain62	6.	Midre Cummings		
7.	Aubrey Huff61	7.	Jonny Gomes		
_	Luis Mateo61	8.	DelmonYoung		
9.	Toby Hall57		Justin Schuda		
10.	Brian Becker55		Steve Cox		
			Greg Blosser	1998	25
HITS					
All-time		Singl	e Season		
I.	Matt Diaz789	ı.	Steve Cox	1999	182
2.	Jared Sandberg696	2.	Matt Diaz	2001	172
3.	Alex Sanchez683	3.	Matt Diaz	2003	170
4.	Brian Becker663		Carl Crawford		
5.	Scott Neuberger655	5.	Matt Diaz	2004	167
6.	Jorge Cantu626	6.	DelmonYoung		
•	Frank Moore626	7.	Rocco Baldelli		
8.	Brooks Badeaux610	8.	Ryan Jackson		
9.	Eddy de los Santos600	9.	Ryan Jackson		
10.	Toby Hall584		Kerry Robinson		
DOUB	LEC				
All-time	LLS	Singl	e Season		
	M D:			1000	40
I.	Matt Diaz	Į.	Steve Cox		
2.	Jared Sandberg155	2.	Matt Diaz		
3.	Jorge Cantu151	,	Ryan Jackson		
4.	Brian Becker143	4.	Josh Pressley		
5.	Pete Laforest125	5.	Matt Diaz		
6.		_	Aubrey Huff		
	Brian Martin118	7.	Gabriel Martinez		
8.	Dan Grummitt115		Matt Diaz		
9.		9.	Ryan Jackson	2000	38
10.	Toby Hall109	10.	Several tied with 36		
	Paul Hoover109				
RBI					
All-time		Singl	e Season		
1.	Jared Sandberg473	ı.	Steve Cox	1999	127
2.	Matt Diaz383	2.	DelmonYoung		
3.	Brian Becker336	3.	Scott McClain		
4.	Dan Grummitt325	4.	Scott McClain		
5.	Toby Hall324	5.	Ozzie Timmons		
6.	Pete Laforest322	6.	Wes Bankston		
7	Coatt Nouhangan 310	7			



7. Scott Neuberger.....310

8. Jorge Cantu......286

9. Chairon Isenia......28010. Brian Martin......277

7. Luke Wilcox99

8. Matt Diaz......93 9. Midre Cummings2004.......89

	min. I 400 PA)		_	Season (min. 316 PA)		_
Į.	Aubrey Huff		Į.	JasonPridie		
2.	Toby Hall		2.	Matt Diaz		
3.	Matt Diaz		3.	Steve Cox		
4.	Andy Beinbrink		4.	Toby Hall		
	Carl Crawford		5.	Joey Gathright		
6.	JasonPridie		6.	Toby Hall		
_	Alex Sanchez		7.	Matt Diaz		
8.	Edgar Gonzalez		8.	Rocco Baldelli		
9.	Joey Gomes		9.	Gabriel Martinez		
10.	Frank Moore	282	10.	Nate Kaup	2001	321
RUNS						
All-time			Single	e Season		
I.	Jared Sandberg	417	Ĭ.	Steve Cox	1999	107
2.	Matt Diaz		2.	Scott McClain		
3.	Alex Sanchez		3.	JasonPridie		
4.	Pete Laforest		4.	Jonny Gomes	2002	101
5.	Paul Hoover		5.	Ozzie Timmons		
6.	Brooks Badeaux		6.	Carl Crawford		
7.	Scott Neuberger		7.	DelmonYoung		
8.	Dan Grummitt		8.	Damon Scioneaux		
0.	Jonny Gomes		0.	Luke Wilcox		
	Brian Martin		10.	Scott McClain		
	N BASES		Single	Season		
All-time		290	•	e Season	1007	an
All-time 1.	Alex Sanchez		Į.	Alex Sanchez		
All-time 1. 2.	Alex SanchezIrwin Centeno	158	l. 2.	Alex Sanchez Joey Gathright	2003	69
All-time 1.	Alex Sanchezlrwin Centeno	158	1. 2. 3.	Alex Sanchez Joey Gathright Carl Crawford	2003 2000	69
All-time 1. 2. 3.	Alex Sanchez	158 134 134	1. 2. 3. 4.	Alex Sanchez Joey Gathright Carl Crawford Alex Sanchez	2003 2000	6 9 5 ! 54
All-time 1. 2. 3. 5.	Alex Sanchez	158 134 134	1. 2. 3.	Alex Sanchez	2003 2000 2000	5! 54 48
All-time 1. 2. 3. 5. 6.	Alex Sanchez	158 134 134 108 89	1. 2. 3. 4. 5.	Alex Sanchez	2003 2000 2001 1999	5! 54 48
All-time 1. 2. 3. 5. 6. 7.	Alex Sanchez	158 134 134 	1. 2. 3. 4.	Alex Sanchez	2003	5! 54 48 48
All-time 1. 2. 3. 5. 6. 7.	Alex Sanchez Irwin Centeno Carl Crawford Joey Gathright Ramon Soler Amado German FernandoCortez Matt Diaz		1. 2. 3. 4. 5.	Alex Sanchez		
1. 2. 3. 5. 6. 7. 8. 9.	Alex Sanchez Irwin Centeno Carl Crawford Joey Gathright Ramon Soler Amado German FernandoCortez Matt Diaz Paul Hoover		1. 2. 3. 4. 5.	Alex Sanchez		69 54 48 46 46
All-time 1. 2. 3. 5. 6. 7.	Alex Sanchez Irwin Centeno Carl Crawford Joey Gathright Ramon Soler Amado German FernandoCortez Matt Diaz		1. 2. 3. 4. 5.	Alex Sanchez		69 54 48 46 46
1. 2. 3. 5. 6. 7. 8. 9.	Alex Sanchez Irwin Centeno Carl Crawford Joey Gathright Ramon Soler Amado German FernandoCortez Matt Diaz Paul Hoover		1. 2. 3. 4. 5. 7.	Alex Sanchez		69 54 48 46 46
1. 2. 3. 5. 6. 7. 8. 9.	Alex Sanchez Irwin Centeno Carl Crawford Joey Gathright Ramon Soler Amado German FernandoCortez Matt Diaz Paul Hoover		1. 2. 3. 4. 5. 7.	Alex Sanchez		69 54 48 46 46
1. 2. 3. 5. 6. 7. 8. 9. 10.	Alex Sanchez Irwin Centeno Carl Crawford Joey Gathright Ramon Soler Amado German FernandoCortez Matt Diaz Paul Hoover		1. 2. 3. 4. 5. 7. 9.	Alex Sanchez		69 54 48 46 46
1. 2. 3. 5. 6. 7. 8. 9. 10.	Alex Sanchez	158	1. 2. 3. 4. 5. 7. 9.	Alex Sanchez		69 54 48 46 43
All-time 1. 2. 3. 5. 6. 7. 8. 9. 10.	Alex Sanchez	158	1. 2. 3. 4. 5. 7. 9.	Alex Sanchez		69 54 48 46 43
1. 2. 3. 5. 6. 7. 8. 9. 10. WINS	Alex Sanchez	158	1. 2. 3. 4. 5. 7. 9.	Alex Sanchez		6954484643
All-time 1. 2. 3. 5. 6. 7. 8. 10. WINS All-time 1. 2.	Alex Sanchez		1. 2. 3. 4. 5. 7. 9. Single 1.	Alex Sanchez		69 54 48 46 43
All-time 1. 2. 3. 5. 6. 7. 8. 9. 10. WINS All-time 1. 2. 3.	Alex Sanchez	158	1. 2. 3. 4. 5. 7. 9. Single 1. 3.	Alex Sanchez		69 54 48 46 43
All-time 1. 2. 3. 5. 6. 7. 8. 9. 10. WINS All-time 1. 2. 3. 4. 5.	Alex Sanchez Irwin Centeno Carl Crawford Joey Gathright Ramon Soler Amado German FernandoCortez Matt Diaz Paul Hoover Kenny Kelly Mickey Callaway Jason Standridge Delvin James Jim Magrane Cedrick Bowers		1. 2. 3. 4. 5. 7. 9. Single 1. 3.	Alex Sanchez		69 54 48 46 43 43
All-time 1. 2. 3. 5. 6. 7. 8. 9. 10. WINS All-time 1. 2. 3. 4. 5. 6.	Alex Sanchez	158	1. 2. 3. 4. 5. 7. 9. Single 1. 3.	Alex Sanchez		
All-time 1. 2. 3. 5. 6. 7. 8. 9. 10. WINS All-time 1. 2. 3. 4. 5.	Alex Sanchez Irwin Centeno Carl Crawford Joey Gathright. Ramon Soler Amado German. FernandoCortez Matt Diaz Paul Hoover Kenny Kelly Mickey Callaway Jason Standridge Delvin James Jim Magrane. Cedrick Bowers. Travis Harper.	158 134 134 108 89 89 76 70 PITCH 57 51 47 44 44 41 37	1. 2. 3. 4. 5. 7. 9. Single 1. 3.	Alex Sanchez		
All-time 1. 2. 3. 5. 6. 7. 8. 9. 10. WINS All-time 1. 2. 3. 4. 5. 6.	Alex Sanchez	158 134 134 108 89 89 80 76 70 PITCH 57 51 47 44 44 41 37 37	1. 2. 3. 4. 5. 7. 9. Single 1. 3.	Alex Sanchez		

STRIKEOUTS All-time Single Season Cedrick Bowers881 Neal Frendling......174 Jason Standridge......563 Seth McClung165 Mark Malaska......165 Delvin James556 Cedrick Bowers1997164 4. Jim Magrane.....53 I lim Magrane......162 MattWhite......515 DougWaechter......155 6. Ed Kofler......513 7. Dan Wheeler......470 JasonHammel......154 8. DougWaechter......460 Brian Stoles......152 Bobby Seay......456 Alex Santos......150 10. Mickey Callaway450 Chris Seddon143 Mark Malaska143 **INNINGSPITCHED** All-time Single Season Jason Standridge......912.1 Pablo Ortega1997......188.2 Jim Magrane.....182.0 2. Cedrick Bowers......865.2 3. Delvin James......860.0 Dan Wheeler1998.....181.0 4. Jim Magrane.....816.2 Mark Malaska.....174.2 Mickey Callaway......708.2 Jason Standridge173.0 6. MattWhite......672.2 Jim Magrane......173.0 7. Dan Wheeler637.0 7. MattWhite......172.1 Dave Eiland......1998.....171.2 JoseVeras......632.1 ScottAutrey......171.1 DougWaechter.....580.2 JasonHammel......2004......167.0 Pablo Ortega......568.2 **ERA** All-time Single Season Joe Kennedy......2.78 I. Chad Gaudin1.81 l. 2. Jason Jimenez2.91 Jason Standridge19992.02 3. Travis Minix.....3.19 Chad Gaudin20022.26 4. Todd Belitz20022.42 5. BrianStoles......3.38 Luis De Los Santos20022.42 JasonHammel......2004.....2.64 6. Pablo Ortega......3.50 7. Mile Prochaska......3.62 Jim Magrane......2000.....2.76 8. Chris Flinn......3.68 ScottAutrey......2003.....2.78 Seth McClung200 L.....2.79 9. Jim Magrane......3.69 Lance Carter2002......2.80 Talley Haines......3.70 **SAVES** All-time Single Season Lee Gardner.....84 Evan Rust......31 Eddy Reyes80 Lee Gardner......30 Josh Parker......68 John Daniels1997.....29 Evan Rust56 Josh Parker......2003.....28 4. Nathan Ruhl.....38 Eddy Reyes1999......27 5. Eddie Gaillard......1999......26 Talley Haines37 6.



7.

8. 9.

Joe Yarbrough......32

Carlos Hines......3 I

Hans Smith27

Eddie Gaillard26

Billy Taylor2000.....26

Carlos Hines.....2003.....24

ScottVandermeer......2004......22

Rays ScoutingStaff



Jerry Gardner Major League 3162 Brimhall Drive Los Alamitos, CA 90720



Bart Johnson Major League 9031 Fairlane Drive Bridgeview, IL 60455



Roger Jongewaard Major League 5 Golden Meadow Lane Fallbrook, CA 92028



DonWilliams Major League 5597 Greene Rd.#125 Paragould, AR 72450



StanWilliams Major League 4702 Hayter Ave. Lakewood, CA 90712



George Zuraw Major League 1419 Deer Creek Dr. Englewood, FL 34223



Dave Roberts
Western Regional Coordinator
and Canada
9741 N.W. Kaiser Road
Portland, OR 97231



MalcolmSiebert
Eastern Regional Coordinator
and Canada
120 Highway 97
Molino, FL 32577



RudySantin Professional Scout 3085 SW 19th St. Miami, FL 33145



JonathanBonifay TX 9500 W. Parmer Lane #1212 Austin, TX 78717



James Bonnici IN, OH, KY, MI 2614 IIDS Way Ortonville, MI



Skip Bundy NW FL,W FL,AL 4805 Bridgewater Rd Birmingham,AL 35243



Tom Couston ND. SD, IA, IL, WI, MN 13315 Buffalo Ave. Chicago, IL 60633



Ricley Drexler KS, MO, NE, CO, OK P.O. Box 21121 Oklahoma City OK 73156



Kevin Elfering FL 27221 Sea Breeze Way Wesley Chapel, FL 33543



MiltHill GA, N.FL. 8410 Avalon Ct. Cumming, GA 30041



Paul Kirsch AK, ID, MT, OR, WA, WY 17693 Sedge Lane S.W. Sherwood, OR 97140



Benry Latino Special Assignment ARK, LA, MS I 125 General Pershing St. Hammond, LA 70401



Joe Murphy
P/T Midwest
4502 7th Ave.
Rock Island, IL 61201



Carlos Delgado North CA, North NV 2416 34th Ave. San Francisco, CA 94116



Junior Domingo Ramirez Scout-Dominican Republic Ba Miramar #168 Presedente Jimene San Pedro de Macoris, Dominican Republic



Fred Reple Central CA, South NV, UT 12778 Carissa Ct. Rancho Cucamonga, CA 91739



CraigWeissmann Southern-CA, HI, AZ, NM, EI Paso, TX One Greenview Drive La Costa, CA 92009



Lee Seras PT-NJ, PA, NY 3 Mildred Terrace Flanders, NJ 07836



DougWitt DE, MD, NJ, PA,VA, WV P.O. Box 0040 Glen Burnie, MD 21060-0040



Brad Matthews ETN, NC, SC 1027 Meadowlark Ln. Concord, NC 28025



John Ceprini NY,VT, MA, CT, NH, RI, ME 56 Leonhard Dr. Massapequa, NY 11758

Not Pictured

MarioValenzuela Scout-Mexico Avenida Lazaro #123 Cardenas, Tabasco, Mexico 87650

Devil Rays 2004 June Amateur Draft

			_			
RND PLAYER	POS	SCHOOL	RN	ID PLAYER	POS	SCHOOL
I Jeff Niemann	RHP	Rice University	27	Matthew Goyen	LHP	Georgia College and State
2 Reid Brignac	SS	St.AmantHS,ĹA		,		University
3 Wade Davis	LHP	Lake Wales HS, FL	28	NicholasWagner	RHP	GeorgiaTech University
Matthew Spring	С	DixieStateJC, UT	29	Daniel McCutchen	RHP	Oklahoma University
Jacob McGee	LHP	Edward Reed HS, NV	30	AaronWalker	LHP	Georgia Tech University
Ryan Royster	LF	Churchill HS, Eugene, OR	31	John Rodriguez	LHP	Pearl River CC, MS
/ FérnandoPerez	CF	ColumbiaUniversity	32	Matthew Rainey	RHP	Odessa College,TX
3 John Rhyne Hugh	es I B	Pearl River CC, MS	33	PatrickCottrell	3B	University of West Florid
) Joseph Muro	RHP	Mt.San AntonioCollege, CA	34	Grant Theophilus	LHP	Cypress Junior College, GA
10 MattWalker	RHP	CentralHS,LA	35	WilliamEvers	RHP	Eckerd College, FL
II Robert Asanovich	2B	Arizona State University	36	Ryan Davis	ΙB	Chaparral HS, AZ
2 Chris Cunningha	m LF	South SuburbanJC, IL	37	Brian McCormick	С	Arundel HS, MD
3 AndySonnanstin	e RHP	Kent State University	38	Ryan Conan	ΙB	Archbishop Mitty HS, CA
4 Donald Fines	RHP	Northwood HS, NC	39	Drew Bigda	LHP	College of the Holy Cross,
15 KennethBrock	LHP	Lane CC, OR	40	Jason Dean	CF	Sacramento City College, CA
6 Garth lorg	SS	Korns HS,TN	41	James Hall	LF	Southwest MississippjC
17 Marcus Barriger	RHP	Armstiong Atlantic State	42	Matthew Ware	RHP	Quartz Hill, CA
ŭ		UniversityGA	43	John Price	LHP	University of Mobile AL
18 James Scholzen	SS	Hurricane HS, UT	44	Matthew Fields	ΙB	Rainier Beach HS, WA
19 ChristopherNowa	:k 3B	University of S. Carolina	45	John Bouman	SS	TusculumCollege,TN
20 Matthew Duryea	LHP	Marshfield HS, OR	46	Chris Kelly	RHP	Jackson ille University Fl
21 PatrickBreen	LF	University of Houston	47	Ben Lanier	SS	Kinston HS, NC
22 Ryan Bitter	RHP	Siena College	48	Andrew Gray	ΙB	Holy Spirit HS, AL
23 LoganWiens	ΙB	Merced HS,CA	49	Patrick Mahoney	С	Lincoln HS, IA
4 Francisco Leandro	LF	Central Missouri State University	50	Jerrylee Scott	SS	Livonia HS, LA
25 DeunteHeath 26 Alex Crooks	RHP IB	Lake City CC, FL East Los Angeles College				

Devil Rays 2003 June Amateur Draft

		CAII	itays 2005 ju	116	Aillateu		ait
RN	ID PLAYER	POS	SCHOOL	RN	ID PLAYER	POS	SCHOOL
1	DelmonYoung JamesHouser	RF LHP	CamarilloHS,CA SarasotaHS,FL	27 28	Adam Roos Andrew Swanson	3B RHP	Hammarskjeld HS, Ontario Galesburg HS, IL
3	Andrew Miller	LHP	Bucholz HS, Gainesville, FL	29	FernandoPuebla	SS	SouthernUniversity
4	Travis Schlichting	3B	RoundRockHS,TX	30	Adam Ottavino	RHP	Berkeley Carroll Inst., NY
5	JonathanBarratt [®]	LHP	Hillcrest HS, Springfield MO	31	ThomasLagreid	С	EverettCC, Everett,
6	Christian Lopez	С	Hialeah HS, Miami, FL	32	MattTravis	LHP	SantaClara HS,CA
7	BrianHenderson	LHP	University of Houston	33	Jordan Olson	LHP	University of Southern
8	Matthey Maniscalco	SS	Mississipp@tateUniversity	l			California
9	William Buckner	RHP	Young Harris JC, GA	34	Travis Fuller	LHP	Hayesville HS, NC
10	Shawn Cumberland	CF	Pace HS,FL	35	Gus Jacobson	RHP	Cactus Shadows HS, AZ
П	Chad Cooper	2B	MiddleTennesseeState	36	Wade LaBlanc	LHP	Alfred E Barbe HS, LA
	•		University	37	Kristopher Medlen	SS	Gahr HS, CA
12	John Jaso	С	SouthwesternJC,CA	38	KristopheiDufner	SS	University of Deleware
13	Chad Orvella	RHP	North Carolina State	39	Kevin Allen	CF	West Henderson HS, NC
			University	40	Joseph Baxter-Spurgeon	RHP	McQueen HS, NV
14	Aaron Gangi	LHP	Akıon University	41	Leon Johnson	CF	Thatcher HS,AZ
15	Andiew Weimer	RHP	LemoyneUniversity	42	Travis Beech	2B	AustinPeay State
16	Jared Hughes	RHP	Santa Margarita HS, CA	l			University
17	ChristopherGustafso	orRF	KamiakHS, WA	43	Grant Theophilus	LHP	Ocean View HS, CA
18	Jason Cayton	RHP	Cerritos HS, CA	44	J oshua K endrick	IB	University of Mobile
19	Josh Geer	RHP	Navvaro College	45	BrandonRoussee	SS	MeridianCC, MS
20	MarkSchleicher	2B	Pfiefer University	46	J oshuaBolen	LF	University of Louisville
21	Casey Hudspeth	RHP	Sarasota HS, FL	47	William Matthews III	2B	Surry CC, NC
22	Rodérick Allen	LF	Arizona St. University	48	Derrick Shaw	SS	Benton HS, LA
23	Ryan McCally	RHP	Stanford University	49	Lars Davis	С	Grande Prairie Composite,
24	Christopher Shaver	LHP	William and Mary College	l			Alberta
25	Stephenlones	CF	UniversityofAlabama	50	BrentSpeigner	С	Auburn University
26	loe Little	LHP	UniversityofArizona	I			

Devil Rays 2002 June Amateur Draft

RNE	PLAYER POS	SCHO	OL	RN	D PLAYER	POS	SCHO	OL
I	MelvinE Upton	SS	Greenbrier ChristianAcad	26 27	Jarrad Lavergne BrandonMann		LHP LHP	WestgateH S MountRainer
2	JasonO. Pridie	CF	Prescott,H.S					HS
3	ElijahD. Dules	CF	Hillsborough H S	28	Adam Olerio		RHP	North Kingston H S
4	Wesley W. Bankston	OF	Plano East SR H S	29	Michael McGowan		RHP	Navarro JC
5	Mark J. Romanczuk	LHP	St. Marks H.S.	30	Michael Geddes		RHP	Jenison H S
6	Cesar Ramos	LHP	El Rancho H.S	31	IsiahGarner		LHP	UnivofArkansas
7	Jeffiey S.Autrey	RHP	Univof					PineBluff
			North Carolina	32	Rodney Keener		LHP	Minden H S
8	JosephG. Gomes	LF	SantaClara Univ	33	ColtynSimmons		RF	Durango HS
9	Christopher A Leroux	CF	St. Joseph SS	34	John-Austin Emmons		CF	Wharton College/
10	JasonÁ Hammel	RHP	Treasure Valley		•			Jr College
	•		CC '	35	Luke Cosmos		RHP	McAteer H S
Ш	Adam C Moreno	RHP	FresnoH S	36	Dionisio Muyco		С	Richland H S
12	BlairK Irvin	CF	PattersonH S	37	ShaneShelley		CF	BelleChase H S
13	Matthew Harrington	RHP	No School	38	Matt Cobb		LHP	Shelton State CC
14	NicholasA DeBair	RHP	LassenCollege	39	Brandon Rousseve		SS	Holy Cross H S
15	Michael A Pelfrey	RHP	Wichita Heights HS	40	Justin Hopes		RHP	leanerette HS
16	Mile Prochaska	LHP	North Carolina StateU	41	Daron Roberts		С	Cosumnes River College
17	ErnestL Woodruff	С	GulfCoastCC	42	Brandon Federici		LHP	Riverview H S
18	RomelioS Lopez	RHP	Conroe H S	43	Steven Skinner		SS	Santa Rosa CC
19	Cole Smith .	RHP	Rockwal H S	44	Rolando Quinones		С	No School
20	Jarred M Farrell	RHP	Hahnville H S	45	Justin Standridge		RHP	Clay-Chalkville HS
21	Christopher G Garcia	RHP	Xaverian H S	46	Rejino Gonzales		LHP	City College S.
22	Travis A Ingle	RHP	California State Univ		•			Nevada
23	Jacoby Ellsbury	CF	Madras H S	47	Adam Dalby		С	Daingerfield HS
24	Adam Nilolic	RF	Cal State	48	Jason Urquidez		RHP	Central
			Northridge	49	MichaelSanders		RHP	UnivofAlabama
25	BrianBulger	RHP	GA College and StateUniv	50	Brian Banks		RHP	St. Petersburg Jr. College

Devil Rays 2001 June Amateur Draft

		EA 11	itays 2001 ju		Aillateu	וטו	ait
RND	PLAYER	POS	SCHOOL	RND	PLAYER	POS	SCHOOL
I	Dewon Brazelton	RHP	Middle TennesseeSt.	27	GabrielMartinez	3B	BlancaMalaæt HighSchool
			University	28	Mumba Rivera	RHP	Marshalltown Community
	Jon Switzer	LHP	Arizona State University				College
	ChristopherFlinn	RHP	Stony Brook University	29	JoshuaParker	RHP	WallaceState
	David Bush	RHP	Wake Forest University		•		CommunityCollege-
	ChristopherSeddon		Canyon High School				Hanceville '
-	MattRico	RF	Fresno Community College	30	Matthew Wilkerson	RF	Santa Margarita High School
	Timothy King	LHP	Deer Park High School	31	Diego Lopez	RHP	Calexico High School
-	Aaron Clark	RF	UniversityofAlabama	32	Joey Gathright	2B	None
9	FernandoCortez	3B	GrossmonduniorCollege	33	TysonThompson	RHP	WashingtonState
	JasonSt.Clair	SS	DesertVistaHighSchool		, ,		University
	Mark Worrell	RHP	John I. Leonard High School	34	Chad Gaudin	RHP	CrescentCity Baptist
	NevilleBlount	LF	Chaffey Junior College	35	Bryan Banks	RHP	Dunedin High School
	VincentHarrison	2B	University of Kentucky	36	Michael White	LHP	Countryside High School
	ThomasNichols	IB	ArmijoHighSchool	37	Michael Rider	RHP	Armijo High School
	Eric Miller	LHP	Gulf Coast High School	38	Thomas Diamond	RHP	Archbishop Rummel School
	Timothy Layden	ΙB	Deer Park High School	39	Gregory Dini	С	Bishop Moore High School
••	MichaelNavaroli	RHP	IndianRiver JuniorCollege	40	Brent Davis	IB	Southern Union Junior
18	Jonny Gomes	RF	SantaRosaCommunity				College
			College	41	Derek Acosta	RHP	Capistrano Valley High School
19	JasonHammel	RHP	Treasure Valley Community	42	Kevin Bertrand	RHP	College of the Sequoias
			College	43	Griffin Zarborough	LHP	Wallace Community College
	Jared Carney	RHP	University of Dallas	44	DanieVan Ruiten	3B	St. John Bosco
	Jarod Matthews	RHP	Yelm High School	45	Matthew Lukevics	2B	Jesuit High School
22	John Davis	IB	Arkansas i ech	46	Christopher Eickhorst	: C	Kean University
23	Brent Cordell	С	ConsumesRiver	47	Eric Beattie	RHP	Riverview High School
			CommunityCollege	48	Brad Davis	С	Capistrano Valley High School
	BrianWolotka	RF	ValparaisoÚniversity	49	Darwin Pittman	ΪB	East St. John High School
	Daron Roberts	C	Westview High School	50	Nicholas Aiello	LHP	OklahomaChristian
26	Robert Asanovich	2B	Highland High School				University
				1			•

Devil Rays 2000 June Amateur Draft

			<u> </u>				
RNE	PLAYER	POS	SCHOOL	RND	PLAYER	POS	SCHOOL
I	RoccoBaldelli	OF	BishopHendriden HS, WarwickRI	28 29	BenitoGomez John Hill	LHP CF	Laredo CC U of Mississippi
5	Jace Brewer	SS	BaylorUniversity	30	EdgarGonzalez	SS	SDSU
6	DanielMassiatte	С	UŚL	31	Danny Muegge	RHP	McLennan CC, Waco, TX
7	Mile Krga	SS	St.IgnatiusHS, Chicago, IL	32	Taylor George	RHP	Long Beach Poly
8	Dennis Malaska	LHP	Akion University	33	Keeyon Sanders	2B	Belaire, Baton Rouge, LA
9	John Dischia/o	RHP	LasVegasHS, LasVegas, NV	34	Robert Blackburn	RHP	Del City HS, Del City, OK
10	John Benedetti	RHP	Augustana	35	Brett Davis	IB.	Lovejoy HS, Lovejoy, GA
Ш	HansSmith	LHP	FresnoState	36	Kristopher Morton	Ċ	Kings Academy,
12	Kelly Eddlemon	3B	Sam HoustonState	**	ra scopilar i lorcon	•	W.Palm Beach, FL
	•		University	37	Shane Costa	CF	Golden West HS, Visalia, CA
13	Richard Dorman	RHP	WesternBaptistUniversity	38	Steven Jackson	RHP	Summerville
14	Timothy Coward	RHP	Guilford College	39	Griffin Zarbrough	LHP	Wallace St CC
15	Nathanie Dion	CF	Yukon HS,Yukon OK	40	lasonHabel	RF	City College S Nevada
16	JamesShields	RHP	Hart HS, Valencia, CA	41	lon Dobyns	RHP	Desert Vista HS, Chandler, A
17	AdamBonner	RF	JeffersonStateCC	42	Edwar Gonzalez	CF	South Miami
18	Matthew Martunas	LHP	Presbyterian College	43	Vincent Davis	LHP	Harlon HS, Chicago, IL
19	BrianLockwood	RHP	HarborJC,WilmingtonCA	44	lames Hoffpauir	RF	Lon Morris College
20	NicholasLyon	RF	UCLA	45	Luke Scott	IB	Oklahoma State University
21	Mark Weinmunson	LHP	De LaSalle HS, New Orleans, LA	46	Curtis White	LHP	Seward Co CC
22	JasonMarsh	С	UNC - Wilmington	47	Juan Renteria	RHP	N/A
23	JuliusAnderson	RHP	BishopState	48	Chad Christy	CF	Trinidad State Junior College
24	Shawn Riggans	С	IndianRiver JC	49	Andrew Martin	LHP	University HS, San Diego, CA
25	ElliottShaw	RHP	San Jose City College	50	Corey Hicks	RHP	Lakewood HS,
26	Ryan Mulhern	ΙB	Trinidad State Junior College	-			Long Beach, CA
27	AlexanderMairor	ni C	Kent I Iniversity	ı			

Devil Rays 1999 June Amateur Draft

RN	ID PLAYER	POS	SCHOOL	RNE	PLAYER	POS	SCHOOL
I	J osh H amilton	CF	AthensDrive HS, Raleigh,NC	26	Aaron Sheffield	RHP	University of North Carolina, Chapel Hill, NC
2	Carl Crawford DougWaechter	CF RHP	Jeff Davis HS, Houston TX Northeast HS,	27	JustinSchuda	С	Murietta/alley MuriettaCA
1	Alex Santos	RHP	St.Petersburg,FL Universityof Miami,	28	Scott Berney	RHP	University of Connecticut, Storrs, CT
;	MichaelMcClung	RHP	Coral Gables,FL GreenbrierEastHS,	29 30	Mike Hernandez Ralph Harrelson	LHP RHP	Fresno CC, Fresno, CA Modesto JC, Modesto, CA
)	Eric Henderson	LHP	Lewisburg/VV Santa Fe Community College,	31 32	Curtis White Joshua Nichols	LHP LHP	Seward CC, Liberal, KS University of Jacksonville,
,	Andrew Beinbrink	c 3B	Gainesville, FL Arizona State University	33	Courtney Hill	2B	Jacksonville, FĹ Seward CC, Liberal, KS
3	Ryan Gloger	LHP	Tempe,AZ Jesuit HS,Tampa,FL	34	Phil Klaiber	3B	Schenectady CC, Schenectady, NY
0	Dan Ortiz NathanCromer	IB LHP	HemetHS, Hemet,CA LincolnHS, Des MoinesJA	35	Kevin O'Brien	IB	St.PetersburgC, St.PetersburgFL
 2	JasonCromer Jorge Maduio	LHP C	LincolnHS, Des Moines JA University of Louis ville Louis ville KY	36 37	Ralph Roberts Matthew Lederhos	LF RHP	Lenoir CC, Lenoir, NC Boston College,
3	JasonPruett Jeffiey Ridgway	LHP LHP	Brookhaven CC, Dallas,TX Port Angeles HS,	38 39	Teryn Stanley Kevin Beavers	SS LHP	Chestnut Hill, MA Grossmont JC, El Cajon, CA Saddleback JC, Mission Viejo, C.
5	ScottVandermee		PortAngeles,CA McMainHS,New Orleans,LA	40 41	Peter Bonifas Glenn Katz	RHP CF	Marquette HS, Bellevue, IA Universityof Connecticut
6 7	Daniel Lopaze Matthev Diaz	C RF	Potomac HS, Dunfries, VA FloridaStateUniversity TallahasseeFL	42	Ben Himes	RF	Storrs,CT University of Virginia,
8 9	Ryan Rabum OgingaAaron	SS 2B	Durant HS, Plant City, FL SantaAna JC, SantaAna,CA	43 44	Trevor Tacker Joshua Radke	RHP SS	Charlottesville, VA McIennan JC, Waco, TX Bozeman HS, Bozeman, MT
20	ChrisCrawford	RHP	Universityof Georgia, AthensGA	45 46	Chad Coder Robert Ashabraner	CF RHP	Eastlake HS, Issaquah, WA Long Beach State University,
!!	Michael Fontenot	2B	Louisiana State University, Baton Rouge, LA	47	Chad Blasko	RHP	Long Beach, CA Purdue University,
2 .3	Courtney Jenkins Travis Minix	RHP RHP	No School Ball State Muncie IN	48	Casey Blalock	RHP	West Lafayette, IN Panola JC, Carthage, TX
24 25	Mark Carter Matthey Dailey	LHP LHP	Wallace State CC, Hanceville, AL University of California,	49	Randall Walter	RF	Wichita State University, Wichita KS
	,		SantaBarbara,CA	50	Allen Nevels	RHP	Seward CC, Liberal, KS

Devil Rays 1998 June Amateur Draft

RND	PLAYER	POS	SCHOOL	RND	PLAYER	POS	SCHOOL
4	J oshua Pr esley	IB	WestminsterAcademy, Ft. Lauderdale, FL	28	Chadwick Cossette	С	Edmonds Community College, Lynnwood,WA
5 6	Aubiey Huff Ryan Rupe	3B RHP	Universityof Miami Texas A&M	29	Jeremy Manning	LHP	Pitt Community College, Greenville, NC
7	John Jacobs	3B	MarinCatholicHS, KenfieldCA	30	Gary Welch	RHP	Howard College,
8	J oseph K ennedy	LHP	Grossmontjuco, San Diego, CA	31	Christopher Wailand	RHP	Big Springs, TX Manatee H.S., Bradenton, FL
9	BrianMartin	IB	CentralUnionH.S.,	32 33	Sean Mahoney Rudolph Frolish	rf RHP	FloridaInt.University Ansonia H.S.,Ansonia, CT
10	Ben Keiter	RHP	El Centro, CA Arvada West H.S., Arvada, CO	34	Matthey Schuldt	RHP	Universityof Nebraska, Lincoln NE
П	Steve Goodson	IB	Cowley Community College, Arkansas City, KS	35	MonteMacgillivr	LHP	Mt.San JacintoJunior College, Mt.San Jacinto
12 13	AdamFlohr VaughnDickson	LHP LHP	PortlandState DaltonH.S.,DaltonGA	CA	Tourston Observ		· ,
14 15	PatrickHertzel	RHP	KansasState ContraCostaColle®	36	Timothy Olson	SS	Hutchinson Community College, Hutchinson, KS
16	CharlesArmstions Neal Frendling	RHP	Lake CentralH.S.,	37 38	Brandon Medders Andrew Cook	RHP RHP	Hillcrest H.S., Tuscaloosa, AL Antioch H.S., Antioch, CA
17	Mike Rodriguez	CF	St. John Indiana Cooper City H.S.,	39	Edwin Rodriguez	IB	Jardines de Ponce, Ponce, Puerto Rico
18	BrandonBacle	RHP	Cooper City, FL GalvestonCommunity	40 KS	Michael McCuan	RHP	Butler Co C.C., El Dorado,
19	Art Garland	CF	College, Galveston, TX Santa Ana Junior College,	41	Jeffrey Bruksch	RHP	Beverly Hills H.S., Beverly Hills, CA
20	Preston Larrison	RHP	Santa Ana, CA W.Aurora High School,	42	Dane Hutchens	RHP	Mclennan Community College, Waco, TX
21	Darren Moore	RHP	West Aurora, IL University of Pacific,	43	Brandon Culp	RHP	Wallace State Community College, Selma, AL
22	Dan Grummitt	IB	Stockton, CA ShawneeState	44	Mark Carter	LHP	Hewitt Trussville H.S., Trussville,AL
23	Robert Moore	SS	Port Smith,OH Middle Georgia Junior	45	Harold Goodille	RHP	Modesto Junior College,
			College, Cochran, GA	46	CodyGetz	LHP	Modesto, CA FeatherRiver College,
24	Ryan Jorgensen	C	San Jacinto College, Houston,TX	47	Brooks Stephens	IB	QuincyCA Stetson University, Deland, FL
25	J oseph H aines	RHP	Fred Hardman College, Henderson TN	48 49	Michael Jacobs Justin Hancock	C SS	Hilltop H.S., San Diego, CA Bloomingdale H.S.,
26 27	George Moran JamesLira	RHP RHP	Red Bluff H.S., Red Bluff, CA Laredo Community College, Laredo TX	50	Luis Cadelaria	RF	Bloomingdale, FL Hill Junior College, Dallas, TX

Devil Rays 1997 June Amateur Draft

D.	ID DI AVED DOG		CHOOL	DA.	ID DI AVED	DOC		CHOOL
Kr	ID PLAYER POS) 50	CHOOL	Kr	ID PLAYER	POS	20	CHOOL
I	JASONSTANDRIDGE		HewittTrussvilleH.S.(AL)	46	MARLYNTISDALE	- 1	RHP	FCC-lax (FL)
2	KENNYKELLY	OF	Tampa CatholicH.S.	47	FREDDIE MITCHELL	(CF	Kathleen H.S. (FL)
3	BARRETTWRIGHT		Myers Park H.S.(N.C.)	48	JOSHUA LONG		3B	Northview H.S. (FL)
4	TODD BELITZ		WashingtonSt.Univ	49	JASON BALKOM	- 1	RHP	Young Harris JC (GA)
5	MARQUISROBERTS		McLaneH.S.(CA)	50	CHRISTOPHERREYN	OLDS	RHP	Northlale C.C (TX)
6	MATTHEWMANSFIELD		JacksorvilleH.S.(AR)	51	IVAR WENTZEL	- 1	LHP	Flagler Palm Coast H.S. (FL)
7	EDDY REYES		Univof Miami	52	KYLE EVANS	- 1	RHP	Eldorado H.S. (NM)
8	JACK JOFFRION	SS	LamarUniv	53	DUSTINMCKEY	(OF	John Carroll H.S.(AL)
9	TOBY HALL	С	U. Nevada Las Vegas	54	ALAN KELLER	(С	Mendocino College (CA)
10	DANE HUTCHENS		Anderson H.S. (TX)	55	TYLER TIESING	(С	Butler Co. C.C. (KS)
	CHRIS B. WRIGHT		Crowley Co. C.C. (KS)	56	NICHOLAS LYON	- 1	LF	Monroe H.S. (WA)
	CARLOSVAZQUEZ	С	CarribeanSchoolH.S.(PR)	57	JEREMY ROBINSON	- 1	LHP	Okalaloosa Walton C.C. (Fl
	THOMASPRICE		BinghamH.S.(UT)	58	DAVID BERRY	(С	J.J. Pearce (TX)
14	ROBERT DAVIS	LHP	Boyd Co. H.S.(KY)	59	CEDRIC RAZOR		2B	Pitt C.C. (NC)
15	JASONGUERERO	SS	PittsburgH.S.(CA)	60	RICHARD MCCABE	- 1	RHP	Camden Co. H.S. (GA)
16	LAZARO GUTIERREZ	LHP	Univ. of Miami	61	RONALD BROOKS	- 1	RHP	Tallahassee C.C.
17			Laporte H.S. (IN)	62	TAVARIS KEYES	- 1	RHP	Ft. Pierce Central H.S. (FL)
18	TERRANCEMCCORMICK			63	STEVE GAUSE	- 1	RHP	George Jenkins H.S. (FL)
19	LAVAR JOHNSON	CF	Northshore H.S. (TX)	64	CHRISTOPHER WOOD		SS	Vanguard H.S. (FL)
	MATTHEW KAFFEL	RHP	Blinn College (TX)	65	ZACHERY ROPER		3B	Pasco Hernando C.C. (FL)
21	DAMIANSCIONEAUX	CF	Mississipp&t.Univ	66	RAY NEVELS	i	LF	Sarasota H.S. (FL)
22	DUSTINCARR	2B	Univof Houston	67	RAFAEL ERAZO	i	RHP	Labette C.C. (KS)
23	PAUL HOOVER	SS	KentUniv(OH)	68	DUSTY HALL		SS	Gahanna H.S. (OH)
24	TRAVIS MILLER	LF	Dallas Baptist Univ	69	HEATH BELL		RHP	Rancho Santiago Coll. (CA)
25	JOSHUA DAVIS	RHP	Tallahassee C.C.	70	KENNETH BAUGH		RHP	Lamar H.S. (TX)
26	COTY COOPER	RHP	Seward Co. C.C. (KS)	71	CARLOS PEREZ		IB.	Franklin Roosevelt H.S. (N)
27	ANTHONYPIGOTT	RF	Elon College (NC)	72	JULIO FORTUNA	1	RHP	Bushwick H.S. (NY)
28	JASONJIMENEZ	LHP	San Jose St.	73	JOHN GILLESPIE		RHP	Lake Washington H.S.
29	RYAN JORGENSON	C	Kingwood H.S. (TX)	74	JERROD REINEKE		RHP	Grove H.S. (OK)
30	JONATHANCUMMINS	RHP	IFPW(IN)	75	BRIAN BROWN		SS	Olney C.C (IL)
31	MICHAEL MESEBERG	LF	Royal H.S. (VVA)	76	BRANDON BREWER		RF	Greely H.S. (ME)
32	JEREMYMURCH	LHP	SarasotaH.S.(FL)	77	IEFF DRAGG	:	3B	Covington H.S. (LA)
33	DANIEL FIRLIT	SS	Rend Lake Coll. (IL)	78	ROB MEYERS		RHP	De LaSalle (CA)
34	KRIS EHMKE	RHP	Thomas Stewert H.S.	79	ION SMITH		LHP	Perris H.S. (CA)
			(Canada)	80	CLINT KINSEY		RHP	Allen CC Co. (KS)
35	PETERSON BENJAMIN	RHP	East Lake H.S. (FL)	81	IONWILLIAMS		C	Fox H.S. (MO)
36	JOSEPHMASON	RHP	UnivAlabamaat	82	ZACH LEKSE		SS	Sacramento City Coll (CA)
			Birmingham	83	BLAKEWILLIAMS		RHP	San Marcos H.S. (TX)
37	HEATH MCKOIN	LHP	WatsonChapel H.S.(AR)	84	MARK MADSEN		RHP	Quartz Hill H.S. (CA)
38	RYAN PANDOLFINI	IB	RiderUniv	85	CHADASHLOCK		RHP	Seward County CC (KS)
39	JAMES MUNROE	RHP	Servite H.S. (CA)	86	BRYAN EDWARDS		RHP	J. Bowie H.S. (TX)
40	DAVID CASH	RHP	Grace Davis H.S. (CA)	87	IONATHAN BENICK		C	Nanticoke H.S. (PA)
41	JOHN HUTCHENS	RHP	Ft. Gibon H.S. (OK)		BARTLEYCARTER		Č	WilliamCarey Coll (MS
42	LEE SOUTHARD	RHP	Westmoore H.S. (OK)	89	ROBERT HAMMOCK		Č	Dekalb JC (GA)
43	NICHOLASRHODES	С	NorwalkC.C.(CT)		WILLIE HARRIS		2B	Middle Georgia JC (GA)
44	ALAN LOWDEN	LHP	Jack Hays H.S. (TX)	91	BEAU BARCUS		3B	San Lorenzo Valley H.S. (CA
		RHP	Labette C.C. (KS)					

Devil Rays 1996 June Amateur Draft

Devirtays 1770 june Amateur Brait							
RI	ND PLAYER P	os	SCHOOL	RN	D PLAYER	POS	SCHOOL
1	PAULAWILDER	OF	Cary H.S.Cary, NC (29)	55	RONNIE MERRILL	SS	Jesuit H.S.Tampa, FL
2	DOUGLAS D. JOHNSON	N3B	BuchholzH.S.GainesvilleFL	56	JOEL DE LOS SANTOS	2B	Burncoat H.S.Worcester, MA
3	EDWARD J.KOFLER	RHP	TarponSpringsH.S.	57	ADRIANYOTHER	RHP	Middle Georgia IC
4	CEDRICK J.BOWERS	LHP	ChieflandH.S.ChieflandFL	58	CLINT KINSEY	RHP	Fairland H.S. Fairland, OK
5	ALEX SANCHEZ	CF	MiamiDadeWolfson	59	NATHAN HILTON	RHP	Boone H.S. Boone, IA
6	ELLIOTT BROWN	RHP	AuburnUniversity	60	JOHN HENSLEY	RHP	Fountain Central H.S.,
7	MICHAELCALLOWAY	RHP	U. of Mississippi	"	JOI II TT ILI TOLLI	14 11	Veedersburg, IN
8	MATT J.QUATRARO	С	Old DominionUniv	61	NATHANRUHL	RHP	JohnsonCountyCC
9	DENNISPUJALS	RHP	U. of Miami	62	MIKEKING	OF	Duke University
10	CHIE GUNNER	OF	Grandviev H.S.	63	TIMOTHYHILL		St.Leo College
			Grandview, MO	64	TONY McCLADDIE	2B	Middle Georgia JC
Ш	ROBERT L.CAFARO	RHP	So. ConnecticutSt.	65	DONALD KIVINIEMI, III	RHP	Bellevue Univ.
12	SCOTT M. MADISON	LHP	Rutgers University	66	CHRISANDERSON	C	S.E OklahomaU
13	SHAWN M.STUTZ	RHP	FloridalntílUniv	67	MATTHEW HOFFMAN	RHP	Seminole CC
14	DELVINJAMES	RHP	NacogdochesH.S.	68	SPENCERYOUNG		MingusH.S.
	-		NacogdochesTX	"			CottonwoodAZ
15	JOHNKAUFMAN	LHP	Universityof Florida	69	ROGER CARTER	С	Ft.GibsonH.S.
16	JAREDSANDBERG	2B	CapitalH.S.Olympia,WA	"		-	Ft.Gibson,OK
17	MICHAELDECELLE	OF	Universityof Miami	70	JUAN CRUZ	С	Jefferson H.S. Lafayette, IN
18	BRADWEBER	OF	IndianaUniversity	71	IASON KIRK	RF	Altus H.S.Altus, OK
19	RYAN LEDDEN	RHP	Parkviev H.S.Lilburn GA	72	BRADFORD SMITH	IB	Edmond H.S. Edmond, OK
20	JAMIEEBLING	SS	FloridaSouthernCollege	73	NICHOLASRHODES		Danbury H.S.Danbury, CT
21	HECTOR SALINAS	С	UniversityofTexas	74	CHAD PYLE	SS	Christian County H.S.
22	LUKEOWENSBRAGG	2B	University of Calif.	l ''	0.0.0	•	Hopkinsville, KY
23	RUSSELL JACOBSON	С	Horizon H.S. Scottsdale, AZ	75	MICHAEL O'BRIEN	IB	Old Bridge H.S. Old Bridge, NJ
24	MATTHEWKASTELIC	LF	TexasTech Univ	76	ZACKERY ROPER	3B	Tarpon Springs H.S.
25	JAMESMANIAS	LHP	FairfieldUniv	١,٠	D ICIALITY NOT LIK	35	Tarpon Springs, FL
26	JEFF JANKOWIAK	RHP	Wayzata H.S. Plymouth, MN	77	KEITH BRICE	RHP	Miami Westminster H.S.
27	KYLÉ SNYDER	RHP	Riverview H.S. Sarasota, FL	l ''	REITTBROCE	14 11	Miami, FL
28	DONNY BARKER	RHP	University of Texas	78	RASHARD CASEY	CF	Hoboken H.S. Hoboken, NJ
29	ROY HOWERTON	RHP	S.E.OklahomaSt.	79	EMORY BROCK	CF	Parkway West H.S. St. Louis, MC
30	KYLEWHITLEY	RHP	S.E.OklahomaSt.	80	ADRIAN ESPINO	LF LF	Laredo CC
31	MARKHALE	RHP	OklahomaState	81	DAVID DEMARCO	ΪB	Marple Newtown H.S.
32	MICHAELBROWN	RHP	WaltersStateCC	۱ °'	BI (IIB BLI II II CO		Newtown Square, PA
33	AARON BOUIE, III	RHP	Albion H.S.Albion, NY	82	VICTOR SAUCEDA	2B	Laredo CC
34	DANIELWHEELER	RHP	CentralAZ CC	83	LAYNE MEYER	RHP	Parkway West Baldwin, MO
35	BRIAN PACKIN	IB	Randolph H.S. Randolph, NJ	84	SCOTT DIORIO	RHP	Seward County CC
36	KEVIN KAY	С	Forest Park H.S. Forest Park, GA	85	CHADWICK CLEMENTS		Manatee IC
37	DEREKMANNJR.	SS	ColumbusH.S.ColumbusGA	86	SCOTT NEUBERGER		TallahasseeCC
38	WALTERWARD	LF	Edison JC	87	DAVIDTAYLOR	RF	Crossroads H.S.
39	RYAN MOTTL	RHP	McClure North	"	B) (IIB I) II EOIC	14	Santa Monica, CA
40	JAREDVERRALL	IB	EasternOregon St.	88	SHANNON LOVAN	RHP	Christian County H.S.
41	LARRY SEVERENCE	С	John Logan JC	~		1411	Hopkinsville, KY
42	DAYLE CAMPBELL	RF	Lynwood H.S. Lynwood, CA	89	TRAVIS PHELPS	RHP	CrowderCC
43	JASON SMITH	RHP	Palm Beach Lake H.S.West Palm, FL	90	IACK KOCH	RHP	Dade North IC
44	JASON MICHAELS	LF	Okaloosa Walton CC	91	DAVID HOFFMAN	LHP	Danville Schlarman H.S.
45	MICHAELKIMBRELL	LHP		l ''	D 11011111111	- "	Danville, IL
46	ROBERT HENKEL	LHP	Monte Vista H.S. Spring Valley, CA	92	BRIAN NEWTON	LHP	Juanita H.S. Kirkland, WA
47	JEREMY ROBINSON	LHP	St.Amant H.S. Gonzales, LA	93	WILLIE MARIN	RHP	Coral Gables H.S. Miami, FL
48	MICHAEL BARRAZA	LHP	Gladstone H.S.Azusa, CA	94	BLAIR BARBIER	SS	Brother Martin H.S.
49	EDWARD LUBBERS	LHP	Forrest H.S.West Palm Beach, FL	′¯	DE-III DAINDILIN	33	New Orleans, LA
50	BRET STEWART	LHP	Leesburg H.S. Leesburg, FL	95	RYAN GRIPP	SS	Indianola H.S. Indianola, IA
51	JASON BRIGGS	RHP	Smithville H.S. Smithville, TX	96	JERROD HARRIS	C	Labelle H.S. Labelle, FL
52	CHRISTOPHER LaGRONE	CF	Seward CC	97	MIKE ROSE	RF	
53	SCOTTLEON		UniversityofTexas	"	I IIIVE NOSE	INΓ	Kettering Alter H.S.
54	LEONARDYANKOSKY	RHP	Georgia Tech Univ.				Dayton, OH
•				ı			

DEVIL RAYS AWARDWINNERS

All-StarGame Selections

1998 1999	RHP RHP DH	Rolando Arrojo Roberto Hernandez *Jose Canseco	2002 2003 2004	OF RHP OF	Randy Winn Lance Carter Carl Crawford
2000	IB	Fred McGriff	2001	Oi	Carr Crawlord
2001	OF	Greg Vaughn	*Elected sta	rter, did not play	due to injury

AmericanLeague Player of the Week

Quinton McCracken, March 31-Apr 5, 1998 (.483, 14-29, R-7)
Jose Canseco, Apr 19-25, 1999 (.379, 11-29, HR-4, RBI-8, TB-25)
Fred McGriff, May 3-9, 1999 (.462, 12-26, HR-5, RBI-11)
Wade Boggs, Aug 2-8, 1999 (3,000th hit)
Albie Lopez, Aug 7-13, 2000 (2-0, CG-2, IP-18, 1.50)
Greg Vaughn, June 4-10, 2001 (.455, 10-22, RBI-10)

AmericanLeague Rookieof the Month

Rocco Baldelli, April 2003 (.364, HR-1, RBI-21) Rocco Baldelli, May 2003 (.314, HR-2, RBI-11)

Topps Major League All-Rooki Team

Jose Cruz, Jr., May 17-23, 2004

BBWAA Awards - Tampa Bay Chapter

	MostValuable Devil Ray	OutstandingRookie	ChampionAward*
1998	Quinton McCracken	Rolando Arrojo	John Flaherty
1999	Roberto Hernandez	Ryan Rupe	John Flaherty
2000	Gerald Williams	Steve Cox	Greg Vaughn
2001	Tanyon Sturtze	Joe Kennedy	Russ Johnson
2002	Randy Winn	Carl Crawford	John Flaherty
2003	Aubrey Huff	Rocco Baldelli	Al Martin
2004	Carl Crawford	Jorge Cantu	Tino Martinez

*Given to the player who best exemplifies the spirit of true professionalism on and off the field

USA Today
Minor League Player of the Year
2000 losh Hamilton

BasebalAmerica
MinorLeague Player of the Year
2002 Rocco Baldelli

(.438, 7-16, 2B-4, HR-2, RBI-8)

Al LopezAward

EXPANSION CLUBS AND POSTSEASON

	PSA	DT	P	WS	First PostseasonAppearance
Kansas City	7	6	2	T	1976 (8th Season)
Toronto	5	5	2	2	1985 (9th Season)
Houston	8	7	0	0	1980 (19th Season)
New York Mets	6	4	4	2	1969 (8th Season)
Anaheim	5	4	1	1	1979 (19th Season)
Texas	3	3	0	0	1996 (34th Season)
San Diego	3	3	2	0	1984 (16th Season)
Milwaukee	2	2	1	0	1981 (13th Season)
Montreal	2	2	0	0	1981 (13th Season)
Seattle	4	3	0	0	1995 (19th Season)
Florida	2	0	2	2	1997 (5th Season)
Colorado	1	0	0	0	1995 (3rd Season)
Arizona	3	3	1	1	1999 (2nd Season)
Tampa Bay	0	0	0	0	` - ′
PSA - postseason appe	earances; DT - di	vision titles; P -	pennants wo	n;WS - world	series won

History of ProfessionalBaseball in Tampa Bay

Although the 1998 Devil Rays played Florida's first regular season major league game outside of Miami, the league's roots in the Tampa Bay Area can be traced back some 91 years. In fact, more major league spring training games have been played in St. Petersburg than in any other city.

Major League Baseball's roots in Tampa Bay can be traced back to 1913 when the Chicago Cubs moved their spring training operation from New Orleans to Tampa. The following year the St. Louis Browns came to St. Petersburg for spring workouts.

Except for the years between 1942 and 1945 when wartime restrictions limited travel for spring training, major league baseball has had a presence in Tampa Bay ever since.

Even during the war years, the area found a way to keep the National Pastime alive. To fill the wartime void, Tampa fashioned the Inter-Social League in 1943. Crowds averaged several thousand in West Tampa and Ybor City to see players that included the fathers of Lou Piniella and Dave Magadan.

Nine teams have trained in St. Petersburg: the Boston Braves (1922-37), St. Louis Cardinals (1938-42; 1946-97), New York Yankees (1925-42; 1946-50; 1952-61), New York Giants (1951), New York Mets (1962-87), Baltimore Orioles (1993-95); St. Louis Browns (1914), Philadelphia Phillies (1915-18) and the Devil Rays.

Tampa has been the spring home of six major league clubs: Chicago Cubs (1913-16), Cincinnati Reds (1931-42; 1946-87), Boston Red Sox (1919), Detroit Tigers (1930), Washington Senators (1920-29), Chicago White Sox (1954-59) and the New York Yankees (1996-).

More than 70 Hall of Famers have trained in Tampa or St. Petersburg alone, not counting dozens of others who spent springs in Sarasota, Clearwater, Bradenton, and Lakeland.

Plant City, Dunedin, and Tarpon Springs have also been spring training hosts bringing the total number of major league teams who trained in Greater Tampa Bay to 19.

The first game between two major league teams in the area took place in 1914, as the Grapefruit League was established, in which teams played a five-week schedule of exhibition games. On March 26 of that year, at Plant Field on the campus of the University of Tampa, the host Chicago Cubs edged the Browns, 3-2, despite making six errors.

The next day, the two teams met at Coffee Pot Bayou in St. Petersburg and the result was the same, a 3-2 Cubs win. James Leslie (Hippo) Vaughn was the winning pitcher for the Cubs as an estimated 4,000 looked on.

Minor League Baseball began in Tampa Bay in 1919, when Tampa became a charter member of the Class D Florida State League. After finishing dead last the first year, Tampa went 89-28 in 1920, a .745 winning percentage, still the best in FSL history. It was that year that the St. Petersburg Saints entered the FSL. By 1922, the Saints had won a FSL crown of their own, the first of eight they would win, most in league history.

The teams from St. Petersburg and Tampa alone have played more than 14,500 minor league games. Add Dunedin, Clearwater and Lakeland and the number soars to 27,000.



Expansion Mets take the Field for the first time at St. Petersburg's Huggins-Stengel Complex. (Photo courtesy of St. Petersburg Museum of History)

Important Dates in Devil Rays History

March 9, 1995

At a meeting in West Palm Beach, FL, baseball owners officially welcome the Tampa Bay Devil Rays and Arizona Diamondbacks as the 13th and 14th expansion teams in Major League history by a vote of 28-0.

April 27, 1995

The Devil Rays and the City of St. Petersburg agree on a 30-year lease for the team to play their home games at the ThunderDome.

July 19, 1995

Chuck LaMar, who helped build the Atlanta Braves into a powerhouse, first as Director of Scouting and Player Development and later as Assistant General Manager, is named Devil Rays Senior Vice President of Baseball Operations and General Manager.

September 26, I 995

The Devil Rays sign their first player - pitcher Adam Sisk, a 6-4 righthander from Edison Community College in Fort Myers, Florida.

May 7, 1996

The Devil Rays announce they will become the first team in the "modern era" to host spring training in their home city in 1998. The National League's St. Louis Cardinals will leave after training in St. Petersburg since 1946.

June 3, 1996

Devil Rays begin first mini-camp as 24 players, all free agents signed before the June draft, assemble at Huggins-Stengel complex in St. Petersburg under the watchful eye of the Rays' coaching staff directed by Field Coordinator Tom Foley.

June 4, 1996

Outfielder-first baseman Paul Wilder becomes the Rays' first ever draft pick as the team participates in its first free agent amateur draft. Devil Rays Managing Partner Vince Naimoli announces the selection while in the team's "war room" at the Stouffer-Vinoy Resort in St. Petersburg. The Rays eventually select 97 players, fifth highest total ever taken in the 32-year history of the June draft.

June 18, 1996

The first game involving Devil Rays players is held at Skylands Park in Augusta, NJ, where the visiting Hudson Valley Renegades, the Rays' cooperative team in the New York-Penn League with the Texas Rangers, face the New Jersey Cardinals. Catcher Chris Anderson, the Devil Rays' 66th round draft choice from Southeast Oklahoma State University, delivers an RBI single in the second inning for the first hit ever by a Devil Rays player. The Renegades lose 7-6 in 10 innings.

June 19, 1996

The First Devil Rays Game. A Gulf Coast League record crowd of 7,582 are on hand at Al Lang Stadium as the GCL Devil Rays host their Yankee counterparts. A 10-1 loss can't dim the festive atmosphere nor the unbridled affection that is showered down on the young Rays. The game was carried live by News Radio 970 WFLA and Sports Channel Florida. Eighteen-year old right-hander Pablo Oretga throws the first Devil Rays pitch (a ball).

June 19, 1996

Butte infielder Jim Kerr hits the first home run in Devil Rays history in the Copper Kings' Pioneer League opener against Idaho Falls.

June 20, I 996

The first win in the history of the Devil Rays organization, a 4-3 triumph over the Gulf Coast League Astros. Eighteen year-old Jose Rodriguez from the Dominican Republic gets the win.

October3, 1996

Tropicana Field is born. The Devil Rays and Tropicana Dole Beverages North America of nearby Bradenton, FL, announce an agreement to rename the ThunderDome. The City of St. Petersburg receives more than \$13 million as a result of the agreement.

October 7, 1996

Vince Naimoli and St. Petersburg Mayor David Fischer preside over the official ground-breaking ceremony for the 15-month, \$63 million Tropicana Field renovations.

January 16, 1997

The Devil Rays are voted into the American League by a 28-2 count among MLB owners, becoming the Junior circuit's 15th franchise. The decision is announced at owner's meetings in Phoenix. Arizona.

March 13, 1997

John Kaufman, Tom Bergan, Matt Williams, and Jamie Ybarra combined on a no-hitter as the Rays defeated the Phillies, 6-0, in the teamís first ever minor league spring training game.

April 21, 1997

The Devil Rays sign pitcher Rolando Arrojo, the ace of the Cuban National Team.

September9, 1997

The Rays organization celebrates the first championship in its short history as Manager Bill Evers' St. Petersburg Devil Rays beat Vero Beach, 5-1, at Al Lang Field to win the Class A Florida State League Championship.

October 15, 1997

MLB approves a resolution creating a 16-team National League and a 14-team American League for the 1998 season meaning the Devil Rays will be located in the American League Eastern Division.

November 7, 1997

Florida Marlins Pitching Coach Larry Rothschild is named the first Manager of the Major League Tampa Bay Devil Rays.

November II, 1997

The Tampa Bay Devil Rays acquire outfielder Mike Kelly from the Cincinnati Reds for a player to be named later. Kelly becomes the first player to be added to the Devil Rays 40-man major league roster. This is the Rays first ever trade involving a major league player.

November 18, 1997

The Devil Rays selected 35 players in the Major League Expansion Draft. The Rays selected LHP Tony Saunders from the Florida Marlins with the first pick in the draft. The conclusion of the draft, the Rays trade four of their selections and wind up with four frontline players: IB Fred McGriff, RHP Roberto Hernandez, SS Kevin Stocker, and C John Flaherty.

The Rays also name five members of their major league coaching staff: Billy Hatcher (1b), Greg Riddoch (3b), Rick Williams (P), Frank Howard (Bench) and Hitting Steve Henderson (Hitting).

November 22, 1997

The infield dirt is poured at Tropicana Field.

December6, 1997

Devil Rays individual tickets go sale to the general public, Opening Day sells out in 17 minutes.

December9, 1997

The Devil Rays sign free agent third baseman Wade Boggs.

February 15, 1998

Devil Ray' first major league spring training camp opens. Fifty-one players, including 41 pitchers, take the field at 9:35 a.m. at the Devil Rays Spring Training Complex, nee Busch Complex. It was a 3-hour workout and the day also was marked by the team's first injury as catcher Cesar Devarez suffered a dislocated left knee cap.

February 26, 1998

The first spring training game involving Devil Rays major leaguers. The Rays beat Florida State University in what will be the last game at Al Lang Stadium. The next day the facility is renamed, Florida Power Park, Home of Al Lang Field. The Rays used 30 players in the win over Florida State and rallied from a 3-1 deficit with a 5-run 8th inning. Matt White is the Rays starting pitcher and Jason Johnson gets the win. Quinton McCracken led off the game for the Rays with a single to rightfield.

February 27, 1998

The Rays lose, 2-1, to the Florida Marlins in their first major league spring training game. Bubba Trammell's home run completed the scoring for the home team.

March 2, 1998

Tampa Bay wins its first major league spring training game, 6-2 over visiting Kansas City. Lefty Ryan Karp is the winner as the Rays win it with a 4-run rally in the 7th inning.

March 26, 1998

Devil Rays opening day roster is confirmed with 11 pitchers (Alvarez, Arrojo, Carlson, Gorecki, Hernandez, Lopez, Mecir, Saunders, Springer, Tatis and Yan); 2 catchers (Flaherty and DiFelice); 7 infielders (Boggs, Cairo, Ledesma, McGriff, Smith, Sorrento and Stocker); and 5 outfielders (Butler, Kelly, Martinez, McCracken and Trammell).

Tropicana Field becomes the first major league park to have a cigar bar, as the Cuesta-Rey Cigar Bar is christened at an evening extravaganza.

March 27, 1998

In the first game at Tropicana Field, the Rays beat Atlanta, 5-0, in an exhibition game that draws 26,519. Rolando Arrojo beats Tom Glavine and Russ Mormon hits the first home run, a 380-foot shot to left-center.

March 31, 1998

It all begins. The Rays lose to the Detroit Tigers II-6 in Tampa Bay's first official major league game. Hall of Famers Ted Williams, Stan Musial, Al Lopez and Monte Irvin throw out the ceremonial first pitches. Tampa Gospel Singer Belinda Womack sings the National Anthem for the capacity crowd of 45,369. Wilson Alvarez throws the first pitch in Devil Rays history, a ball to Detroit's Brian Hunter. See pages 289-290 for the "Firsts."

April I, 1998

"Say Hello to victory Tampa Bay" was the way radio voice Paul Olden called it as the Rays won for the first time, I I-8 over Detroit. Cuban ace Rolando Arrojo was the winner in his first major league game.

April I 1, 1998

The Rays' first road win, a 5-1 win at Chicago behind the sterling pitching of Chicago area native Rick Gorecki.

April 19, 1998

Tampa Bay wins 6-0 at Anaheim to go 10-6, thus becoming the first expansion team ever to be four games over .500 at any point in their inaugural season.

June 21, 1998

Raymond, the team's mascot, debuts prior to the Rays-Red Sox game at Tropicana Field.

May 26, 1999

Rays lefty Tony Saunders fractures his pitching arm against the Texas Rangers at Tropicana Field. He would break the arm again on August 24, 2000 in a rehab assignment.

August7, 1999

Wade Boggs homers at Tropicana Field off Cleveland's Chris Haney for his 3,000 career hit. Boggs is the first to reach the milestone with a home run.

November II, 1999

Wade Boggs ends his Hall of Fame career by announcing his retirement at a press conference at Tropicana Field.

March 18,2000

The Rays play the Atlanta Braves in Caracas, Venezuela, their first game played outside of North America. Atlanta prevails, 13-5

April7, 2000

The Devil Rays host the Cleveland Indians at Tropicana Field. It is the first professional base-ball game played on Field Turf, artificial grass that has all the characteristics of natural grass.

June 2, 2000

Rays' first baseman Fred McGriff becomes the 31st player in major league history to reach 400 career home runs. He homers off the New York Mets Glendon Rusch at Shea Stadium.

August 10, 2000

Hudson Valley righthander Doug Waechter throws the first 9-inning no-hitter in the history of the Devil Rays organization. Waechter beats Pittsfield (Mets) at Hudson Valley.

Septemberl 7,2000

The game at Tropicana Field between the Devil Rays and Oakland A's is postponed due to weather conditions related to Hurricane Gordon. It is believed to be the third game postponed by weather in a domed stadium. The others: June 15, 1976 a game between Houston and Pittsburgh was postponed when the city of Houston was hit by 10 inches of rain making transportation to the Astrodome impossible. Also on April 14, 1983 the roof of the Metrodome collapsed under the weight of heavy snow forcing the postponement of the night's game between the Twins and Angels.

April 18,200 I

Hal McRae is named the second manager in club history replacing Larry Rothschild.

May 22,200 I

Long-time baseball executive John McHale, Jr. is named Chief Operating Officer. On March 7, 2002 he would leave the Devil Rays to take the position of Vice President of Administration in MLB's central office.

July 9, 2002

Randy Winn becomes the first Devil Ray to get a hit in an All-Star Game when he doubles off the Dodgers' Eric Gagne at Milwaukee.

Septemberl 0, 2002

Rays farmhand Rocco Baldelli is named Minor League Player of the Year by Baseball America.

September30,2002

The Devil Rays announce Hal McRae will not return as manager. He accepts a position as Assistant to the General Manager.

October 28, 2002

Tampa native Lou Piniella is named manager of the Devil Rays.

March 27,2003

In the second-to-last spring training game at Jack Russell Stadium in Clearwater, three Rays – Victor Zambrano, Brandon Backe and Jorge Sosa – combined to throw a no-hitter against the Phillies, the first spring training no-hitter since Boston (with Pedro Martinez starting) threw one against Toronto on March 14, 2000.

April 30, 2003

Rays centerfielder Rocco Baldell homered at Minnesota off Brad Radke giving Baldelli 40 hits, the most ever by a rookie through April.

March 30,2004

The Rays open the Major League season with an 8-3 win over the New York Yankees in front of 55,000 and a national TV audience at the Tokyo Dome in Japan.

June 26, 2004

The Rays beat the Marlins, 6-4, and become the first team in history to climb over .500 after being 18 or more games below .500. The Rays were 10-28 on May 19, but 26-7 in their next 33 games to get to 36-35.

Devil Rays InauguralGame - March 31, 1998

St. Petersburg, FL—Hall of Famers Ted Williams, Stan Musial, Al Lopez and Monte Irvin threw out the ceremonial first pitches and minutes later, at 5:08 p.m. on March 31, 1998, major league baseball was born in Tampa Bay as Wilson Alvarez delivered a ball to Detroit's leadoff hitter Brian Hunter. Alvarez retired the Tigers 1-2-3 in the first inning, then 9 of the next 13 batters hit safely. The Rays fell behind 11-0 in the 5th inning before Wade Boggs hit a 2-run homer off Justin Thompson in the 6th to account for the first two runs in Devil Rays history. Tampa Bay rallied for four runs in the 9th and left the tying run in the on-deck circle when Paul Sorrento struck out to end the game. Every starter on both sides hit safely except Rays' LF Mike Kelly. Tampa native Luis Gonzalez hit the first home run at Tropicana Field and added a single and double.

Detroit	AB	R	Н	ВІ	TB	W	К	Tampa Bay	AB	R	н	BI	ТВ	W	K
B. Hunter, cf	6	Т	2	2	3	0	Т	McCracken, cf	5	2	2	П	2	0	0
Roberts, dh	5	0	- 1	- 1	Ì	0	- 1	Cairo, 2b	4	0		0	- 1	0	0
Incaviglia, ph-dh	Ĺ	0	0	0	0	0	0	Butler, ph	- 1	0		- 1	- 1	0	0
Higginson, rf	4	0	Ĺ	0	2	i i	i	Boggs, 3b	4	- 1		3	4	- 1	0
T.Clark, Ib	5	2	2	0	2	0	- 1	McGriff, 1b	4	0		0	- 1	0	0
Easley, 2b-ss	5	3	3	0	4	0	0	Kelly, If	5	0	0	0	0	0	- 1
L.Gonzalez, If	5	2	3	2	7	0	i	Sorrento, dh	5	0		0	2	0	- 1
Randa, 3b	5	- 1	3	3	5	0	- 1	Flaherty, c	4	- 1	2	0	3	0	- 1
I.Oliver, c	5	- 1	2	3	2	0	0	Martinez, rf	2	0		0	- 1	- 1	0
B.Ripken, ss	3	- 1	- 1	0	- 1	Ĺ	0	Smith, ph	- 1	- 1		0	- 1	0	0
Catalanotto, ph-2	ЬÍ	0	0	0	0	0	i	Stocker, ss	3	0		0	- 1	0	0
TOTALS	45	TI	18	TI.	27	2	7	Trammell, ph	0		0	0	0	- 1	0
IVIALS	-10	••		••		-	•	TOTALS	38	6 H	12	5 E	17	3 L	ов ³
Detroit	042)		050		000—		II.		18		- 1			9
Tampa Bay	000)		002		004-		6		12		0			9

DOUBLES—Detroit 6, B.Hunter (1), Higginson (1), Easley (1), L.Gonzalez (1), Randa 2 (2). Tampa Bay 2, Sorrento (1), Flaherty (1).

HOME RUNS—Detroit 1, LGonzalez (1), Tampa By 1, Boggs (1), Toolstate 2 (1), Tampa Gy 2, 301 et al (1), HOME RUND ERAILS—LGonzalez (10, Tampa By 1, Boggs (1), Toolstate 2 (1), Tampa Gy 2, 301 et al (1), HOME RUND ERAILS—LGonzalez (Inning 5, 0 out. 1 on) off Carlson; Boggs (Inning 6, 1 out, 1 on) off J.Thompson. SCORING POSITION—Detroit 6 for 18; Tampa By, 2 for 9,

RUNNERS MOVED UP—J.Oliver.
GDP—Detroit 0.Tampa Bay 2. McCracken 2.

Detroit	IP	Н	R	ER	BB	K	HR	BFF	Pi	t B-S	TampaBay	IP	Н	R	ER	BB	K	HR	BFP	Pit	B-S
Thompson (W 1-0	0) 6	8	2	2	0	2		25	86	33-53	Alvarez (L 0-1)	2.1	9	6	6	0	2	0	16		26-46
Runyan `	′ L	0	0	0	- 1	0	0	3	18	6-12	Carlson `	2.2	6	5	5	2	3	- 1	16		22-33
Duran	- 1	0	0	0	0	0	0	4	20	9-11	Springer	3	3	0	0	0	0	0	12		7-21
Florie	0.1	4	4	3	- 1	0	0	6	23	11-12	Mecir	- 1	0	0	0	0	2	0	3	П	1-10
Bochtler	0.2	0	0	0		- 1	0	4	15	7-8											

ERRORS—Detroit I, Bochtler (I). Tampa Bay 0.

DP—Detroit 2 (B.Ripken to Easley to T.Clark; Randa to Easley to T.Clark), Tampa Bay 0. HBP—Detroit 0. Tampa Bay 1, McGriff by Duran. UMPIRES—HP-Garcia, IB-Reilly, 2B-McClelland, 3B-Hirschbeck.

Time: 3:01. Attendance: 45,369.

Devil Rays FirstWin - April 1, 1998

St. Petersburg, FL—April First, but it was no joke, the Devil Rays won their first game. In game #2 of the season opening series, the Rays rallied from a 3-0, first inning deficit and banged out 18 hits on their way to an 11-8 victory. Rookie Rolando Arrojo earned the win in his major league debut and Fred McGriff had three run scoring hits including a 2-run single in the Rays' decisive 4-run 8th inning. The Rays batted around in the 4th and 8th innings (they batted around 4 times in the 3-game series). Two-out, RBI singles by Wade Boggs and McGriff were the big hits in the 4th inning in which the Rays entered trailing 3-2. The Rays got a hit in every inning except the 5th.

Detroit	AB	R	н	BI	ТВ	W	K	Tampa Bay	AB	R	Н	BI	TB	W	К
B. Hunter, cf	4	-	0	0	0			McCracken, cf	5	2	3	0	4	0	0
Roberts, dh	4	- 1	- 1	- 1	- 1	0	0	Cairo, 2b	5	2	3	- 1	3	0	0
Higginson, rf	5	3	3	- 1	3	0	0	Boggs, 3b	4	2	2	- 1	3	- 1	- 1
T.Člark, Ib	5	- 1	3	2	4	0	0	McGriff, Ib	4	- 1	3	4	4	- 1	0
L.Gonzalez, If	4	- 1	3	3	4	- 1	0	Sorrento, dh	5	0	- 1	- 1	- 1	0	- 1
Easley, 2b-ss	3	0	- 1	0	- 1	- 1	- 1	Martinez, rf	5	0	- 1	- 1	- 1	0	0
Randa, 3b	5	0	1	- 1	- 1	0	- 1	Flaherty, c	5	- 1	1	0	1	0	- 1
Casanova, c	3	0	0	0	0	i	- 1	Butler, If	4	2	2	Ĺ	5	i	0
Bartee, pr	0	Ĺ	0	0	0	0	0	Stocker, ss	5	- 1	2	- 1	4	0	i i
J.Oliver, c	i	0	0	0	0	0	Ĺ	TOTALS	42	П	18	10	26	3	4
B.Ripken, ss	3	0	Ĺ	0	i	0	2	I G I ALS	72	• • •				•	-
Catalanotto, ph-2b	Ĺ	0	0	0	0	İ	0								

				ĸ	н	E	LOR
Detroit	300	010	211—	8	13	1	10
Tampa Bay	200	401	13x—	H	18	1	10

DOUBLES—Detroit 2,T. Clark(1), L. Gonzalez (2), Tampa Bay 3, McCracken (1), Boggs (1), McGriff (1). TRIPLES—Detroit 0, Tampa Bay 1, Stocker (1).

15 5

38 R 13

HOME RUNS-Detroit 0, Tampa Bay 1, Butler (1)

HOME RUN DETAILS—Butler (inning 7, 2 out, 0 on) off Florie. SCORING POSITION—Detroit, 7 for 15; Tampa Bay, 9 for 18. RUNNERS MOVED UP—McGriff, Roberts, T. Clark.

STOLEN BASES—Detroit 1, B.Hunter (1), Tampa Bay 2, McCracken (1), Cairo (1). CAUGHT STEALING—Detroit 1, B.Ripken (1), Tampa Bay 0.

Detroit	ΙP	Н	R	ER	BB	K	HR	BFP	Pit	: B-S
Moehler (L 0-1)	3.2	10	6	6	0	0	0	21	67	22-45
Sager `	1.2	3	- 1	0	0	0	0	8	29	12-17
Runyan	0.2	0	0	0	- 1	2	0	3	18	9-9
Florie	- 1	- 1			0	0	- 1	4	10	3-7
Brocall	0.1	4	3	3	- 1	0	0	6	25	10-15
Duran	0.2	0	0	0	- 1	2	0	3	П	5-6

IP.	п	ĸ	EK	DD	ĸ	ПK	DFF	PIL	D-3
6	8	4	4	0	6	0	27	107	41-66
0.1	3	2	2	- 1	0	0	5	17	8-9
- 1	- 1	- 1	- 1	2	0	0	5	22	11-11
0.2	0	0	0	0	0	0	2	6	3-3
- 1	-	I	- 1	- 1	- 1	0	6	30	13-17
	6 0.1 1	6 8 0.I 3 I I	6 8 4 0.I 3 2 I I I	6 8 4 4 0.I 3 2 2 I I I I	6 8 4 4 0 0.1 3 2 2 1 1 1 1 1 2	6 8 4 4 0 6 0.1 3 2 2 1 0 1 1 1 1 2 0	6 8 4 4 0 6 0 0.I 3 2 2 I 0 0 I I I I 2 0 0	6 8 4 4 0 6 0 27 0.1 3 2 2 1 0 0 5 1 1 1 1 2 0 0 5 0.2 0 0 0 0 0 0 2	6 8 4 4 0 6 0 27 107 0.1 3 2 2 1 0 0 5 17 1 1 1 1 2 0 0 5 22 0.2 0 0 0 0 0 0 0 2 6

ERRORS—Detroit I, Casanova (I). Tampa Bay I, Arrojo (I).
HBP—Detroit 2 Robert by Arrojo, Easley by Hernandez. Tampa Bay 0.

WP—Detroit I, Brocail. Tampa Bay 0.

TOTALS

UMPIRES—HP-Reilly, I B-McClelland, 2B-Hirschbeck, 3B-Garcia.

Time: 3:32. Attendance: 30,109.

MedicalGlossary

AC Joint (Acromioclaricular joint): Joint of the shoulder where acromion process of the scapula and the distal end of the clavicle meet; most shoulder separations occur at this point.

Abrasion: Any injury which rubs off the surface of the skin.

AdhesionAbnormal adherence of collagen fibers to surrounding structures during immobilization following trauma or as a complication of surgery which restricts normal elasticity of the structures involved.

AnabolicSteroids: Steroids that promote tissue growth by creating protein in an attempt to enhance muscle growth. The main anabolic steroid is testosterone (male sex hormones).

AnteriorCruciateLigament(ACL): A primary stabilizing ligament within the center of the knee joint that prevents hyperextension and excessive rotation of the joint. A complete tear of the ACL necessitating reconstruction could require up to 12 months of rehabilitation.

Arthrogram: X-ray technique for joints using air and/or dye injected into the affected area; useful in diagnosing meniscus tears of the knee and rotator cuff tears of the shoulder.

Arthroscopy: A surgical examination of the internal structures of a joint by means for viewing through an arthroscope. An arthroscopic procedure can be used to remove or repair damaged tissue or as a diagnostic procedure in order to inspect the extent of any damage or confirm a diagnosis.

Bone Scan: An imaging procedure in which a radioactive-labelled substance is injected into the body to determine the status of a bone injury. If the radioactive substance is taken up by the bone at the injury site, the injury will show as a "hot spot" on the scan image. The bone scan is particularly useful in the diagnosis of stress fractures.

Bursa: A fluid-filled sac that is located in areas where friction is likely to occur, then minimized the friction; for example between a tendon and bone.

Cartilage: Smooth, slippery substance preventing two ends of bones from rubbing together and grating.

CAT Scan: Use of a computer to produce a cross sectional view of the anatomical part being investigated from X-ray data.

Clavicle: The collar bone.

blunt object.

Coccyx: The "tail bone"; a group of four vertebrae that are fused

together, located at the terminal end of the spine. **Contusion:**An injury to a muscle and tissues caused by a blow from a

Cyst: Abnormal sac containing liquid or semi-solid matter.

Dislocation:Complete displacement of joint surfaces.

Edema: Accumulation of fluid in organs and tissues of the body; swelling. Femur: Thigh bone; longest bone in the body.

Fibula: Smaller of the two bones in the lower leg; runs from knee to the ankle along the outside of the lower leg.

Grade One Injury: A mild injury in which ligament, tendon or other musculoskeletal tissue may have been stretched or contused, but not torn or otherwise disrupted.

GradeTwo Injury: A moderate injury when musculoskeletal tissue has been partially, but not totally torn which causes appreciable limitation in function of the injured tissue.

GradeThree Injury: A severe injury in which tissue has been significant, and in some cases, totally, torn or otherwise disrupted causing a virtual total loss of function.

Heat Cramps: Painful muscle spasms of the arms or legs caused by excessive body heat and depletion of fluids and electrolytes.

Heat Exhaustion:Mild form of shock due to to dehydration because of excessive sweating when exposed to heat and humidity.

HeatStroke: Condition of rapidly rising internal body temperature that overwhelms the body's mechanisms for release of heat resulting in death if not cared for:

Hematoma: Tumor-like mass produced by an accumulation of coagulated blood in a cavity.

Hip Pointer Contusion to the iliac crest.

Humerus: Bone of the upper arm that runs from the shoulder to the

Inflammation: The body's natural response to injury in which the injury site might display various degrees of pain, swelling, heat, redness and/or loss of function.

Labrum(LabrumGlenoidule):The cartilage of the glenoid cavity in the shoulder. A lip-edged or lip-like structure.

LateralCollateralLigament(LCL): Ligament of the knee along the lateral aspect that connects the femur to the fibula. It provides lateral stability to the joint.

Ligament: Band of fibrous tissue that connects bone to bone or bone to cartilage and supports and strengthens joints.

LumbarVertebrae: Five vertebrae of the lower back that articulate with the sacrum to form the lumbosacral joint.

Lumbosacral: Region of low back comprised of lumbar and sacral spine.

MagneticResonanceImaging (MRI): Imaging procedure in which a radio frequency pulse causes certain electrical elements of the injured tissue to react to this pulse and through this process a computer display and permanent film establish a visual image. MRI does not require radiation and is very useful in the diagnosis of soft tissue, disc and meniscus injuries.

Medial Collateral Ligament: Ligament of knee along the medial aspect that connects the femur to the joint.

Meniscus: Crescent-shaped cartilage, usually pertaining to the knee joint; also known as "cartilage." there are two menisci in the knee, medial and lateral. These work to absorb weight within the knee and provide stability.

Metacarpals: Five long bones of the hand, running from the wrist to the fingers.

MetatarsalsFive long bones of the foot, running from the ankle to the toes.

PosteriorCruciateLigament(PCL): A primary stabilizing ligament of the knee that provides significant stability and prevents displacement of the tibia backward within the knee joint. A complete tear of this ligament necessitating reconstruction could require up to 12 months of rehabilitation.

Quadricep Muscles: A group of four muscles of the front thigh that run from the hip and form a common tendon at the patella; they are responsible for knee extension.

Radiography: Taking of X-rays.

Radius: Forearm bone on the thumb side.

RotatorCuff: Comprised of four muscles in the shoulder area that can be irritated by overuse. The muscles are the supraspinatus (most commonly injured), infraspinatus, teres minor and subscapularis.

SC Joint: Sternoclavicular joint; articulation of the collarbone with the sternum.

Scapula: Shoulder blade.

Sciatica: Irritation of the sciatic nerve resulting in pain or tingling running down the inside of the leg

ning down the inside of the leg.

Sciatic Nerwe: Major nerve that carries impulses for muscular action and sensations between the low back and thigh and lower leg it is the longest nerve in the body.

Shin Splint: A catch-all syndrome describing pain in the shin that is not a fracture or tumor and cannot be defined otherwise.

Sprain: Injury resulting from the stretch or twist of the joint which causes various degrees of stretch or tear of a ligament or other soft tissue at the joint.

Strain: Injury resulting from a pull or torsion to the muscle or tendon that causes various degrees of stretch or tear to the muscle or tendon tissue

Stress Fracture: A hair-line type of break in a bone caused by overuse. **Subluxation:**Partial dislocation of a joint. The term usually implies that the joint can return to its normal position without formal reduction.

Tendinitisanflammation of the tendon and/or tendon sheath, caused by chronic overuse or sudden injury.

Tendon: Tissue that connects muscle to bone.

Tibia: Larger of the two bones of lower leg and the weight-bearing bone of the shin.

Transverse Process: Small lateral projection off the right and left side of each vertebra that functions as an attachment site for muscles and ligaments of the spine.

Trapezius: Flat, triangular muscle covering the posterior surface of the neck and shoulder.

Ulna: Forearm bone that runs from the tip of the elbow to the little finger side of the wrist.

Ulnar Nerve: Nerve in the elbow commonly irritated from excessive throwing.

Rays on TV

Dewayne Staats

Dewayne Staats anchors the Emmy-Award winning telecast in this, his 29th season broadcasting major league baseball and his eighth with the Devil Rays. In 2003 he celebrated 4,000 major league broadcasts. Before joining the Rays, he spent three years calling play-by-play for ESPN in a variety of sports, including major league baseball and NCAA baseball, basketball and football. He began his major league play-by-play career as the radio and TV voice of the Houston Astros from 1977-84, then called radio and TV action for the Chicago Cubs from 1985-89. He was the lead play-by-play announcer for the New York Yankees carried by



the MSG-TV network from 1990-94, and spent the 1994 and 1995 seasons calling the action for The Baseball Network (ABC/NBC). Staats began his career as a sports reporter for WSIE Radio while a student at Southern Illinois University at Edwardsville and began his baseball career as the radio voice of the Oklahoma City 89ers (1973-74). In 1975 and '76 he was sports director at KPLR-TV in St. Louis and received an Emmy nomination. A 1975 graduate of SIU-Edwardsville, Dewayne earned Distinguished Alumnus-of-the-Year honors in 1987. He and his wife, Demetra (Dee), have two daughters, Stephanie Wheeler (1-11-78) and Alexandra (1-11-84), and a grandson Gabriel Michael (11/19/04).

loe Magrane

Joe Magrane returns as television color analyst for the Rays in 2005, his eighth with the club. He also appears on numerous FOX Network telecasts. In 2002, he served as postgame reporter for the National League Championship Series. Joe was a color analyst for NBC's baseball coverage of the last two summer Olympic Games: 2000 in Sydney, Austrailia and last year in Athens, Greece. Before coming to the Rays, the 10-year major league veteran worked as an analyst on regional ESPN major league games in 1997 and worked with Devil Rays play-by-play man Dewayne Staats on ESPN's coverage of the College World Series. An All-America



selection at the University of Arizona in 1985, Magrane compiled a 56-67 major league record with the St. Louis Cardinals (1987-93), California Angels (1993-95), and Chicago White Sox (1996). He finished third in the 1987 N.L. Rookie-of-the-Year voting, helping lead the Cardinals to the World Series. He won the ERA title in 1988 while with the Cards (2.18) and the following year won 18 games, placing third in the N.L. Cy Young voting. His nephew, Jim, is a pitcher in the Devil Rays' system. He and his wife, Renee, have two daughters, Shannon and Sophia and reside in Tampa.

Todd Kalas

Todd begins his eighth season with the Rays and 13th in the major leagues. Kalas returns as pre-game host and in-game reporter for all Fox Sports Net telecasts as well as host of "Rays Magazine" on FSN. In addition, Kalas has filled in with play-by-play and color on both the Rays' television and radio networks. Prior to joining the Rays, Kalas worked on the radio broadcast team of the New York Mets (1992-1993) and the television broadcast team of the Philadelphia Phillies (1994-1996). After graduating with a degree in broadcast journalism from Syracuse University in 1988, he moved to the Tampa Bay area as sports director at Vision Cable in Clearwater before beginning his baseball career with the Louisville



Redbirds in 1991.

Kalas also hosts both a Buccaneers weekly television show and the post-game radio call-in show for the Bucs on WDAE. In addition, he handles play-by-play of college basketball, football, baseball and arena football for Cox Sports Television in New Orleans. Todd is the son of longtime Phillies broadcaster, Harry Kalas, a 2002 Hall of Fame inductee.

Thad is single and resides in St. Pete Beach.





Rays on Radio

Andy Freed

Andy Freed joins the Devil Rays broadcast team for his first season with Tampa Bay. He was named to the post February 10, 2005. Freed comes to the Rays after serving as the voice of the Triple-A Pawtucket Red Sox for the last three seasons where he announced the 2004 Triple-A All-Star Game and Bronson Arroyo's perfect game on Aug. 10, 2003. He is the third Paw Sox broadcaster to be promoted to the big leagues in the last five years. From 1996-2001, Freed served as the voice of the Double-A Trenton Thunder in



the Red Sox organization and was part of Mid-Atlantic Emmy Award-winning telecasts on The Comcast Network during the Thunder's 1999 playoff run when the squad was named Baseball America's "Team of the Year." He began his baseball radio career as a broadcast assistant with the Baltimore Orioles' flagship station WBAL Radio conducting post-game interviews for all home games during the 1990-93 seasons. He received his first professional baseball play-by-play job with the St. Lucie Mets of the Single-A Florida State League in 1994. He would call two seasons with the Mets including both the 1994 and 1995 Florida State League All-Star Games. His other play-by-play experience includes Providence College men's basketball (2003-04), Rider University basketball (1996-2001) and The College of New Jersey football (1996-97). He also served as a statistician and researcher with Fox Television's coverage of MLB in 1999 and 2000. Freed is a graduate of Towson State University (MD) where he called action for basketball, football and lacrosse during his time at school. He and his wife Amy have a daughter Sarah (3/8/03).

Dave Wills

Dave Wills joins Freed in the booth to complete the Devil Rays' new play-by-play tandem. Wills comes to Tampa Bay having spent the last 11 seasons as part of the Chicago White Sox radio broadcast team and host of the pre- and post-game shows and, from 1996-2005, filled in for John Rooney when Rooney was away on network or television assignments. He has also been the voice of the University of Illinois-Chicago men's basketball since 1997. His first play-by-play action came with the Single-A Kane



County Cougars of the Midwest League from 1991-95 where he was the franchise's first radio voice. Since 2000, he has also been the play-by-play announcer for various high school basketball and football games on Comcast Network-Chicago and the lead anchor for the network's highlight show, Sports Weekly. He has also served as the pre- and post-game show host for Notre Dame football and basketball as well as the co-host of the Kevin White Show while with ESPN Radio 1000 in Chicago over the last nine years. Wills gained his baseball knowledge as the pitching coach/recruiting coordinator with Elmhurst College (IL) in 1989 and as the interim head coach at the University of Chicago in 1990. He owns bachelors degrees in Speech Communication and Urban Studies from Elmhurst College where he played ball for three years. Dave is married to Elizabeth and has a son (Alex) and a daughter (Michelle).

CHANGE IN FLAGSHIP STATION

New for the 2005 season, the Devil Rays flagship station is 1250 WHNZ-AM. The Rays have also taken production for the radio network in-house.

Rays in Spanish

EnriqueOliu

Oliu, 40, returns for his fifth season as color analyst. Born in Nicaragua, Oliu came to the U.S. at age 10 to attend the St. Augustine School for the Blind. He called his first professional action in 1989 for the Jacksonville Expos, then served as color commentator for the St. Petersburg Pelicans of the Senior Professional Baseball League. Prior to that he was the public address announcer seven years for Florida College Baseball in Tampa. He has hosted his own show on WQBN 1300-AM and has appeared as a guest on



baseball broadcasts and talk shows in Managua, Nicaragua. He currently serves as the voice for the Arena Football League's Tampa Bay Storm's Spanish broadcast and has called action for the NFL's Tampa Bay Buccaneers (2002-03). Oliu holds a communications degree from University of South Florida. He married former Air Force sergeant Debbie Perry on Oct. 11, 2000.

José Rafael Colmenaies Anzola

Jose was born in Caracas, Venezuela, October 15, 1962. He and his wife Janeth have 3 children: Diego (14), David (12) and Santiago (4). He studied primary and secondary in a Catholic school in Caracas and graduated in 1989 in the University of Zulia, of Social Comunicador, Audiovisual mention. He acted as sport editor of *The Impulse of Barquisimeto*, where he won regional awards for his work with the newspaper.



He served as creative editor and television producer of countless campaigns. In the world of the Venezuelan baseball he has worked with two teams: Shepherdess of the Plains and Cardinals of Lara, where in the last seven years he has been both radio producer and commentator. In the world of the TV, Jose Rafael maintained for several years one of the sport's most popular programs in the area, "Toca de Bola" — Touch of Ball, he also was the author of a weekly column of the same name, for the last 15 years. He also parlays his love for baseball with his other passion of Jazz music, as producer and speaker of the only program on radio in the Barquisimeto region. The show specialized in jazz, bossanova, new world music and Venezuelan experimental music.

RECORD NUMBER OF GAMES ON THE AIR

As in the previous two seasons, 140 Tampa Bay Devil Rays games will be televised in 2005. Sixty-five games will be carried by PAX-TV, the lone over-the-air outlet this season and 75 on cable via Fox Sports Net Florida. It is the most games the Rays have ever televised surpassing the previous high of 131 in 1999 and 2000.

Rays over-the-air games will be seen exclusively on WXPX, available in the Tampa-St. Petersburg area on either cable Channel 17 throughout most of the area or over the air on Channel 66 for those households without cable. And, for the first time, those games will be available on DirecTV.

Paxson Communications is the nation's largest broadcast television group with over 60 stations throughout the country, all televising a viewing lineup of wholesome family entertainment. Paxson's coverage includes a strong presence throughout Florida and will bring PAX-TV affiliates in Jacksonville (WPXC, Channel 21/41) and Orlando (WOPX, Channel 56) to the Rays Television Network.

Fox Sports Net Florida's Rays coverage received a 2002 Emmy Award for outstanding achievement in coverage of a live sporting event. Fox Sports Net Florida reaches more than 4 million households with programming that includes Major League Baseball, the National Hockey League's Florida Panthers, the University of Miami, the University of South Florida, The Best Damn Sports Show Period, NASCAR, and The NFL Show. Fox Sports Net Florida is managed by Rainbow Sports Networks.

RAYSVISION

"RaysVision" is the entertainment presentation Rays fans experience when they visit Tropicana Field and is produced by the Rays Event Productions Department. The term "RaysVision" encompasses: video, matrix and audio production; graphic design and photography; mascot and live entertainment; facility tours and creative support for non-Rays events at Tropicana Field.

Situated in right field is a 24' x 32' Mitsubishi Mark IIIHB Diamond Vision full color video screen.

Installed in 1998, this crisp display showcases a multitude of in-game entertainment, flashy graphics, videos, instant replays, interactive quizzes and games, and most importantly, live shots of the fans. In addition to the in-game production, the



RaysVision video crew also writes, shoots, produces and edits nearly every Rays video project. Flanking the video screen are two 16' x 30' Daktronics monochrome matrix displays. In addition to displaying a traditional linescore, the award-winning matrix show also displays a variety of statistics, out-of-town scores & updates, messages, graphics, entertaining animations, fan birthdays and special occasions. These displays are supported by 2 lineup displays, and, 4 tier level auxiliary matrix screens.

Additionally, a $3.5^{\circ} \times 37^{\circ}$ Daktronics green matrix board appears in centerfield. Named after long-time Bay Area baseball supporter Jack Lake, this display is specifically dedicated to presenting current and upcoming Rays community related information.

Tropicana Field's sound system is the original speaker system that was installed with the Florida Sun Coast Dome in 1990. Since 1998, the Rays have supplemented the system with amplification and distribution technology and digital playback equipment. In addition to the variety of music, effects and announcements you'll hear at a Rays game, most Rays promotional radio commercials are recorded and edited in our audio control room.

Since the Rays first took the field on March 31, 1998, our fans have been treated to a live performance of the National Anthem(s). In keeping with our community spirit, many of these performances have been by local talent. The inaugural Anthem performance was delivered by Ms. Belinda Womack, accompanied by a 75 member choir that consisted of vocalists from three choirs, whose churches were relocated when construction began on The Florida Sun Coast Dome in the late 1980's.

Additionally, our Nation's colors are presented at each event by a local honor guard from a variety of groups including the U.S. Armed Forces, U.S. Coast Guard, College and High School ROTC units, Veteran and Civic Associations, Fire and Police Departments, and, the Boys and Girl Scouts of America.

At every game, many young fans are surprised on the spot and invited to: present the first game ball, deliver a surprise ceremonial first pitch, get the game underway with a hearty shout of "Play Ball!", announce a half-inning of action on Sundays, take part in interactive contests, or even sing "Take Me Out To The Ballgame."

In 2001, RaysVision inherited the Tropicana Field Tours program. Entering 2005, nearly \$20,000 has been raised for the Rays of Hope Foundation through Tropicana Field Tours.

The RaysVision Graphics department was added to the fold in 2002, and is responsible for most of the design and print projects as they pertain to the team and the facility, including this media guide. In 2004 alone, over 1,900 individual graphic projects were generated by our artists. From 2002 thru 2004, RaysVision Graphics developed, designed and produced the team's advertising campaigns completely in-house.

In 2003, Raymond and Mascot Coordination was also placed under the RaysVision banner. For more info about RaysVision contact: John Franzone, Executive Producer, ifranzone@devilrays.com, 727-825-3246

2005 SpringTraining

February 16-March I

RaymondA. Naimoli Baseball Complex

7901 30th Avenue, N. St. Petersburg, FL 33710 727-825-3137

Public Relations: 727-825-3242

FirstWorkout:

Pitchers and Catchers: Friday, February 18 Position Players: Wednesday, February 23

March 2-April2

Progress Energy Park, Home of Al Lang Field

180 2nd Ave SE St. Petersburg, FL 33701 727-825-3242 Fax: 727-825-3309

2005 SpringTrainingSchedule

MAR	СН			
2	Wednesday	U.S. NAVAL ACADEMY	St. Petersburg	I:05 p.m.
3	Thursday '	CINCINNATI REDS	St. Petersburg	I:05 p.m.
4	Friday	Cincinnati Reds	Sarasota	1:05 p.m.
5	Saturday	Toronto Blue Jays	Dunedin	1:05 p.m.
6	Sunday	PITTSBURĞH PIRATES-r	St. Petersburg	I:05 p.m.
7	Monday	Minnesota Twins	Ft. Myers	1:05 p.m.
8	Tuesday	Detroit Tigers	Lakeland	1:05 p.m.
9	Wednesday	LOS ANGELES DODGERS	St. Petersburg	l:05 p.m.
10	Thursday	CLEVELANDINDIANS	St. Petersburg	l:05 p.m.
Ш	Friday	MINNESOTATWINS	St. Petersburg	I:05 p.m.
12	Saturday	Boston Red Sox	Ft. Myers	1:05 p.m.
13	Sunday	TORONTO BLUE JAYS-r	St. Petersburg	1:05 p.m.
15	Tuesday	BOSTON RED SOX	St. Petersburg	1:05 p.m.
16	Wednesday	DETROITTIGERS	St. Petersburg	I:05 p.m.
17	Thursday	Philadelphia Phillies	Clearwater	1:05 p.m.
18	Friday	TORONTO BLUE JAYS-r	St. Petersburg	7:05 p.m.
19	Saturday	PHILADELPHIAPHILLIES-r	St. Petersburg	1:05 p.m.
20	Sunday	NEWYORKYANKEES-r	St. Petersburg	1:05 p.m.
21	<u>M</u> onday	Cincinnati Reds	Sarasota	1:05 p.m.
22	Tuesday	Baltimore Orioles	Ft. Lauderdale	1:05 p.m.
23	Wednesday	Los Angeles Dodgers	Vero Beach	1:05 p.m.
24	Thursday	CINCINNATI REDS-f-r	St. Petersburg	7:05 p.m.
25	Friday	PITTSBURGH PIRATES	St. Petersburg	l:05 p.m.
26	Saturday	BOSTON RED SOX-f-r	St. Petersburg	1:05 p.m.
27	Sunday	Cleveland Indians	Winter Haven	1:05 p.m.
28	Monday	Pittsburgh Pirates	Bradenton	1:05 p.m.
29	Tuesday	Philadelphia Phillies	Clearwater	7:05 p.m.
30 31	Wednesday	Boston Red Sox	Ft. Myers	1:05 p.m.
APRI	Thursday	New York Yankees-r	Tampa	7:15 p.m.
APKI		Washington Nationals	Viera	1.0E p
2	Friday	Washington Nationals WASHINGTON NATIONALS-r	TropicanaField	1:05 p.m. 3:05 p.m.
4	Saturday	WASHING ION NAI IONALS-F	порісанагіею	3:03 p.m.

f-Fox Sports Net r-WHNZ 1250 AM *Home games (Bold) are played at Progress Energy Park, Home of Al Lang Field except April 2 at Tropicana Field

SPRINGTRAININGCAMP COMPARISONS

2004		2005
27.33	average age	
	under 30 years of age	
13	less than a year in the major leagues	15
	3 or more years in the majors	
8	more than 5 years in the majors	5
	Of the pitcherson the roster.	
9	2 or more years of service	9

Two current Rays were in the team's inaugural major league spring training camp in 1998: pitcher Bobby Seay, and coach Billy Hatcher. They both have been at every camp since.



2004 SpringTrainingResults (homebold)

DATE	OPPONENT	SITE	W/L	SCORE	WP	LP	SV	ATT	REC
3/6	Pittsburgh#	St. Petersburg	W	7-6	Carter	Guthrie		4,795	1-0
3/7	Atlanta	Disney	W	11-2	Brazelton	Ortiz		8,436	2-0
3/8	Cincinnati#	St.Petersburg	L	3-6	Myette	Bell	Etherton	3,434	2-1
3/9	Pittsburgh#	Bradenton	L	1-5	Perez	Moss		3,706	2-2
3/10	Cincinnati#	Sarasota	L	1-6	Sanchez	Zambrano		4,218	2-3
3/11	Philadelphia#	St.Petersburg	W	5-4(10)	Jones	Giese		3,143	3-3
3/12	Cleveland#	St. Petersburg	L	2-6	Lee	Williams		4,696	3-4
3/13	Philadelphia#	Clearwater	W	6-5	Harper	Geary	Miller	8,654	4-4
3/14	Detroit+	St.Petersburg	W	11-3	Sosa	Robertson		5,509	5-4
3/15	Toronto#	Dunedin	W	10-4	Zambrano	McGowan		3,120	6-4
3/16	New York Yankees#	St.Petersburg				CANCELE	D		
3/17	Toronto#	St. Petersburg	L	4-7	Batista	Hendricks	orFile	4,802	6-5
3/18	OFF	•							
3/19	Cincinnati#	Sarasota	W	7-5 (10)	Sosa	Riedling	Seay	4,425	7-5
3/20	Cincinnati+	St. Petersburg	W	6-4	Halama	Matthews	Baez	5,962	8-5
3/21	New York Yankees	Tampa (1:15)	L	2-7	DePaula	Brazelton		10,251	8-6
3/22	Philadelphia#	St. Petersburg	L	4-5	Myers	Hendricks	onTelemaco	6,323	8-7
3/23	Boston#E	Ft. Myers	L	4-7	Lowe	Waechter		7,568	8-8
3/24	Cleveland#	Winter Haven	W	2-0	Abbott	Westbrook	Sosa	5,188	9-8
3/25	Toronto#	St.Petersburg	W	7-1	Zambrano	Miller		5,252	10-8
3/28	Hanshin Tigers	Tokyo (12:07)**	Т	7-7				45,000	
3/29	Yomiuri Giants	Tokyo (7:07)**	W	7-I	Hendrickson	Hayashi		47,000	
3/30	New York Yankees	Tokyo (7:07)***	W	8-3	Zambrano	Mussina		55,000	
3/31	New York Yankees	Tokyo (7:07)***	L	1-12	Brown	Gonzalez		55,000	
4/3	Toronto#	Dunedin	W	7-5	Hendrickson	Lilly		3,106	11-8

⁺Televised on Fox Sports Net

^{***}Regular Season Game

SpringTraining	Record Attenda	nce	
2004	11-8	43,916	
2003	8-19-3	51,324	
2002	10-16-1	49,043	
2001	12-15-1	57,081	
2000	14-17	67,089	
1999	14-14-1	59,230	
1998	12-18	66,781	
ALL-TIN	1E 81-107-6	394,464	

SpringTrainingRecords

BATTING:			PITCHING
Games: Avg. (min 40-AB) At Bats: Runs:	27 .455 85 14	Steve Cox ('00) Miguel Cairo ('99) Aubrey Huff ('03) Dave Martinez ('99), Randy Winn ('01)	Games: 12 Jim Mecir ('98), Ramon Tatis ('98) Roberto Hernandez ('00) Games Started 7 Esteban Yan ('00), Bryan Rekar ('01)
Hits: Doubles: Triples: Home Runs: RBI:	27 10 3 8 19	Herbert Perry ('00) Travis Lee ('03) Randy Winn ('02), Herbert Perry ('00) Jose Guillen ('01)	Wins: 3 Bobby Witt ('99), Bryan Rekar ('01) Losses: 4 Joe Kennedy ('03) Saves: 4 Jim Mecir ('00) ERA (min. 15-IP): 0.60 Paul Wilson ('01) Innings: 27.0 Bryan Rekar ('01)
SB:	9	Carl Crawford ('03)	Walks: 12 Terrell Wade ('99), Nick Bierbodt ('02) Strikeouts: 24 Rolando Arrojo ('98)

E-Televised on ESPN

[#] Broadcast on 620 AM-WDAE
**Not included in Grapefruit League standings/statistics

TropicanaField

ropicana Field, home of the Tampa Bay Devil Rays, closed its doors in October 1996 for a 17-month, \$85 million facelift that transformed the facility from functional to intriguingly innovative, incorporating base-ball traditions throughout the dining, shopping and entertainment complex while adding 319,000 square feet of space.

Originally named the Florida Suncoast Dome and then the ThunderDome, Tropicana Field's 1.1 million square feet include unique design features and fan amenities found nowhere else in the major leagues.

- Tropicana Field is the first major league park in more than 20 years to feature artificial turf and all-dirt base
 paths. It features the new natural look FieldTurf (see below). Only four other artificial turf ballparks have ever
 featured all-dirt base paths: Houston's Astrodome (1966–1971); San Francisco's Candlestick Park in 1971;
 Pittsburgh's Three Rivers Stadium in the early '70s; and, most recently, St. Louis' Busch Stadium (1970–1976).
 Chicago's Comiskey Park had all-dirt base paths with an artificial turf infield and grass outfield in the early '70s.
- Tropicana Field became the first major league baseball facility to install FieldTurf. In March 2000, the revolutionary new synthetic grass, FieldTurf was installed at Tropicana Field and on April 7 the first professional baseball game was played on the new surface when the Rays hosted the Cleveland Indians in their home opener. FieldTurf combines blades of artificial grass with a specially patented infill mixture of sand and ground rubber. The ground rubber is a recycled material made from NIKE. The infill surrounds each FieldTurf fibre like natural earth holds a blade of grass and provides a non-compactible, resilient, natural earth feel.
- In keeping with baseball's traditions, the bullpens were relocated after the 1998 season to the field, giving fans
 a clear view of activity before and during games. The Devil Rays bullpen is located along the right field line, while
 the visitors bullpen is located along the left field line.
- Ebbets Field was an influence for Tropicana Field in two ways—one by coincidence, the other by design.
 Tropicana Field's asymmetrical outfield dimensions closely follow those of the Brooklyn Dodgers' old home, a
 fact that became evident only after those measurements had been determined. Conversely, Tropicana Field's
 grand, eight-story-high rotunda entrance is designed from the very blueprints used for the rotunda at Ebbets
 Field, built in 1913.
- Fans can enter the rotunda by following a 900-foot, tropical-theme, ceramic mosaic walkway. Called SunSations,
 The Progress Energy Walkway is the largest outdoor ceramic mural in Florida and one of the five largest in the
 United States. Made with 1,849,091 brightly colored 1x1-inch tiles, it depicts the sun, sea and beach.
- Tropicana Field features the world's second-largest cable-supported domed roof (Georgia Dome is the largest). It's made of six acres of translucent, Teflon-coated fiberglass and it virtually supports itself with 180 miles of cables connected by struts. Opposing forces of tension and compression keep the roof in an arc. Tropicana Field's roof is slanted at a 6.5 degree angle, dropping from 225 feet above second base to 85 feet at the center field wall. The slanted roof reduced the overall construction costs and decreased the volume of air under the dome by 16.8 million cubic feet. Accordingly, that reduced the amount of air that requires climate control treatment. It is built to withstand wind of up to 115 miles per hour.

Tropicana Field History

The original Florida Suncoast Dome was opened to the public on March 3, 1990, at a cost of \$138 million. It became the Thunder Dome in 1993 with the arrival of the area's National Hockey League expansion franchise, the Tampa Bay Lightning. It was renamed Tropicana Field on Oct. 4, 1996.

The facility has set attendance records in a number of sports. During their three seasons playing in the building, the Lightning established the then-top 20 attendance marks in NHL history. On April 23, 1996, a crowd of 28,183 attended Game Four of the Eastern Conference Quarterfinals between the Lightning and the Philadelphia Flyers—the largest indoor single-game attendance figure in NHL history.

The Arena Football League's Tampa Bay Storm set all its records while playing in the facility, including the largest single-game record of 28,746. In 1990, Davis Cup tennis was played at the dome, with a record crowd of 53,150 attending the three-day event. Also in 1990, 25,710 NBA fans saw the Chicago Bulls play an exhibition game against the Seattle Supersonics in what was then the largest crowd ever to attend a basketball game in the state of Florida. That figure was surpassed first by the 26,102 who attended the 1994 first-round NCAA Regionals, then again on March 20 and 22, 1998, when sellout crowds of 40,589—a record for a non-Final Four game— watched the NCAA Regional and semifinal games featuring Syracuse, UCLA, Duke and Kentucky. The 1999 Final Four, featuring Duke, Ohio State, Michigan State and eventual-champion Connecticut, drew capacity crowds of 40,632 and 39,113 on March 27 and 29. The largest crowd to date—47,150—appeared at the Aug. 11, 1990, concert featuring The New Kids on the Block.

TropicanaField

Highest Point: 225 feet at center

Lowest Point: 85 feet at the center field wall Parking: Approximately 7,000 on-site spaces

Outfield Dimensions:

LF line 315 ft. LCF 370 ft. LCF 410 ft. CF 404 ft. RCF 404 ft. RCF 370 ft. RF line 322 ft.

Height of Outfield Walls: Center Field: 9 ft., 4 in. Left Field: 1 Ift., 5 in.

Right Field: 11 ft., 5 in.

Baseball Seating Capacity41,315



Playing Surface:

FieldTurf combines blades of artificial grass with a specially patented infill mixture of sand and ground rubber: The ground rubber is a recycled material made from NIKE. It took 500 tons of clay shipped in from Tennessee to build the base paths. Called "Mar Mix," the infield dirt is a carefully blended mixture of 54 percent sand, 32 percent clay and 14 percent silt. Another type of clay, Blue Gumbo, is used for the pitcher's mound and batter's box.

TROPICANAFIELD BOX OFFICE

One Tropicana Drive (between Firstand Fifthavenues and Ninth/M.L Kingand I 6thstreets S, St. Petersburg) Gate I (next to Rotundaeast side of ballpark) 9-5:30 Monday-Friday, 9-3 Saturday, noon-4Sunday

No service charge for purchasing Devil Rays tickets at Tropicana Field.There is a \$1.75 per ticket service charge on all tickets sold at the Dugout Store.

(Dugout Store hours 10 a.m.-9 p.m. Mon.-Sat., noon-6 p.m. Sun.)

ticketmaster phone orders*

> 9 a.m.-9p.m. Monday-Friday, 9 a.m.-7p.m. Saturday-Sunday

Devil Rays tickets are available at all Ticketmaster locations in Florida.

2005TICKETPRICES

SeatingSection	IndividualGame Ticket Prices	Prime Games	
■ KANE'S CLUB	\$195	\$250	
■ PLATINUM CLUB	\$90	\$125	
■ FIELD BOX	\$85	\$99	
■ LOWER CLUB BOX	\$47	\$65	
■ LOWER BOX	\$35	\$45	
■ DIAMOND BOX	\$22	\$42	
■ TERRACE BOX	\$20	\$32	
■ OUTFIELD	\$17	\$22	
■ UPPER RESERVE INF	IELD \$5	\$16	
■ UPPER RESERVE OUTFIELD/BEACH			
	\$5	\$10	

INTERNETORDERS*

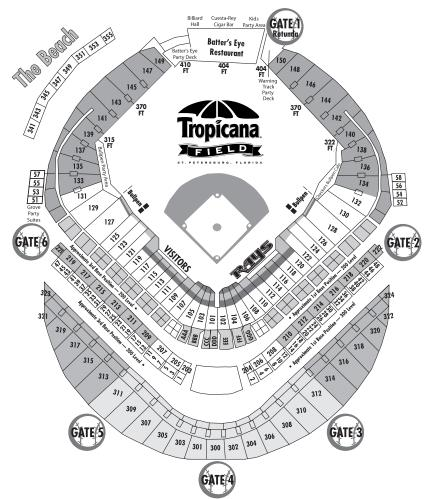
www.devilrays.com
* A service charge is added to all Ticketmaster purchases

• SEASONTICKETS, PARTIAL SEASONTICKET PLANS, GROUPS, PARTY AREAS: CALL 727-825-3250

- Full-season tickets start at \$475.
- Three 27-game plans.
- Two 15-game plans.
- · Group tickets: discounts available for groups of 20 or more.
- Party areas: party suites, meeting rooms, other entertainment areas.

TOLL-FREEINFORMATION: I-888-AN-RAYS (326-7297)





Press/Suite/Disabled Entrance Only

TICKETMASTEROUTLETS

Bradenton

FYE, 303 US 301 Boulevard West

FYE, 677 Brandon Town Center

Clearwater

FYE, 27001 US Highway 19 North

CrystalRiver

FYÉ, Crystal River Mall, 1801 US 19 #415

Deland CD Warehouse, 1414 N Woodland Blvd

Ft. Myers

Spec's Music, 2275 Winkler Avenue

Gainesville

Oaks Mall Info Ctr; 6419 Newberry Road

Lake Wales

FYE, Eagle Ridge Mall, 3700 Highway 27

Lakeland

FYE, Lakeland Square Mall, 3800 US 98 N Lakeland Center, 700 West Lemon Street Spec's Music, 4220 South Florida Avenue

Leesburg FYE, Lake Square Mall, 10401 US 441

New Port Richey Stereorama, 6029 Ridge Road Ocala

FYE, Paddock Mall, 3100 SW College Road Ocoee

FYE, West Oaks Mall, 9401 W Colonial Dr

Orlando

Florida Theatrical Association, Signature Plaza, 201 South Orange Avenue #101
FYE, Fashion Sq. Mall, 3201 E. Colonial Dr.
FYE, Florida Mall, 8001 S Orange Blossom Tr

UCF Student Center 4000 Central Florida Blvd.

Oviedo

FYE, I300 Oviedo Marketplace Boulevard

Palmetto

Manatee Civic Center, One Haben Blvd.

FYE, Seminole Town Ctr., 107 Town Ctr. Cir.

Sarasota

FYE, Sarasota Sq. Mall, 8201 S. Tamiami Trail

St. Petersburg
Bayfront Center, 400 First Street South FYE, 6575 Tyrone Square Spec's Music, 2855 North 66th Street

Tampa FYE, 283 Westshore Plaza FL State Fairgrounds, 4800 US 310 N FYE, 8146 Citrus Park Town Center Mall

FYE, Centro Ybor Square, 1600 E 8th Ave Tampa Theatre, 711 N Franklin St Mall USF Sundome, 4202 East Fowler Avenue Marshall Center-USF, USF Center 246

WinterHaven Spec's Music, 898 Havendale Blvd



Public RelationsDirectory

Major League Basebal	I Richard Levin931-7878	(313) 471-2138 (FAX)		
245 Park Avenue	Patrick Courtney931-7878	KansasCity Royals	Aaron Babcock	504-4362
New York, NY 10167	Carole Coleman931-7878	Kauffman Stadium	Chris Stathos	
(212) 931-7878	Robert Doelger931-7878	I Royal Way	David Holtzman	
(212) 949-5654 (FAX)	Kathleen Fineout931-7878	Kansas City, MO 64129		
(=-=)	Matthew Gould931-7878	(816) 921-8000		
	Carmine Tiso931-7878	(816) 921-5775 (FAX)		
	Matthew Burton931-7878	(0.0) 72: 0770 (770)		
	John Blundell931-7878	Los Angeles Angels	Tim Mead	940-2003
	Dominick Balsamo931-7878	ofAnaheim	Larry Babcock	
	Paige Novack931-7878	Angel Stadium of Anaheim	Nancy Mazmanian	
	Heather Flock931-7878	2000 Gene Autry Way	Eric Kay	
	Adriana Arcia931-7878	Anaheim, CA 92806	Marty Sewell	
		(714) 940-2014	7 7	
Club Relations	Phyllis Merhige931-7616	(714) 940-2205 (FAX)		
245 Park Avenue	Michael Teevan931-7615	()		
New York, NY 10167	Angelica Cintron931-7618	Minnesota wins	Sean Harlin	375-7470
(212) 931-7616		Metrodome	Mike Herman	
(212) 949-5405 (FAX)		34 Kirby Puckett Place	Molly Gallatin	
Calcadulina@		Minneapolis, MN 55415	· · · · · · · · · · · · · · · · · · ·	
Scheduling& Club Relations	Katy Feeney931-7706	(612) 375-1366		
245 Park Avenue	Paul Kuo931-7686	(612) 375-7473 (FAX)		
New York, NY 10167		(0.2) 0.0 / 0 (0.4)		
	Raxel Concepcion931-7709	New York Yankees	Arthur Richman	579-4455
(212) 931-7706		Yankee Stadium	Richard Cerrone	
(212) 949-5433 (FAX)		Bronx, NY 10451	ason Zillo	
Baltimore Orioles	Bill Stetka547-6156	(718) 293-4300	Ben Tuliebitz	
Camden Yards	Kevin Behan547-6159	(718) 293-8414 (FAX)	201110101021111111111111111111111111111	
333 W. Camden Street		(7.0) 270 0 11 1 (1704)		
Baltimore, MD 21201		OaklandAthletics	lim Young	563-2380
(410) 547-6150		McAfee Coliseum	Mike Selleck	
(410) 547-6272 (FAX)		7000 Coliseum Way	Debbie Gallas	
		Oakland, CA 94621	2 coole Gallas IIIIIIIIII	
BostonRed Sox	Glenn Geffner226-6491	(510) 638-4900		
Fenway Park	Peter Chase226-6408	(510) 562-1633 (FAX)		
4 Yawkey Way		(5.5) 552 1555 (1.5)		
Fenway Park		SeattleMariners	Tim Hevly	346-4402
Boston, MA 02215-3496		SAFECO Field	Matt Roebuck	
(617) 267-9440		1250 1st Avenue S.	Kelly Munro	
(617) 375-0944 (FAX)		Seattle, WA 98134	Gillian Hagamen	
		(206) 346-4000	oman ragarrer minimum	
Chicago WhiteSox	Scott Reifert674-5302	(206) 346-4400 (FAX)		
U.S. Cellular Field	Bob Beightol674-5303	(200) 0 10 1100 (1704)		
333 W. 35th Street	Eric Phillips674-5306	Texas Rangers	Gregg Elkin	273-5241
Chicago, IL 60616	Katie Kirby674-5304	Ameriquest Field in Arlington	Rich Rice	
(312) 674-1000	Vivian Stalling674-5300	1000 Ballpark Way	Jessica Beard	
(312) 674-5116 (FAX	717101 30011113	Arlington, TX 76011	Jessiea Dear d'illininininini	
(312) 07 1 3110 (170)		(817) 273-5222		
ClevelandIndians	Bart Swain420-4386	(817) 273-5243 (FAX)		
Jacobs Field	Susie Giuliano420-4388	(017) 270 0210 (1704)		
2401 Ontario Street	Curtis Danburg420-4390	Toronto Blue Jays	lay Stenhouse	341-1248
Cleveland, OH 44115	Jeff Sibel420-4391	Rogers Centre	Will Hill	
(216) 420-4380		I Blue Jays Way	Ryan Mittleman	
(216) 420-4396 (FAX)		Suite 3200	Sue Mallabon	
		Toronto, Ontario M5V I		
DetroitTigers	Cliff Russell471-2122	(416) 341-1000		
Comerica Park	Brian Britten471-2276	(416) 341-1250 (FAX)		
2100 Woodward Avenue	Rick Thompson471-2114	() •250 (1704)		
Detroit, MI 48201	Molly Light471-2180			
(313) 471-2000				

Arizona Diamondback Bank One Ballpark 401 East Jefferson St. Phoenix, AZ 85004 (602) 462-6519 (602) 462-6527 (FAX)	s Mike Swanson	Milwaulee Brewers Miller Park One Brewers Way Milwaukee, WI 53214 (414) 902-4400 (414) 902-4053 (FAX)	Jon Greenberg902-4468 Nicole Saunches902-4469
AtlantaBraves Turner Field 755 Hank Aaron Drive Atlanta, GA 30215 (404) 522-7630 (404) 614-1391 (FAX)	Greg Hughes	New York Mets Shea Stadium 123-01 Roosevelt Ave Flushing, NY 11368 (718) 507-8497 (718) 639-3619 (FAX)	Jay Horwitz .565-4330 Shannon Dalton .565-4323 Stella Fiore .565-4322 Chris Tropeano .565-4331 Ethan Wilson .803-4027
Chicago Cubs Wrigley Field 1060 West Addison St. Chicago, IL 60613-4397 (773) 404-2827 (773) 404-4129 (FAX)	Sharon Pannozzo	PhiladelphiaPhillies Citizens Bank Park One Citizens Bank Way Philadelphia, PA 19148 (215) 463-6000 (215) 389-3050 (FAX)	Larry Shenk 218-5366 Leigh Tobin 218-5245 Greg Casterioto 218-5297 Mary Ann Gettis 218-5367 Christine Negley 218-5238
CincinnatiReds Great American Ball Park 100 Main Street Cincinnati, OH 45202 (513) 765-7800 (513) 765-7180 (FAX)	Rob Butcher	PittsburghPirates PNC Park 115 Federal Street Pittsburgh, PA 15212 (412) 323-5000 (412) 325-4413 (FAX)	Jim Trdinich325-4728 Dan Hart325-4976
ColoradoRockies Coors Field 2001 Blake Street Denver, CO 80205-2000 (303) 312-2325 (303) 312-2319 (FAX)	Jay Alves 312-2326 Brendan McNicholas 312-2327 Billy Witter 312-2329 Irma Thumim 312-2328	St. Louis Cardinals Busch Stadium 250 Stadium Plaza St. Louis, MO 63102 (314) 421-3060 (314) 982-7399 (FAX)	Brian Bartow
FloridaMarlins Dolphins Stadium 2267 Dan Marino Blvd. Miami, FL 33056 (305) 626-7400 (305) 626-7302 (FAX)	Mike Gazda	San Diego Padres Petco Park 100 Park Boulevard San Diego, CA 92101 (619) 795-5000 (619) 795-5266 (FAX)	Luis Garcia
HoustonAstios Minute Maid Park P.O. Box 288 Houston, TX 77001-0288 (713) 259-8900 (713) 259-8981 (FAX)	Jay Lucas	San Francisco Giants SBC Park 24 Willie Mays Plaza San Francisco, CA 94107 (415) 972-2000 (415) 947-2800 (FAX)	Maria Jacinto 972-2447 Blake Rhodes 972-2443 Jim Moorehead 972-2449 Matt Hodson 972-2441
Los Angeles Dodgers Dodger Stadium 1000 Elysian Park Ave. Los Angeles, CA 90012 (323) 224-1500 (323) 224-1459 (FAX)	John Olguin	WashingtorNationals RFK Stadium 2400 East Capitol St., SE Washington, DC 20003 (202) 675-5100	Chartese Berry

NOTES



